

T: 850-577-5550 F: 850-224-5073 Jerry.Hendrix@att.com www.att.com

June 9, 2010

Beth Salak, Director Regulatory Analysis Florida Public Service Commission Attn: Tariff Section 2540 Shumard Oak Boulevard Tallahassee, Florida 32399-0850

Dear Ms. Salak:

Pursuant to Florida Statute 364.051, attached for filing with the Commission is the following page of the General Subscriber Service Tariff:

General Subscriber Service Tariff

Eau Gallie	Base Rate Area Map	Seventh Revised Page 1
	Exchange Service Map	Fifteenth Revised Page 1
	Exchange Service Map	Sixteenth Revised Page 2
Cocoa	Base Rate Area Map	Ninth Revised Page 1
	Exchange Service Map	Seventeenth Revised Page 1
	Exchange Service Map	Ninth Revised Page 2
	Exchange Service Map	Thirteenth Revised Page 3
	Exchange Service Map	Second Revised Page 4

The purpose of this filing is to assign currently unassigned territory to the Eau Gallie and Cocoa exchanges. The effective date of this tariff is June 10, 2010.

Acknowledgement, date of receipt and authority number of this filing is requested.

Your consideration and approval will be appreciated.

Yours very truly,

Jerry D. Hendrix (slg)

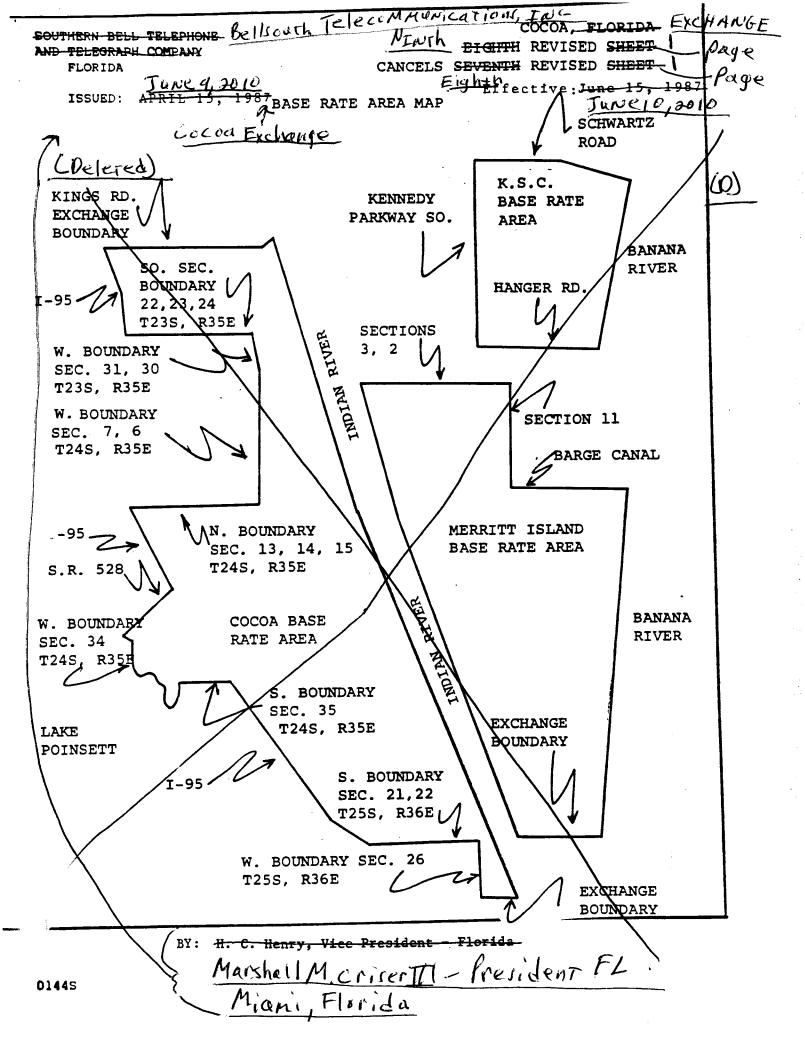
Regulatory Vice President Attachments

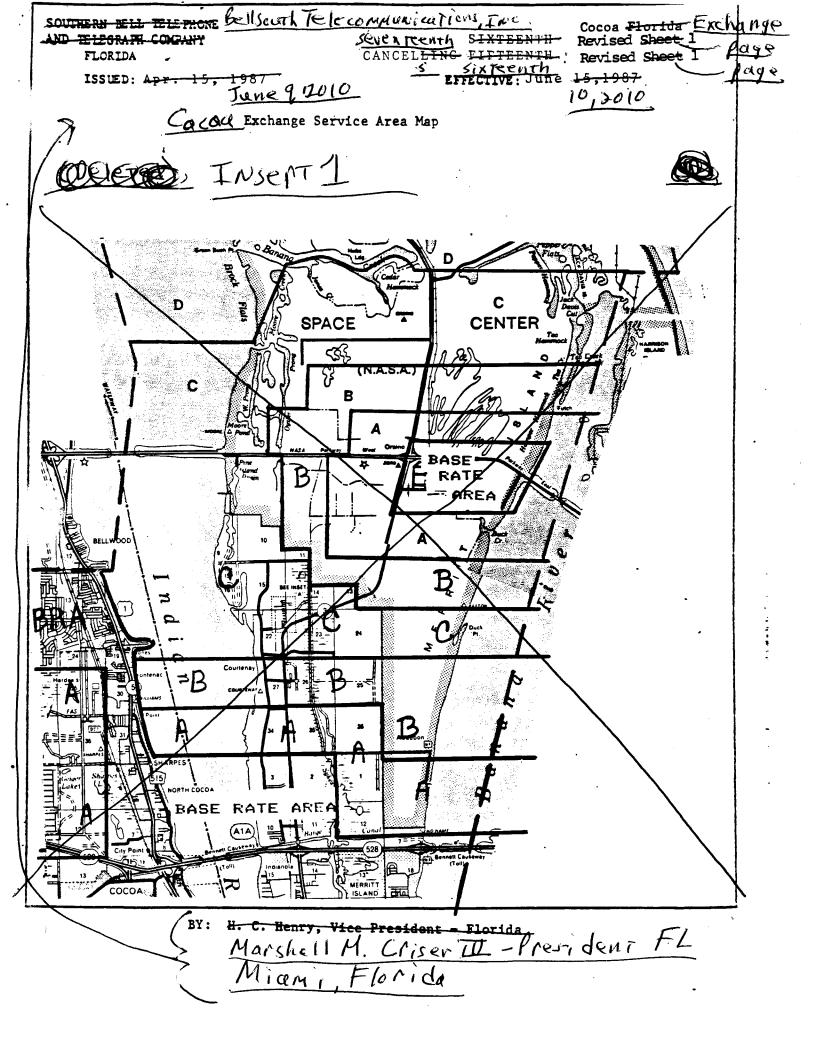


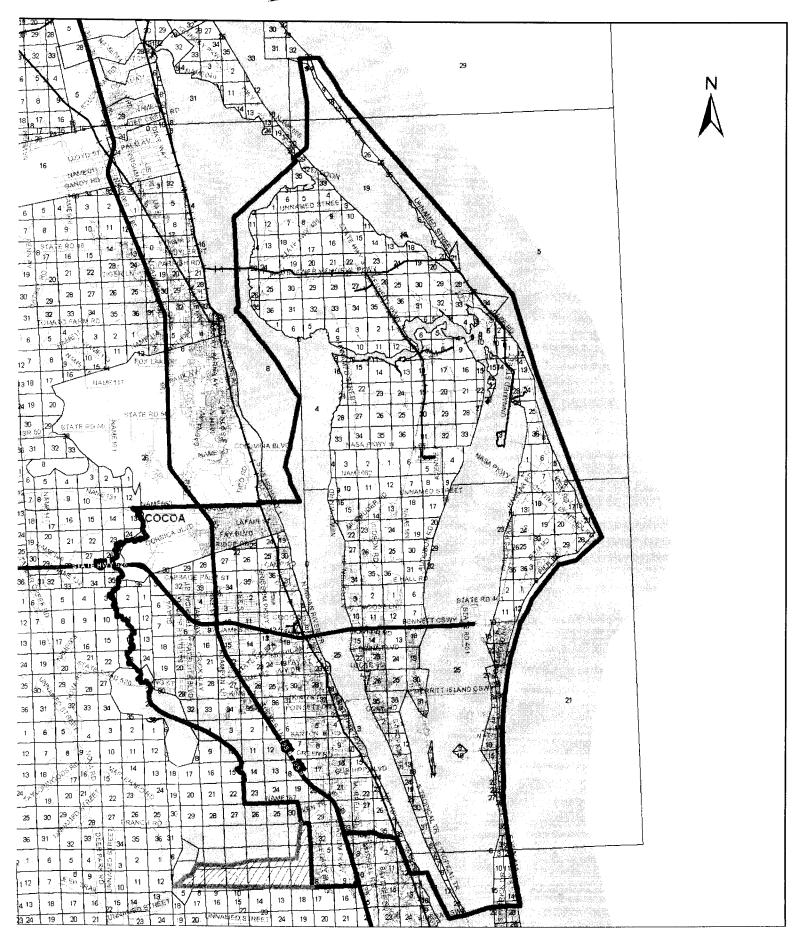
EXECUTIVE SUMMARY

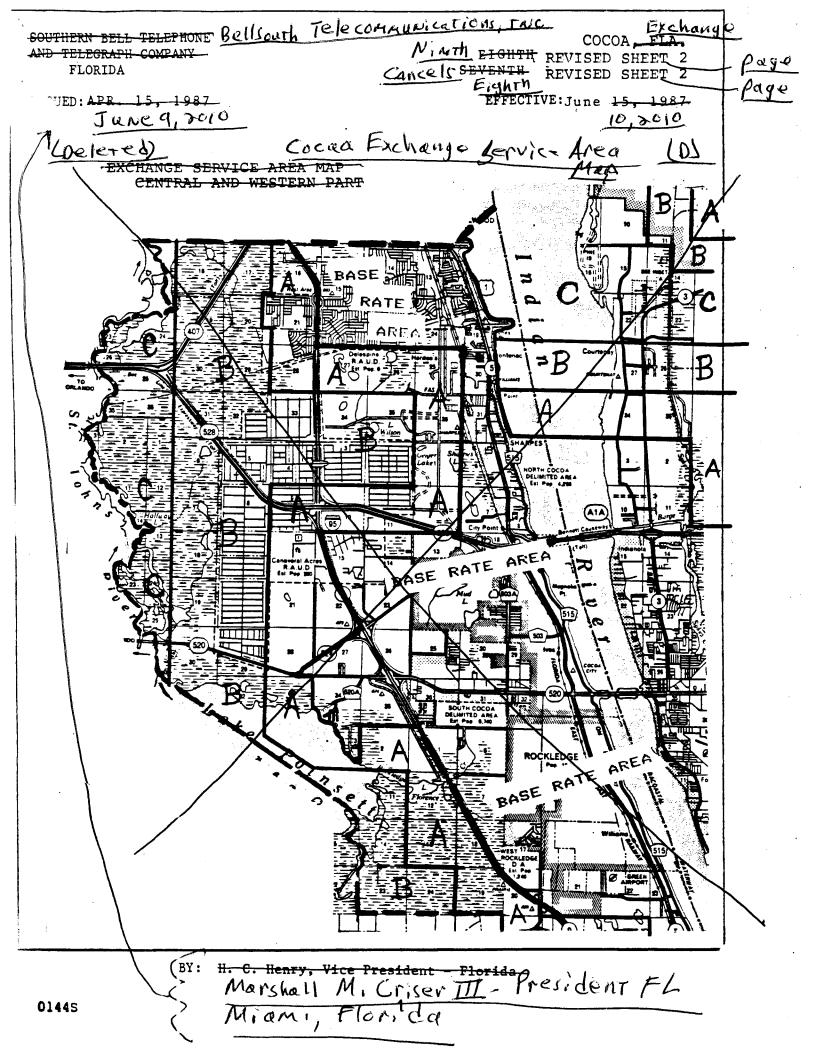
Introduction:

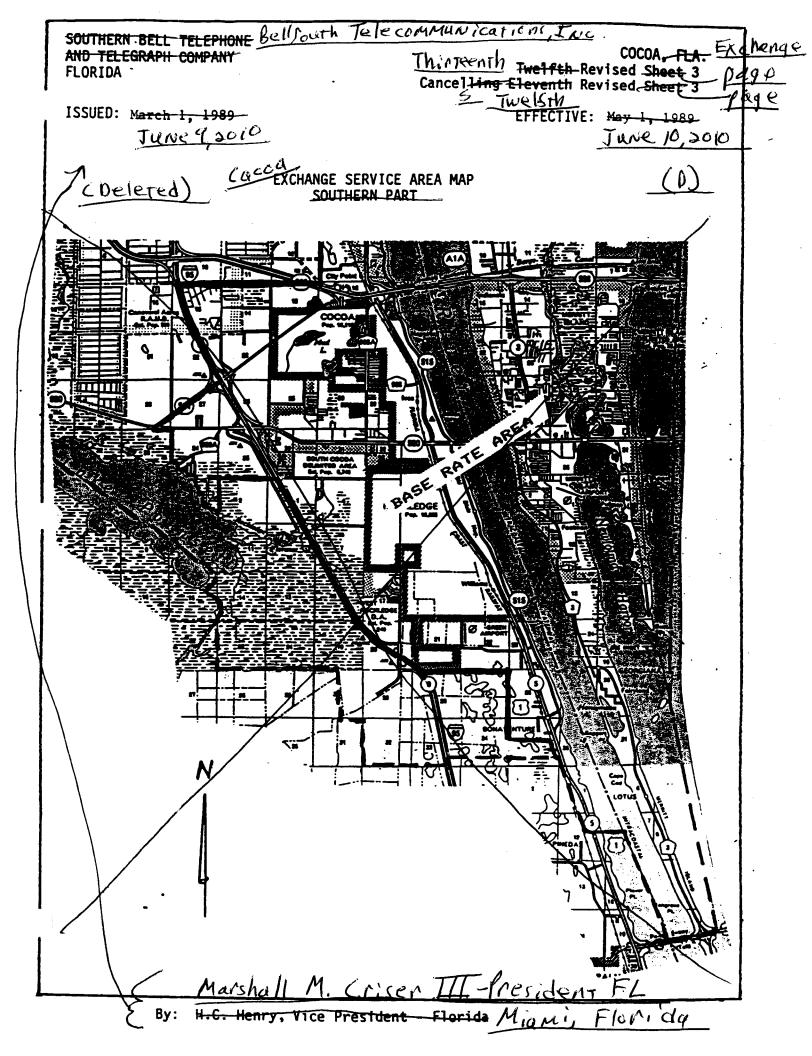
AT&T Florida is assigning unassigned are to the Eau Gallie and Cocoa exchanges.

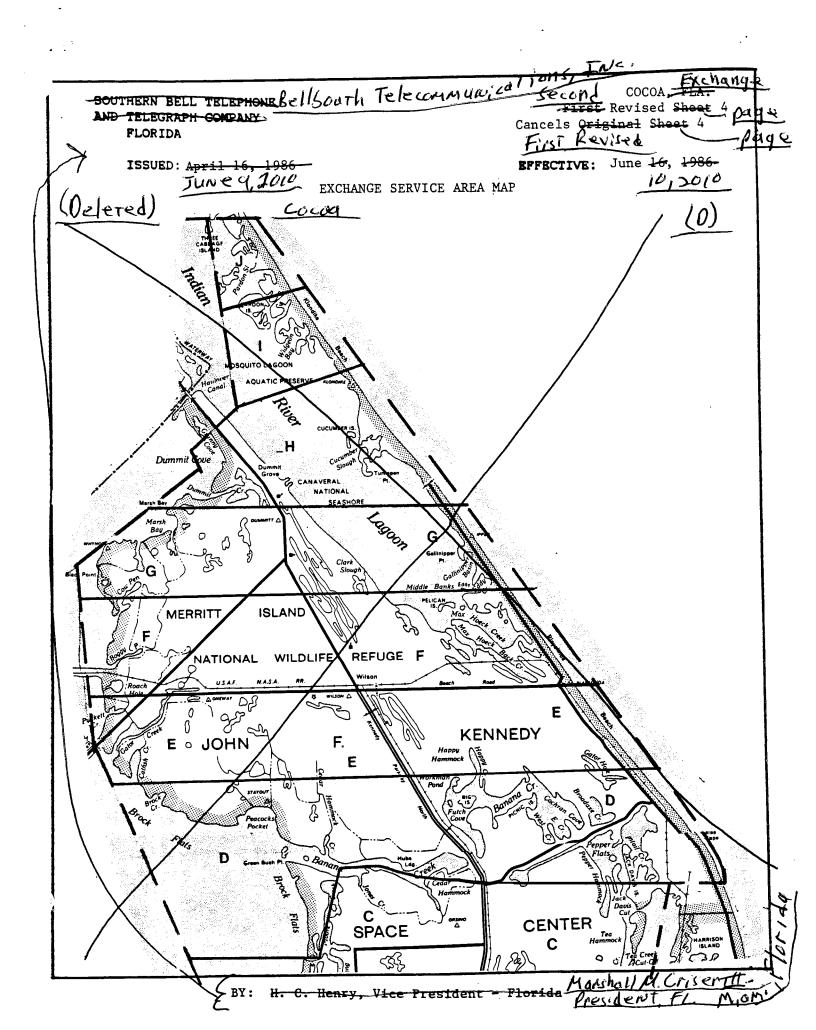


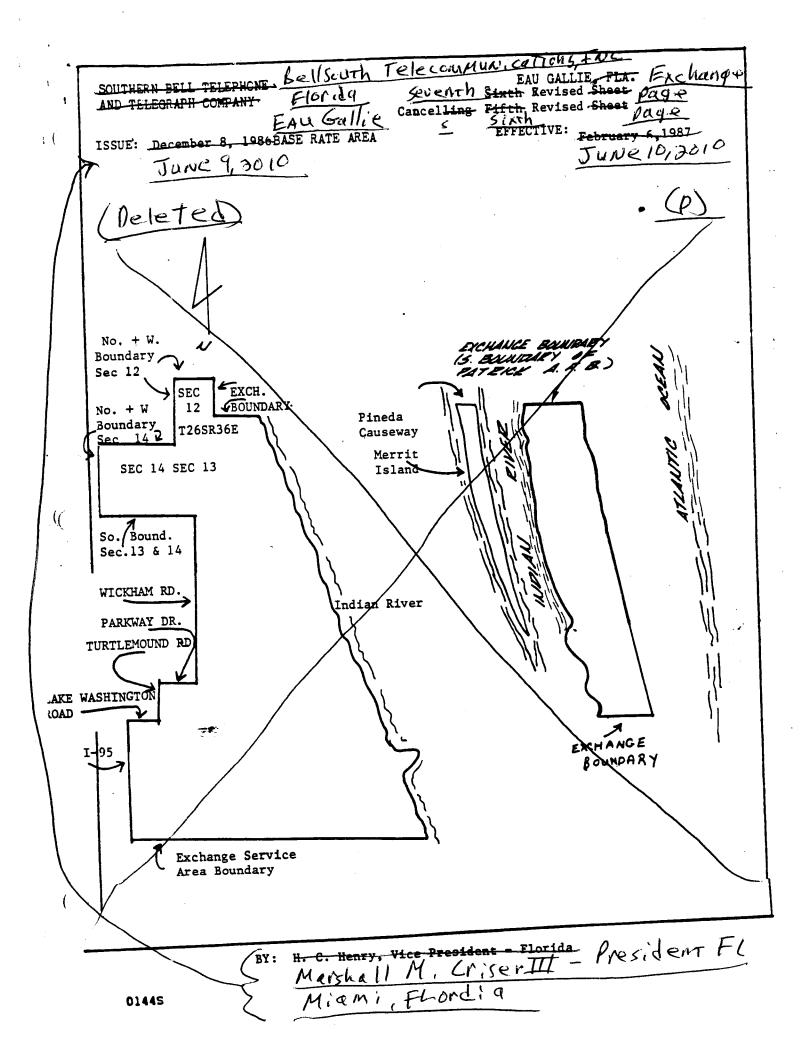




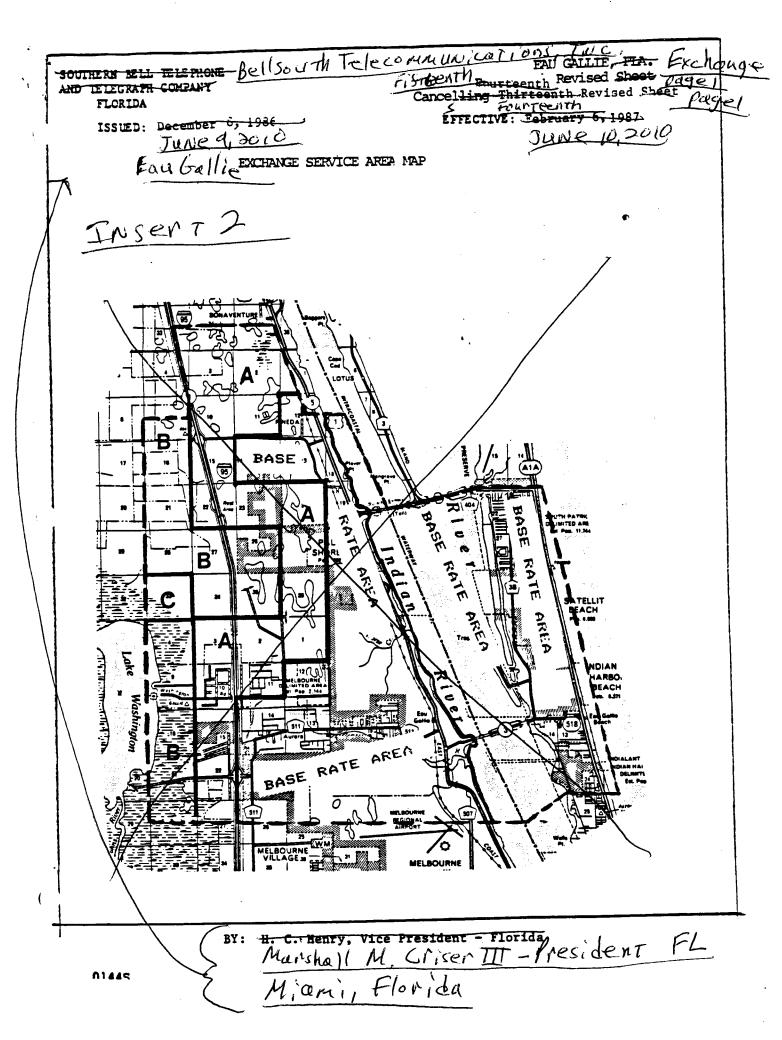


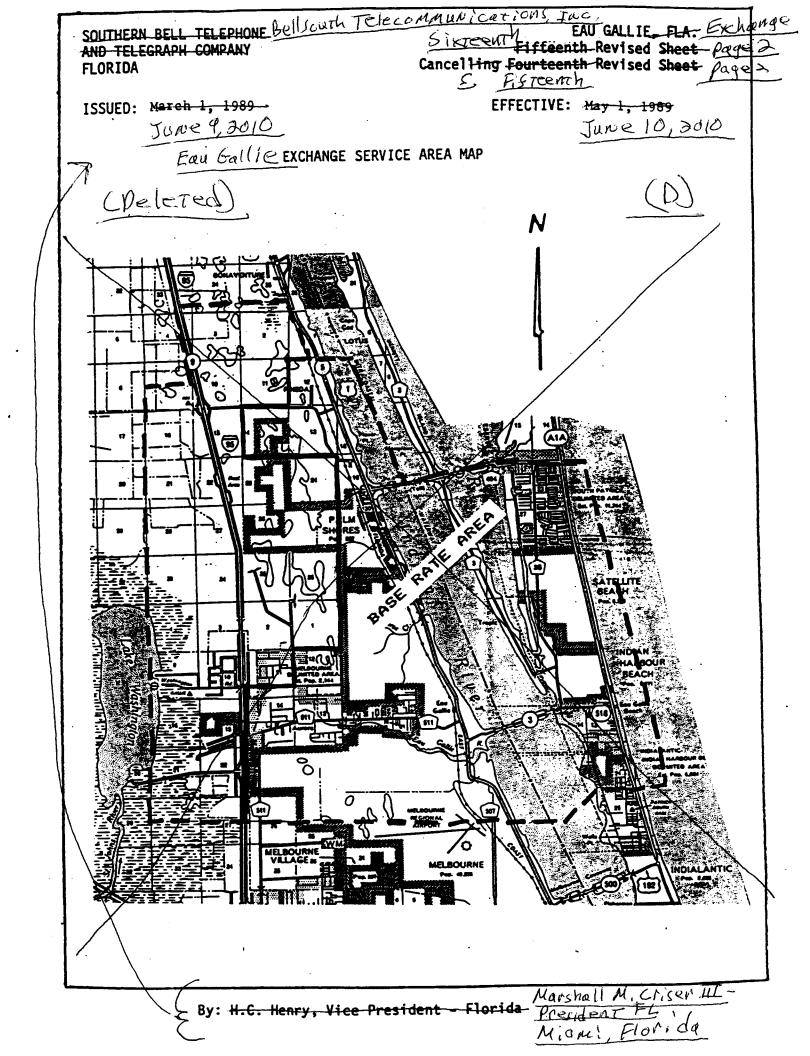






32 33 34 35 NO 105	32 83	A Appropriate 2	/ 3 \b	
32 33 34 155 155 155 155 155 155 155 155 155 15	6 3 5 4	AND	V 75.71	(6
29	PARTON AVO	11,278	ATHS	. N
8 9 10 11	7 8 8 9 9 9 17 Nisy		TE TE SAME	
18 17 16 15 14	13	15 14 25 13 B	2 10	
10 20 21 22 23	24 19 20 2	22 SAPNES DO 12 SANOY 1	25 ¥	21
19 20 21 22 39	NAME 28" AME 86 28 28	27 26 5		
30 29 28 27 26	25 80 28 29 COLEN 1113	35 35 31	•	
31 32 33 54 35	31 (33) 33 (32) 6	34 STANLING	E\$(10 ₩-906 Dec.)	3 2 \ u
6 2 4 3 2 UX	dwinder Rd 6		6	3 2 5
	7 8	9 2 3 5 6 41	\\e\\ \e\\ \\ \e\\ \\ \\ \\ \\ \\ \\ \\	0 11
5 8 9 10 11		10 2 14 5 13 18	1 1 1 1 1 1 1 1 1 1 1 1 1 1 1 1 1 1 1 1	5 7
				22 E
		22 \$ 23 24 NAME 138	9 phenA 300	
		28 27 26 25 tank	30 AH UN 30	
		36	131 32 (33)	GUNERALIA 34 IRLAHIKAN
		33 2 4 5	EAUGALLIE V	S MESETKE PROPERTY 2 SOME IN
1 6 5 4 3	2 1 6		5 (2) 5 (1) (2) (3) (3) (4)	1100 12
12 7 8 9 10	11 12 7	MCGRAYA 10 B LAKE MASHINGTO		
17 16 15	14 13 18	15 Transister	ROPA 60 0 0 16 0 16 0 16 0 16 0 16 0 16 0 1	SAMUE BLANT 14 13
13 18 17 16 15	$-++$ \downarrow \downarrow		FIRE THE SUPPLY TO	VARACTE A
24 19 20 21 52 DESCRIPTION DESCRIPTION DESCRIPTION DESCRIPTION DESCRIPTION DESCRIPTION DE SCRIPTION DE SCRIPT	23 24 19 20 (RET 13 25)	21 23 24 24 25 24 25 26 26 26 26 26 26 26 26 26 26 26 26 26		1 0 b
25 0 30 29 28 27	26 27 29	To the second se		48/67 31/20/1
S D US HIGHWAY IS Q	35 36 32 32	33 34 SS SHERIYAN		38 10 38 11 1
33 33 3	2 1 6 5	US HIGHWAY 1912 BALL AND A STATE OF THE STAT	WNEW AVERNAY FALIST A ST	STATE OF THE STATE
6 5 4 3	HAMA NEO ST	NAME 5655	B Rends 2	N N N N N N N N N N N N N N N N N N N
7 8 9 10 1	1 12 8			
	13 18 17	NAME 456 O BAME 466 NAME 1581		
	23 24 19 20	23 KREFELO 21 22 CHERREN DR WY 724	The same of the sa	
	30 2			26 25 0





Miami, Florida

EAU GALLIE EXCHANGE Seventh Revised Page Cancels Sixth Revised Page

EFFECTIVE: June 10, 2010

Eau Gallie Exchange Base Rate Area Map

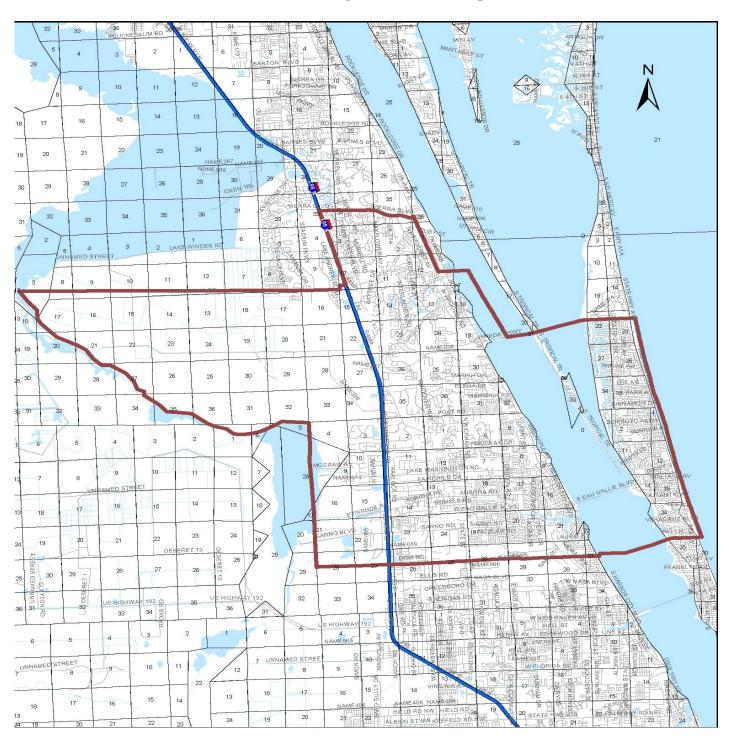
Fifteenth Revised Page 1 Cancels Fourteenth Revised Page 1

ISSUED: June 9, 2010

BY: Marshall M. Criser III, President – FL Miami, Florida

EFFECTIVE: June 10, 2010

Eau Gallie Exchange Service Area Map



Miami, Florida

EAU GALLIE EXCHANGESixteenth Revised Page 2
Cancels Fifteenth Revised Page 2

EFFECTIVE: June 10, 2010

Eau Gallie Exchange Service Area Map

COCOA EXCHANGE Ninth Revised Page 1 Cancels Eighth Revised Page 1

EFFECTIVE: June 10, 2010

Cocoa Exchange Base Rate Area Map

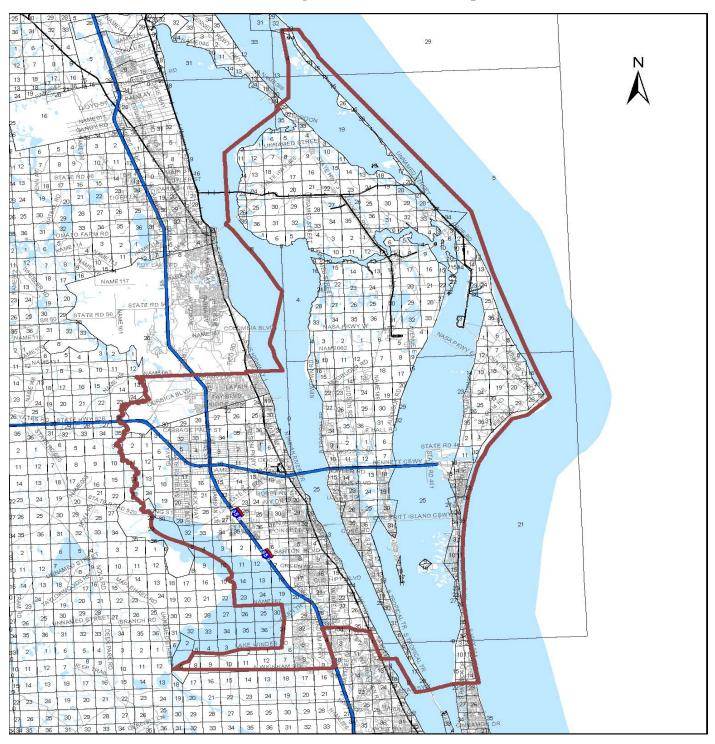
ISSUED: June 9, 2010

BY: Marshall M. Criser III, President – FL Miami, Florida

EFFECTIVE: June 10, 2010

COCOA EXCHANGE

Cocoa Exchange Service Rate Area Map



Miami, Florida

COCOA EXCHANGE Ninth Revised Page 2 Cancels Eighth Revised Page 2

EFFECTIVE: June 10, 2010

Cocoa Exchange Service Rate Area Map

COCOA EXCHANGE
Thirteenth Revised Page 3
Cancels Twelfth Revised Page 3

BY: Marshall M. Criser III, President – FL

Miami, Florida EFFECTIVE: June 10, 2010

Cocoa Exchange Service Rate Area Map

Miami, Florida

COCOA EXCHANGE Second Revised Page 4

Cancels First Revised Page 4

EFFECTIVE: June 10, 2010

Cocoa Exchange Service Rate Area Map