ORIGINAL

TO: RECORDS & REPORTING

Re: 960786-TP

FLORIDA MASTER TEST PLAN

AFA APP CAF	
CMU	
CTR	
EAG	
LEG	
MAS	
OPC PAI	
SEC	
WAW	
OTH	

12104 OCT-68

The State of Florida Public Service Commission

BellSouth Telecommunications, Inc. OSS Evaluation Project Master Test Plan

Draft
Version 1.0



September 30, 1999



DOCUMENT NUMBER-DATE

Contents

I. DOCUMENT CONTROL	
A. DISTRIBUTION	1
B. APPROVED BY	2
II. INTRODUCTION	
A. BACKGROUND	3
B. SCOPE	3
C. OBJECTIVE	4
D. AUDIENCE	4
E. ASSUMPTIONS	5
F. LIMITATIONS	6
G. DOCUMENT STRUCTURE	7
III. TEST PLAN FRAMEWORK	
A. TEST SCENARIOS	9
1.0 Scenario Purpose	10
2.0 Scenario Use	10
B. TEST DOMAINS	14
C. TEST FAMILIES	15
D. TEST PROCESSES	
1.0 Transaction-Driven System Analysis	16
2.0 Operational Analysis	16
E. EVALUATION CRITERIA	
F. TEST PROCESS ELEMENTS	
1.0 Entrance Criteria	
2.0 Exit Criteria	
3.0 Evaluation Techniques	20
IV. PERFORMANCE METRICS REVIEW TEST SECTION	21
A. PURPOSE	21
B. Organization	
C. SCOPE	
D. TEST PROCESS	
1.0 Test PMR1: Data Collection and Storage Verification and Validation Review	
2.0 Test PMR2: Metrics Definition and Standards Development and Documentation Verification	and Validation
Review	25
3.0 Test PMR3: Metrics Definition and Standards Change Management Verification and Validat	
4.0 Test PMR4: Metrics Data Integrity Verification and Validation Review	
5.0 Test PMR5: Metrics Calculations Verification and Validation Review	
· ·	
V. PROCESSES AND PROCEDURES REVIEW TEST SECTION	
A. Purpose	
B. Organization	
C. SCOPE	
D. TEST PROCESS	
1.0 Test PPR1: Change Management Practices Verification and Validation Review	
2.0 Test PPR2: Account Establishment & Management Verification and Validation Review	
3.0 Test PPR3: OSS Interface Help Desk Functional Review	
4.0 Test PPR4: CLEC Training Verification and Validation Review	
5.0 Test PPR5: OSS Interface Development Verification and Validation Review	
6.0 Test PPR6: Collocation and Network Design Verification and Validation Review	44

7.0 Test PPR7: POP Manual Order Process Evaluation	
8.0 Test PPR8: POP Work Center Support Evaluation	48
9.0 Test PPR9: Provisioning Process Evaluation	50
10.0 PPR10: Billing Work Center/Help Desk Support Evaluation	55
11.0 Test PPR11: Daily Usage Feed Returns - Process Evaluation	60
12.0 Test PPR12: Daily Usage Production and Distribution - Process Evaluation	62
13.0 Test PPR13: Bill Production and Distribution - Process Evaluation	
14.0 Test PPR14: End-to-End M&R Process Evaluation	
15.0 Test PPR 15: M&R Work Center Support Evaluation	67
16.0 Test PPR 16: Network Surveillance Support Evaluation	
VI. TRANSACTION VERIFICATION AND VALIDATION TEST SECTION	
A. Purpose	
B. Organization	
C. Scope	73
D. TEST PROCESSES	
1.0 Test TVV1: POP Functional Evaluation	
2.0 Test TVV2: POP Volume Performance Tests	
3.0 Test TVV3: Order "Flow Through" Evaluation	86
4.0 Test TVV4: Provisioning Verification and Validation	88
5.0 Test TVV5: M&R TAFI Functional Evaluation	90
6.0 Test TVV6: M&R ECTA Functional Evaluation	93
7.0 Test TVV7: M&R TAFI Performance Evaluation	97
8.0 Test TVV8: M&R ECTA Performance Evaluation	99
9.0 Test TVV9: End-to-End Trouble Report Processing	101
10.0 Test TVV8: Billing Functional Usage Evaluation	103
11.0 Test TVV11: Functional Carrier Bill Evaluation	106
APPENDIX A: TEST SCENARIOS	110
APPENDIX B. NORMAL AND PEAK VOLUME TEST SECTION	115
A. Purpose	
B. SCOPE	115
C. DATA DEVELOPMENT	115
APPENDIX C: STATISTICAL APPROACH	
A. OVERVIEW	
A. OVERVIEW	116
B. MEASURES	116
C. SAMPLING	116
D. HYPOTHESIS TESTING	116
E. PARITY TESTS AND NON-PARITY TESTS	117
F. RESULTS	
APPENDIX D: METRICS - QUANTITATIVE	118
APPENDIX E: REFERENCE DOCUMENTS	128
APPENDIX F: GLOSSARY	131



I. Document Control

A. Distribution

Table I-1: Distribution List For Document

Contact	Organization Date Sent
Bob Barber	AT&T
Bob Kirchberger	AT&T
Chris Nurse	AT&T
Mark Keffer	AT&T
Tim Connolly	AT&T
Sharon Norris	AT&T
Marcia Rule	AT&T
Cheryl Bush	AT&T
Rhonda Merritt	AT&T
Rick Melson	ACI-Rhythms
Kathy Wilson-Chu	BellSouth
Tasha Ervin	BellSouth
William Stacy	BellSouth
Marshall Criser	BellSouth
Nancy Sims	BellSouth
Andrea Kearney	FCC
Vicki Kaufman	FCCA
Michael Gross	FCTA
Martha Johnson	FCTA
Lisa Harvey	FPSC
Carl Vinson	FPSC
Paul Stallcup	FPSC
Lynn Fisher	FPSC
Walter D'Haeseleer	FPSC
Beth Keating	FPSC
Sally Simmons	FPSC
Calvin Favors	FPSC
John McLaughlin	KMC
Charles King	KPMG
Michael Weeks	KPMG
Raymond Sears	KPMG
Michael Adderly	KPMG
Keith Lukshin	KPMG
Mia Okumura	KPMG
Wilson Hendricks	KPMG
William Pitcher	KPMG
John Eringis	KPMG
Carl Giesy	MCI WorldCom
Michelle Billand	MCI WorldCom
Sherry Lichtenberg	MCI WorldCom
Georgia Highland	MCI WorldCom

Table I-1: Distribution List For Document

Contact	Organization Date Sent
Evelyn Ruffin	MCI WorldCom
Dulaney O'Rourke	MCI WorldCom
Donna McNulty	MCI WorldCom
Earl Poucher	Office of Public Counsel
Wayne Stavanja	Supra Telecom
Brent Marshall	US Department of Justice
Anu Seam	US Department of Justice
Frances Marshall	US Department of Justice

B. Approved By

Table I-2: Approval List For Document

Person	Department	Date
Lisa Harvey	Florida Public Service	
	Commssion	

Table I-3: Version Control

Version	Date	Reason
1.0	September 30, 1999	Initial Draft Release

II. Introduction

A. Background

The Telecommunications Act of 1996 (the Act) requires BellSouth Telecommunications, Inc., Florida (BST-FL) to:

- Provide just, reasonable and nondiscriminatory access to its operations support systems (OSS);
- Provide the documentation and support necessary for competitive local exchange carriers (CLECs) to access and use these systems; and
- Demonstrate that BST-FL's systems are operationally ready and meet prescribed performance standards.

Compliance with these requirements will allow competitors to obtain pre-ordering information, submit service orders for resold services and unbundled network elements (UNEs), submit trouble reports, and obtain billing information at a level deemed to be non-discriminatory when compared with BST-FL's retail operations.

BST-FL's offers various systems, including both application-to-application interfaces and terminal-type/Web-based systems, which CLECs can use to access BST's OSS in order to perform these tasks. The Florida Public Service Commission (FPSC) has retained KPMG LLP (KPMG) to design a Mater Test Plan which will assist it with assessing whether BST-FL is meeting these requirements.

B. Scope

This document describes the plan to evaluate BST-FL's OSS systems, interfaces, and processes that enable CLECs to compete with BST-FL's for customers' local telephone service. In determining the breadth and depth of the test, all stages of the CLEC-ILEC relationship were considered. These include the following:

- · Establishing the relationship
- · Performing daily operations
- Maintaining the relationship

Further, each of the service delivery methods — resale, unbundled network elements (UNE) and combinations of UNEs — were included in the scope of the test.

The plan has been divided into three test families to organize and facilitate testing:

Performance Metrics Review (PMR)



- Policies and Procedures Review (PPR)
- Transaction Validation and Verification (TVV)

Within each of the test families, the methods and processes to be applied to measure BST-FL's performance are described along with the specific points in the systems and processes where BST-FL performance will be evaluated. The results of the test will be compared against measures and criteria identified by the FPSC and other measures and criteria as deemed appropriate by the FPSC.

This plan also describes the development and application of scenarios to be used within the TVV test families in evaluating BST-FL's OSS and related support services. KPMG developed these scenarios to test the functionality of BST-FL's pre-ordering, ordering, and provisioning (POP); maintenance and repair (M&R); and billing systems. The scenarios were designed to depict real-world situations that CLECs currently face or may face in the near future. The scenarios will be used to develop test cases that provide a detailed description of the transactions and introduce additional variables such as errors and supplements to further simulate real world transactions.

C. Objective

This overall objective of this document is to provide a description of a comprehensive plan to test BellSouth's OSS systems, interfaces, and processes. This Master Test Plan shall be the basis by which individual tests can be developed and executed. The test results will help the FPSC to determine whether BST-FL's provision of access to OSS functionality enables and supports CLEC entry in the local market. To meet these objectives, KPMG developed a test plan that is intended to provide adequate breadth and depth to evaluate the entire CLEC/ILEC relationship under real world conditions.

D. Audience

The audience for this document falls into two main categories:

- Readers using this document during the testing process
- 2. Interested parties who have some stake in the result of the BST-FL OSS evaluation and wish to have insight into the evaluation effort

The primary user of this document is the Phase II Test Manager. Others are the FPSC, BST-FL, the CLECs, the Department of Justice (DOJ), and the Federal Communications Commission (FCC).

Test Manager

The Phase II Test Manager has overall responsibility for the management of the testing process described in this document. This document will be used by the Phase II Test Manager to guide the various parties involved in this testing effort.



Certified Software Interface (CSI)

The CSI is the entity responsible for the array of technologies which enable transactions to be submitted to and received by BST-FL. These technologies will be developed and maintained by the Phase II Test Manager. Others, working under the direction of the Phase II Test Manager, may provide additional technology.

Florida Public Service Commission

The Florida Public Service Commission is responsible for providing input on additional tests, measures, or criteria that should be considered. The Phase II Test Manager will provide results and preliminary evaluation of the results to the FPSC. The FPSC is responsible for the final evaluation of the test results.

BellSouth Florida

BST-FL will use this document to understand the testing framework in order to prepare its test bed. This document describes the requirements BST-FL must satisfy to prepare for and execute the tests.

The CLEC Community

The CLECs will use this document to understand the breadth and depth of the test. In addition, this document describes the elements required of the CLECs to prepare for their role in the tests.

Department of Justice

The Department of Justice may observe the process of developing, conducting, and evaluating the tests.

The Federal Communications Commission

The Federal Communications Commission may observe the process of developing, conducting, and evaluating the tests.

E. Assumptions

This section describes the assumptions made in the development of this Test Plan.

- BST-FL will provide suitable resources in sufficient numbers to assist the Phase II Test Manager and the Certified Software Interface with the evaluation effort.
- BST-FL will provide access to appropriate documentation.
- BST-FL will provide the necessary resources, facilities, and support to set up the Certified Software Interface and the test bed required to execute the



tests (e.g., office space; equipment; IDs; security access; customer accounts and addresses; and appropriate company codes).

- BST-FL will process test transactions as part of normal processing including the provisioning of some scenarios/test cases.
- BST-FL will provide the facilities required to execute the live scenarios.
- BST-FL will allow the Phase II Test Manager to observe retail and wholesale processes on-site during the evaluation effort.
- BST-FL and the CLECs will give the Phase II Test Manager access to historical data and current operational reports, as needed, to complete the evaluation.
- BST-FL will allow the Phase II Test Manager to inspect algorithms that may have a bearing on parity access, such as the algorithm used to manage trouble reports.
- BST-FL will maintain a stable environment for the duration of the evaluation.
- The Certified Software Interface will maintain a results database.
- The Certified Software Interface will evaluate the documentation, integration support, and interfaces that BST-FL provides CLECs trying to develop and access its OSS.
- Regulatory, legal, and confidentiality issues or concerns can be resolved without significant impact to either the intent of the tests, the ability to execute the tests, or the schedules for their execution.

F. Limitations

The purpose of this section is to describe some limitations of the testing effort. These limitations will be described in terms of what is to be tested and what conclusions can be drawn from the results.

In some cases, certain order types, troubles, and processes may not be practically tested by the Certified Software Interface. Examples include orders with very long interval periods (such as the establishment of collocation arrangements) or high volumes of test provisioning transactions. Accordingly, the test may take the form of an interview, inspection, live orders review, review of historical performance or operational reports, or some other method that will capture the performance of BST-FL with respect to the order types and processes in question. The Test Family Test Plans will identify the tests that can be executed live and those that must be executed by other means. Long



- interval tests that prove to have no alternative test methods that foreshorten the test will be referred, with a recommendation for disposition, to the FPSC. The FPSC will make the final decision regarding the disposition of such tests.
- Operational, time and resource constraints make it impossible to construct
 a completely, exhaustive test suite. Significant effort has been expended
 to clearly portray the scope of the proposed suite, and it is believed this
 suite does provide both extensive and sufficient coverage. Provision has
 been made in the plan to amend or extend the test coverage if, in the
 judgment of the FPSC, an amendment or extension is deemed justified.
- It is not practical or desirable to execute certain live tests that would disrupt service to BST-FL or CLEC customers. An example would be a Maintenance and Repair test that requires an equipment failure. BST-FL performance for these test cases will be evaluated by other means. The Test Family Evaluation Plans will identify the tests that can be executed live and those that must be executed by other means.

G. Document Structure

This section describes the structure of the document. It includes a table that lists each major section number along with a brief description.

Sect. No. Section Content Identifies document distribution and necessary approvals. Document Control Introduction to the Documents project background, scope, and objectives, assumptions, and limitations. Includes who should read Document the document, and how it is structured. Ш Test Plan Framework Describes the methodologies for testing BellSouth's systems, interfaces and processes. Includes how testing is segmented and organized, testing components, entrance and exit criteria, data acquistion, and traceability. \mathbf{N} Performance Metrics Review Describes the methods and procedures for evaluating BST-FL's data collection, transfer, and processing into its **Test Section** performance metrics. Describes the methods and procedures for evaluating the Policies and Procedures Review Test Section BST-FL Wholesale's business rules. VΙ Transaction Verification and Describes the methods and procedures for verifying and Validation Test Section validating BST-FL's core systems through a series of transaction tests. VI Overview Describes the roles and responsibilities, testing deliverables, and testing controls. Appendix A **Test Scenarios** Describes the scenarios to be used in this test. Appendix B Normal and Peak Volumes Describes the volumes to be used in testing. Test Section Describes the statistical methods and tests used to Appendix C Statistical Approach determine whether parity exists.

Table II-1 Document Overview



Table II-1 Document Overview

Sect. No.	Section	Content
Appendix D	Metrics Criteria	Lists metrics for process areas gathered from sources such
		as the Interim Guidelines.
Appendix E	References / Documents	References used in developing this document.
Appendix F	Glossary	Testing terms and definitions used in this document.



III. Test Plan Framework

The overall test of BST-FL's OSS is designed to be multi-faceted and provide end-to-end coverage of the systems, interfaces, and processes that fall within the scope of the testing effort. In constructing a master test plan, many factors were considered, including the systems and processes to be tested, the measurement points and respective evaluation criteria, and the necessary conditions required to stage a successful, efficient, and objective test. The Phase II Test Manager is expected to execute all tests listed in this plan.

In order to develop a comprehensive, complete, and thorough test of BST-FL's OSS systems, interfaces, and processes, the master test plan framework was defined along five key dimensions:

- Test Scenarios
- Test Families
- Test Domains
- Test Processes
- Evaluation Criteria

The test scenarios and the test domains define **what is to be tested**. Test scenarios provide the contextual basis for testing by defining the transactions, products, volumes, data elements, and other variables that must be considered and included during testing. The test families organize the systems and processes to be tested. The test domains define the systems and processes to be tested.

Test processes and evaluation criteria define how testing will be conducted. Test processes define the techniques, measures, inputs, activities, and outputs of each component test. Evaluation criteria serve as the basis for evaluation by defining the norms against which test results are compared.

These concepts are discussed in more detail in the following sections.

A. Test Scenarios

Based on KPMG's industry experience, the knowledge gained from the New York Public Service Commission Test, and from the Pennsylvania Public Utility Commission Test, as well as a review of the available offerings in Florida, KPMG has developed a representative set of test scenarios.

The test scenarios describe at a high level realistic situations in which CLECs purchase wholesale services and network elements from BST-FL to be resold or repackaged to the CLEC's end-user customer on a retail basis. The key principles applied in generating the



scenarios included: (1) emulating real world coverage, mix, and types of transactions while (2) balancing the requirement for practical and reasonably executable transactions which would not unduly disrupt normal production or negatively affect customer service. In general, each test scenario describes a real-world situation that will be used to create test cases.

1.0 Scenario Purpose

Scenarios serve several key purposes. Scenarios help define the products, services, and transactions that should be included for testing. In this regard, test scenarios provide the guidance and framework for developing "real world" test cases to simulate live production in a controlled test environment. The test cases provide the actual detailed instructions required to build individual transaction test instances.

These scenarios will be used to test functionality, performance, and other attributes associated with the ability of CLECs to access information from BST-FL business processes and associated systems. Scenarios provide a way to bridge across test domains and families, thereby facilitating both point-specific and end-to-end testing of various systems and processes and providing the breadth and depth of coverage of products and services to be tested.

2.0 Scenario Use

Variables will be introduced into the scenarios to create a number of test cases. Types of variables include errors (e.g., invalid USOCs), supplements (e.g., changes to an order), and Maintenance and Repair (M&R) test situations. Test cases may also vary by the type of features that are requested and the characteristics of the customer. For example, one test case may specify call waiting as a feature but another may use caller ID instead of call waiting. Similarly, for the same scenario, one test case may specify a single-line residence customer and another may specify a five-line business customer. The test cases may also vary the timing and sequence of the transactions.

The following chart depicts several possible variations of test cases for each scenario. In this example, the variables include supplements, M&R, and errors.



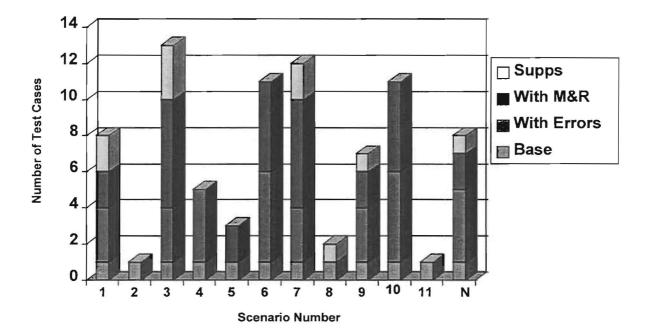


Figure III-1: Scenarios and Test Cases

Detailed test instances will be generated from these test cases. Test instances represent a set of transactions described by a test case for a specific customer account. For example, a test case might specify "migrate a two-line business customer from BST-FL to a CLEC and add call waiting on the primary line." A test instance would perform the necessary pre-ordering inquiries and send an order to accomplish this activity for a specific two-line business customer account. Volumes of test instances must be assigned to each of the test cases based on complexity and expected real world production. While more complex scenarios are expected to occur with less frequency, test instance generation must ensure that the more complex and high value cases do occur in sufficient numbers to obtain adequate coverage. The following chart depicts the methodology in determining the appropriate distribution of transactions with simpler transactions occurring more frequently than complex transactions.



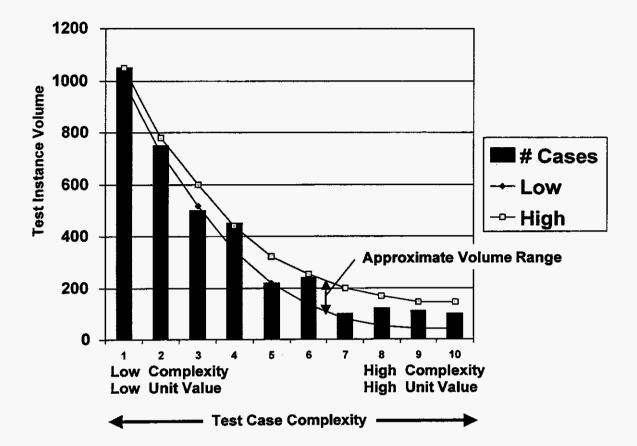


Figure III-2: Volume Distribution by Complexity

After determining the appropriate distribution, normal expected volumes will then be assigned to each of the test cases based on complexity and expected real world production in the December 2001 timeframe. Individual test instances that match the test cases will be generated based on the volume that has been assigned. These projected test volumes will be used to measure BST-FL's ability to meet prescribed functionality and measures of service (e.g., response times, intervals) in this timeframe.

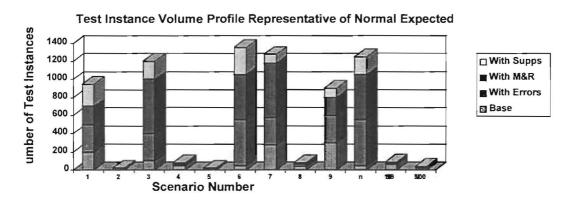


Figure III-3: Normal Expected Volumes

In addition, a stress volume test will be conducted to test the capacity and identify potential choke points of the interfaces. Stress volumes will be assigned to a subset of the test case types based on some multiplier of the normal expected volumes.

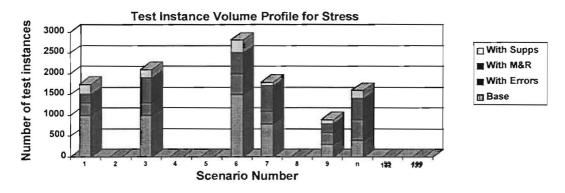


Figure III-4: Stress Volumes

These test instances will be utilized for *transaction-driven system analysis* test processes which are further discussed below.

A list of the scenarios is provided in table form in Appendix A. In general, they specify a high-level description of a transaction situation. For example, one scenario is to change features for an existing CLEC Resale business POTS customer. These scenarios are used to generate specific test cases. For example, from the scenario mentioned above, there could be several test cases.

One such test case might be to delete Call Waiting and add Caller ID to each line of a ten-line business customer with sequential hunting among the lines. Another case might be to add hunting to a five-line business customer account and then cancel the order after two days. Yet another case might be to remove hunting from a seven-line business customer and then supp the order three days later to remove Call Waiting from the auxiliary lines. A further case might be to introduce a specific intentional error



Draft Copy

in this order and then supp to correct the error. Each of these test cases would drive the definition of detailed test instances for various components of the total test. These test instances would correspond to the test case for a specific customer account. The Phase II Test Manager is expected to transmit numerous test instances for each of more that 500 test cases. Only the high-level scenarios, and not the more detailed test cases or instances are listed in this document to assure that the test will as blind as possible.

B. Test Domains

The areas subject to testing exist in four domains that mirror the major business functions performed by a telecommunications carrier:

- Pre-Order, Order, and Provisioning (POP)
- Maintenance and Repair (M&R)
- Billing (BLG)
- Relationship Management and Infrastructure (RMI)

These four domains correspond to the four respective business functions that comprise the BST-FL/CLEC relationship. The domains are useful in defining the areas to be tested and the specific tests to be conducted.

Pre-Order, Order, and Provisioning Domain

This domain is comprised of the systems, processes, and other operational elements associated with BST-FL's support for Pre-Ordering, Ordering, and Provisioning activities for wholesale services and unbundled network elements. The purpose of the specified tests is to evaluate functionality, to evaluate compliance with prescribed measurements, and to provide a basis for comparing this operational area to parallel systems and processes supporting BST-FL's Retail Operations.

Maintenance and Repair Domain

This domain is comprised of the systems, processes, and other operational elements associated with BellSouth's support for Wholesale Maintenance and Repair activities. Tests associated with this domain provide a basis for comparing this operational area to parallel systems and processes supporting BellSouth's Retail Operations.

Billing Domain

This domain is comprised of the systems, processes and other operational elements associated with BST-FL's support for Wholesale Billing. Tests associated with this domain are designed to evaluate BST-FL's compliance to measurement agreements and to ensure adherence to sound management practices.

Relationship Management & Infrastructure Domain



This domain is comprised of the systems, processes and other operational elements associated with BST-FL's establishment and maintenance of business relationships with the CLECs.

C. Test Families

The areas subject to testing have been organized into three test families that are composed of tests that require similar methods of evaluation. The three test families are:

- Transaction Verification and Validation
- Processes and Procedures Review
- Performance Metrics Review

These three test families are useful in organizing the areas to be tested and the specific tests to be conducted. The Transaction Verification and Validation (TVV) test family will be comprised of transaction-based tests, while the Processes and Procedures Review (PPR) test family will review BST-FL's wholesale business rules and management practices. The third test family, Performance Metrics Review (PMR), will review BST-FL's service quality measurement data collection, calculation, and reporting functions.

Within each of these test families, specific test targets have been identified for testing. The POP, Billing, and M&R domains will be addressed in each of the test families. RM&I will be addressed completely within the PPR test family. The relationship between the test families and test domains is shown below.

 POP
 Billing
 M&R
 RM&I

 PMR
 X
 X
 X

 PPR
 X
 X
 X

 $\overline{\mathbf{x}}$

Figure III-5: Domain/Test Family Matrix

D. Test Processes

Within each of the three test families, specific test processes to be executed have been defined.

In general, two kinds of tests have been developed:

TVV

- Transaction-Driven System Analysis
- Operational Analysis



1.0 Transaction-Driven System Analysis

Tests utilizing transaction-driven system analysis rely on initiation of transactions, tracking of transaction progress, and analysis of transaction completion results to evaluate a system under test. Transaction-driven system analysis requires defining several key facets of testing, including the data sources (e.g., CLEC live data, BST-FL historical data), the system components under test (e.g., application-to-application interfaces, graphical user interfaces), and volumes (e.g., normal, stress).

The transactions, or test instances, to be used in each transaction-driven system analysis test will be derived from higher level sets of one or more transactions called test cases, which in turn have been developed from test scenarios. See the Scenario section above for additional discussion. Many transaction-driven tests utilize a Certified Software Interface (CSI) to facilitate testing.

Certified Software Interface (CSI)

The CSI provides the capability to generate the full suite of real world test cases by submitting transactions via BST-FL's electronic interfaces and collecting information about the response times, intervals, and other compliance measures.

The CSI will generate and submit the required number of transactions to test the expected normal and stress volumes, ensure the processing of the full breadth of transactions during the test period, and repeat test cases in the required volumes in a controlled test environment. A work center will be assembled to provide for interactive processing, such as handling errors, exceptions, and resubmittals. This work center will also submit manual transactions to BST-FL and await responses.

Further, the CSI will be required to document its ability to build, test, and place in operation the functionality required to successfully process transactions utilizing BST-FL's documentation, account management, help desk, and training support.

2.0 Operational Analysis

Tests utilizing operational analysis focus on the form, structure, and content of the business process under study. This test method will be used to evaluate day-to-day operations and operational management practices, including policy development, procedural development, and procedural change management. Operational analysis validates and verifies the results of a process to determine that the process functioned correctly and according to documentation and expectations. Operational analysis also tests compliance by reviewing management practices and operating procedures against legal, statutory, and other requirements.

E. Evaluation Criteria

Measures and their corresponding evaluation criteria provide the basis for conducting tests. Evaluation criteria are the norms, benchmarks, standards, and guidelines used to



evaluate measures identified for testing. Evaluation criteria provide a framework for the scope of tests, the types of measures that must be taken during testing, and the approach necessary for analyzing results.

There are four types of evaluation criteria:

Evaluation Examples Criteria Type These criteria set a threshold for performance System response time is four Quantitative seconds or less. where a numerical range of values is possible, such as response time. These criteria set a threshold for performance Documentation defining daily Qualitative where a range of quality values is possible, usage feeds is adequate. such as level of customer satisfaction. These are criteria that require two CLEC transaction time no greater Parity measurements to be developed and than BST-FL Retail transaction compared, such as whether external response time. time is at least as good as internal response These are criteria where only two possible Documentation defining daily Existence usage feeds exists. test results can exist (e.g., true/false, presence/absence), such as whether a document exists or not.

Table III-1: Evaluation Criteria

The evaluation criteria to be applied in the overall test effort are based largely on the legal and regulatory requirements for functionality and performance applicable to BST-FL's OSS. Overall, evaluation criteria are derived from three types of sources, as shown below.

Evaluation Criteria Source Types	Description
Legal and Regulatory Requirements	Requirements specified by statute and regulation, such as FCC orders, court orders, FPSC regulations, federal and state statutes, and other binding requirements resulting from judicial or governmental proceedings.
Consensus Requirements	Norms, benchmarks and standards developed by formal consensus proceedings, such as the FPSC's Collaborative Work Groups.
Good Management Practices (GMP)	Widely recognized standards and guidelines promulgated by sanctioned industry and governmental organizations and other bodies (e.g., Telecommunications and Industry Forum); also includes benchmarks, performance goals, and guidelines derived from industry and topic area experts, BST-FL and CLEC performance targets, publications, academic journals and other sources.

Table III-2: Sources of Evaluation Criteria

F. Test Process Elements

For every test defined within each test family, the test process includes a description of the test, its objectives, the targets and scope of the test, the measures to be used, the test



scenarios which apply to the test, the test's inputs, activities, and outputs, as well as entrance and exit criteria. Several key test process elements are described in the following sections. Each test process specifies the evaluation techniques used to capture and analyze information developed during testing and the evaluation measures used to conduct testing.

1.0 Entrance Criteria

Entrance criteria are those requirements that must be met before individual tests can commence. Global entrance criteria, which apply to every individual test (except where noted otherwise), include the following:

1. The Test Plan has been approved.

The Test Plan must be approved by the FPSC.

2. All legal dependencies have been resolved.

Any pending legal and regulatory proceedings that impact the ability to perform the test must be concluded in a manner which allow testing to proceed. Any necessary legal or regulatory approvals must be secured.

3. The FPSC has verified measurements to be used in the test.

The metrics to be used in the test must be agreed to and fully defined. In addition they must be fully functional, tested, and operationally ready. Fully functional BST-FL measurements are required to support collection of test results and to ensure a method exists to monitor on-going compliance. With assistance from the Phase II Test Manager, the FPSC will assess the operational readiness of all required BST-FL measurements and verify that all requirements have been met.

4. All required BST-FL interface capabilities must be operationally ready.

Electronic interfaces to all OSS access functions of Pre-Ordering, Ordering, Provisioning, Maintenance and Repair, and Billing must be fully tested and operational. All GUI interface capabilities to be tested must be operational.

5. For transaction tests to begin, the Certified Software Interface must be operationally ready.

The CSI is to be developed by the Phase II Test Manager based on specifications and documentation provided by BST-FL. The successful operation of the CSI will demonstrate the feasibility of developing, testing, and operating the CLEC side of the OSS interface based upon documentation supplied by BST-FL.



6. The Phase II Test Manager will review relevant source documentation from the Georgia Test.

The Phase II Test Manager will review interview reports, summaries, and walkthrough reports from the Georgia test where appropriate. This step will provide testers with background information on business functions which are the same in both GA and FL.

In addition to these global entrance criteria, test-specific entrance criteria, where applicable, are defined within each test.

Criteria Responsible Party The Test Plan has been approved. **FPSC** BST-FL, FPSC All legal dependencies have been resolved. Resolutions to legal dependencies approved. **FPSC** The Collaborative Work Groups have completed the **FPSC** definition of interim metrics to be used in Florida and the FPSC has verified all other relevant measurements to be used in the test. BST-FL All required BST-FL interface capabilities must be operationally ready. The Certified Software Interface must be CSI, Phase II Test Manager operationally ready. Phase II Test Manager has reviewed relevant source Phase II Test Manager documentation from the new Georgia Test.

Table III-3 Global Entrance Criteria

2.0 Exit Criteria

Exit criteria are the requirements that must be met before the tests defined in the Test Plan can be concluded.

1. All required test activities must be completed.

For each test, all fact finding and analysis activities must be completed. All results and test methodologies have been documented.

2. All change control, verification, and confirmation steps have been completed.

The results of test activities must be documented and reviewed for accuracy. Any results that require clarification or follow-up are confirmed.

In addition to these global exit criteria, test-specific exit criteria, where applicable, are defined within each test.

Table III-4 Exit Criteria

Criteria	Responsible Party
All required test activities must be completed.	Phase II Test Manager



Criteria	Responsible Party
All change control, verification, and confirmation	Phase II Test Manager
steps have been completed.	

3.0 Evaluation Techniques

Each test relies on one or more techniques to collect and record measurements and analyze the results. The five types of techniques defined for this test are described in the chart below.

Table III-5: Evaluation Techniques

Technique	Description
Transaction Generation	Transaction generation is the use of live, historical, and/or generated data which is executed through the system under review. The results of this test are evaluated for quality.
Report Review	Review and analysis of historical data, reports, metrics, and other information in order to assess the effectiveness of a particular system or business function. This includes performance measurement reports and other management reports.
Inspection	Physical review of process activities and products, including site visits, walk-throughs, read-throughs, and work center observations.
Logging	Monitoring activities and collecting information by logging process events and products as they happen. Logging can be mechanized or manual.
Document Review	Compilation and review of books, manuals, and other publications related to the process and system under study.



IV. Performance Metrics Review Test Section

A. Purpose

The purpose of this section is to define the specific tests to be undertaken in evaluating the systems, processes, and other operational elements associated with BST-FL's support for Performance Metrics (Service Quality Measurements).

B. Organization

The Performance Metrics Review is organized into three test target areas, which represent the key focus areas for testing in this domain. The Performance Metrics scope section contains a series of tables that identify the specific tests to be associated with each target test area. The tables are organized based upon subject test matter.

The subsequent section, Performance Metrics Review "Test Process," provides additional information and tables that further define the testing approach, inputs, outputs, as well as entrance and exit criteria.

C. Scope

The Performance Metrics Review test family is comprised of three test target areas, representing important and generally distinct areas of effort undertaken by BST-FL. The three test target areas are:

- Standards & Definitions
- Data Processing
- Data Retention

Each target test area is further broken down into a number of increasingly discrete Process and Sub Process Areas that serve to identify the particular area of interest under test.

D. Test Process

Five tests have been designed to address the three test target areas. The organization of the subject test processes is as follows:

PMR1: Data Collection and Storage Verification and Validation Review

PMR2: Metrics Definitions and Standards Development and Documentation Verification and Validation Review

PMR3: Metrics Definitions and Standards Change Management Verification and Validation Review

PMR4: Metrics Data Integrity Verification and Validation Review

PMR5: Metrics Calculations Verification and Validation Review

The three test target areas and five metrics tests will review all of the service quality measures that BST-FL is currently reporting, in part based on requirements of state and federal regulators. Most of these metrics are calculated and reported using BellSouth's Performance Measurement Analysis Platform (PMAP). Based on the FPSC Staff Proposal for Third-Party Testing of BellSouth's Operations Support Systems, some modifications and additions to the list of current measures will be made before the test commences. Appendix D contains the list of metrics to be used in the test and all of the metrics listed there are expected to be included in the metrics tests incorporating these modifications.

The metrics tests will involve an examination of both live industry data and, where applicable, data from the test transactions performed by the Phase II Test Manager. The tests will involve an investigation of the processes both for developing the metrics and for deriving the standards derived from retail analogs. That is, both CLEC and Retail data will be included in the test. In addition, the FPSC Staff Proposal indicated that the test should "[analyze] the adequacy and appropriateness of the measures provided in BST's SQM." To address this need, the Phase II Test Manager will make an assessment, based on its professional judgement, of whether there are any major gaps in the coverage of the BST-FL metrics. This judgement could be based in part on the results of the Processes and Procedures Reviews and the Transactions Verification and Validation tests described elsewhere in this test plan.

1.0 Test PMR1: Data Collection and Storage Verification and Validation Review

1.1 Description

This test evaluates key policies and practices for collecting and storing raw and target data necessary for the creation of performance metrics. The procedures both for data used in the calculation of the metrics and data required for the calculation of retail analogs will be included. This test will rely on checklists and inspections.

1.2 Objectives

The objectives of this test are to determine the adequacy and completeness of key policies and procedures for collecting and storing performance data.

1.3 Entrance Criteria

Grieria	Responsible Party
Global Entrance Criteria requirements	See Table III-3
Process evaluation checklist	Phase II Test Manager
Interview guides	Phase II Test Manager

1.4 Test Scope

Table IV-1 Test Target: Data Collection and Storage Verification and Validation Review

Process Area	Sub Process/ Attribute	Evaluation Measure	Evaluation Technique	Criteria Type
Collection of Data	Collection policies & procedures	Adequacy and completeness of collection policies and procedures	Inspection Document review Report review	Qualitative
	Identification of collection points	Applicability of and measurability from control points	Inspection	Qualitative
	Existence of collection tools	Adequacy and scalability of data collection tools	Inspection	Qualitative
	Internal Controls	Adequacy and completeness of the internal control process	Inspection Document review Report Review	Qualitative
Storage of Data	Storage policies & procedures	Adequacy and completeness of storage policies and procedures	Inspection Document review Report review	Qualitative
	Identification of storage sites	Applicability of and measurability from control points	Inspection	Qualitative
	Existence of storage tools	Adequacy and scalability of data storage tools	Inspection	Qualitative

Table IV-1 Test Target: Data Collection and Storage Verification and Validation Review

Process	Sub Process/	. i carlo de companio de la companio del companio della companio d	Evaluation	Criteria
Area	Attribute		Technique	Type
	Internal Controls	Adequacy and completeness of the internal control process	Inspection Document review Report Review	Qualitative

1.5 Scenarios

This test does not rely on scenarios.

1.6 Test Approach

1.6.1 Inputs

- 1. BST-FL Metrics Policies and Processes documentation
- 2. PMAP Documentation
- 3. Other procedural and technical documentation
- 4. Evaluation checklists
- 5. Interview guides

1.6.2 Activities

- 1. Gather information
- 2. Review collection and storage policies and procedures
- 3. Perform walkthrough of BST-FL facilities
- 4. Perform interviews and documentation reviews
- 5. Complete evaluation checklists and interview summaries
- 6. Develop and document findings.

1.6.3 Outputs

- 1. Completed evaluation checklists and interview summaries
- 2. Summary report

1.7 Exit Criteria

Citera	Responsible Party
Limited to Global Exit Criteria requirements	See Table III-4



2.0 Test PMR2: Metrics Definition and Standards Development and Documentation Verification and Validation Review

2.1 Description

This test evaluates the overall policies and practices for developing and documenting metrics definitions and standards. This test will rely on checklists, document reviews and inspections.

2.2 Objectives

The objectives of this test are to determine the adequacy and completeness of key procedures for developing, documenting, and publicizing standards and definitions for performance metrics.

2.3 Entrance Criteria

NUMBER OF THE PROPERTY OF THE CONTROL OF THE PROPERTY OF THE P	Responsible Party
Global Entrance Criteria requirements	See Table III-3
Process evaluation checklist	Phase II Test Manager
Interview guides	Phase II Test Manager

2.4 Test Scope

Table IV-2 Test Target: Metrics Definition and Standards Development and, Documentation Verification and Validation Review

Process Area	Sub Process/ Attribute	Evaluation Measure	Evaluation Technique	Criteria Type
Official Standards	Documentation of Official Standards	Adequacy and completeness of official standards	Inspection Document review Report review	Qualitative
	Distribution of Official Standards	Adequacy and completeness of the distribution of the standards	Inspection Document review Report review	Qualitative
Working Standards	Documentation of working standards	Adequacy completeness of standards	Inspection Document review Report review	Qualitative
	Distribution of Working Standards	Adequacy and completeness of the distribution of the standards	Inspection Document review Report review	Qualitative
Technical Definitions	Documentation of technical definitions	Adequacy and completeness of technical definitions	Inspection Document review Report review	Qualitative
	Distribution of Working Standards	Adequacy and completeness of the distribution of the standards	Inspection Document review Report review	Qualitative

2.5 Scenarios

This test does not rely on scenarios.

2.6 Test Approach

2.6.1 Inputs

- 1. BST-FL Metrics Development Documentation
- 2. PMAP Documentation
- 3. Other procedural and technical documentation
- 4. Evaluation checklists
- 5. Interview guides

2.6.2 Activities

- 1. Gather information
- 2. Perform interviews and documentation reviews
- 3. Complete evaluation checklists and interview summaries
- 4. Develop and document findings

2.6.3 Outputs

- 1. Completed evaluation checklists and interview summaries
- 2. Summary report

2.7 Exit Criteria

Gite-ia	Responsible Party
Limited to Global Exit Criteria requirements	See Table III-4

3.0 Test PMR3: Metrics Definition and Standards Change Management Verification and Validation Review

3.1 Description

This test evaluates the overall policies and practices for managing the change of the standards and definitions in the BST-FL metrics and the calculation of the metrics, and the communication of these changes to the FPSC and the CLECs. This test will rely on checklists, document reviews and inspections.

3.2 Objectives

The objectives of this test are to determine the adequacy and completeness of key procedures for developing, conducting, monitoring, and publicizing change management of the performance metrics.

3.3 Entrance Criteria

Control of the Chemical Control of the Control of t	Responsible Party
Global Entrance Criteria requirements	See Table III-3
Process evaluation checklist	Phase II Test Manager
Interview guides	Phase II Test Manager

3.4 Test Scope

Table IV-3 Test Target: Metrics Definition and Standards Change Management Verification and Validation Review

Process Area	Sub Process/ Attribute	Evaluation Measure	Evaluation Technique	Criteria Type
Change Management	Developing Change Proposals	Completeness and consistency of change development process	Inspection Document review Report review	Qualitative
	Evaluating Change Proposals	Completeness and consistency of change evaluation process	Inspection Document review Report review	Qualitative
	Implementing Change	Completeness and consistency of change implementation process	Inspection Document review Report review	Qualitative
	Intervals	Reasonableness of change interval	Inspection Document review Report review	Qualitative
	Documentation	Timeliness of documentation updates	Inspection Document review Report review	Qualitative
	Tracking Change Proposals	Adequacy and completeness of change management tracking process	Inspection Document review Report review	Qualitative

3.5 Scenarios

This test does not rely on scenarios.

3.6 Test Approach

3.6.1 Inputs

1. BST-FL Metrics Development Documentation



- 2. PMAP Documentation
- 3. Other procedural and technical documentation
- 4. Evaluation checklists
- 5. Interview guides

3.6.2 Activities

- 1. Gather information
- 2. Perform interviews and documentation reviews
- 3. Complete evaluation checklists and interview summaries
- 4. Develop and document findings

3.6.3 Outputs

- 1. Completed evaluation checklists and interview summaries
- 2. Summary report

3.7 Exit Criteria

Criteria	Responsible Party
Limited to Global Exit Criteria requirements	See Table III-4

4.0 Test PMR4: Metrics Data Integrity Verification and Validation Review

4.1 Description

This test evaluates the overall policies and practices for processing the data used by BST-FL in the production of the reported performance metrics and standards. This test will rely on document reviews, inspections, and sampling of partially-converted data. Both CLEC and retail data will be included in the test. In addition, both retrospective data and data derived from the transactions submitted by the Phase II Test Manager will be included.

4.2 Objectives

The objective of this test is to determine the integrity of key procedures for processing the data necessary for the production of performance metrics.

4.3 Entrance Criteria

Listinito Civicini	
Glesa	Responsible Party
Global Entrance Criteria requirements	See Table III-3
Process evaluation checklist	Phase II Test Manager
Interview guides	Phase II Test Manager

4.4 Test Scope

Table IV-4 Test Target: Metrics Data Integrity Verification and Validation Review

Process Area	Sub Process/ Attribute	Evaluation Measure	Evaluation Technique	Criteria Type
Data Integrity	Transfer of data from point(s) of collection	Adequacy and completeness of the data transfer process	Inspection Document review Report review	Qualitative
1.30	Conversion of data from raw to processed form	Adequacy and completeness of the conversion policies and procedures	Inspection Document review Report review	Qualitative
	Internal Controls	Adequacy completeness of the internal control process	Inspection Document review Report review	Qualitative

4.5 Scenarios

This test does not rely on scenarios.

4.6 Test Approach

4.6.1 Inputs

- 1. BST-FL Metrics Change Management Policies and Procedures PMAP Documentation
- 2. PMAP Documentation
- 3. Other procedural and technical documentation
- 4. Evaluation checklists
- Interview guides

4.6.2 Activities

- 1. Gather documentation.
- 2. Perform interviews and documentation reviews.
- 3. Complete evaluation checklists and interview summaries.
- 4. Gather sample of data.
- 5. Analyze data
- 6. Develop and document findings.

4.6.3 Outputs

1. Completed evaluation checklists and interview summaries



2. Summary report

4.7 Exit Criteria

Citeria	Responsible Party
Limited to Global Exit Criteria requirements	See Table III-4

5.0 Test PMR5: Metrics Calculations Verification and Validation Review

5.1 Description

This test evaluates the processes used to calculate performance metrics and retail analogs. The test will rely on re-calculating metrics and retail analogs and reconciling any discrepancies and will use mathematical techniques to verify and validate the reporting of the metrics. The test will use both retrospective data and data collected by the Phase II Test Manager and BST-FL from the execution of transactions. This test will also analyze the documentation published by BellSouth about metrics and the consistency between the documentation and the procedures used for calculating metrics. The test will rely on checklists, document reviews, inspections, and standard statistical techniques.

5.2 Objectives

The objectives of this test are to determine the accuracy of recent metrics calculations and to verify that the metrics as produced by BST-FL are consistent with its documentation and stated objectives.

5.3 Entrance Criteria

Citera	Responsible Party
Global Entrance Criteria requirements	See Table III-3
Successful Completion of PMR 3	Phase II Test Manager

5.4 Test Scope

Table IV-5 Test Target: Metrics Calculations Review Verification and Validation Review

Process Area	Sub Process/ Attribute	Evaluation Measure	Evaluation Technique	Criteria Type
Metrics	Accuracy of metrics	Ability to recreate	Calculation	Quantitative
Calculations	calculations	metrics values		
	Documentation	Consistency	Document review	Qualitative
		between		
		documentation and		
		metrics programs		

5.5 Scenarios

This test does not rely on scenarios.



5.6 Test Approach

5.6.1 Inputs

- 1. BST-FL definitions and standards as verified by PMR2
- 2. BST-FL's target database as verified and validated by PMR1
- 3. PMAP Documentation
- 4. Other procedural and technical documentation
- 5. Evaluation checklists
- 6. Interview guides

5.6.2 Activities

- 1. Gather information
- 2. Perform interviews and documentation reviews
- 3. Complete evaluation checklists and interview summaries
- 4. Gather data from
- 5. Recreate performance metrics from target data
- 6. Develop and document findings

5.6.3 Outputs

- 1. Completed evaluation checklists and interview summaries
- 2. Completed performance metrics calculations
- 3. Summary report

5.7 Exit Criteria

<u>Criteria</u>	Responsible Party
Limited to Global Exit Criteria requirements	See Table III-4

V. Processes and Procedures Review Test Section

A. Purpose

The purpose of this section is to define the specific tests to be undertaken in evaluating the systems, processes and other operational elements associated with BST-FL's establishment and maintenance of business relationships with the CLECs. Areas to be evaluated include the provisioning of on-going operational support to CLECs in a manner both adequate to CLEC business needs and comparable to that provided to BST-FL Retail Operations.

B. Organization

The Processes and Procedures Review "Scope" section contains a series of tables that identify the types of tests to be associated with each Target Test Area and are organized based upon test subject matter.

The subsequent section, Processes and Procedures Review "Test Process," provides additional information and tables that further define the testing approach, inputs, outputs, as well as entrance and exit criteria. The tests are grouped to enable an efficient overall test procedure.

C. Scope

The Processes and Procedures Review Test family is comprised of seven Target Test Areas, representing important and generally distinct areas of effort undertaken by BST-FL to establish and subsequently support the CLEC. These Target Test Areas include:

- Change Management
- CLEC Training
- Account Establishment & Management
- Forecasting
- Interface Development
- Network Design, Collocation and Interconnection Planning
- Domain Specific Process Reviews

Each Target Test Area is further broken down into a number of increasingly discrete Process and Sub Process Areas that serve to identify the particular area of interest under test.

D. Test Process

Eighteen test processes have been designed to address the seven Test Target areas. The organization of the subject test processes is as follows:

PPR1	Change Management Practices Verification and Validation Review
PPR2	Account Establishment & Management Verification and Validation Review
PPR3	OSS Interface Help Desk Functional Review
PPR4	CLEC Training Verification and Validation Review
PPR5	OSS Interface Development Verification and Validation Review
PPR6	Collocation and Network Design Verification and Validation Review
PPR7	POP Manual Order Process Evaluation
PPR8	POP Work Center/Help Desk Support
PPR9	Provisioning Process Evaluation
PPR10	Billing Work Center/Help Desk Support Evaluation
PPR11	Daily Usage Feed Returns - Process Evaluation
PPR12	Daily Usage Production and Distribution - Process Evaluation
PPR13	Billing Production and Distribution - Process Evaluation
PPR14	End-to-End M&R Process Evaluation
PPR15	M&R Work Center Support Evaluation
PPR16	Network Surveillance Support Evaluation

1.0 Test PPR1: Change Management Practices Verification and Validation Review

1.1 Description

This test evaluates BST-FL's policies and procedures for managing changes to the OSS interfaces and business processes utilized by CLECs.

1.2 Objectives

The objectives of this test are to determine the adequacy and completeness of procedures for developing, publicizing, conducting, and monitoring change management.

1.3 Entrance Criteria

Criteria	Responsible Party
Global Entrance Criteria requirements	See Table III-3
Process evaluation checklist	Phase II Test Manager
Interview guides	Phase II Test Manager

1.4 Test Scope

Table V-1 Test Target: Change Management Practices Verification and Validation Review

Process Area	Sub Process/ Attribute	Evaluation Measure	Evaluation Technique	Criteria Type
Change Management	Developing Change Proposals	Completeness and consistency of change development process	Inspection Document review Report review	Qualitative
	Evaluating Change Proposals	Completeness and consistency of change evaluation process	Inspection Document review Report review	Qualitative
	Implementing Change	Completeness and consistency of change implementation process	Inspection Document review Report review	Qualitative
	Intervals	Reasonableness of change interval	Inspection Document review Report review	Qualitative
	Documentation	Timeliness of documentation and notification updates	Inspection Document review Report review	Qualitative
	Tracking Change Proposals	Adequacy and completeness of change management tracking process	Inspection Document review Report review	Qualitative

1.5 Scenarios

This test does not rely on scenarios.

1.6 Test Approach

1.6.1 Inputs

1. BST-FL change management process documentation

- 2. Other procedural and technical documentation
- 3. BST-FL instructions to CLECs for interacting with change management functions and interpreting change management activities
- 4. Evaluation checklists
- 5. Interview guides
- 6. CLEC data
- 7. Change management process artifacts, such as notifications and updated specifications

1.6.2 Activities

- 1. Gather documentation and other relevant data
- 2. Perform interviews and documentation reviews
- 3. Complete evaluation checklists and interview summaries
- 4. Develop and document findings

1.6.3 Outputs

- 1. Completed evaluation checklists and interview summaries
- 2. Summary report

1.7 Exit Criteria

Criteria	Responsible Party
Limited to Global Exit Criteria requirements	See Table III-4

2.0 Test PPR2: Account Establishment & Management Verification and Validation Review

2.1 Description

This test evaluates BST-FL's policies and practices for establishing and managing CLEC account relationships.

2.2 Objectives

The objectives of this test are to determine the adequacy, completeness, and compliance with procedures for developing, publicizing, conducting, and monitoring account management.

2.3 Entrance Criteria

Criteria	Responsible Party
Global Entrance Criteria requirements	See Table III-3
Process evaluation checklist	Phase II Test Manager
Interview guides	Phase II Test Manager

2.4 Test Scope

Table V-2 Test Target: Account Establishment & Management Verification and Validation Review

Process	Sub Process/	Evaluation	Evaluation	Criteria
Area	Attribute	Measure	Technique	Type
Establishing an Account Relationship	Staffing	Appropriate roles and responsibilities	Inspection Document review	Qualitative
		Capacity, coverage, and account allocation	Inspection Document review	Qualitative
Maintaining an Account Relationship	Customer contact	Adequacy and completeness of procedures for responding to customer requests	Interviews Logging Report Review	Quantitative
	Escalation	Adequacy and completeness of escalation procedures	Inspection Document review Interviews	Qualitative
	Routine and urgent customer communications	Adequacy and completeness of communication and notification procedures	Inspection Document review Interviews	Qualitative
	Customer documentation	Adequacy and completeness of procedures for developing, distributing, and maintaining customer documentation	Inspection Document review Interviews	Qualitative

2.5 Scenarios

This test does not rely on scenarios.

2.6 Test Approach

2.6.1 Inputs

- 1. BST-FL account management procedural documentation
- BST-FL instructions to CLECs for interacting with account managers
- 3. Other procedural, technical, and customer documentation
- 4. Evaluation checklists
- 5. Interview guides
- 6. CLEC data

2.6.2 Activities

- 1. Gather documentation and other relevant data
- 2. Perform interviews and documentation reviews
- 3. Complete evaluation checklists and interview summaries
- 4. Develop and document findings

2.6.3 Outputs

- 1. Completed evaluation checklists and interview summaries
- 2. Summary report

2.7 Exit Criteria

A-111	
Criteria	Responsible Party
Limited to Global Exit Criteria requirements	See Table III-4

3.0 Test PPR3: OSS Interface Help Desk Functional Review

3.1 Description

This test is an evaluation of the BST-FL's help desk functions which provide technical support for its OSS interfaces.

3.2 Objectives

The objectives of this test are to:



- Determine adequacy, completeness and consistency of help desk processes
- Ensure help desk functions have effective management oversight
- Determine whether help desk escalation procedures are correctly maintained, documented and published
- Determine the existence and functionality of procedures for measuring, tracking, projecting and maintaining help desk performance
- Ensure existence of reasonable security measures to ensure integrity of help desk data and the ability to restrict access to parties with specific access permissions

3.3 Entrance Criteria

Criteria	Responsible Party
Limited to Global Entrance Criteria requirements	See Table III-3
Process evaluation checklist	Phase II Test Manager
Interview guides	Phase II Test Manager

3.4 Test Scope

Table V-3 Test Target: OSS Interface Help Desk Functional Review

Process Area	Sub Process/ Attribute	Evaluation Measure	Evaluation Technique	Criteria Type
Process Help Desk Call	Resolution of user question, problem or issue	Completeness and consistency of process	Inspection Document review	Qualitative
Close Help Desk Call	Closure posting	Completeness and consistency of process	Inspection Document review	Qualitative
Status Tracking and Reporting	Status tracking and reporting	Completeness and consistency of reporting process	Inspection Document review	Qualitative
Problem Escalation	User and BST initiated escalation	Completeness and consistency of process	Inspection Document review	Qualitative
Capacity Management	Capacity planning process	Completeness and consistency of process	Inspection Document review	Qualitative
Security and Integrity	Data access controls	Security of process	Inspection Document review	Qualitative
Process Management	General management practices	Completeness and consistency of operating management practices	Inspection Document review	Qualitative

Table V-3 Test Target: OSS Interface Help Desk Functional Review

Process Area	Sub Process/ Attribute	Evaluation Measure	Evaluation Technique	Criteria Type
	Performance measurement process	Controllability, efficiency and reliability of process	Inspection Document review	Qualitative
	Process improvement	Completeness of process improvement practices	Inspection Document review	Qualitative

3.5 Scenarios

This test does not rely on scenarios.

3.6 Test Approach

3.6.1 Inputs

- 1. Procedural documentation (such as internal help desk procedure manuals)
- 2. BST-FL instructions to CLECs for interacting with help desk functions
- 3. Evaluation checklists
- 4. Interview guides

3.6.2 Activities

- 1. Gather information
- 2. Perform walk-throughs and documentation reviews
- 3. Complete evaluation checklists
- 4. Develop and document findings

3.6.3 Outputs

- 1. Completed evaluation checklists
- 2. Summary report

3.7 Exit Criteria

Ecileria	Responsible Party
Limited to Global Exit Criteria requirements	See Table III-4

4.0 Test PPR4: CLEC Training Verification and Validation Review

4.1 Description

This test evaluates key aspects of BST-FL's training program for CLECs.

4.2 Objectives

The objectives of this test are to:

- Determine the existence and functionality of procedures for developing, publicizing, conducting, and monitoring CLEC training
- Ensure the CLEC training effort has effective management oversight

4.3 Entrance Criteria

Criteria	Responsible Party
Global Entrance Criteria requirements	See Table III-3
Process evaluation checklist and interview guides	Phase II Test Manager

4.4 Test Scope

Table V-4 Test Target: CLEC Training Verification and Validation Review

Process	Sub Process/	Evaluation	Evaluation	Criteria
Area Training Program	Attribute Develop	Measure Completeness of	Technique Document review	Type Oualitative
Development	curriculum	training curriculum and forums	Inspection	Zumuvo
		Adequacy of procedures to respond to information about training quality and	Document review Inspection	Qualitative
		utilization		
		Adequacy of procedures to accept CLEC input regarding training curriculum	Document review Inspection	Qualitative
	Publicize training opportunities	Availability of information about training opportunities	Document review Inspection	Qualitative
Training Program Quality Assurance	Attendance/ utilization tracking	Adequacy of process to track utilization and attendance of various training tools and forums	Document review Inspection	Qualitative
	Session effectiveness tracking	Adequacy of process to survey training recipients on effectiveness of training	Document review Inspection	Qualitative

Table V-4 Test Target: CLEC Training Verification and Validation Review

Process Area	Sub Process/ Attribute	Evaluation Measure	Evaluation Technique	Criteria Type
	Instructor oversight	Adequacy of procedures to monitor instructor performance	Document review Inspection	Qualitative
Process Management	Performance measurement process	Controllability, efficiency and reliability of process	Inspection Document review	Qualitative
	Process improvement	Completeness of process improvement practices	Inspection Document review	Qualitative

4.5 Scenarios

This test does not rely on scenarios.

4.6 Test Approach

4.6.1 Inputs

- 1. Procedural documentation (such as training manuals)
- 2. BST-FL instructions to CLECs for accessing BST-FL training
- 3. Evaluation checklists
- 4. Interview guides

4.6.2 Activities

- 1. Gather information
- 2. Perform interviews and documentation review
- 3. Complete evaluation checklists and interview summaries
- 4. Develop and document findings

4.6.3 Outputs

- 1. Completed evaluation checklists and interview summaries
- 2. Summary report

4.7 Exit Criteria

Critera	Responsible Party
Limited to Global Exit Criteria requirements	See Table III-4



5.0 Test PPR5: OSS Interface Development Verification and Validation Review

5.1 Description

This test evaluates BST-FL's methods and procedures for developing, providing, and maintaining OSS interfaces for pre-ordering, ordering, and maintenance & repair.

5.2 Objectives

The objectives of this test are to determine the adequacy, consistency and completeness of BST-FL's methods and procedures for developing, providing and maintaining OSS interfaces.

5.3 Entrance Criteria

Criteria	Responsible Party
Global Entrance Criteria requirements	See Table III-3
Process evaluation checklist	Phase II Test Manager
Interview guides	Phase II Test Manager

5.4 Test Scope

Table V-5 Test Target: OSS Interface Development Verification and Validation Review

Process	Sub Process/	Evaluation	Evaluation	Criteria
Area	Attribute	Measure	Technique	Type
Developing Interfaces	Interface development methodology	Adequacy and completeness of interface development methodology	Inspection Document review Report review	Qualitative
	Provision of interface specifications and related documentation	Adequacy and completeness of interface documentation distribution procedures	Inspection Document review Report review	Qualitative
Enabling and Testing Interfaces	Interface enabling and testing methodology	Adequacy and completeness of carrier-to-carrier interface enabling and testing procedures	Inspection Document review Report review	Qualitative
	Availability of test environments and technical support to CLECs	Availability and adequacy of functioning test environments, testing protocols, production cutover protocols and technical support for all supported interfaces	Inspection Document review Report review	Qualitative

Table V-5 Test Target: OSS Interface Development Verification and Validation Review

Process Area	Sub Process/ Attribute	Evaluation Measure	Evaluation Technique	Criteria Type
	Interface enabling and testing support	Adequacy and completeness of interface enabling and testing procedural documentation	Inspection Document review Report review	Qualitative
Maintaining Interfaces	Release management	Adequacy and completeness of interface enhancement and software release management protocols	Inspection Document review Report review	Qualitative

5.5 Scenarios

This test does not rely on scenarios.

5.6 Test Approach

5.6.1 Inputs

- 1. Procedural and technical documentation
- 2. BST-FL instructions to CLECs for enabling, testing, and maintaining compatibility with interfaces
- 3. Evaluation checklists
- 4. Interview guides
- 5. CLEC data

5.6.2 Activities

- 1. Gather information
- 2. Perform interviews and documentation reviews
- 3. Complete evaluation checklists and interview summaries
- 4. Develop and document findings

5.6.3 Outputs

- 1. Completed evaluation checklists and interview summaries
- 2. Summary report



5.7 Exit Criteria

Criteria	Responsible Party
Limited to Global Exit Criteria requirements	See Table III-4

6.0 Test PPR6: Collocation and Network Design Verification and Validation Review

6.1 Description

This test evaluates BST-FL's policies and practices for collocation and network design related to establishing and maintaining CLEC ability to access unbundled network elements. This test also evaluated BST-FL's trunk forecasting process. (This test is not intended to examine interconnection for other purposes, such as an interexchange carrier's network-to-network level interconnection.)

6.2 Objectives

The objectives of this test are to:

- Determine whether CLECs has sufficient information and BST technical support to adequately prepare for and implement network designs and collocations
- Determine whether collocation and network design processes are well structured and managed to produce intended results
- Determine the existence and functionality of procedures for developing, publicizing, conducting, and monitoring trunk forecasting efforts with CLECs
- Verify integration of trunk forecasting procedures with BST-FL facilities planning procedures
- Ensure the trunk forecasting effort has effective management oversight

6.3 Entrance Criteria

Citeria	Responsible Party
Global Entrance Criteria requirements	See Table III-3
Process evaluation checklist	Phase II Test Manager
Interview guides	Phase II Test Manager

6.4 Test Scope

Table V-6 Test Target: Collocation and Network Design Verification and Validation Review

Process	Sub Process/	Evaluation	Evaluation	Criteria
Area	Attribute	Measure	Technique	Туре
Network design and collocation	Planning	Adequacy and completeness network design and collocation planning processes	Document review Inspection	Qualitative
	Project management	Adequacy and completeness of collocation project management procedures	Document review Report review Inspection	Qualitative
	Resources	Availability and adequacy of resources and qualified technical support to facilifate collocation activities	Document review Report review Inspection	Qualitative
	Testing and implementation	Adequacy and completeness of network design and collocation testing processes	Document review Report review Inspection	Qualitative
Trunk Forecasting	Forecast Development	Adequacy and completeness of trunk forecasting procedures	Document review Inspection	Qualitative
	Forecast Security	Adequacy and completeness of procedures for ensuring confidentiality of CLEC-provided forecast information	Document review Inspection	Qualitative
	Forecast usage	Availability and integration of published trunk forecasts in BST-FL facilities planning process	Document review Inspection	Qualitative

6.5 Scenarios

This test does not rely on scenarios.

6.6 Test Approach

6.6.1 Inputs

- 1. Procedural and technical documentation
- BST-FL instructions to CLECs for planning and implementing network designs and collocations
- 3. Evaluation checklists
- 4. Interview guides
- 5. CLEC data

6.6.2 Activities

- 1. Gather information
- 2. Perform interviews and documentation reviews
- 3. Complete evaluation checklists and interview summaries
- 4. Develop and document findings

6.6.3 Outputs

- 1. Completed evaluation checklists and interview summaries
- 2. Summary report

6.7 Exit Criteria

Criteria	Responsible Party
Limited to Global Exit Criteria requirements	See Table III-4

7.0 Test PPR7: POP Manual Order Process Evaluation

7.1 Description

The POP Manual Order Process Evaluation is a comprehensive review of the methods and procedures used to handle orders that have been manually submitted to BST-FL. Operational analysis techniques will be used to conduct this test. It will rely on the development of various checklists to facilitate a structured walk through of the manual order handling process.

7.2 Objective

The objective of this test is to validate the processes and procedures used to support manual submission of orders for service.

7.3 Entrance Criteria

WILLIAM CITALIN	
Criteria	Responsible Party
All global entrance criteria	See Table III-3
Manual Orders Procedures	Phase II Test Manager
Interview checklist	Phase II Test Manager



Criteria	Responsible Party
Process review checklist	Phase II Test Manager
Interview list	BST-FL, Phase II Test Manager

7.4 Test Scope

The table below outlines the processes and subprocesses involved in evaluating the timeliness, consistency, and accuracy of handling manual orders relating to BST-FL.

Table V-7 Test Target: Manual Order Processes

Process Area	Sub-Process	Evaluation Measure	Evaluation Technique	Criteria Type
Receive Manual Order	Faxed Manual Order Logging	Completeness and consistency of process	Inspection Document review	Qualitative
	Electronic Manual Order Logging	Completeness and consistency of process	Inspection Document review	Qualitative
Process Manual Order	Entry of Manual Order into SOCS	Completeness and consistency of process	Inspection	Qualitative
Send Order Response	Delivery of error messages and queries	Completeness and consistency of reporting process	Inspection Document Review	Qualitative
	Delivery of confirmations and completions	Completeness and consistency of reporting process	Inspection Document Review	Qualitative
Status Tracking and Reporting	Status tracking and reporting	Completeness and consistency of reporting process	Inspection Document review	Qualitative
Problem Escalation	User-initiated escalation	Completeness and consistency of process	Inspection Document review	Qualitative
Capacity Management	Capacity planning process	Availability of trained alternatestaff	Inspection Document review Interview	Qualitative
Process Management	General management practices	Consistency of Staff/Mgt. Understanding of process	Inspection Document review	Qualitative
	Performance measurement process	Ability of Mgt. To track manual orders Mgt tracking of agent performance Accurate documentation of process	Inspection	Qualitative

7.5 Scenarios

Not Applicable



7.6 Test Approach

7.6.1 Inputs

- 1. Manual Order Procedures
- 2. Interview checklist
- 3. Process review checklist
- 4. Personnel to conduct interviews

7.6.2 Activities

- 1. Review procedure documents.
- 2. Interview BST-FL personnel.
 - Monitor/walk through process.
 - Observe management oversight system
- 3. Complete process review checklist.
- 4. Create evaluation summary.

7.6.3 Outputs

- 1. Completed process review checklists
- 2. Completed interview checklists
- 3. Evaluation summary

7.7 Exit Criteria

Griteria	Responsible Party
All global exit criteria	See Table III-4

8.0 Test PPR8: POP Work Center Support Evaluation

8.1 Description

The POP Work Center Support Evaluation is a comprehensive operational analysis of the work center/help desk processes developed by BST-FL to support Resellers and CLECs with OSS questions, escalations, problems, and issues related to pre-ordering, ordering, and provisioning. Basic functionality, performance and escalation procedures will be evaluated.

8.2 Objectives

The objectives of this evaluation are to:

- Determine completeness and consistency of work center/help desk processes and responses
- Determine whether the escalation procedure is documented and known to work center agents and management
- Determine the accuracy and completeness of procedures for measuring work center/help desk performance

8.3 Entrance Criteria

Dittante Citteria	
Criteria	Responsible Party
All global entrance criteria	See Table III-3
Work Center/Help Desk Evaluation Checklist completed	Phase II Test Manager
CLEC Problem Feedback Survey completed	Phase II Test Manager
POP Problem Response Survey with standard questions completed	Phase II Test Manager

8.4 Test Scope

The table below outlines the processes and sub-processes involved in evaluating the timeliness, consistency, and accuracy of handling work center and help desk activities related to pre-ordering, ordering, and provisioning performed by BST-FL.

Table V-8 Test Target: POP Work Center/Help Desk Support

Process Area	Sub-Process	Evaluation Measure	Evaluation Technique	Criteria Type
Respond to Help Desk Call	Answer call	Completeness and consistency of process	Inspection	Qualitative
	Interface with user	Availability of user interface	Inspection	Qualitative
	Log call	Completeness of logged information Log is kept in appropriate media for appropriate interval	Document Review Inspection	Qualitative
Process Help Desk Call	Access to systems to observe user problems	Ability to access user records and transactions	Inspection	Qualitative
	Resolve user question, problem or issue	Completeness and consistency of process	Documentation Review	Qualitative
Close Help Desk Call	Log closure information	Completeness, consistency, and timeliness of process	Inspection	Qualitative
Monitor Status	Track status	Accuracy and completeness of status tracking capability Availability of jeopardy notification	Inspection Document Review	Qualitative

Table V-8 Test Target: POP Work Center/Help Desk Support

Process Area	LETETEM KULUMPRATITURKA GATI	Evaluation Measure	Evaluation Technique	Criteria Type
	Report status	Completeness and consistency of reporting process	Inspection Document Review	Qualitative
		Accessibility of status report		
Request Escalation	Manage escalations	Consistency and completeness of procedure	Document Review Inspection	Qualitative
Manage the Help Desk Process	oversight	Completeness and consistency of operating management practices	Inspection	Qualitative

8.5 Scenarios

Not applicable

8.6 Test Approach

8.6.1 Inputs

- 1. Work Center/Help Desk Evaluation Checklist
- 2. Help Desk procedural documentation

8.6.2 Activities

1. Conduct work center/help desk evaluation using the Work Center/Help Desk Support Checklist.

8.6.3 Outputs

- 1. Completed Work Center/Help Desk Evaluation Checklist
- 2. Summary Report

8.7 Exit Criteria

Criteria	Responsible Party
All global exit criteria	See Table III-4

9.0 Test PPR9: Provisioning Process Evaluation

9.1 Description

The Provisioning Process Parity Evaluation is a review of the processes, systems, and interfaces that provide provisioning for CLEC and Reseller orders. The test will also



review the procedures, processes, and operational environment used to support coordinated provisioning with CLECs. The review will focus on these areas:

- Order interfaces
- Workflow definitions
- Workforce scheduling
- Memory administration
- Service activation
- Test and acceptance
- Exception handling
- Completion notices
- Coordinated provisioning

The focus of the evaluation will be "downstream" interfaces from manual processing and the gateway system that serves as the interface to all order processing.

As appropriate, provisioning processes for different products and services will be evaluated separately. This will be required in those cases where the process and/or systems used for provisioning are different by product.

The evaluation will address products and situations that require coordinated provisioning to minimize customer disruption. The requirement for coordination may come from either BST-FL policy or a CLEC request.

BST-FL has indicated that the provisioning systems for Wholesale and Retail are the same, with both using SOCS. The Phase II Test Manager will verify that the same processes and systems are used to provision orders. An operational analysis test approach will be used to evaluate BST-FL's Provisioning Coordination Processes. It will consist of targeted interviews of key development personnel along with structured reviews of process documentation facilitated by an evaluation checklist. Case studies of actual coordination processes will be created or selected from live CLEC situations Case studies will be selected and tracked to determine process operation.

9.2 Objective

The objectives of this evaluation are to:

Determine completeness and consistency of provisioning processes

- Determine whether the provisioning processes are correctly documented, maintained, and published
- Determine the accuracy, completeness, and functionality of procedures for measuring, tracking, projecting, and maintaining provisioning processes performance
- Ensure the provisioning coordination processes have effective management oversight
- Ensure responsibilities for provisioning coordination processes performance improvement are defined and assigned

9.3 Entrance Criteria

Criteria	Responsible Party
All global entrance criteria	See Table III-3
Detailed Provisioning Process Parity Evaluation Checklist developed	Phase II Test Manager
Required system documentation available	BST-FL
Provisioning process documentation available	BST-FL
Technical platforms specifications available	BST-FL
Databases specifications available	BST-FL
Data communications and interfaces specifications available	BST-FL
Interview guide/questionnaire developed	Phase II Test Manager
CLEC Case Study Request completed	Phase II Test Manager
CLEC Case Study Monitoring Form completed	Phase II Test Manager
Detailed Provisioning Coordination Process Checklist developed	Phase II Test Manager
Interviewees identified and schedule developed	BST-FL, Phase II Test Manager

9.4 Test Scope

The table below outlines the processes and sub-processes involved in evaluating the level of parity provided by the BST-FL provisioning systems and processes to the CLECs and resellers.

Table V-9 Test Target: Provisioning Process Parity

Process Area	Sub-Process	Evaluation Measure	Evaluation Technique	Criteria Type
Provisioning Process Parity	Evaluate Order entry process (BST-FL internal)	Consistency and repeatability as compared to Retail	Inspection	Parity
	Evaluate workflow management	Consistency and repeatability as compared to Retail	Inspection	Parity
	Evaluate workforce management	Consistency and repeatability as compared to Retail	Inspection	Parity
	Evaluate service activation process	Consistency and repeatability as compared to Retail	Inspection	Parity

Table V-9 Test Target: Provisioning Process Parity

Process	Sub-Process	Evaluation Measure	Evaluation	Criteria
Area			Technique	Туре
	Evaluate service design process	Consistency and repeatability as compared to Retail	Inspection	Parity
	Evaluate assignment process	Consistency and repeatability as compared to Retail	Inspection	Parity
Support Provisioning Coordination Process	Identify orders requiring coordination	Availability of procedures and methods	Document Review	Existence
		Completeness and consistency of processes	Document Review, Inspection	Qualitative
	Request coordination with order	Completeness and consistency of processes	Document Review, Inspection	Qualitative
	Receive notification of provisioning schedule		Document Review, Inspection	Qualitative
		Timeliness of notification	Document Review, Inspection	Qualitative
	Receive notification of provisioning schedule		Document Review, Inspection	Qualitative
		Timeliness of notification	Document Review, Inspection	Qualitative
	Manage coordinated provisioning cases	Completeness and consistency of operating management practice	Inspection	Qualitative
		Controllability, efficiency and reliability of process	Inspection	Qualitative
		Completeness of process improvement practices	Inspection	Qualitative

9.5 Scenarios

Not Applicable

9.6 Test Approach

9.6.1 Inputs

- Product and Service Process Flow Understanding (provides for understanding of complex versus simple services but does not conflict with traditional BST definition of products and services)
- 2. Applicable BST-FL provisioning process documentation
- 3. Interview guide/questionnaire
- 4. Interviewees (per process area)
 - Provisioning process owners
 - Provisioning process staff
 - User requirements project leader
- 5. Interview schedule
- 6. Detailed Provisioning Process Parity Evaluation Checklist
- 7. Appropriate System Documentation
- 8. Appropriate Methods and Procedures (determined via interviews)
- 9. CLEC Case Study Request
- 10. CLEC Case Study Monitoring Form
- 11. Provisioning Coordination Process Checklist

9.6.2 Activities

- 1. Identify all process documentation needed for review
- 2. Identify relevant systems and interfaces
- 3. Identify all system documentation available for review
- 4. Send CLEC Case Study Requests to CLECs
- 5. Receive and compile CLEC case study input suggestions
- Conduct structured review of documentation using Provisioning Process Parity Evaluation Checklist
- 7. Conduct structured review of documentation using Provisioning

Coordination Process Checklist

- 8. Conduct interviews using the interview guides and questionnaires
- 9. Select and record case studies to monitor
- 10. Monitor case studies and record results on monitoring form
- 11. Inspect physical systems and communications environments
- 12. Review coordinated provisioning case studies
- 13. Document findings

9.6.3 Outputs

- 1. Completed Provisioning Process Parity Evaluation Checklist
- 2. CLEC Case Study submission and selection matrix
- 3. Conclusions

9.7 Exit Criteria

DAIL CITCHE	
Criteria	Responsible Party
All global exit criteria	See Table III-4

10.0 PPR10: Billing Work Center/Help Desk Support Evaluation

10.1 Description:

The Billing Work Center/Help Desk Support Evaluation is an operational analysis of the work center/help desk processes and documentation developed by BellSouth (BST) to provide support to Resellers and CLECs with usage (Daily Usage Feed) and/or billing related claims, questions, problems and issues. Basic functionality, performance, escalation procedures, and security will be evaluated.

10.2 Objectives:

The objectives of this evaluation are to:

- Determine completeness and consistency of work center/help desk processes, documentation and responses.
- Determine whether the escalation procedure is correctly documented, maintained, published and followed.



- Determine the accuracy, completeness, and functionality of procedures for measuring and tracking work center/help desk performance. Determine the accuracy, completeness, and functionality of procedures for projecting resource needs and maintaining work center/help desk performance.
- Ensure accuracy and completeness of reasonable security measures to ensure integrity of work center/help desk data and the ability to restrict access to parties with specific access permissions.
- Ensure the work center/help desk effort has effective management oversight.
- Ensure responsibilities for performance improvement are defined and assigned.

10.3 Entrance Criteria:

Critetia	Responsible Party
All Global Entrance Criteria satisfied	See Table III-3
BST-FL Billing Process and System specialists available for observation and interviews	BST
Work Center/Help Desk documentation identified and available	Phase II Test Manager

10.4 Test Scope:

The scope of this test includes all processes, sub-processes, and measurements of the Billing Work Center test target, as shown in Table V-12 below.

Table V-10 Test Target: Billing Work Center/Help Desk Support

Process Area	Sub-Process	Evaluation Measure	Evaluation Technique	Criteria Type
Receive Help Desk Call	Answer call	Timeliness of call	Inspections	Quantitative
	Interface with user	Usability of user interface	Inspections	Qualitative
		Availability of user interface	Inspections	Quantitative
	Log call	Existence of call logging	Document Review	Quantitative
		Accuracy of call logging	Inspections	Qualitative

Table V-10 Test Target: Billing Work Center/Help Desk Support

Process Area	Sub-Process	Evaluation Measure	Evaluation Technique	Criteria Type
	Record severity code	Compliance of call logging - severity coding	Inspections	Qualitative
Process Help Desk Call	Resolve user question, problem or issue	Completeness and consistency of process	Documentation Review, inspections	Quantitative
		Accuracy of response	Inspections	Quantitative
Receive Claim	File claim	Completeness and consistency of process	Documentation Review, inspections	Qualitative
		Accuracy of response	Inspections	Qualitative
	Process claim	Completeness, consistency, and timeliness of process	Inspections, report review	Qualitative
	Issue adjustment when necessary	Completeness and consistency of process	Documentation review, inspection	Qualitative
	Disposition claim	Accuracy, completeness and reliability of disposition report	Inspections, report review	Quantitative and Qualitative
Close Help Desk Call	Post closure information	Completeness, consistency, and timeliness of process	Inspections	Quantitative
		Accuracy of posting	Inspections, report review	Quantitative
Monitor Status	Track Status	Existence of status tracking capability	Inspections	Existence
		Consistency and frequency of follow-up activities	Document Review	Qualitative
		Availability of jeopardy notification	Document Review	Quantitative

Table V-10 Test Target: Billing Work Center/Help Desk Support

Process Area	Sub-Process	Evaluation Measure	Evaluation Technique	Criteria Type
	Report Status	Completeness and consistency of reporting process	Inspections, report review	Qualitative
		Accuracy and timeliness of report	Inspections, report review	Quantitative
		Accessibility of status report	Inspections	Quantitative
Request Escalation	Identify escalation procedure	Existence of procedure	Document Review	Existence
	Evaluate escalation procedure	Completeness of the procedure	Document Review	Qualitative
		Consistency of the process	Inspection	Qualitative
Manage Workforce Capacity	Identify work force planning procedures	Existence of procedure	Document Review	Existence
	Evaluate work force planning procedures	Completeness of procedure	Document Review	Qualitative
	Review staffing plans	Scalability of staff volume	Report review	Qualitative
Provide Security and Integrity	Provide secured access	Completeness and applicability of security procedures, profiles, and restrictions	Document Review, Inspections	Qualitative
		Controllability of intra-company access	Document Review, Inspections	Qualitative

Evaluation Measure Evaluation Criteria Type **Process** Sub-Process Technique Area Qualitative Inspections Manage the Help Provide management Completeness and Desk Process oversight consistency of operating management practices Controllability, Qualitative efficiency and Inspections reliability of process Completeness of process improvement Inspections Qualitative practices

Table V-10 Test Target: Billing Work Center/Help Desk Support

10.5 Scenarios:

Not applicable.

10.6 Test Approach:

This test utilizes operational analysis to evaluate BST-FL Billing Work Center Support/Help Desk Support processes and related documentation. It will rely on the development of various evaluation checklists to facilitate a structured walk-through of the major Work Center/Help Desk processes with BST-FL representatives and to review process documentation.

This test will initiate calls to the Work Center/Help Desk. These calls will be generated based on data (DUF and Bills) received during the Usage and Billing transactions test. Results will be evaluated based on BST-FL's timeliness and consistency of response to the calls.

10.6.1 Inputs

- 1. Detailed operational test plan
- 2. BST Work Center/Help Desk specialists.
- 3. Process documentation
- 4. Arrangements for placing of test calls

10.6.2 Activities

1. Develop Work Center/Help Desk process evaluation checklist



- 2. Develop Work Center/Help Desk call questions, logging forms and expected answers
- Conduct Work Center/Help Desk process walk-through and interviews
- 4. Place and log Help Desk test calls
- 5. Compile findings

10.6.3 Outputs

- 1. Completed Work Center/Help Desk Evaluation
- 2. Completed final report for the Work Center/Help Desk Evaluation

10.7 Exit Criteria:

	Criteria	Responsible Party
All Global Exit Criteria sa	atisfied	See Table III-4

11.0 Test PPR11: Daily Usage Feed Returns - Process Evaluation

11.1 Description:

The Daily Usage Feed Returns Process Evaluation is an operational analysis of the usage return process and related documentation used by BST to accept, investigate and where necessary, correct Daily Usage Feed return requests from CLECs.

11.2 Objectives:

The objective of this evaluation is to determine the accuracy, completeness and timeliness of the processes and documentation used to process and respond to Daily Usage Feed Return requests.

11.3 Entrance Criteria:

Criteria		Responsible Party
All Global Entrance Crit	teria satisfied	See Table III-3
Documentation on Daily Usage Feed Returns Process available		BST-FL
Interview and walk-thro	ough arrangements finalized	BST-FL

11.4 Test Scope:

The scope of this test includes the processes, sub-processes and measurements listed in the Table V-11 below.

Evaluation Criteria Type Evaluation Measure Process Sub-Process Technique Area Completeness and Inspections Qualitative Process Daily BST receives returned accuracy of Usage Feed usage. documentation and Returns processes for creating, Requests submitting and receiving returned usage Accuracy, completeness Qualitative Inspections BST evaluates and processes returned usage and timeliness of corrections Oualitative Accuracy, completeness Inspections, BST provides item status and timeliness of status report review for all returned records report

Table V-11 Test Target: Daily Usage Feed Returns - Process Evaluation

11.5 Scenarios:

Not applicable.

11.6 Test Approach:

The test will rely on the development of various evaluation checklists to facilitate a structured walk-through of the Daily Usage Feed Returns processes with BST-FL representatives and to review process documentation.

The test may also include soliciting CLEC participation to gather data to help with the evaluation. The tester will observe the interactions of BST and CLECs submitting returns to verify that the procedures described by BST during the process evaluation are followed in practice. Inclusion of this segment of the test will be dependent on the availability of relevant CLEC data and examples.

11.6.1 Inputs

- 1. Detailed operational test plan
- 2. BST-FL personnel to review procedures, systems and tools
- 3. Process documentation

11.6.2 Activities

- Prepare CLEC assistance solicitation materials
- 2. Select CLEC participants and arrange for observations
- 3. Observe Daily Usage Feed Returns process from CLEC perspective
- 4. Develop Daily Usage Feed Returns process evaluation checklist
- 5. Conduct process observations and interviews



6. Compile findings

11.6.3 Outputs

- 1. Completed Daily Usage Feed Returns Process Evaluation
- 2. Completed final report from the Daily Usage Feed Returns Process Evaluation

11.7 Exit Criteria:

Criteria	Responsible Party
All Global Exit Criteria satisfied	See Table III-4

12.0 Test PPR12: Daily Usage Production and Distribution - Process Evaluation

12.1 Description:

The Daily Usage Production and Distribution Process Evaluation is an operational analysis of the processes and documentation used by BST-FL to create and transmit the Daily Usage Feed (DUF).

12.2 Objectives:

The objective of this test is to determine the accuracy, completeness and timeliness of processes used to produce and distribute the DUF.

12.3 Entrance Criteria:

Responsible Party
See Table III-4
BST-FL
BST-FL

12.4 Test Scope:

The scope of this test includes the processes, sub-processes and measurements listed in the Table V-12 below.

Table V-12 Test Target: Daily Usage Production and Distribution - Process Evaluation

Process Area	F. Lillian, C. Schwicker, Phys. Lett. 50, 120 (1995).			Criteria Type
Produce Daily Usage Feed	Balancing and reconciliation of Daily Usage feed.	Completeness of balancing and reconciliation procedures	Inspections	Qualitative
	Route Daily Usage	Controllability of usage	Inspections	Qualitative

Table V-12 Test Target: Daily Usage Production and Distribution - Process
Evaluation

Process Area		Evaluation Measure	Evaluation Technique	Criteria Type
Transmit Daily Usage Feed	Data transmission and cartridge tape delivery to CLEC	Completeness, consistency and timeliness of the process	Inspections	Qualitative
Maintain and Re- transmit Usage History	Create Daily Usage backup	Reliability of repeatable process	Inspections	Qualitative
	Retrieve and re- transmit Daily Usage backup data	Availability and timeliness of prior period usage data to CLEC	Inspection	Qualitative

12.5 Scenarios:

Not applicable.

12.6 Test Approach

This test will use operational analysis techniques. It will rely on the development of various evaluation checklists to facilitate a structured walk-through of the daily usage production and distribution processes.

Arrangements will also be made to observe from a CLEC perspective the submission and BST-FL responses to re-transmission requests.

12.6.1 Inputs

- 1. Detailed operational test plan
- 2. BST-FL personnel to review procedures, systems and tools
- 3. Process documentation
- 4. Availability of CLEC re-transmission test cases

12.6.2 Activities

- 1. Develop Daily Usage Production and Distribution Process Evaluation checklist
- 2. Conduct process observations and interviews
- 3. Compile findings

12.6.3 Outputs

1. Completed Daily Usage Production and Distribution Process Evaluation



2. Completed final report from the Daily Usage Production and Distribution Process Evaluation

12.7 Exit Criteria:

Criteria	Responsible Party
All Global Exit Criteria satisfied	See Table III-4

13.0 Test PPR13: Bill Production and Distribution - Process Evaluation

13.1 Description:

The Bill Production Process Evaluation is an operational analysis of the processes employed by BST to produce and distribute carrier bills.

13.2 Objectives:

The objective of this test is to determine whether the processes employed by BST to produce and distribute carrier bills ensure that those bills are accurate and are distributed to CLECs on a timely basis. The processes that enable a CLEC to request and obtain copies of previously received bills are also tested.

13.3 Entrance Criteria:

Difficulte Circular	
Criteria	Responsible Party
All Global Entrance Criteria satisfied	See Table III-4
Documentation on subject processes available	BST-FL
Interview and walk-through arrangements finalized	BST-FL

13.4 Test Scope:

The scope of this test includes the processes, sub-processes and measurements listed in the Table V-13 below.

Table V-13 Test Target: Bill Production and Distribution - Process Evaluation

Process Area	Sub-Process	Evaluation Measure	Evaluation Technique	Criteria Type
Balance Cycle	Define balancing and reconciliation procedures	Completeness and effectiveness of bill balancing and reconciliation procedures	Inspections	Qualitative
	Produce Control Reports	Completeness and accuracy in generation of control elements	Inspections	Qualitative
	Release cycle	Compliance to balancing and reconciliation procedures	Inspections	Qualitative
Deliver Bill	Delivery of bill media	Timeliness and controls of media delivery	Inspections	Qualitative
Maintain Bill History	Maintain billing information	Timeliness and controllability of billing information	Inspections	Qualitative

Process Area	Sub-Process		Evaluation Technique	Criteria Type
	Access billing information	Accessibility and availability of billing information	Inspections	Qualitative
Request Resend		Timeliness and accuracy of the delivery	Inspections	Qualitative

13.5 Scenarios:

Not applicable.

13.6 Test Approach

This test will use operational analysis techniques. It will rely on the development of various evaluation checklists to facilitate a structured walk-through of the bill production and delivery processes.

13.6.1 Inputs

- 1. Detailed operational test plan.
- 2. BST-FL personnel to review procedures, systems and tools.
- 3. Process documentation.

13.6.2 Activities

- Develop Bill Production and Distribution Process Evaluation checklist
- 2. Conduct process observations and interviews.
- 3. Compile findings.

13.6.3 Outputs

- 1. Completed Bill Production and Distribution Process Evaluation.
- 2. Completed final report from the Bill Production and Distribution Process Evaluation.

13.7 Exit Criteria:

Citeria	Responsible Party
All Global Exit Criteria satisfied	See Table III-4

14.0 Test PPR14: End-to-End M&R Process Evaluation

14.1 Description

This test will evaluate the functional equivalence of M&R processing for wholesale and retail trouble reports, by reviewing and evaluating the wholesale and retail process flow.

14.2 Objective

The objectives of this test are to evaluate BellSouth's wholesale M&R process, and the equivalence of BellSouth's end-to-end processes for trouble reporting and repair of retail and wholesale services.

14.3 Entrance Criteria

Criteria	Responsible Party
Global entrance criteria have been satisfied	See Table III-3
Wholesale & Retail M&R process flow documentation	BST-FL
Process Evaluation Checklists	Phase II Test Manager
Interview Guides	Phase II Test Manager

14.4 Test Scope

Table V-14 Test Target: End-to-End M&R Process Evaluation

Process Area	Sub-Process	Evaluation Measure	Evaluation Technique	Criteria Type
End-to-End M&R Process: Resale	Process Flow Documentation	Comparison with Retail	Inspection	Qualitative
	Process Evaluation	Completeness, consistency and timeliness of the process	Inspection	Qualitative
End-to-End M&R Process: UNE/UNE Combinations	Process Flow Documentation	Comparison with Retail	Inspection	Qualitative
	Process Evaluation	Completeness, consistency and timeliness of the process	Inspection	Qualitative

14.5 Scenarios

This test does not rely on scenarios.

14.6 Test Approach

14.6.1 Inputs

- 1. Retail and wholesale M&R process flow documentation
- 2. Other procedural documentation
- 3. Evaluation Checklists
- 4. Interview Guides

14.6.2 Activities

- 1. Review and compare wholesale and retail process flows.
- 2. Identify differences between the two processes.
- 3. Analyze process
- 4. Assess the potential impact of each difference if possible.
- 5. Document process flow analysis results.

14.6.3 Outputs

- 1. Completed evaluation checklists and interview summaries
- 2. Summary report

14.7 Exit Criteria:

Criteria	Responsible Party
All Global Exit Criteria satisfied	See Table III-4

15.0 Test PPR 15: M&R Work Center Support Evaluation

15.1 Description

The M&R work center support evaluation is an operational analysis of the work center/help desk processes developed by BellSouth to provide support to CLECs with questions, problems, and issues related to wholesale trouble reporting and repair operations.

15.2 Objective

The objective of this test is to evaluate the effectiveness of M&R work center support operations and adherence to common support center/help desk procedures. An additional objective is to analyze the nature and frequency of problems referred to the work center to determine if they indicate potential problems in other M&R Domain areas (e.g. TAFI).

Specifically, this evaluation is designed to:



- Determine completeness and consistency of work center/help desk processes and procedures
- Determine whether expedite and escalation procedures are correctly documented and work effectively
- Ensure existence of reasonable security measures to ensure integrity of work center/help desk data and the ability to restrict access to parties with specific access permissions
- Determine the timeliness and accuracy in identifying and resolving problems
- Determine the existence and functionality of procedures for measuring, tracking, projecting and maintaining work center/help desk performance
- Determine the existence of Maintenance and Repair coordination processes and procedures, and other operational elements associated with M&R coordination activities between BellSouth and CLEC operations organizations.

15.3 Entrance Criteria

Criteria :	Responsible Party
Global entrance criteria have been satisfied	See Table III-3
Process Evaluation Checklist	Phase II Test Manager
Interview Guides	Phase II Test Manager
Required data and documentation provided	BST-FL

15.4 Test Scope

Table V-15 Test Target: Work Center Support Evaluation

Process Area	Sub-Process	Evaluation Measure	Evaluation Technique	Criteria Type
Call Processing	Call Answer	Timeliness	Inspections Logging Interviews	Qualitative
	Call Logging	Accuracy Completeness Consistency	Inspections Logging Interviews	Qualitative
	Prioritization	Existence Effectiveness	Inspections Logging Interviews	Qualitative
Problem Tracking and Resolution	Documentation	Clarity Accuracy	Document Review Interviews	Qualitative

Table V-15 Test Target: Work Center Support Evaluation

Process	Sub-Process	Evaluation	Evaluation	Criteria
Area		Measure	Technique	Туре
	Identify and Resolve	Timeliness Accuracy Completeness Consistency	Inspections Logging Interviews	Qualitative
	Track Problem	Existence Accuracy	Inspections Logging Interviews	Qualitative
	Log Status and Close	Accuracy Completeness Consistency	Inspections Logging Interviews	Qualitative
	Notify Customer	Timeliness	Inspections Logging Interviews	Qualitative
Expedite/ Escalation Procedures	Documentation	Existence Adequacy Accuracy	Document Review Interviews	Qualitative
	Call Answer	Accessability Timeliness	Inspections Logging Interviews	Qualitative
	Escalation Logging	Accuracy	Inspections Logging Interviews	Qualitative
	Identify and Resolve	Timeliness	Inspections Logging Interviews	Qualitative
	Log Status and Close	Accuracy	Inspections Logging Interviews	Qualitative
	Notify Customer	Timeliness	Inspections Logging Interviews	Qualitative
Work Center Procedures		Accuracy Completeness	Inspections Logging Interviews	Qualitative
Joint Meet Procedures	Process Documentation	Accuracy Completeness	Interviews Document Review	Qualitative
	Notification Procedures	Timeliness Accuracy	Interviews	Qualitative
Coordinated Testing	Process Documentation	Accuracy Completeness	Interviews Document Review	Qualitative
	Notification Procedures	Timeliness Accuracy	Interviews	Qualitative
Manual Handling — Resale		Accuracy Timeliness Consistency	Observation Logging Interviews	Qualitative
Manual Handling — UNE/UNE Combinations		Accuracy Timeliness Consistency	Observation Logging Interviews	Qualitative

15.5 Scenarios

This test does not rely on scenarios.

15.6 Test Approach

15.6.1 Inputs

- 1. Interview guides
- 2. Observation checklists
- 3. Work center/help desk evaluation checklists
- Work center contact logs
- 5. Process and procedure documentation
- 6. BST notification procedures for coordinated meets and coordinated testing

15.6.2 Test Activities

- 1. Conduct Maintenance and Repair center visits
- 2. Conduct work center/help desk evaluations
- 3. Establish work center contact logs
- 4. Analyze and collate contacts by type

15.6.3 Outputs

- 1. Completed checklists from the work center/help desk evaluations
- 2. Summary Report
- 3. Contact analysis results report

15.7 Exit Criteria

Criteria	Responsible Party
Global exit criteria have been satisfied	See Table III-4

16.0 Test PPR 16: Network Surveillance Support Evaluation

16.1 Description

The network surveillance support evaluation is a review of the processes and other operational elements associated with BellSouth's network surveillance and network outage notification processes and procedures as they relate to wholesale operations. It

also involves a review of the procedures followed by the NSAC and NOC which reference or are related to CLEC operations.

16.2 Objective

The objective of this test is to determine the functionality of network surveillance and network outage notification procedures and to assess the performance capabilities of network outage notification procedures for wholesale operations.

16.3 Entrance Criteria

Cite ia	Responsible Party
Global entrance criteria have been met	See Table III-3

16.4 Test Scope

Table V-16 Test Target: Network Surveillance Support Evaluation

Process Area	Sub-Process	Evaluation Measure	Evaluation Technique	Criteria Type
Network Surveillance	IOF Surveillance	Existence Reliability	Inspection	Existence Qualitative
* \$7,450	AIN Interconnect Surveillance	Existence Reliability	Inspection	Existence Qualitative
	SS7 Interconnect Surveillance	Existence Reliability	Inspection	Existence Qualitative
Outage Notification	Process Documentation	Accuracy Completeness	Inspection	Qualitative
	Notification Procedures	Timeliness Accuracy Completeness	Inspection	Qualitative

16.5 Scenarios

This test does not rely on scenarios.

16.6 Test Approach

16.6.1 Inputs

- 1. NSAC operational analysis plan and task checklist
- 2. NOC operational analysis plan and task checklist
- 3. Evaluation guides
- 4. Interview Guides
- 5. Documentation of all notification and network surveillance procedures for wholesale

6. Designated NSAC personnel for interviews

16.6.2 Activities

- 1. Using the operational analysis plan, conduct process analysis at the NSAC and NOC
- 2. Conduct documentation review
- 3. Conduct procedure interviews
- 4. Develop and document findings

16.6.3 Outputs

- 1. Completed checklists and interview summaries
- 2. Operations review report
- 3. Procedures review report

16.7 Exit Criteria

Criteria		Responsible Party	J.
All global exit criteria hav	e been satisfied	See Table III-4	旦

VI. Transaction Verification and Validation Test Section

A. Purpose

The purpose of this section is to describe the specific tests to be undertaken in evaluating the systems, and other operational elements associated with BST-FL's support for application-to-application and GUI transactions. The tests are designed to evaluate BST-FL's compliance to measurement agreements, ensure adherence to good management practices, and provide a basis for comparing the operational areas to BST-FL's Retail Operations.

B. Organization

The Transaction Verification and Validation (TVV) test family is organized into three sections that represent the key focus areas for testing in this domain. These three sections are:

- Pre-Ordering, Ordering, Provisioning (POP) Transactions
- Maintenance and Repair (M&R) Transactions
- Billing Transactions

The test targets are further defined in the 'scope' section. The test processes are further defined in the 'test processes' section.

C. Scope

As identified above, the Transaction Verification and Validation test family is comprised of three test sections, representing important and generally distinct areas of effort undertaken by BST-FL. The three test target sections will verify and validate BST-FL's ability to support systems and processes that enable transaction processing.

Each test section is broken down into a number of increasingly discrete Tests, Processes, and Sub-Process Areas that serve a particular area of interest within the test section.

D. Test Processes

Nine tests have been designed to address the three test sections. The organization of the subject test processes is as follows:

TVV1: POP Functional Evaluation

TVV2: POP Volume Performance Tests

TVV3: Order Flow Through Evaluation



TVV4: Provisioning Verification and Validation

TVV5: M&R TAFI Functional Evaluation

TVV6: M&R ECTA Functional Evaluation

TVV7: M&R TAFI Performance Evaluation

TVV8: M&R ECTA Performance Evaluation

TVV9: End-to-End Trouble Report Processing

TVV10: Billing Functional Usage Evaluation

TVV 11: Functional Carrier Bill Evaluation

1.0 Test TVV1: POP Functional Evaluation

1.1 Description

The POP Functional Evaluation is a comprehensive review of all of the functional elements of Pre-Ordering, Ordering, and Provisioning; the achievement of the prescribed measures; and an analysis of performance in comparison to BST-FL's Retail systems.

The test will consist of live transactions submitted over the BST-FL supported interfaces, both interactively via a graphical user interface (GUI) and machine-machine. Current plans call for testing the following BST-FL interfaces: TAG and EDI. The following table depicts the functionality and mechanism with which each interface will be tested:

Functionality	Mechanism	TAG	EDI
Pre-Order	GUI	x	
	Machine-Machine	X	
Order	GUI	X	
	Machine-Machine	x	x

The master interface list will be finalized during Phase 2 to allow for any corrections/additions to be made as actual testing nears.

The machine-machine interfaces will be tested using interfaces built by/for the Phase II Test Manager according to specifications and processes provided to CLECs by BellSouth. The GUI will be tested through transactions entered directly into the appropriate GUI interface. Where appropriate, manual transactions will be submitted as well.

Data on all of the POP processes will be collected and analyzed and used to produce the output reports. The POP Functional Evaluation will look at an end-to-end view of the pre-ordering through provisioning process. It will include a mix of stand-alone pre-ordering and ordering transactions, along with pre-order transactions followed by orders, supplements, and cancels. The Phase II Test Manager will collect data on transaction submissions and responses, and on provisioning activities. Where possible and appropriate, this information will be collected and maintained electronically. Both ASR and LSR orders will be tested. Erred as well as error free transactions will be tested. Not all orders will go through the physical provisioning process. Some will be future dated, and others will be canceled before provisioning activities commence. The verification and validation of the provisioning activities will be performed in TVV4.

As part of the POP Functional Evaluation, the Phase II Test Manager will also seek qualitative input and quantitative data on the "real world" experience of CLECs operating in Florida. CLECs willing to participate in this test will be interviewed and their experiences will be incorporated into the test results after validation by the Phase II Test Manager. In addition, for some types of transactions, involvement will be sought from willing CLECs to participate in some aspects of the live transaction testing. This will be done for two principal purposes.

First, CLEC participation will be important for complex orders that cannot be simulated adequately in the Certified Software Interface test environment. Examples include complex facilities-based orders and orders, like those for unbundled loops with LNP, which require an actual CLEC switch to fully complete. Second, it is important to attempt to incorporate information to help control for "experiment bias" of the results. Therefore, the Phase II Test Manager will ask CLECs for data that can be validated on live orders that replicate those sent over the test systems. As appropriate, some test orders may be sent over CLEC systems.

Of course, successful completion of all of these aspects of the test requires active participation of one or more CLECs. However, CLEC participation is voluntary and the scope of that participation is up to each individual CLEC.

1.2 Objective

The objective of this test is to validate the existence, functionality, and behavior of the interfaces and processes required by BST-FL for pre-ordering, ordering, and provisioning transaction requests and responses.

1.3 Entrance Criteria

Responsible Party
See Table III-3
Phase II Test Manager
BST-FL
Phase II Test Manager, FPSC
BST-FL
Phase II Test Manager
Phase II Test Manager, BST-FL
BST-FL
BST-FL
Phase II Test Manager
Phase II Test Manager



1.4 Test Scope

Ordering transactions consists of three distinct, but related, processes:

- Pre-Order Processing—submission of requests for information required to complete orders;
- Order Processing—submission of orders required to add/delete/change a customer's service; and
- Provisioning—physical work performed by BST-FL as a result of the submitted orders.

The Ordering Transactions test suite will be comprised of "real-life", end-to-end test cases that cover the entire spectrum of pre-order, order, and provisioning. The following order types will be tested:

- Migrate "as is"
- Migrate "as is" with changes
- Migrate "as specified"
- New customer
- Feature Change
- Directory Change
- Number Change
- Add lines
- Suspend/Restore
- Disconnect (full/partial)
- Move (inside/outside)
- Number Portability (LNP/INP)
- Line reclassification
- Change to New Local Service Provider
- UNE Loop Cut Over

The order types identified above will be ordered using the available and applicable BellSouth service delivery methods. The following service delivery methods will be tested:

• Resale

- Unbundled Loops
- UNE Combinations
- Other Unbundled Network Elements
- Any other service delivery methods that may become available at the time of the test

The orders will be placed using BellSouth's existing interfaces: GUI, machine-machine, and manual. The following assumptions pertain to ordering interfaces:

- BellSouth (BST) interfaces, GUI and machine-machine, will be tested, including during the Volume Performance Test,
- Orders will be issued using both the ASR and LSR format, as appropriate,
- The GUI will be tested from multiple terminals at the same time,
- Orders that can be submitted either through the GUI or through EDI will not be submitted manually as a part of the testing process, and
- If a scenario calls for an order type that can not be submitted electronically, the request will be submitted manually.

Other important aspects of ordering will be tested:

- "Flow through" order types, as stated and agreed-to by BellSouth, will be tested to ensure that they do not require manual handling,
- Supplemental orders (changes to orders in process), including cancels, will be tested,
- Multiple products and features will be tested; the tests will cover a broad range of the options available to CLECs and resellers,
- Multiple switch-types, end-offices and cities will be included in the test,
- A portion of the orders sent will be physically provisioned. Some orders will be future dated, allowing them to be canceled prior to work scheduling and provisioning, and
- CLECs will be solicited for involvement in some aspects of the test, especially for assistance in the testing of complex services and services with long lead times.

In addition to normal orders, orders with planned errors will be sent to BellSouth to check the accuracy of its system edits and LSRC (Local Carrier Service Center) representatives.

Service locations supported by different BST-FL ordering, provisioning, and CO switching and transmission configurations will be tested.

The test will be conducted using the most current release of the BellSouth business rules at the time of the test. BellSouth's scheduled release of OSS '99, planned for December 1999, incorporates functionality from LSOG2, LSOG3, and LSOG4 reflecting the priority items requested by the CLEC community. Any BST-FL updates to these rules released during the test period will be incorporated into the remaining orders, which may cause delays. In addition, any interface business rules and format changes necessitated during the course of the test to conduct the test scenarios stated in Appendix A, and which may lead to a Change Control initiative, will be included in the test transaction formats.

Documentation affecting the POP domain given to the CLECs and the resellers - including the LEO volume set, training materials, and other appropriate documentation - will be used to submit the transactions, and the accuracy and usefulness of this documentation will be evaluated.

The following chart (applicable to TVV1, TVV2, TVV3, and TVV4) contains the processes and sub-processes that will be used in evaluating BST-FL's pre-ordering, ordering, and provisioning functionality and performance:

Sub-Process **Process** Area Retrieve customer CSR from CRIS Pre-ordering Validate Customer Address Reserve and release telephone numbers Request information about services, features, facilities, and PIC/LPIC choices available to customers Determine due date/appointment availability Submit an order for the migration of a customer from BST-FL to a CLEC "as is" Ordering Submit an order for the migration of a customer from BST-FL to a customer "as specified" Submit an order for the partial migration of a customer from BST-FL to a CLEC Submit an order for establishing service for a new customer of a CLEC Submit an order for feature changes to an existing CLEC customer Submit an order for adding lines/circuits to an existing CLEC customer. Submit an order for a telephone number change for an existing CLEC customer Submit an order for a directory change for an existing CLEC customer Submit an order for an inside move of an existing CLEC customer Submit an order for the outside move of an existing CLEC customer Submit an order for suspending service of an existing CLEC customer Submit an order for restoring service to an existing CLEC customer Submit an order for disconnecting service from an existing CLEC customer Submit an order for disconnecting some lines/circuits for an existing CLEC Submit an order for migration of a customer from another CLEC Change service delivery method for an existing CLEC customer Order interoffice facilities

Table VI-1 POP Processes

Process Area	Sub-Process
	Receive order confirmation
Provisioning	Receive notification of jeopardy or delay
	Receive completion notification

BST-FL's pre-ordering, ordering, and provisioning functionality and performance:

Table VI-2 POP Evaluation Measures

Evaluation Measure	Evaluation Technique	Criteria Type
Clarity, accuracy and	Document Review, Transaction	Qualitative
completeness of documentation	Generation	Quantitative
Accessibility of GUI (excluding Interoffice facilities)	Transaction Generation	Quantitative
Accessibility of machine-machine (excluding Interoffice Facilities)	Transaction Generation	Quantitative
Accuracy and completeness of functionality	Transaction Generation	Quantitative
Timeliness of response	Logging	Quantitative
Accuracy and completeness of	Transaction Generation,	Qualitative
response	Inspection	Quantitative
Clarity and accuracy of error messages	Transaction Generation, Inspection, Document Review	Quantitative
Accuracy, responsiveness, and	Transaction Generation, Logging	Qualitative
completeness of Help Desk support		Quantitative
Usability of information	Transaction Generation,	Qualitative
	Inspection	Quantitative
Consistency with retail capability	Inspection	Qualitative
•		Quantitative

The Provisioning process has different measures:

Table VI-3 Provisioning Evaluation Measures

Evaluation Measure	Evaluation Technique	Criteria Type
Timeliness of provisioning	Transaction Generation,	Quantitative
	Inspection, Logging	Qualitative
Frequency of delay or	Transaction Generation,	Quantitative
rescheduling of provisioning	Inspection, Logging	Qualitative
Accuracy and completeness of	Transaction Generation,	Quantitative
provisioning	Inspection, Logging	Qualitative

1.5 Scenarios

The specific scenarios to be used in this test can be found in Appendix A.

1.6 Test Approach

1.6.1 Inputs

1. Test scenarios and cases



- 2. Test case execution schedule
- 3. Certified interfaces
- 4. Documentation (LEO guides, order/pre-order business rules, etc.)
- 5. Trained personnel to execute test cases
- 6. Test "Go/No Go" checklist
- 7. Help Desk log and contact checklists

1.6.2 Activities

- 1. Use test cases to develop transactions and transaction content based upon instructions provided in the appropriate handbook(s).
- 2. Interview CLEC volunteers and coordinate joint testing activities.
- 3. Submit transactions. Submittal date and time and appropriate transaction information logged.
- 4. Receive transaction responses. Receipt date, time, response transaction type, and response condition (valid vs. reject) logged.
- 5. Match transaction response to original transaction.
- 6. Verify transaction response contains expected data and flags unplanned errors.
- Manually review unexpected errors. Identify error source (the Phase II Test Manager, or BST-FL). Identify and log reason for the error. Determine if test should be discontinued.
- 8. Contact help desk for support as indicated in test cases and for unexpected errors following the appropriate resolution procedures. Log response time, availability, and other behavior of functions as identified on the help desk checklist.
- 9. Correct expected errors and resubmit. Re-submittal date, time, and appropriate information logged.
- 10. Identify transactions for which responses have not been received. Where multiple responses are expected for the same request, the receipt of each response will be monitored.
- 11. Record missing responses.



- 12. Review status of pending orders. Verify and record accuracy of response.
- 13. Generate Certified Software Interface reports.
- 14. Generate BST-FL metrics report for test date range.
- 15. Compare Certified Software Interface metrics to BST-FL retail metrics.

1.6.3 Outputs

- 1. Reports that provide the metrics to support the standards of performance defined in Appendix D
- 2. Variance between actual performance and the standards of performance defined in Appendix D
- 3. Report of expected results versus actual test case results
- 4. Unplanned error count by type and percentage of total
- 5. Report of unplanned errors as the result of documentation problems
- 6. Rejects received after confirmation notification and percentage of total
- 7. Transaction counts, error ratio, response time, etc., by transaction type, product family, and delivery method
- 8. Minimum, maximum, mean, average, and aggregate response time/interval per transaction set
- Transaction counts per response time/interval range per transaction set
- 10. Orders erred after initial confirmation
- 11. "Flow through" orders by order type, product family, etc.
- 12. Completed help desk logs and checklists
- 13. Help desk accuracy and timeliness report
- 14. CSI to other CLEC comparison
- 15. CSI measurement reports
- 16. Measure of parity performance between retail and wholesale

1.7 Exit Criteria

The state of the s	Responsible Party
All global exit criteria	See Table III-4



2.0 Test TVV2: POP Volume Performance Tests

2.1 Description

The Volume Performance Test will identify the capacity and potential choke points, at projected future transaction volumes, of the BST-FL GUI and machine-machine interfaces and BST-FL systems and processes for responding to pre-ordering queries and for initial processing of orders. There will be three parts to the test: 1) a "normal volume" test using anticipated transaction volumes for the December 2001 time frame, 2) a "peak" test using volumes at 150% of the normal volume test, and 3) a "stress" test using volumes at 250% of the normal volume test.

The Volume Performance Test will look at the performance of BST-FL's pre-ordering and ordering systems and processes from the submission of queries to the creation of internal service orders and the return of an order confirmation. The orders submitted in the Volume Performance Test will not go through the physical provisioning process. The test will include a mix of stand-alone pre-ordering and ordering transactions. Transactions will be submitted using both the GUI and machine-machine interfaces.

While transactions will be submitted throughout the entire transaction test period as part of the POP Functional Evaluation, the volume tests will only run on certain days during the testing period. There will be two 24-hour "normal volume" days of testing. There will be one 24-hour "peak" test. There will be one 4-hour, off-peak "stress" test. The "stress" test will be run off-peak to limit the impact of the test on real customers. All the attributes and activities that apply to the POP Functional Evaluation for preordering and ordering also apply to this test.

2.2 Objective

The objective of the Volume Performance Test is to measure BST-FL's capability and identify potential choke points of the GUI and machine-machine interfaces and systems put in place to access pre-ordering information and submit orders to BST-FL at projected future volumes.

2.3 Entrance Criteria

	Criteria	Responsible Party
All global entrance criteria		See Table III-3
All TVV1 entrance criteria		See Table VI-1.3
Agreement on volumes and distribution by scenario and entry mode		Phase II Test Manager, FPSC
Test Scenarios selected		Phase II Test Manager
Specific Test Cases developed		Phase II Test Manager
Test Case execution schedule developed		Phase II Test Manager

2.4 Test Scope

The scope for this test includes the following test processes:

1. Pre-Ordering



2. Order Processing

2.5 Scenarios

The specific scenarios to be used in this test will be chosen from those found in Appendix A.

2.6 Test Approach

2.6.1 Inputs

- 1. Test cases
- 2. Test case execution schedule
- 3. Documentation (LEO guides, pre-ordering/ordering business rules, etc.)
- Personnel to execute test cases
- 5. Test "Go/No Go" Checklist
- 6. Help Desk log and contact checklists
- 7. Certified interfaces

2.6.2 Activities

- 1. Use test cases to develop transactions and transaction content based upon instructions provided in the appropriate handbook(s).
- 2. Submit GUI and machine-machine transactions. Submittal date, time and appropriate transaction information are logged.
- Receive transaction responses. Receipt date, time, response transaction type, and response condition (valid vs. reject) are logged.
- 4. Match transaction response to original transaction. Verify matching transaction can be found and record mismatches.
- 5. Verify transaction response contains expected data and flag unplanned errors.
- 6. Manually review unplanned errors. Identify error source (Phase II Test Manager or BST-FL). Identify and log reason for the error. Determine if test should be discontinued.
- Contact help desk for support as indicated in test cases and for unexpected errors following the appropriate resolution procedures. Log response time, availability, and other

- behavior of functions as identified on the help desk checklist.
- 8. Identify transactions for which responses have not been received. Where multiple responses are expected for the same request, the receipt of each response will be monitored. Record missing responses.
- Review status of pending orders. Verify and record accuracy of response.
- 10. Generate CSI reports.
- 11. Compare CSI metrics to BST-FL detail metrics. Review CSI BST-FL measures.
- 12. Compare CSI to CLEC aggregate. Identify variance in service levels between CSI and live CLEC support.

2.6.3 Outputs

- 1. Reports that provide performance metrics
- 2. Variance between actual performance and standards of performance
- 3. Report of expected results versus actual results
- 4. Unplanned error count by type and percentage of total
- 5. Report of Unplanned errors as the result of documentation problems
- 6. Transaction counts, error ratio, response time, etc. by transaction type, product family and delivery method
- 7. Minimum, maximum, mean, average, and aggregate response time/interval per transaction set
- 8. Transaction counts per response time/interval range per transaction set
- 9. Orders erred after initial confirmation
- 10. Completed help desk logs and checklists
- 11. Help desk accuracy and timeliness report
- 12. CSI to other CLEC comparison
- 13. Measure of parity performance between retail and wholesale
- 14. Summary Report

2.7 Exit Criteria

	Criteria		Responsible Part	7
All global exit criteria		- <u>-</u>	 See Table III-4	



3.0 Test TVV3: Order "Flow Through" Evaluation

3.1 Description

The Order "Flow Through" Evaluation tests the ability of orders to flow through from the CLEC through the interface into the BST-FL ordering system without any human intervention. Only orders that qualify as "flow through", orders not needing manual action, will be tested. The list of "flow through" types will be updated during the testing period. Additions and deletions to the list will be incorporated into the test.

"Flow through" orders will be submitted through both the GUI and the machine-machine interfaces. Any supplements and cancels that are considered to be "flow through" will also be submitted. The order transactions will be monitored to verify that they do not "fall out" for manual handling in the BST-FL work center.

This test will be conducted as a part of the POP functional and normal volume testing (TVV1, TVV2)

3.2 Objective

The objective of the Order "Flow Through" Test is to verify the ability of BST-FL to flow through their front end systems, without manual intervention, all order types that at the time the transactions are submitted are designated by BST-FL or otherwise considered to be "flow through".

3.3 Entrance Criteria

	Criteria	Responsible Party
All global entrance criteria		See Table III-3
All TVV1 entrance criteria		See Table VI-1.3
Documentation specifying w	hich orders are expected to flow through	BST-FL
Test Scenarios selected		Phase II Test Manager
Specific Test Cases developed		Phase II Test Manager
Test Case execution schedule	developed	Phase II Test Manager

3.4 Test Scope

The scope for this test includes the following test processes:

- 1. Pre-ordering
- 2. Ordering

3.5 Scenarios

The specific scenarios to be used in this test will be chosen from those that can be found in Appendix A.

3.6 Test Approach

3.6.1 Inputs

- Test Cases and expected results
- 2. Test case execution schedule
- Interfaces built and certified
- 4. Trained personnel to execute test cases
- 5. Test "Go/No Go" checklist

3.6.2 Activities

- 1. Submit order transactions via machine-machine and the GUI. Log submittal date, time and appropriate transaction information.
- 2. Receive transaction responses. Log receipt date, time, response transaction type, and response condition (valid vs. reject).
- 3. Verify transaction response contains expected data and flags unplanned errors.
- 4. Identify orders that had manual handling. Identify reason for manual handling. Record manual handling and order attributes.
- 5. If there was an error that caused the order not to flow through, identify error source (Phase II Test Manager or BST-FL). Identify and log reason for the error. BST-FL errors will not be corrected.
- 6. Correct any Phase II Test Manager errors and re-submit. Verify orders now flow through.
- Verify that all orders submitted are accounted for. Log any orders that are submitted but do not appear as processed or erred by BST-FL.
- 8. Generate BST-FL manual handling report.
- 9. Generate CSI reports.

3.6.3 Outputs

- 1. Percentage and number of orders that flowed through by order type, product family, etc.
- 2. Percentage and number of orders that did not flow through by order type, product family, etc.

- 3. Orders that did not flow through by reason code
- 4. Variance between actual performance and the standards of performance defined in various arbitrated agreements
- 5. Report of expected results versus actual results
- 6. Report of orders not processed
- 7. BST-FL manual handling report
- 8. Summary Report

3.7 Exit Criteria

Criteria	Responsible Party
A 33 1 1 1 1 1 1 1 1 1 1 1 1 1 1 1 1 1 1	See Table III-4

4.0 Test TVV4: Provisioning Verification and Validation

4.1 Description

The Provisioning Verification and Validation test is a comprehensive review of BST-FL's ability to complete accurately and expeditiously the provisioning of CLEC orders. This test will be conducted as a part of the POP functional testing (TVV1). It will incorporate orders submitted by both the machine-machine and GUI interfaces, and manually where appropriate. While most kinds of orders will be included, the test will concentrate on those types of orders that require physical provisioning.

This test will involve verifying that orders submitted have been properly provisioned and that the provisioning has been completed on time. Included in the test will be orders that have been supplemented and canceled, as well as those submitted with anticipated errors, to test the impact on provisioning.

For some orders, particularly the more complex ones, the involvement of CLECs operating in Florida will be solicited to volunteer use of their facilities to enhance the "real world" nature of the test. The CLECs will also be asked to provide data on their experiences with provisioning, after verification and validation by Phase II Test Manager.

4.2 Objective

The objective of this test is to evaluate the ability of BST-FL to accurately provision orders submitted by CLECs and to do so on time.

4.3 Entrance Criteria

Griteria .	Responsible Party
All global entrance criteria	See Table III-3
All TVV1 entrance criteria	See Table IV-1.3
Test Scenarios selected	Phase II Test Manager
Specific Test Cases developed	Phase II Test Manager
CLEC volunteers identified	Phase II Test Manager
Provisioning log and activity checklists created	- Phase II Test Manager



Cileia	Responsible Party
Test case execution schedule developed	Phase II Test Manager

4.4 Test Scope

The scope for this test includes the following processes:

- 1. Pre-Ordering
- 2. Order Processing
- 3. Provisioning

4.5 Scenarios

The specific scenarios to be used in this test will be chosen from those that can be found in Appendix A.

4.6 Test Approach

4.6.1 Inputs

- 1. Test Cases and expected results
- 2. Test case execution schedule
- 3. Provisioning documentation
- 4. Provisioning log and activity checklists
- 5. Trained personnel to execute test cases
- 6. Test "Go/No Go" checklist

4.6.2 Activities

- 1. Use test cases to develop transactions and transaction content based upon instructions provided in the appropriate documentation
- 2. Submit machine-machine transactions.
- 3. Submit GUI and manual transactions.
- 4. Receive confirmations of transactions.
- 5. Log notification of provisioning jeopardies and delays.
- 6. Perform joint provisioning activities and record provisioning interactions.
- Perform testing on provisioned services.
- 8. Test completion on orders. Record results in appropriate provisioning log and activity checklist.

- 9. Generate CSI reports.
- 10. Compare CSI metrics with BST-FL retail and other CLECs.

4.6.3 Outputs

- 1. Reports that provide the metrics to support standards of performance listed in Appendix D.
- 2. Variance between actual performance and standards of performance listed in Appendix D.
- 3. Report of expected results versus actual test case results.
- 4. Completed provisioning logs and checklists
- 5. Help desk accuracy and timeliness report
- 6. Provisioning accuracy and timeliness report
- 7. CSI to other CLEC comparison
- 8. Measure of parity performance between retail and wholesale

4.7 Exit Criteria

Citeta	Responsible Party
All global exit criteria	See Table III-4

5.0 Test TVV5: M&R TAFI Functional Evaluation

5.1 Description

The Trouble Analysis Facilitation Interface (TAFI) Functional Evaluation is a comprehensive review of all of the functional elements of the TAFI System, their conformance to documented specifications, and an analysis of its functionality in comparison to BellSouth's Retail Residence and Business TAFI. The test has two major phases, Phase 1 — a basic functional evaluation, and Phase 2 — a comparative functional evaluation.

5.2 Objective

The objective of this test is to validate the existence and behavior of TAFI functional elements as documented in CLEC TAFI Training Guides and other applicable documents, and to evaluate the equivalence of CLEC TAFI functionality to BellSouth Residence and Business TAFI.

5.3 Entrance Criteria

Gitera	Responsible Party
Global Entrance Criteria have been satisfied	See Table III-3
Detailed Test Plan completed	Phase II Test Manager
Test Scenarios selected	Phase II Test Manager
Specific Test Cases and Transaction Sets developed	Phase II Test Manager



Criteria	Responsible Party:
Product descriptions and business rules for all transactions to be tested are available.	BST-FL
Basic documentation review completed	Phase II Test Manager
Detailed Functional Checklist created	Phase II Test Manager
Test bed of working services selected and/or established	BST-FL
Specific Evaluation techniques developed	Phase II Test Manager
Physical access to BellSouth Web site established	BST-FL
Security access to TAFI established	BST-FL
Evaluation Criteria defined and approved	FPSC
Checklists and Interview Guides created	Phase II Test Manager

5.4 Test Scope

CLEC TAFI functionality will be reviewed within the context of specific documentation addressing its use and in comparison to BST-FL's retail Residence and Business TAFI. The following chart contains the processes, sub-processes, and methods for evaluating the functionality of BST-FL's TAFI:

Table VI-4 Test Target: M&R TAFI Functional Evaluation

Process Area	Sub-Process	Evaluation Measure	Evaluation Technique	Criteria Type
Trouble Reporting	Create/Enter Trouble Report (TR)	Functionality exists as documented	Inspection	Existence Qualitative Parity
	Modify TR	Functionality exists as documented	Inspection	Existence Qualitative Parity
	Close/Cancel TR	Functionality exists as documented	Inspection	Existence Qualitative Parity
	Retrieve TR Status	Functionality exists as documented	Inspection	Existence Qualitative Parity
Trouble History Access	Retrieve Trouble History	Functionality exists as documented	Inspection	Existence Qualitative Parity
Access To Test Capability	Initiate MLT Test	Functionality exists as documented	Inspection	Existence Qualitative Parity
	Receive MLT Test Results	Functionality exists as documented	Inspection	Existence Qualitative Parity
	Initiate SARTS Test	Functionality exists as documented	Inspection	Existence Qualitative Parity
	Receive SARTS Test Results	Functionality exists as documented	Inspection	Existence Qualitative Parity
Functionality	Functional Equivalence to CASEWORKER	Existence of Specific Function	Inspection Interviews	Parity Qualitative

5.5 Scenarios

A subset of the Appendix A scenarios will be used in this test.

5.6 Test Approach

This test is broken down into two phases:

- Phase 1 involves the use of test cases created for this test to evaluate CLEC
 TAFI functionality and to determine if the system behaves as documented.
- Phase 2 involves observation and interviews of Retail Maintenance Administrators (MA) processing trouble calls and entering trouble reports into Residence and Business TAFI to assess functionality in comparison to CLEC TAFI.

5.6.1 Inputs

- Test cases
- 2. Documentation (TAFI Student Guide, etc.)
- 3. Functionality checklists
- 4. Interview guide
- 5. Personnel to execute test cases
- 6. Personnel to interview Retail Maintenance Administrators and observe their use of Residence and Business TAFI.

5.6.2 Activities - Phase 1

- Use test cases created for this test and appropriate BellSouth documentation to perform each of the functions listed on the checklist provided via the TAFI GUI interface.
- 2. Verify that each system function behaves as documented.
- 3. Note any anomalies in the space provided on the checklist.
- 4. Note any discrepancies between TAFI documentation and behavior.
- 5. Ensure that all trouble reports entered in TAFI have been canceled.

5.6.3 Activities - Phase 2

- Use the checklist and interview guide to conduct interviews with MA's selected from the Residence and Business M&R work centers.
- 2. Observe MA trouble report activities as identified on the checklist provided.



- 3. Note the presence and behavior of functions identified on the checklist.
- 4. Identify any anomalies relative to the functions being observed.
- 5. Note any additional relevant information from the MA interview (e.g., additional capabilities, performance, etc.).
- 6. Determine and document any M&R functions that can be performed from a Retail Residence and Business TAFI Workstation that are not available in CLEC TAFI.
- Perform a detailed evaluation of relative functionality and capabilities between CLEC TAFI and Retail Residence and Business TAFI.

5.6.5 Activities - Common

1. Document the results and findings from the activities conducted in Phases 1 and 2.

5.6.6 Outputs

- 1. Completed checklists from Phases 1 and 2 activities
- 2. Completed interview summaries
- Summary reports of findings from each phase, including a discussion of anomalies and relevant observations relating to usability and timeliness of each system interface
- 4. A Summary report comparing relative functionality in CLEC TAFI and Retail Residence and Business TAFI highlighting differences and contrasting ease of use of the two systems in performing the functions observed

5.7 Exit Criteria

Criteria	Responsible Party
Global exit criteria have been satisfied	See Table III-4
All activities completed	Phase II Test Manager
Checklists and reports completed by personnel participating in the test.	Phase II Test Manager

6.0 Test TVV6: M&R ECTA Functional Evaluation

6.1 Description

The Electronic Communication Trouble Administration (ECTA) Functional Evaluation is a comprehensive review of all of the functional elements of the ECTA System, their conformance to documented interface specifications, and an analysis of its functionality in comparison to BellSouth's Retail Residence and Business Trouble Reporting. The test

has two major phases, Phase 1-a basic functional evaluation, and Phase 2-a comparative functional evaluation.

6.2 Objective

The objective of this test is to validate the existence and behavior of ECTA functional elements as documented for CLEC trouble entry and other applicable documents, and to evaluate the equivalence of the ECTA interface functionality to BellSouth trouble entry systems.

6.3 Entrance Criteria

Gitera.	Responsible Party
Global Entrance Criteria have been satisfied	See Table III-3
Detailed Test Plan completed	Phase II Test Manager
Test Scenarios selected	Phase II Test Manager
Specific Test Cases and Transaction Sets developed	Phase II Test Manager
Product descriptions and business rules for all transactions to be tested are available.	BST-FL
Basic documentation review completed	Phase II Test Manager
Detailed Functional Checklist created	Phase II Test Manager
Test bed of working services selected and/or established	BST-FL
Specific Evaluation techniques developed	Phase II Test Manager
Physical access to BellSouth Trouble entry site established	BST-FL
Security access to ECTA established	BST-FL
Evaluation Criteria defined and approved	FPSC
Checklists and Interview Guides created	Phase II Test Manager

6.4 Test Scope

ECTA functionality will be reviewed within the context of specific documentation addressing M&R Trouble Entry in comparison to BellSouth's retail Residence and Business Trouble Entry. The following chart contains the processes, sub-processes, and methods for evaluating the functionality of BST-FL's ECTA interface:

Table VI-5 Test Target: M&R ECTA Functional Evaluation

Process Area	Sub-Process	Evaluation Measure	Evaluation Technique	Criteria Type
Trouble Reporting	Create/Enter Trouble Report (TR)	Functionality exists as documented	Inspection	Existence Qualitative Parity
	Modify TR	Functionality exists as documented	Inspection	Existence Qualitative Parity
	Close/Cancel TR	Functionality exists as documented	Inspection	Existence Qualitative Parity
	Retrieve TR Status	Functionality exists as documented	Inspection	Existence Qualitative Parity

Table VI-5 Test Target: M&R ECTA Functional Evaluation

Process Area	Sub-Process	Evaluation Measure	Evaluation Technique	Criteria Type
Trouble History Access	Retrieve Trouble History	Functionality exists as documented	Inspection	Existence Qualitative Parity
Access To Test Capability	Initiate MLT Test	Functionality exists as documented	Inspection	Existence Qualitative Parity
	Receive MLT Test Results	Functionality exists as documented	Inspection	Existence Qualitative Parity
Functionality	Functional Equivalence to BST Residence and Business TAFI	Existence of Specific Function	Inspection Interviews	Parity Qualitative

6.5 Scenarios

A subset of the Appendix A scenarios will be used in this test.

6.6 Test Approach

This test is broken down into two phases:

- Phase 1 involves the use of test cases created for this test to evaluate ECTA functionality and to determine if the system behaves as documented.
- Phase 2 involves observation and interviews of Retail Maintenance Administrators (MA) processing trouble calls and entering trouble reports into BST Residence and Business TAFI to assess functionality in comparison to CLEC use of ECTA.

6.6.1 Inputs

- 1. Test cases
- 2. Documentation (TBD to be furnished by BST)
- 3. Functionality checklists
- 4. Interview guide
- 5. Personnel to execute test cases
- 6. Personnel to interview Retail Maintenance Administrators and observe their use of Residence and Business TAFI.

6.6.2 Activities - Phase 1

- 1. Use test cases created for this test and appropriate BellSouth documentation to perform each of the functions listed on the checklist provided via the ECTA interface.
- 2. Verify that each system function behaves as documented.
- 3. Note any anomalies in the space provided on the checklist.
- 4. Note any discrepancies between M&R Trouble Entry documentation and behavior of the ECTA interface.
- 6. Ensure that all trouble reports entered via the ECTA interface have been canceled.

6.6.3 Activities - Phase 2

- Use the checklist and interview guide to conduct interviews with MA's selected from the Residence and Business M&R work centers.
- 2. Observe MA trouble report activities as identified on the checklist provided.
- Note the presence and behavior of functions identified on the checklist.
- 4. Identify any anomalies relative to the functions being observed.
- 5. Note any additional relevant information from the MA interview (e.g., additional capabilities, performance, etc.).
- 6. Determine and document any M&R functions that can be performed from a Retail Residence and Business TAFI Workstation that are not available via ECTA interface.
- 7. Perform a detailed evaluation of relative functionality and capabilities between the ECTA interface and Retail Residence and Business TAFI.

6.6.5 Activities - Common

1. Document the results and findings from the activities conducted in Phases 1 and 2.

6.6.6 Outputs

- 1. Completed checklists from Phases 1 and 2 activities
- 2. Completed interview summaries



- 3. Summary reports of findings from each phase, including a discussion of anomalies and relevant observations relating to usability and timeliness of each system interface
- 4. A Summary report comparing relative functionality the ECTA interface and Retail Residence and Business TAFI highlighting differences and contrasting ease of use of the two systems in performing the functions observed

6.7 Exit Criteria

	Criteria	Responsible Party
Global exit criteri	a have been satisfied	See Table III-4
All activities com	pleted	Phase II Test Manager
Checklists and re	ports completed by personnel participating in the t	est. Phase II Test Manager

7.0 Test TVV7: M&R TAFI Performance Evaluation

7.1 Description

The TAFI performance evaluation is a transaction driven test designed to evaluate the behavior of the TAFI system and its interfaces under load conditions. This test will be conducted twice. The first execution will use transaction sets established to simulate projected December 2001 volumes for peak busy hour and peak busy day operations. The second execution will use a multiple of the volumes used in the first execution.

7.2 Objective

The objective of this test is to evaluate the behavior of TAFI under load conditions, to determine system performance in terms of response time and operability, and to identify future performance bottlenecks.

7.3 Entrance Criteria

Criteria	Responsible Party
Global entrance criteria have been satisfied	See Table III-3
Certified Software Interface has been fully tested and is operational for the submission of test cases	CSI
Test transaction sets have been built and validated	Phase II Test Manager
Product descriptions and business rules for all transactions to be tested are available.	BST-FL
System test bed has been established	BST-FL
TAFI test coordination details have been worked out	Phase II Test Manager

7.4 Test Scope

TAFI performance will be evaluated under normal projected loads and in a stress/load test mode. The following chart contains the processes, sub-processes, and methods for evaluating the performance of BST-FL's Residence and Business TAFI:

Table VI-6 Test Target: M&R TAFI Performance Evaluation

Process Area	Sub-Process	Evaluation Measure	Evaluation Technique	Criteria Type
Performance	Projected Normal Loads	Timeliness Operability	Inspection Transaction Generation	Qualitative Quantitative
	Stress/Load	Timeliness Operability Capacity	Inspection Transaction Generation	Qualitative Quantitative

7.5 Scenarios

A subset of the Appendix A scenarios will be used in this test.

7.6 Test Approach

Test transactions will be sent to TAFI. The transaction sets are structured to provide a transaction mix consistent with current system usage, projected normal volumes, and stress/load volumes. Submission rates should mirror peak busy hour and peak busy day behaviors.

7.6.1 Inputs

- 1. Test cases and transaction sets
- 2. Personnel to operate certified software interface
- 3. Personnel to supervise and observe test execution
- 4. TAFI systems and associated test beds
- Certified software interface

7.6.2 Activities

- 1. Feed transaction sets to TAFI
- 2. Periodically exercise TAFI functionality manually during test execution.
- 3. Observe and capture observations from (2) above in terms of performance and operability.
- 4. Capture transaction performance statistics via data test generator.
- 5. Capture transaction performance statistics via TAFI.
- 6. Monitor TAFI system interfaces to identify any bottleneck conditions (BellSouth system personnel).
- 7. Ensure that all generated trouble reports have been canceled/closed.



- 8. Reset test bed for next test (if required) or clean up production databases (BellSouth).
- 9. Execute test once with normal, projected transaction volumes and once with stress/load volumes.
- 10. Analyze performance reports.
- 11. Review execution and observation reports.
- 12. Document results and generate summary report.

7.6.3 Outputs

- 1. Test execution and observation reports
- 2. Certified software interface performance reports
- 3. TAFI performance reports
- 4. Summary report

7.7 Exit Criteria

Criteria	Responsible Party
Global exit criteria have been satisfied	See Table III-4

8.0 Test TVV8: M&R ECTA Performance Evaluation

8.1 Description

The ECTA performance evaluation is a transaction driven test designed to evaluate the behavior of the ECTA interfaces under load conditions. This test will be conducted twice. The first execution will use transaction sets established to simulate projected December 2001 volumes for peak busy hour and peak busy day operations. The second execution will use a multiple of the volumes used in the first execution.

8.2 Objective

The objective of this test is to evaluate the behavior of the ECTA interface under load conditions, to determine system performance in terms of response time and operability, and to identify future performance bottlenecks.

8.3 Entrance Criteria

Responsible Party
See Table III-3
CSI
Phase II Test Manager
BST-FL
BST-FL



Citeria	Responsible Party
ECTA test coordination details have been worked out	Phase II Test Manager

8.4 Test Scope

ECTA interface performance will be evaluated under normal projected loads and in a stress/load test mode. The following chart contains the processes, sub-processes, and methods for evaluating the performance of BST-FL's Residence and Business TAFI:

Table VI-7 Test Target: M&R ECTA Performance Evaluation

Process Area	Sub-Process	Evaluation Measure	Evaluation	Criteria Type
Performance	Projected Normal Loads	Timeliness Operability	Inspection Transaction	Qualitative Quantitative
	Stress/Load	Timeliness Operability Capacity	Generation Inspection Transaction Generation	Qualitative Quantitative

8.5 Scenarios

A subset of the Appendix A scenarios will be used in this test.

8.6 Test Approach

Test transactions will be sent using the ECTA interface. The transaction sets are structured to provide a transaction mix consistent with current system usage, projected normal volumes, and stress/load volumes. Submission rates should mirror peak busy hour and peak busy day behaviors.

8.6.1 Inputs

- 1. Test cases and transaction sets
- 2. Personnel to operate certified software interface
- 3. Personnel to supervise and observe test execution
- 4. ECTA interface and associated test beds
- Certified software interface

8.6.2 Activities

- Feed transaction sets to ECTA interface
- 2. Periodically exercise ECTA interface functionality manually during test execution.
- 3. Observe and capture observations from (2) above in terms of performance and operability.



- 4. Capture transaction performance statistics via data test generator.
- 5. Capture transaction performance statistics via ECTA interface.
- 6. Monitor ECTA interface to identify any bottleneck conditions (BellSouth system personnel).
- 7. Ensure that all generated trouble reports have been canceled/closed.
- 8. Reset test bed for next test (if required) or clean up production databases (BellSouth).
- 9. Execute test once with normal, projected transaction volumes and once with stress/load volumes.
- 10. Analyze performance reports.
- 11. Review execution and observation reports.
- 12. Document results and generate summary report.

8.6.3 Outputs

- 1. Test execution and observation reports
- 2. Certified software interface performance reports
- 3. ECTA performance reports
- 4. Summary report

8.7 Exit Criteria

LAIT CITCIIN	
Citeria	Responsible Party
Global exit criteria have been satisfied	See Table III-4

9.0 Test TVV9: End-to-End Trouble Report Processing

9.1 Description

This test involves the execution of selected M&R test scenarios to evaluate BellSouth's performance in making repairs under the conditions of various wholesale maintenance scenarios.

9.2 Objective

The objective of this test is to evaluate BellSouth's performance in making repairs under the conditions of various wholesale maintenance scenarios.

9.3 Entrance Criteria

Criteria	Responsible Party
Global entrance criteria have been satisfied	See Table III-3
Test scenarios selected	Phase II Test Manager



Collection of the Collection o	Responsible Party
Product descriptions and business rules for all transactions to	BST-FL
be tested are available.	
Test-bed circuits provisioned	BST-FL
Faults inserted into test-bed circuits as required by the test	Phase II Test Manager
scenarios	

9.4 Test Scope

Selected M&R test scenarios will be executed to evaluate BellSouth's performance in making repairs under the conditions of various wholesale maintenance scenarios. The following chart contains the processes, sub-processes, and methods for evaluating the End-to-End Trouble Report Processing test:

Table VI-8 Test Target: Execution of M&R Test Scenarios

Process Area	Sub-Process	Evaluation Measure	Evaluation Technique	Criteria Type
End-to-End	M&R Test	Accuracy	Inspection	Quantitative
Trouble Report	Scenarios	Timeliness		
Processing -				
Resale				
End-to-End	M&R Test	Accuracy	Inspection	Quantitative
Trouble Report	Scenarios	Timeliness		
Processing -				
UNE/UNE				
Combinations				

9.4 Scenarios

A subset of the Appendix A scenarios will be used in this test.

9.5 Test Approach

This test involves the execution of selected M&R test scenarios.

9.5.1 Inputs

- 1. Test-bed circuits with embedded faults
- 2. Personnel to create trouble tickets and track the trouble ticket status for each scenario.

9.5.2 Activities

- 1. Conduct circuit test if applicable for each test scenario.
- 2. Note test results.
- 3. Create and submit trouble ticket via TAFI.



- 4. Periodically monitor each trouble report throughout its life using trouble report status transactions in TAFI.
- 7. Note significant events in the trouble report life cycle (error occurrences, corrections, trouble ticket submission time, time cleared, etc.).
- 8. Calculate time to repair measurements for each test scenario fault repaired.
- 9. Document observations.

9.5.3 Outputs

- 1. A time to repair measurement for each fault repaired.
- 2. Summary report of observations.

9.6 Exit Criteria

Criteria	Responsible Party
Global exit criteria have been satisfied	See Table III-4
Time to repair measurements for repaired faults	Phase II Test Manager
Summary report of observations	Phase II Test Manager

10.0 Test TVV8: Billing Functional Usage Evaluation

10.1 Description

The Functional Usage Evaluation is an analysis of BST-FL's daily message processing to ensure usage record types including Access records, Rated records, Unrated records and Credit records appear accurately on the Daily Usage Feed (DUF) according to the defined schedule.

10.2 Objective

The objective of this test is to evaluate the following:

- Accuracy and completeness of all usage record types on the DUF including access records that should appear, not receiving records that should not appear, and not receiving empty set files.
- Timeliness of the DUF and access records delivery

10.3 Entrance Criteria

Criteria	Responsible Party
All Global Entrance Criteria satisfied	See Table III-3
Test bed completed and ready	BST-FL
Product descriptions and business rules for all transactions to be	BST-FL
tested are available.	
Techniques and instrumentation developed and approved	Phase II Test Manager



	Responsible Party
BST-FL resources are available to participate in the test	BST-FL
Detailed Test Plan completed and approved	Phase II Test Manager

10.4 Test Scope

Table VI-9 Scope of the Functional Usage Evaluation

Process Area	Sub-Process	Evaluation Measure	Evaluation Technique	Criteria Type
Usage and Delivery	Track valid usage	Timeliness of DUF files and records	Inspections	Quantitative
	Account for no usage	Completeness of data	Inspections	Quantitative

10.5 Scenarios

Test calling is dependent on the provisioning process, which is dependent on scenarios. Some customers are subject to service changes (e.g. migrations from BST-FL retail to a CLEC, feature changes, etc.). Test calls and service changes will occur simultaneously.

A subset of the Appendix A scenarios will be used in this test.

10.6 Test Approach

This test will use operational analysis to evaluate the accuracy and completeness of records contained in the DUF. This analysis will also examine the age of calls on the DUF. The evaluations will be accomplished by dispatching testers to various locations within Florida. These testers will place test calls and will record information about these calls including the "call from" number, "call to" number, "bill to" number, call time and duration. The data contained in these Daily Usage Feeds will then be compared to the call logs. The Test Team will also record information about the contents of DUFs received by Phase II Test Manager.

Test calls will be made using some customer accounts that will migrate during the test period. Migration refers to the conversion of account ownership from one LEC to another. Test calls will be made from migrating accounts before and after the migration date to ensure accurate routing of data in the Daily Usage Feed.

For example, a BST-FL retail customer migrates to a CLEC during the test. Call made by the customer prior to migration should be routed to BST-FL. Calls made by the customer after migration should be routed to the new CLEC.

Test calls should be placed from around the BST-FL calling region. Test calls will be made throughout the workday. Test calls will include a variety of call types with the exception of 911, and will be placed from locations where 5E, Siemens and DMS

switches are used. Local and toll test calls terminating on the test lines will also be made. These calls will be subject to evaluation.

10.6.1 Inputs

- 1. Detailed Test Plan
- 2. Test bed, including lines, telephones and facilities

10.6.2 Activities

- 1. Test Team will develop Test Call Matrices, which include test call logs for each location, on each day, for each originating phone number.
- 2. Test Team will assemble tester resources, provide instructions and dispatch testers to calling locations.
- 3. Testers will complete calls and log results.
- 4. Test Team will receive DUF files from BST-FL.
- 5. Test Team will verify that appropriate data is on the DUF.
- 6. Test Team will verify that calls that do not belong on the DUF are not on the DUF.
- 7. Test Team will verify that appropriate calls present in the DUF match the testers call log.
- 8. Test Team will identify DUF files that contain no billable records.
- 9. Using records received in the DUF files, Test Team will validate the age of calls by determining the number of business days between the call date and the day the DUF file was created.
- 10. Test Team will compile results.

10.6.3 Outputs

- 1. Call Logs Report A report of the testers logs.
- DUF Accuracy and Completeness Report A report showing the validation of calls made during the test.
- 3. Empty DUF Files Report A Report showing the number of empty DUF files sent by BST-FL.
- 4. Final report.

10.7 Exit Criteria

Criter	ia Responsible Party
All Global Exit Criteria satisfied	See Table III-4



11.0 Test TVV11: Functional Carrier Bill Evaluation

11.1 Description

The Functional Carrier Bill Evaluation is an analysis of BST's ability to accurately bill usage plus monthly recurring charges (MRC) and non-recurring charges (NRC) on the appropriate type of bill. An accurately billed item will contain the correct price and correct supporting information, such as start/end dates, duration, standard amounts, and discount amounts. This test will also evaluate the timeliness of bill delivery to the CLECs.

BST will need to run a bill cycle from the initial test bed prior to any POP tests to use as a baseline set of bills.

Monthly charges will be examined for both Resale and UNE billing on CABS and CRIS bills. Table VI-9 reflects a number of key characteristics of Retail and UNE billing information that will be used in the design of test cases. Information includes the various charge components and their destination bill.

Table VI-10 Key Characteristics Of Billing Information for Resale and UNE Customers

,	Billing Component	Rating	Usage	Billing
Resale	Usage	CRIS	DUF	CRIS
Resale	MRC/NRC	CRIS	N/A	CRIS
UNE	UNE loops, usage, MRC/NRC, and Combinations	CRIS	DUF	CRIS
UNE-Other	IOF, collocation	CABS	DUF	CABS
UNE-Other	High Cap Loops (DS1/3) MRC/NRC	CABS	N/A	CABS
Other	Directory Listings	CRIS	N/A	CRIS
Retail	Non-unbundled Services MRC/NRC (Ancillary services)	CRIS	N/A	CRIS

11.2 Objective

This test evaluates the timely delivery of the bill and the accurate and timely appearance of charges on the appropriate bill. Appearance of charges will depend on the type of products ordered and/or class of service changes for resale and UNE. Details to be evaluated include:

- Appropriate prorating of charges for new and/or disconnected service.
- Charges are accurate (order matches billing).



- Totals are accurate.
- New/disconnected products appear (or do not appear) on the bill.
- Bill dates are correct and match appropriate date from provisioning process.
- Adjustments appear on the bill.
- Bills are delivered to CLECs and Resellers in a timely manner.
- UNE billed on a usage basis are billed correctly.

11.3 Entrance Criteria

	Criteria	Responsible Party
All Global Entrance Crit	eria satisfied	See Table III-3
All CRIS and CABS base	eline bills produced from the initial test bed	BST-FL
Test bed matches requir		BST-FL
Techniques and instrum	entation developed and approved	Phase II Test Manager
	d business rules for all transactions to be	BST-FL
Test bed completed and	ready	BST-FL
	tional Usage Evaluation processed through	BST-FL
	urces to test and produce CRIS and CABS	BST-FL
Method for viewing bill	s implemented	BST-FL, Phase II Test Manager

11.4 Test Scope

 $Table\ VI-11: Test\ Scope\ for\ Carrier\ Bill\ Evaluation$

Process Area	Sub Process	Evaluation Measure	Evaluation Techniques	Criteria Type
Maintain Bill Balance	Carry balance forward	Accuracy of bill balance	Inspection	Quantitative
Verify Billing Accounts	Verify Billing Accounts	Completeness and accuracy of extraction	Inspection	Quantitative
Bills and Delivery	Verify normal recurring charges	Completeness and accuracy of data	Inspection	Quantitative
	Verify one-time	Completeness and accuracy of data	Inspection	Quantitative
	Verify prorated recurring charges	Completeness and accuracy of data	Inspection	Quantitative
	Verify Usage Charges	Completeness and accuracy of data	Inspection	Quantitative
	Verify discounts	Completeness and accuracy of data	Inspection	Quantitative
	Verify adjustments (debits and credits)	Completeness and accuracy of data	Inspection	Quantitative
	Verify late charges	Completeness and accuracy of data	Inspection	Quantitative
	Receive bill copy	Timeliness of media delivery	Logging	Quantitative

As part of this test, a variety of products and services will be ordered. This may result in many variations in billing presentation from the two primary billing systems (CRIS and CABS). Relevant bill types will be selected for review based upon the product mix and anticipated charges as defined in the expected test results.

11.5 Scenarios

A subset of the Appendix A scenarios will be utilized for billing and usage testing purposes. The set selected will include:

- Test cases for 'migration/conversion' of customers
- Test cases for disconnects, new service (add/delete)
- Test cases for changes to services (modify)

All migration situations should be adequately represented:

- BST-FL to a CLEC
- CLEC to BST-FL
- CLEC to CLEC

The scenarios utilized for billing and usage testing will apply to all service delivery methods (SDM) available in BST-FL at the time of the test(s).

11.6 Approach

This test will use systems and operational analysis to evaluate the completeness and accuracy of charges that should appear on the bill based on usage information from the Functional Usage Evaluation and selected scenarios. Expected results will be defined for each test case.

Three bill periods will be processed for the same set of customers.

- The <u>first bill period</u> consists of the baseline bills where customers created for this test are billed for the first time directly from the initial test bed. These bills are produced prior to the execution of any transaction scenarios that affect selected customers.
- The <u>second and third bill periods</u> consist of bills produced after selected scenarios have been executed. This second set of bills will include items such as prorates, disconnects, migrations, adjustments, etc. Some customers will be created during the test execution, and will only receive second period bills.

The following list shows inputs, activities and outputs of the process needed to validate the full range of test cases.

11.6.1 Inputs

- 1. Detailed Test Plan
- 2. Verified Baseline Bills and CSRs
- 3. Selected usage from the Billing Functional Usage Evaluation (TVV 8.0)
- 4. CSRs and completions from relevant POP orders

11.6.2 Activities

- 1. Process service order changes
- 2. Develop expected results for each test case
- 3. Begin first bill period by receiving baseline bills
- 4. Record invoice bill date and actual date received
- 5. Validate test results for each applicable test case
- 6. Identify discrepancies
- 7. Receive Bills for next bill period
- 8. Receive CSRs for all cycles
- 9. Record invoice bill date and actual date received
- 10. Validate test results for each applicable test case
- 11. Identify discrepancies.
- 12. Complete second bill period. Repeat 7-11 until third bill period is complete
- 13. Compile results

11.6.3 Outputs

- A report showing each test case, expected results, and discrepancies
- 2. A report showing BST-FL bill delivery dates compared to the expected delivery dates based on the bill cycle date
- 3. Final report

11.7 Exit Criteria

Criteria	Responsible Party
All Global Exit Criteria satisfied	See Table III-4

Appendix A: Test Scenarios

Resale

Activity	Res. POTS	Bus. POTS	Res. ISDN	Bus. ISDN	Centrex	Private Line	PBX
Migration from BST-FL "as is"	X	X	Х	X	X		x
CLEC to CLEC migration	X	X					
Feature changes to existing customer	X	Х			X		
Migration from BST-FL "as specified"	X	x	Х	х	-		
New customer	X	х			X	X	
Telephone number change	X	X					
Directory change	X	X			X		
Add lines/trunks/ circuits	X	X	X	X	X	X	X
Suspend/restore service	X	Х					
Disconnect (full and partial)	X	X	Х	Х	X	X	X
Moves (inside and outside)	X	X	_				
Convert line to ISDN			X	X			
Migrate from CLEC to BST-FL	X	X					

UNE

Activity	Res. Analog Loop	Bus. Analog Loop	Res. xDSL Capable Loop	Bus. xDSL Capable Loop	Bus. DS1 Loop	Inter- office Facilility
Migrate lines from BST-FL w/o number port.	Х	Х	X	X	X	
Migrate lines from BST-FL with INP (as appropriate)	Х	X				
Migrate lines from BST-FL with LNP	х	X			X	
Migrate from CLEC to CLEC	х	Х				
Add new lines to existing customer	X	х	x	X	Х	
Add new interoffice DS1/DS3 facilities						X
Purchase lines for a new customer	х	х			Х	
Disconnect (full and partial)	Х	х			х	
Moves (inside and outside)	х	Х				
Convert from UNE combinations to UNE loop	х	X				
Convert from Resale to UNE loop	X	Х				

Stand-alone Preorder

Activity	Residence	Business
Obtain CSRs	X	X
Validate customer address	X	х
Reserve telephone numbers	X	Х
Inquire about product/service availability	x	х
Determine availability of desired due date	х	х

UNE Combinations Involving Switch Ports

Activity	Res. POTS	Bus. POTS	Res. ISDN	Bus. ISDN
Migration from BST-FL "as is"	Х	Х	Х	X
Migrate from CLEC to CLEC	X	X		
Feature changes to existing customer	Х	X		
Migration from BST-FL "as specified"	х	х	Х	Х
New customer	X	X		
Telephone number change	X	X		
Directory change	X	X		
Add lines/trunks/ circuits	X	X	X	X
Suspend/restore service	X	X		
Disconnect (full and partial)	X	Х	Х	X
Moves (inside and outside)	Х	X		
Convert line to ISDN			X	X
Migrate from CLEC to BST-FL	X	Х		
Convert from Resale to UNE- Combinations	Х	X		

Stand Alone Maintenance & Repair

Activity	Res. POTS	Bus. POTS	Res. ISDN	Bus. ISDN	Centrex	Private Line	PBX
Short on outside plant facility	X	Х					X
Open on outside plant facility	X	Х		X	-		
Short on the line within the central office	X	X			X	X	
Open on the line within the central office	х	Х	Х	Х	Х	X	х
Noise on line	Х	Х		X			
Echo on line	Х	х					
Customer w/INP not receiving incoming calls	Х	Х					<u> </u>
Customer w/ LNP not receiving incoming calls	Х	Х					
Customer receiving incoming calls intended for another customer's number.	х						
Call waiting not working	X	X					
Repeat dialing not working	X					<u> </u>	ļ
Customer cannot call 900 numbers	х						
Calls do not roll-over for customer w/ multiline hunt group		х			х		
Call forwarding not working		X					
Caller id not working	Х	Х					
Pick-up group order for large centrex customer not functioning properly					х		
DS1 loop MUXed to DS3 IOF not functioning.							х

Appendix B. Normal and Peak Volume Test Section

A. Purpose

This section provides the methodology the Phase II Test Manager will use to define volumes required to evaluate the systems, processes and other operational elements associated with BellSouth's support of the competitive market. The purpose of the volume tests is to evaluate the ability of BellSouth's systems interface to process representative future wholesale transaction volumes to support competitors' entry into the market. These tests are performed at both peak and normal volumes. In addition, stress or capacity tests will be performed to test overall system capacity on selected transactions. None of the volume tests are intended to assess BellSouth's ability to provision future transaction volumes.

B. Scope

Scope is defined within each appropriate domain section. Statistical analysis of volume data will be performed in accordance with the statistical principles developed during the collaborative process and described in Appendix C of this document.

C. Data Development

Overall normal daily test volumes will be developed through a synthesis of information obtained from BellSouth and various CLECs. The FPSC has solicited CLEC forecast data and will provide this data to the Phase II Test Manager for its analysis.

Orders by service will be developed using the BellSouth and CLEC forecasts of competitive lines viewed by service and order type. The Phase II Test Manager will develop a proportion for each service and order type based on forecasted net adds, and then will extend the normal daily volume figure by that proportion to determine the daily volume by service and order type. The daily order volume of supplements and order changes/disconnects and moves will be calculated by applying historic factors to daily volumes by service and order type.

The peak volumes are planned to be 150% of normal volumes. The stress volumes are planned to be 250% of normal volumes.

Appendix C: Statistical Approach

A. Overview

This test will rely on standard statistical methods to evaluate BST-FL performance. Each test will define the data population to be observed, the measurements to be taken, and the statistical tests to be used. Data will be normalized, tabulated, and archived in a way that allows verification of test results and re-analysis of data using additional statistical methods, if appropriate.

B. Measures

The measures (metrics and their associated standards) that will serve as parameters for testing are listed in Appendix D.

C. Sampling

In instances where sampling is used, sampling will be designed so that samples are sufficiently representative of populations with respect to the measures being studied to ensure that the resulting statistical inferences made about populations are valid. For most tests, simple random sampling will be used.

D. Hypothesis Testing

This test will employ a hypothesis testing approach to frame the analysis of test results. The standard "null" hypothesis will be that BellSouth is performing adequately. The possibility of an error arises if this hypothesis is rejected when it is true (Type I error) or is accepted when it is false (Type II error). As is standard in statistical testing, the focus will be on controlling Type I error, but the needs of individual tests may require specifically controlling Type II error. Standard acceptable levels of Type I errors are 1%, 5%, or 10%, but once again some smaller tests may allow for more error.

E. Parity Tests and Non-Parity Tests

There are two basic types of tests. Parity tests compare a BellSouth retail average or percentage to a CLEC or test transaction average or percentage. The typical test for this type of comparison is a hypergeometric test for percentages and a two-sample t-test or z-test for averages. For those parity tests where sufficiently large samples can be drawn, hypothesis testing will be done by performing a "z-test" to calculate a "z-score." A z-score is a single number which indicates the differences between sample data. A low z-score supports the hypothesis of parity (i.e., both CLEC and ILEC performance are from the same "population" in terms of performance). In cases where this test is not

appropriate due to small sample size (for tests of averages) or assumption violations, other tests, such as permutation tests, will be performed.

Non-parity tests compare a percentage or average to a fixed standard. In this case, the typical test is a binomial test or a one-sample t-test. Once again, alternative statistical tests will be used, where appropriate, based on tests of assumptions and sample sizes.

F. Results

Test results will include a summary of the statistics calculated, the hypotheses postulated for the test, and the conclusion(s) drawn based on the statistical results.

Appendix D: Metrics - Quantitative

The Metrics criteria to be used for this test follows the recommendations of the FPSC Staff. They are based on Service Quality Measurements currently reported by BST-FL with some modifications to introduce additional sub-metrics and to recognize the need for the development of additional evaluation standards before the test commences.

			Service Quality Measures	
No.	Process	Metric	Disaggregation	Evaluation Criteria/Standards
Pre-C	rdering Per	ormance Measures		
1	Pre- Ordering	Average OSS Response Interval	Currently provided by BST: a. RSAG (by TN) address validation b. RSAG (by ADDR) address validation c. ATLAS TN reservation d. DSAP installation appointment scheduling e. CRSACCTS f. OASIS (by contract type) g. HAL/CRIS customer service record h. COFI/USOC product/service availability I. PSIMS/ORB product/service availability To be added based on staff proposal: Further disaggregation between LENS and TAG, and by resale and UNE	a. LENS & TAG vs RNS Parity + 4 sec b. LENS & TAG vs RNS Parity + 4 sec c. LENS & TAG vs RNS Parity + 4 sec d. LENS & TAG vs RNS Parity + 4 sec e. None provided - Retail only f. None provided - Retail only g. None provided - CLEC only h. None provided - CLEC only I. None provided - CLEC only I. None provided - CLEC only I. None provided - CLEC only To be added based on staff proposal: BST development of retail analogues where none exists
2	Pre- Ordering	OSS Interface Availability	Current: a. OSS Interface Availability of CLEC-only interfaces b. OSS Interface Availability of shared CLEC/BST interfaces	a,b. None. No retail analogue currently provided. To be added based on staff proposal:

			Service Quality Measures	
No.	Process	Metric	Disaggregation	Evaluation Criteria/Standards
				BST development of retail analogues for the above
Ordei	ring Measur	e s		
3	Ordering	Percent Flow- Through Service Requests	Current: a. EDI flowthrough rates (Bus+Res) b. TAG flowthrough rates (Bus+Res) c. LENS flowthrough rates (Bus+Res) To be added based on staff proposal: a. Further disaggregate CLEC measures between business and residential for comparability with BST retail b. BST report actual DOE flowthrough for comparison to CLEC business orders.	a-c. None. Currently no directly comparable retail data provided. [BST separately reports retail residential order flowthrough rates via RNS flowthrough rate. BST reports DOE flowthrough rate as zero percent.]
4	Ordering	Percent Rejected Service Requests	Current: a. Mechanized CLEC order % rejected b. Non-Mechanized CLEC order % rejected	a, b. None. No retail analogue currently provided. To be added based on staff proposal: a. BST development of retail analogues
5	Ordering	Reject Interval		a, b None. No retail analogue currently provided. To be added based on
				staff proposal: BST development of retail analogues
6	Ordering	Firm Order Confirmation	Current: a. Fully Mechanized FOC intervals b. Partially Mechanized FOC intervals	a-d. None. No retail analogue currently provided.

			Service Quality Measures	
No.	Process	Metric	Disaggregation	Evaluation Criteria/Standards
iiilly, all island		Timeliness	c. Non-Mechanized FOC intervals d. Total Mechanized (Fully+Partial) FOC intervals	Hongy (Lot) are give should a left of hard to be the page companie along the first to be
			To be added based on staff proposal: Add local interconnection trunks FOC intervals.	To be added based on staff proposal: BST development of retail analogues
7	Ordering	Speed of Answer in Ordering Center	Current: a. Answer times in seconds, combined residential and business orders. To be added based on staff proposal: Disaggregate CLEC measures, at least between residential and business order for comparability with BST retail.	a. None. Currently no directly comparable retail data provided. [BST separately reports retail residential and retail business order center answer times.]
Provi	sioning Meas	ures		
8	Provisioni ng	Average Completion Interval	Current: a. Average interval-dispatched orders >10 circuits and <10 circuits b. Average interval-non dispatched orders >10 circuits and <10 circuits Resale Residence Resale Business Resale Design UNE Design UNE Non-Design UNE Loops with NP Local Interconnection Trunks	a-b. Parity with retail analogue when available. No retail analogue currently provided for UNE orders. To be added based on staff proposal: BST development of retail analogues for UNE
9	Provisioni ng	Held Order Interval Distribution and Mean Interval	Current: a. Average interval orders held facilities caused b. Average interval orders held equipment caused c. Average interval orders held other cause: Resale Residence Resale Business Resale Design UNE Design UNE Non-Design UNE Loops with NP	orders. a-c. Parity with retail analogue when available. No BST retail analogue currently provided for UNE orders.

	Service Quality Measures			
No.	Process	Wetric	Disaggregation	Evaluation Criteria/Standards
			Other Local Interconnection Trunks	To be added based on staff proposal: BST development of retail analogues for UNE orders
10	Provisioni ng	Average Jeopardy Notice Interval & Percentage of Orders Given Jeopardy Notices	Current: a. Average number of hours and minutes for positive notification of jeopardies b. Percent of orders placed in jeopardy: Resale Residence Resale Business Resale Special UNE Local Interconnection Trunks	a, b. Parity with retail analogue when available No BST retail analogue currently provided for UNE orders.
				To be added based on staff proposal: BST development of retail analogues
11	Provisioni ng	Percent Missed Installation Appointments	Current: Percent Missed Appointments dispatched and non-dispatched: a. >10 circuits -Total Missed Appointments b. >10 circuits -End User Caused c. <10 circuits -Total Missed Appointments d. <10 circuits -End User Caused Resale Residence Resale Business Resale Design UNE Design UNE Non-Design UNE Loops with NP	a-d. Parity with retail analogue when available. To be added based on staff proposal: BST development of retail analogue for UNE orders.
12	Provisioni ng	Percent Provisioning Troubles Within 30 Days	Current: >10 circuits <10 circuits: a. Percent Troubles within 30 days - Dispatched orders b. Percent Trouble within 30 days - Non dispatched orders c. Percent Trouble within 30 days -total	a-c. Parity with retail analogue when available. No BST retail analogue is currently provided for UNE orders.

	Service Quality Measures			
No.	Process	Metric	Disaggregation	Evaluation Criteria/Standards
	To the state of th	ray and the second section of the section of the second section of the section of th	orders Resale Residence Resale Business Resale Design UNE Design UNE Non-Design UNE Non-Design	
13	Provisioni ng	Coordinated Customer Conversions	Current: a. Average interval (minutes) for customer conversions - UNE Loop with LNP. b. Average interval (minutes) for customer conversions - UNE Loop without LNP.	a,b. Parity with retail analogue when available. No BST retail analogue is currently provided for UNE orders.
14	Provisioni ng	Average Completion Notice Interval	Current: a. Average interval (hours) for CLEC completion notice to be sent: Resale Residence Resale Business Resale Special UNE UNE Non-Design	a. Parity with retail analogue when available. No BST retail analogue is currently provided.
Main	tenance and l	Repair Measures		
15	Trouble Reporting	OSS Interface Availability	Current: a. TAFI Availability BST & CLEC b. BST & CLEC LMOS HOST, MARCH & SOCS c. ECTA Availability None	a. Parity with BST TAFI. b. Shared use by both; same availability c. Currently no ECTA performance measurements.
			To be added based on staff proposal: BST development of ECTA performance measurements for interface availability	
16	Trouble Reporting	Maintenance OSS Response Interval	Current: a. CLEC TAFI b. BST Residence TAFI c. BST Business TAFI Number and percent of system response intervals <=4 seconds, >4 & <=10 seconds, <= 10 seconds, >10 seconds and >30 seconds for: CRIS, DLETH, DLR, LMOS, LMOSupd,	a. Parity with BST Residence and Business TAFI b,c. Parity with CLEC TAFI d. No ECTA performance measures currently developed

	Service Quality Measures			
No.	Process	Metric	Disaggregation	Evaluation Criteria/Standards
		and takk (Pade-file and the Skire) of the Skire property for the	LNP, MARCH, OSPCM, PREDICTOR and SOCS d. ECTA Response Interval None To be added based on staff proposal: Disaggregate CLEC TAFI measurement into Residence and Business for more accurate comparison	To be added based on staff proposal:. Develop OSS Response Interval measurement for ECTA to show the response levels of repair support systems
17	Trouble Reporting	Average Answer Time-Repair Centers	Current: Average monthly answer time in seconds for: a. CLEC Aggregate UNE Center Resale Maintenance Center b. BST Aggregate Residence Repair Center Business Repair Center	Parity with BST retail answer times
18	Maintena nce	Percent Missed Repair Appointments	Current: Dispatched, nondispatched and total missed repair appointments by state for: a. CLEC b. BST Resale/Retail POTS Residence Business Resale/Retail Design CLEC/BST Trunking CLEC UNE Designed CLEC UNE Non-Designed	a. Parity with BST dispatched and nondispatched reports b. Parity with CLEC reports BST cannot currently measure CLEC UNE Loop and Number Portability repair reporting To be added based on staff proposal: BST should remedy the inability to report CLEC UNE Loop and NP repair reports
19	Maintena nce	Customer Trouble Report Rate	Current: Dispatched, nondispatched and total	a. Parity with BST dispatched and

	Service Quality Measures			
No.	Process	Metric	Disaggregation	Evaluation Criteria/Standards
			customer trouble rates by state for: a. CLEC b. BST Resale/Retail POTS Residence Business Resale/Retail Design CLEC/BST Trunking CLEC UNE Designed CLEC UNE Non-Designed	nondispatched reports b. Parity with CLEC reports BST cannot currently measure CLEC UNE Loop and Number Portability repair reporting To be added based on staff proposal: BST should remedy the inability to report CLEC UNE Loop and NP repair reports
20	Maintena nce	Maintenance Average Duration	Current: Dispatched, non dispatched and total average duration rates by state for: a. CLEC b. BST Resale/Retail POTS Residence Business Resale/Retail Design CLEC/BST Trunking CLEC UNE Designed CLEC UNE Non-Designed	a. Parity with BST dispatched and non dispatched reports b. Parity with CLEC reports BST cannot currently measure CLEC UNE Loop and Number Portability repair reporting To be added based on staff proposal:. BST should remedy the inability to report CLEC UNE Loop and NP repair reports
21	Maintena nce	Percent Repeat Troubles Within 30 days	Current: Dispatched, non dispatched and total percent repeat trouble report rates by state for: a. CLEC b. BST Resale/Retail POTS Residence Business Resale/Retail Design CLEC/BST Trunking CLEC UNE Designed CLEC UNE Non-Designed	a. Parity with BST dispatched and non dispatched reports b. Parity with CLEC reports BST cannot currently measure CLEC UNE Loop and Number Portability repair reporting

			Service Quality Measures	
No.	Process	Metric	Disaggregation	Evaluation Criteria/Standards
er vijevitov	. Jacobs (1914 <u>)</u> 1914 - Provins	padhagir, rm. f pr., Vil. 2 jags - eq tharmanar ay	1 1 1 1 1 1 1 1 1 1 1 1 1 1 1 1 1 1 1	To be added based on staff proposal:. BST should remedy the inability to report CLEC UNE Loop and NP repair reports
22	Maintena nce	Percent Out of Service Greater Than 24 Hours	Current: Dispatched, non dispatched and total percent out of service greater than 24 hour trouble reports by state for: a. CLEC b. BST Resale/Retail POTS Residence Business Resale/Retail Design CLEC/BST Trunking CLEC UNE Designed CLEC UNE Non-Designed	a. Parity with BST dispatched and non dispatched reports b. Parity with CLEC reports BST cannot currently measure CLEC UNE Loop and Number Portability repair reporting To be added based on staff proposal: BST should remedy the inability to report CLEC UNE Loop and NP repair reports
Billin	g Metrics			
23	Billing	Invoice Accuracy	Current: Billing revenue, total adjustments and percent accuracy for: a. CLEC Resale UNE Interconnection CLEC Region b. BST Region c. BIBS None To be added based on staff proposal: Disaggregate BST Invoice Accuracy to reflect the same level of disaggregation as CLEC measurements	a. Parity with BST retail analogues for resale, UNE and interconnection billing b. Parity with CLEC measurements Currently BST has not made available any billing measurements for BIBS To be added based on staff proposal:. Develop measurements to

	Service Quality Measures			
No.	Process	Metric	Disaggregation	Evaluation Criteria/Standards
	Hite Steer your manager of the			compare the wholesale BIBS billing system performance with CRIS retail billing performance
24	Billing	Mean Time To Deliver Invoices (Invoice Timeliness)	Current: Meantime to deliver CRIS bills in workdays and to deliver CABS bills in calendar days for: a. CLEC Region Resale UNE Interconnection b. BST Region c. BIBS Proposed by staff: Disaggregate BST Mean Time to Deliver CRIS Invoices to reflect the same level of disaggregation as CLEC measurements for CRIS billing	a. Parity with BST billing analogues for retail, designed services, BST Trunking and BST Region b. Parity with CLEC measurements Currently BST has not provided a UNE billing analogue Currently BST has not made available any billing measurements for BIBS To be added based on staff proposal: Develop measurements to compare the wholesale BIBS billing system performance with CRIS retail billing performance Develop a retail billing analogue for UNEs
25	Billing	Usage Data Delivery Accuracy	Current: Total data packs sent, total packs requiring retransmission and percent accuracy for BST region and CLEC Region	Parity with BST Percent Accuracy
26	Billing	Usage Data Delivery Timeliness	Current: Cumulative Percent of Usage Records Received Within Six Days by region for CLECs	Parity with BST Cumulative Percent of Usage Records Received Within Six Days
27	Billing	Usage Data Delivery Completeness	Current: Cumulative Percent of Usage Records Received Within 30 Days by region for CLECs	Parity with BST Cumulative Percent of Usage Records Received Within 29 Days

No.	Process	Metric	Service Quality Measures Disaggregation	Evaluation Criteria/Standards
28	Billing	Mean Time to Deliver Usage (Usage Timeliness)	Current: Average number of days to deliver usage data to the CLEC through mechanical transmission or mail, at CLEC option, for: a. CLEC Region b. BST Region	a. Parity with BST messages processed and transmitted via CMDS. b. Parity with BST retail billing analogues

Appendix E: Reference Documents

This section describes the reference documents used in the preparation of this Test Plan. This section will evolve during the course of testing.

Document Reference

Document Name	Sub-Category	Sub-Name
Facility Based Activation Requirements	Interconnection Svcs.	Issue 1a, May 1999
Facility Based Advisory Guide	Interconnection Svcs.	October 22, 1998
LEO Implementation Guide, Volume 1	Interconnection Svcs.	Issue 7G, June/July 1999
LEO Implementation Guide, Volume 2	Interconnection Svcs.	Issue 6a, June 1999
LEO Implementation Guide, Volume 3	Interconnection Svcs.	Issue 3a, August 1998
LEO Implementation Guide, Volume 4	Interconnection Svcs.	Issue 7e, June 1999
BS Ordering Guide for CLECs	Interconnection Svcs.	Issue 3a, March 1999
LENS User Guide	Interconnection Svcs.	Issue 7a, April 1999
CLEC TAFI End-User Training Guide	Interconnection Svcs.	Issue 6, January 1999
LENS Release 3.0 Work Aid	Interconnection Svcs.	Issue 1, July 1998
LENS Release 4.0 Work Aid	Interconnection Svcs.	Issue 1, November 1998
LENS Release 4.1 Work Aid	Interconnection Svcs.	Issue 1, December 1998
LENS Release 4.2 Work Aid	Interconnection Svcs.	Issue 1, March 1999
Work Aid for Ordering Complex Services	Interconnection Svcs.	Issue 1, March 1998
Electronic Interface Change Control Process	Interconnection Svcs.	Issue 1, April 14, 1998
Products & Services Interval Guide	Interconnection Svcs.	Issue 2, April 1999
Local Number Portability Ordering Guide/CLECs	Interconnection Svcs.	Issue 1a, March/April '99
Unbundled Local Loop Technical Specs	Interconnection Svcs.	TR73600 Issue B
Job Aid - Pending Order Status - Req'd Actions	Interconnection Svcs.	11/19/98
ENCORE System - Local Svc Request Error Msg	Interconnection Svcs.	5/7/99
BS Product Information	Interconnection Svcs.	
BS 1999 Carrier Notifications	Interconnection Svcs.	

Sample LSRs		
Resale CLEC Activation Requirements	Interconnection Svcs.	Issue 1, March 1999
TAG Training for CLEC Programmers	TAG Training	Rls. 2.2, July 13, 1999
TAG API Reference Guide for Release 2.2	TAG Training	Issue 7, June 22, 1999
TAG Programmer's Job Aid	TAG Training	
Learning the Ropes of Local Exchange Service	Training	
PMAP Raw Data User Manual	PMAP	Preliminary Draft
PMAP User Guide Version 2.0	Documentation	8/15/99
BS Service Quality Measurements Regional Performance Reports	Documentation	8/10/99
Test Plan Revisions & Cover email	Revisions	7/6/99
BS Service Quality Measurements	SQM	Version 063099
BS Service Quality Measurements	SQM	Version 3/4/99
Frequently Asked Questions	Documentation	
Accessing the SQM Reports	Documentation	
Legal Notices to Users of BellSouth Web Sites	Documentation	
BS Ordering Guide for CLECs; Cust Guide	Interconnection Svcs.	Issue 3a, March 1999
CLEC Training - UNE Overview	Interconnection Svcs.	c. 1997 BS
Provisioning Scenarios	Provisioning	7/18/99
Forecast of Volumes - EOY 2001	Forecast	7/27/99
Elec. Interfaces System Downtime - Release 5.4	Letter	7/16/1999; SN91081527
Staged Test Testcase Specs for TAG CLEC Tstng	TAG	7/26/99
TAG Application Architecture Design Document	TAG	V. 2.2.0.1, 7/29/99
TAG Release 2.2.0.2	TAG (Letter)	SN9108;
Unbundled Network Elements	UNE Information	(no date or version)
CLEC TAFI End-User Training and User Guide	TAFI	Issue 6 - September 1998
EDI Testing Operational Rules for CLECs	From LEO Impl. Guide	Version 2/16/99
Updated Version of SQM Documentation	Update	8/10/99
Telephone Number Reservation	Documentation	8/17/99

Florida PSC Staff's Proposal for Independent	July 1999
Third-Party Testing of BellSouth's Operational	
Support Systems	

Appendix F: Glossary

Term	Definition
271 Application	An application to offer long distance services from an RBOC to a state or federal regulatory agency. In order to grant this application, the agency must find the applicant is in compliance with the 14 point competitive checklist described in the 1996 Telecommunications Act.
AMA	Automatic Message Accounting. A system that records and documents billing information for (long distance) calls made by a (corporate) subscriber.
ASR	Access Service Request. Form used to order interoffice facilities such as dedicated trunk ports.
BellSouth Pre-Filing Statement	A filing with the State of Florida that lists commitments from BellSouth with regards to BST-FL's 271 Application
Bill Certification	Process by which BellSouth demonstrates billing process management to its Reseller customers.
Bill Cycle	The grouping of customers for purposes of billing. An end-user normally belongs to one bill cycle. In Wholesale billing, all end-users belonging to the same bill cycle are aggregated onto a single CLEC bill. Assignments of cycle and period are accomplished by BellSouth. Bill cycles enable even distribution of a large number of customers so as to allow efficient use of computing resources and to mitigate risks associated with computer failures.
Bill Cycle Balancing	The procedure by which the charges associated with the inputs of a billing cycle are reconciled with the charges of the outputs of the billing cycle.
Bill Period	The length of time covered by a customer bill. Each end-user has one bill per bill period. CLECs receive one bill per bill period and bill cycle for all end-users belonging to that period and cycle. Assignments of cycle and period are accomplished by BellSouth.
Billing Domain	Tests related to creation of correct carrier bills.
Black Box	Internal processes within BellSouth's systems that are considered out of scope for the purposes of this test plan. Correct functioning of 'black box' systems can be inferred from input and output interface files.
BTN	Billing Telephone Number. The number to which charges from a given telephone service are billed.
BTN Accounts	Billing Telephone Number accounts. These accounts represent "dummy" phone numbers which are used to aggregate a Reseller's charges into a consolidated bill. Reseller's have several separate BTN accounts.
CABS	Carrier Access Billing System
CAP	Competitive Access Provider. Facilities-based carrier providing alternative access service.
Carrier Bill Code	Each bill format has its own unique code. Particular charges will cause the production of a specific bill format. The code is related to each product, and determines on which bill the product will appear.
Casual Usage	Usage dialed through a calling card or 10XXXXX.
Central Office (CO)	Facility where subscribers' lines connect to switching equipment.
Change Management	The process by which changes are introduced at BellSouth. Important steps include: 1) Advance notification that a change will occur; 2) CLEC input is
	considered when making changes; and 3) Smooth roll-out of the change. Competitive Local Exchange Carrier

Term	Definition
CLEC Live Data	Production data delivered through interfaces that are already operational for real CLEC customers.
CRIS	Customer Record Information System. A database containing customer information used for billing.
CSR	Customer Service Record. Details of a customer's fixed monthly charges billed by the local telephone company.
Customer Account Record	Industry standard for formatting exchange of subscription information.
Exchange (CARE) Daily Usage Feed	A daily download of usage data from the switch which is delivered to BellSouth's's message processing system and directly to the CLEC.
Data-Driven Process	Scenarios tested through the creation of generated transactions, operations data, or live data.
DID number block	Direct Inward Dialing. A block of numbers reserved for a Centrex/PBX. DID allows internal dialing by entering only extensions.
Document review	Compilation and review of books, manuals, and other publications related to the process and system under study.
EDI	Electronic Data Interchange. A process for exchanging information that is subject to industry standards.
EMI / EMR	Exchange Message Interface / Record. Standard format in which usage data is passed to the Reseller, as specified by Bellcore.
Entrance and Exit Criteria	The necessary conditions for starting or completing individual tests described in the Test Plan.
Evaluation Measures	Discrete set of measures to be applied to specific test components
Existence Criteria Type	These are criteria where only two possible test results can exist (e.g., true/false, presence/absence), such as whether a document exists or does not exist.
Expected Results Worksheet	A report format that lists the expected results for each test while allowing the tester to record the current results of the test. This allows an easy comparison of numbers.
FID	Field Identifier. A code used when administering usage limits on residence and business end users. Also refers to fields of information used in the service order.
Firm Order Confirmation	A response from the BellSouth Service Order Confirmation that acknowledges a successful receipt of an order from a CLEC.
Flow-through	An order placed by a CLEC's customer service representative that can be provisioned correctly without manual intervention by BST's service representatives.
Good Management Practice (GMP) Guidelines criteria source	This includes benchmarks, performance goals, and guidelines derived from industry and topic area experts, BST-FL and CLEC performance targets, publications, academic journals and other sources.
GUI	Graphical User Interface. A computer interface that allows users to access programs and enter data.
ILEC	Incumbent Local Exchange Carrier. The local exchange carrier for a particular area as of 1996. BellSouth is the relevant ILEC.
Inspection	Physical reviews of process activities and products, including site visits, walk-throughs, read-throughs, and work center observations.
Interim Number Portability (INP)	The use of existing and available call routing, forwarding, and addressing capabilities to enable an end user to retain the same telephone number regardless of which local service provider is chosen.
LATA	Local Access and Transport Area. A geographic area established by law within which a Bell Operating Company may provide telecommunications services.

Tem	Definition
Legal and Regulatory	This includes requirements specified by statute and regulation, such as FCC
Requirements criteria	orders, court orders, FPSC regulations, federal and state statutes, and other
source	binding requirements resulting from judicial/governmental proceedings.
	Monitoring activities and collecting information by logging process events and
Logging	products as they happen. Logging can be mechanized or manual.
	Predesignated Intra-LATA Carrier, or Local Primary Interexchange Carrier.
LPIC	Telephone company chosen by the end user as being the default carrier for
	calls outside the local calling area, but within the same LATA. These are also
LSR	known as regional toll calls.
	Local Service Request. Form sent to Local Exchange Carrier requesting local
	telephone services.
Maintenance and Repair	Tests related to trouble administration.
Domain	
Master Test Plan	Identifies the overall framework and structure of the test.
MCRIS	Message Customer Record Information System. System used within BST to
	receive and interpret central office switch usage records.
MDF	Main Distribution Frame. The primary point at which outside plant facilities
111111	terminate within a Wire Center for interconnection to other
	telecommunications facilities within the Wire Center.
OCN	Operating Company Number. A 4 character code to identify any service
	provider. Specifically used to identify the Reseller on usage detail records.
Operational Analysis	Operational analysis focuses on the form, structure, and content of the
	business process under study. This method is used to evaluate day-to-day
	operations and operational management practices.
OSS	Operation Support Systems. Systems used to perform pre-ordering, ordering,
	provisioning, maintenance and repair, and billing.
Parity Criteria Type	These are criteria that require two measurements to be developed and
	compared, such as whether external response time is at least as good as
	internal response time.
P	
Performance and Capacity	Methods used to evaluate the performance and capacity of selected elements
	within the four domains. Relates to tests to determine if BST's OSS can handle
PIG.	quantities of orders matching a reasonable forecasted demand.
PIC	Primary Interexchange Carrier. The long distance company to which traffic is
	automatically routed when an end user dials 1+ in equal access areas.
Port	Point of access into a network.
Pre-Ordering, Ordering,	Tests related to CLEC's acquisition of customer information, placing orders,
and Provisioning Domain	and ensuring correct and timely provision and notification of order status.
Provisioning	The act of supplying telecommunications service or UNEs.
FPSC	Florida Public Service Commission. A state regulatory agency responsible for
	telecommunications companies.
Qualitative Criteria Type	These criteria set a threshold for performance where a range of quality values
7.1	is possible, such as level of customer satisfaction.
Recognized Standards	This includes widely recognized standards and guidelines promulgated by
Criteria Source	sanctioned industry and governmental organizations and other bodies.
Relationship Management	Tests relating to activities, processes and documents that are focused on the
and Infrastructure	establishment and maintenance of the CLEC/ILEC relationship.
Domain	
Report Review	Reviews and analysis of historical data, reports, metrics, and other information
Report Review	in order to assess the effectiveness of a particular system or business function.
	This includes performance measurement reports and other management
	reports.
	Liebore.

Term :	Definition
Scalability	The degree to which an application can be scaled to accommodate order of magnitude increases in transaction volumes and users
Supplements	A change to an order taken after the original order was submitted, but before the order has been executed. Order execution should include all supplements.
Suspend for Non-Payment	Collection Activity including suspension of outgoing calls (one-way), or both outgoing and incoming calls (two-way)
Test Bed	A set of fictitious customers that are designed to assist with testing. The test bed consists of working lines and provisioned products, although the owning customer is fictitious. The test bed is used to test all BST system functions.
Test Call Matrix	A list of call types and the quantity of calls for each type that should be included in a particular test.
Test Domain	A specific testing area with defined targets, measures, scenarios, evaluation methods, and test processes.
Test Scenario Coverage Matrices / Traceability Matrices	A list of products or processes that are involved with each scenario. Describes how testing elements are traced from the compliance requirements through the test process.
Test Scenario Index	Master list of scenarios from which specific scenarios will be selected to be used in the testing.
Test Scenario to Metrics Analysis Index Cross Reference	For each scenario, a list of metrics that are examined during the test.
Test Scenarios	Scenarios describe realistic situations in which CLECs purchase wholesale services and network elements from BST-FL for resale to the CLEC's end-user customer on a retail basis.
Test Target	A discrete set of measures to be applied to specific test components.
TN	Telephone number.
Transaction Driven - GUI Cases	The GUI test method is applied to test cases that use the GUI approach in real- world actions.
Transaction-Driven	Transaction driven system analysis relies upon initiation of transactions,
System Analysis	tracking of transaction progress, and analysis of transaction completion results to evaluate the automated system under test.
Transaction Generation	Transaction generation is the use of live, historical, and/or generated data and data processing capability to evaluate an automated and/or manual system under test.
Unbundled Access	Ability of other LECs to access and use BST network components to fill in gaps where these providers' networks do not have their own facilities.
Unbundled Loop	A transmission channel between an end user location and LEC central office that is not a part of, or connected to, other LEC services.
Unbundled Port	An interface on a local switching system that is not bundled with a loop or transport facility, and provides access to and from the switch and the functionality of the local switching system.
UNE	Unbundled Network Element
USOC	Universal Service Order Code. A 3-5 character alphanumeric code that represents a product or service.
Verification and	Methods used in the evaluation of activities and processes not amenable to
Validation	data-driven testing, but which require verification and validation.
WTN	Working Telephone Number