J. PHILLIP CARVER General Attorney

BellSouth Telecommunications, Inc. 150 South Monroe Street Room 400 Tallahassee, Florida 32301 (404) 335-0710

August 2, 2001

Mrs. Blanca S. Bayó Division of the Commission Clerk and Administrative Services Florida Public Service Commission 2540 Shumard Oak Boulevard Tallahassee, FL 32399-0850

Re: Docket No. 991220-TP (Global NAPS Arbitration)

Dear Ms. Bayó:

Enclosed is an original and five copies of the Final Executed Agreement By and Between BellSouth Telecommunications, Inc. and Global NAPs, Inc., which we ask that you file in the captioned docket.

A copy of this letter is enclosed. Please mark it to indicate that the original was filed and return the copy to me. Copies have been served to the parties shown on the attached Certificate of Service.

Sincerely,

Phillip Carver (KA)

J. Phillip Carver

cc: All Parties of Record Nancy B. White Marshall M. Criser III R. Douglas Lackey

> DOCUMENTINI MARRIDATE 09433 AUG -2 a FPSC-COMPLISATION CLERK

CERTIFICATE OF SERVICE Docket No. 991220-TP

I HEREBY CERTIFY that a true and correct copy of the foregoing was served via

U.S. Mail this 2nd day of August, 2001 to the following:

Beth Keating Staff Counsel Florida Public Service Commission **Division of Legal Services** 2540 Shumard Oak Boulevard Tallahassee, FL 32399-0850 Tel. No. (850) 413-6199 Fax No. (850) 413-6250

Christopher W. Savage, Esq. Cole, Raywid & Braverman 1919 Pennsylvania Avenue, N.W. Suite 200 Washington, D. C. 20006 Tel. No. (202) 828-9811 Fax. No. (202) 452-0067

William J. Rooney, Jr., Esq. **General Counsel** Global NAPs South, Inc. Ten Merrymount Road Quincy, MA 02169 Tel. No. (617) 507-5111 Fax. No. (617) 507-5211

Jon C. Moyle, Jr. Moyle Flanigan Katz Kolins Raymond & Sheehan, P.A. **118 North Gadsden Street** Tallahassee, FL 32301 Tel. No. (850) 681-3828 Fax. No. (850) 681-8788

J. Phillip Carver J. Phillip Carver (KA)

By and Between

.

BellSouth Telecommunications, Inc.

And

Global Naps, Inc.

1 of 452

.

AGREEMENT BETWEEN BELLSOUTH TELECOMMUNICATIONS INC. AND GLOBAL NAPs, INC.

.

· _. ·

TABLE OF CONTENTS

General Terms and Conditions

Part A

- 1. Purpose
- 2. Term of the Agreement
- 3. Ordering Procedures
- 4. Parity
- 5. White Pages Listings
- 6. Bona Fide Request/New Business Request Process for Further Unbundling
- 7. Court Ordered Requests for Call Detail Records and Other Subscriber Information
- 8. Liability and Indemnification
- 9. Intellectual Property Rights and Indemnification
- 10. Treatment of Proprietary and Confidential Information
- 11. Assignments
- 12. Resolution of Disputes
- 13. Taxes
- 14. Force Majeure
- 15. Year 2000 Compliance
- 16. Modification of Agreement
- 17. Waivers
- 18. Governing Law
- 19. Arm's Length Negotiations
- 20. Notices
- 21. Rule of Construction
- 22. Headings of No Force or Effect
- 23. Multiple Counterparts
- 24. Implementation of Agreement
- 25. Filing of Agreement
- 26. Entire Agreement

Part B - Definitions

- Attachment 1 Resale
- Attachment 2 Network Elements and Other Services
- Attachment 3 Network Interconnection
- **Attachment 4 Physical Collocation**

Attachment 5 - Access to Numbers and Number Portability

Attachment_ 6 - Ordering and Provisioning

- Attachment 7 Billing and Billing Accuracy Certification
- Attachment 8 Rights-of-Way, Conduits and Pole Attachments
- Attachment 9 Performance Measurements
- Attachment 10- Agreement Implementation Template
- Attachment 11- BellSouth Disaster Recovery Plan

AGREEMENT

THIS AGREEMENT is made by and between BellSouth Telecommunications, Inc., ("BellSouth"), a Georgia corporation, and Global NAPS, Inc. ("GNAPS"), a Virginia corporation, and shall be deemed effective as of the date of last signature of both Parties ("Effective Date"). This Agreement may refer to either BellSouth or GNAPS or both as a "Party" or "Parties."

WITNESSETH

WHEREAS, BellSouth is a local exchange telecommunications company authorized to provide telecommunications services in the states of Alabama, Florida, Georgia, Kentucky, Louisiana, Mississippi, North Carolina, South Carolina and Tennessee; and

WHEREAS, GNAPS is or seeks to become an alternative local exchange telecommunications company ("CLEC") authorized to provide telecommunications services in the states of Alabama, Florida, Georgia, Kentucky, Louisiana, Mississippi, North Carolina, South Carolina, and Tennessee; and

WHEREAS, the Parties wish to resell BellSouth's telecommunications services and/or interconnect their facilities, purchase network elements and other services, and exchange traffic specifically for the purposes of fulfilling their obligations pursuant to sections 251 and 252 of the Telecommunications Act of 1996 ("the Act").

NOW THEREFORE, in consideration of the mutual agreements contained herein, BellSouth and GNAPS agree as follows:

1. Purpose

The Parties agree that the rates, terms and conditions contained within this Agreement, including all Attachments, comply and conform with each Parties' obligations under sections 251 and 252 of the Act. The resale, access and interconnection obligations contained herein enable GNAPS to provide competing telephone exchange service to residential and business subscribers within the territory of BellSouth. The Parties agree that GNAPS will not be considered to have offered telecommunications services to the public in any state within BellSouth's region until such time as it has ordered services for resale or interconnection facilities for the purposes of providing business and/or residential local exchange service to customers.

2. Term of the Agreement

- 2.1 The term of this Agreement shall be two years, beginning on the Effective Date and_shall apply to the state of Florida. If as of the expiration of this Agreement, a Subsequent Agreement (as defined in Section 2.2 below) has not been executed by the Parties, this Agreement shall continue on a month-to-month basis while a Subsequent Agreement is being negotiated. The Parties' rights and obligations with respect to this Agreement after expiration shall be as set forth in Section 2.4 below.
- 2.2 The Parties agree that by no later than one hundred and eighty (180) days prior to the expiration of this Agreement, they shall commence negotiations with regard to the terms, conditions and prices of resale and/or local interconnection to be effective beginning on the expiration date of this Agreement ("Subsequent Agreement").
- 2.3 If, within one hundred and thirty-five (135) days of commencing the negotiation referred to in Section 2.2 above, the Parties are unable to satisfactorily negotiate new resale and/or local interconnection terms, conditions and prices, either Party may petition the Commission to establish appropriate local interconnection and/or resale arrangements pursuant to 47 U.S.C. 252. The Parties agree that, in such event, they shall encourage the Commission to issue its order regarding the appropriate local interconnection and/or resale arrangements no later than the expiration date of this Agreement. The Parties further agree that in the event the Commission does not issue its order prior to the expiration date of this Agreement, or if the Parties continue beyond the expiration date of this Agreement to negotiate the local interconnection and/or resale arrangements without Commission intervention, the terms, conditions and prices ultimately ordered by the Commission, or negotiated by the Parties, will be effective retroactive to the day following the expiration date of this Agreement.
- 2.4 Notwithstanding the foregoing, in the event that as of the date of expiration of this Agreement and conversion of this Agreement to a month-to-month term, the Parties have not entered into a Subsequent Agreement and either no arbitration proceeding has been filed in accordance with Section 2.3 above, or the Parties have not mutually agreed (where permissible) to extend the arbitration window for petitioning the applicable Commission(s) for resolution of those terms upon which the Parties have not agreed, then either Party may terminate this Agreement upon sixty (60) days notice to the other Party. In the event that BellSouth terminates this Agreement as provided above, BellSouth shall continue to offer services to GNAPS pursuant to the terms, conditions and rates set forth in BellSouth's Statement of Generally Available Terms (SGAT) to the extent an SGAT has been approved by the applicable Commission(s). If any state Commission has not approved a BellSouth SGAT, then upon BellSouth's termination of this Agreement as provided herein, BellSouth will continue to provide services to GNAPS pursuant to BellSouth's then current standard interconnection agreement. In the

event that the SGAT or BellSouth's standard interconnection agreement becomes effective as between the Parties, the Parties may continue to negotiate a Subsequent Agreement, and the terms of such Subsequent Agreement shall be effective retroactive to the day following expiration of this Agreement.

3. Ordering Procedures

- 3.1 GNAPS shall provide BellSouth its Carrier Identification Code (CIC), Operating Company Number (OCN), Group Access Code (GAC) and Access Customer Name and Address (ACNA) code as applicable prior to placing its first order.
- 3.2 The Parties agree to adhere to the BellSouth Local Interconnection and Facility Based Ordering Guide and Resale Ordering Guide, as appropriate for the services ordered.
- 3.3 GNAPS shall pay charges for Operational Support Systems (OSS) as set forth in this Agreement in Attachment 1 and/or in Attachment 2, 3, 5 and 7 as applicable.

4. Parity

When GNAPS purchases, pursuant to Attachment 1 of this Agreement, telecommunications services from BellSouth for the purposes of resale to end users, BellSouth shall provide said services so that the services are equal in quality, subject to the same conditions, and provided within the same provisioning time intervals that BellSouth provides to its affiliates, subsidiaries and end users. To the extent technically feasible, the quality of a Network Element, as well as the quality of the access to such Network Element provided by BellSouth to GNAPS shall be at least equal in quality to that which BellSouth provides to itself. The quality of the interconnection between the networks of BellSouth and the network of GNAPS shall be at a level that is equal to that which BellSouth provides itself, a subsidiary, an Affiliate, or any other party. The interconnection facilities shall be designed to meet the same technical criteria and service standards that are used within BellSouth's network and shall extend to a consideration of service quality as perceived by end users and service quality as perceived by GNAPS.

5. White Pages Listings

BellSouth shall provide GNAPS and their customers access to white pages directory listings under the following terms:

5.1 <u>Listings</u>. GNAPS shall provide all new, changed and deleted listings on a timely basis and BellSouth or its agent will include GNAPS residential and business customer listings in the appropriate White Pages (residential and business) or alphabetical directories. Directory listings will make no distinction between GNAPS and BellSouth subscribers.

- 5.2 <u>Rates</u>. BellSouth and GNAPS will provide to each other subscriber primary listing information in the White Pages for a non-recurring charge.
- 5.3 Procedures for Submitting GNAPS Subscriber Information are found in BellSouth's Ordering Guide for manually processed listings and in the Local Exchange Ordering Guide for mechanically submitted listings.
- 5.3.1 Notwithstanding any provision(s) to the contrary, GNAPS agrees to provide to BellSouth, and BellSouth agrees to accept, GNAPS's Subscriber Listing Information (SLI) relating to GNAPS's customers in the geographic area(s) covered by this Interconnection Agreement. GNAPS authorizes BellSouth to release all such GNAPS SLI provided to BellSouth by GNAPS to qualifying third parties via either license agreement or BellSouth's Directory Publishers Database Service (DPDS), General Subscriber Services Tariff, Section A38.2, as the same may be amended from time to time. Such CLEC SLI shall be intermingled with BellSouth's own customer listings of any other CLEC that has authorized a similar release of SLI. Where necessary, BellSouth will use good faith efforts to obtain state commission approval of any necessary modifications to Section A38.2 of its tariff to provide for release of third party directory listings, including modifications regarding listings to be released pursuant to such tariff and BellSouth's liability therunder. BellSouth's obligation pursuant to this Section shall not arise in any particular state until the commission of such state has approved modifications to such tariff.
- 5.3.2 No compensation shall be paid to GNAPS for BellSouth's receipt of GNAPS SLI, or for the subsequent release to third parties of such SLI. In addition, to the extent BellSouth incurs costs to modify its systems to enable the release of GNAPS SLI, or costs on an ongoing basis to administer the release of GNAPS SLI, GNAPS shall pay to BellSouth its proportionate share of the reasonable costs associated therewith.
- 5.3.3 BellSouth shall not be liable for the content or accuracy of any SLI provided by GNAPS under this Agreement. GNAPS shall indemnify, hold harmless and defend BellSouth from and against any damages, losses, liabilities, demands claims, suits, judgments, costs and expenses (including but not limited to reasonable attorneys' fees and expenses) arising from BellSouth's tariff obligations or otherwise and resulting from or arising out of any third party's claim of inaccurate GNAPS listings or use of the SLI provided pursuant to this Agreement. BellSouth shall forward to GNAPS any complaints received by BellSouth relating to the accuracy or quality of GNAPS listings.
- 5.3.4 Listings and subsequent updates will be released consistent with BellSouth system changes and/or update scheduling requirements.

- 5.4 <u>Unlisted/Non-Published Subscribers</u>. GNAPS will be required to provide to BellSouth the names, addresses and telephone numbers of all GNAPS customers that wish to be omitted from directories.
- 5.5 Inclusion of GNAPS Customers in Directory Assistance Database. BellSouth will include and maintain GNAPS subscriber listings in BellSouth's Directory Assistance databases at no recurring charge and GNAPS shall provide such Directory Assistance listings at no recurring charge. BellSouth and GNAPS will formulate appropriate procedures regarding lead-time, timeliness, format and content of listing information.
- 5.6 <u>Listing Information Confidentiality</u>. BellSouth will accord GNAPS's directory listing information the same level of confidentiality that BellSouth accords its own directory listing information, and BellSouth shall limit access to GNAPS's customer proprietary confidential directory information to those BellSouth employees who are involved in the preparation of listings.
- 5.7 <u>Optional Listings</u>. Additional listings and optional listings will be offered by BellSouth at tariffed rates as set forth in the General Subscriber Services Tariff.
- 5.8 <u>Delivery</u>. BellSouth or its agent shall deliver White Pages directories to GNAPS subscribers at no charge or as specified in a separate BAPCO agreement.

6. Bona Fide Request/New Business Request Process for Further Unbundling

If GNAPS is a facilities based provider or a facilities based and resale provider, this section shall apply. BellSouth shall, upon request of GNAPS, provide to GNAPS access to its network elements at any technically feasible point for the provision of GNAPS's telecommunications service where such access is necessary and failure to provide access would impair the ability of GNAPS to provide services that it seeks to offer. Any request by GNAPS for access to a network element, interconnection option, or for the provisioning of any service or product that is not already available shall be treated as a Bona Fide Request/New Business Request, and shall be submitted to BellSouth pursuant to the Bona Fide Request/New Business Request process set forth following.

6.1 A Bona Fide Request/New Business Request shall be submitted in writing to GNAPS's Account Manager by GNAPS and shall specifically identify the requested service date, technical requirements, space requirements and/or such specifications that clearly define the request such that BellSouth has sufficient information to analyze and prepare a response. Such a request also shall include GNAPS's designation of the request as being (i) pursuant to the Telecommunications Act of 1996 or (ii) pursuant to the needs of the business.

7. Court Ordered Requests for Call Detail Records and Other Subscriber Information

- 7.1 To the extent technically feasible, BellSouth maintains call detail records for GNAPS end users for limited time periods and can respond to subpoenas and court ordered requests for this information. BellSouth shall maintain such information for GNAPS end users for the same length of time it maintains such information for its own end users.
- 7.2 GNAPS agrees that BellSouth will respond to subpoenas and court ordered requests delivered directly to BellSouth for the purpose of providing call detail records when the targeted telephone numbers belong to GNAPS end users. Billing for such requests will be generated by BellSouth and directed to the law enforcement agency initiating the request.
- 7.3 Where BellSouth is providing to GNAPS telecommunications services for resale or providing to GNAPS the local switching function, then GNAPS agrees that in those cases where GNAPS receives subpoenas or court ordered requests regarding targeted telephone numbers belonging to GNAPS end users, if GNAPS does not have the requested information, GNAPS will advise the law enforcement agency initiating the request to redirect the subpoena or court ordered request to BellSouth. Where the request has been forwarded to BellSouth, billing for call detail information will be generated by BellSouth and directed to the law enforcement agency initiating the request.
- 7.4 In all other instances, GNAPS will provide GNAPS end user and/or other customer information that is available to GNAPS in response to subpoenas and court orders for their own customer records. When BellSouth receives subpoenas or court ordered requests regarding targeted telephone numbers belonging to GNAPS end users, BellSouth will advise the law enforcement agency initiating the request to redirect the subpoena or court ordered request to GNAPS.

8. Liability and Indemnification

- 8.1 <u>BellSouth Liability</u>. BellSouth shall take financial responsibility for its own actions in causing, or its lack of action in preventing, unbillable or uncollectible GNAPS revenues.
- 8.2 <u>GNAPS Liability</u>. In the event that GNAPS consists of two (2) or more separate entities as set forth in the preamble to this Agreement, all such entities shall be jointly and severally liable for the obligations of GNAPS under this Agreement.
- 8.3 <u>Liability for Acts or Omissions of Third Parties</u>. Neither BellSouth nor GNAPS shall be liable for any act or omission of another telecommunications company providing a portion of the services provided under this Agreement.

8.4 Limitation of Liability.

- 8.4.1 Each Party's liability to the other for any loss, cost, claim, injury or liability or expense, including reasonable attorney's fees relating to or arising out of any negligent act or omission in its performance of this Agreement whether in contract or in tort, shall be limited to a credit for the actual cost of the services or functions not performed or improperly performed.
- 8.4.2 Limitations in Tariffs. A Party may, in its sole discretion, provide in its tariffs and contracts with its Customer and third parties that relate to any service, product or function provided or contemplated under this Agreement, that to the maximum extent permitted by Applicable Law, such Party shall not be liable to Customer or third Party for (i) any Loss relating to or arising out of this Agreement, whether in contract, tort or otherwise, that exceeds the amount such Party would have charged that applicable person for the service, product or function that gave rise to such Loss and (ii) Consequential Damages. To the extent that a Party elects not to place in its tariffs or contracts such limitations of liability, and the other Party incurs a Loss as a result thereof, such Party shall indemnify and reimburse the other Party for that portion of the Loss that would have been limited had the first Party included in its tariffs and contracts the limitations of liability that such other Party included in its own tariffs at the time of such Loss.
- 8.4.3 Neither BellSouth nor GNAPS shall be liable for damages to the other's terminal location, POI or other company's customers' premises resulting from the furnishing of a service, including, but not limited to, the installation and removal of equipment or associated wiring, except to the extent caused by a company's negligence or willful misconduct or by a company's failure to properly ground a local loop after disconnection.
- 8.4.4 Under no circumstance shall a Party be responsible or liable for indirect, incidental, or consequential damages, including, but not limited to, economic loss or lost business or profits, damages arising from the use or performance of equipment or software, or the loss of use of software or equipment, or accessories attached thereto, delay, error, or loss of data. In connection with this limitation of liability, each Party recognizes that the other Party may, from time to time, provide advice, make recommendations, or supply other analyses related to the Services, or facilities described in this Agreement, and, while each Party shall use diligent efforts in this regard, the Parties acknowledge and agree that this limitation of liability shall apply to provision of such advice, recommendations, and analyses.
- 8.5 Indemnification for Certain Claims. The Party providing services hereunder, its affiliates and its parent company, shall be indemnified, defended and held harmless by the Party receiving services hereunder against any claim, loss or damage arising from the receiving company's use of the services provided under this Agreement pertaining to (1) claims for libel, slander or invasion of privacy arising from the content of the receiving company's own communications, or (2) any claim, loss or

damage claimed by the customer of the Party receiving services arising from such company's use or reliance on the providing company's services, actions, duties, or obligations arising out of this Agreement.

8.6 <u>Disclaimer</u>. EXCEPT AS SPECIFICALLY PROVIDED TO THE CONTRARY IN THIS AGREEMENT, NEITHER PARTY MAKES ANY REPRESENTATIONS OR WARRANTIES TO THE OTHER PARTY CONCERNING THE SPECIFIC QUALITY OF ANY SERVICES, OR FACILITIES PROVIDED UNDER THIS AGREEMENT. THE PARTIES DISCLAIM, WITHOUT LIMITATION, ANY WARRANTY OR GUARANTEE OF MERCHANTABILITY OR FITNESS FOR A PARTICULAR PURPOSE, ARISING FROM COURSE OF PERFORMANCE, COURSE OF DEALING, OR FROM USAGES OF TRADE.

9. Intellectual Property Rights and Indemnification

- 9.1 <u>No License</u>. No patent, copyright, trademark or other proprietary right is licensed, granted or otherwise transferred by this Agreement. GNAPS is strictly prohibited from any use, including but not limited to in sales, in marketing or advertising of telecommunications services, of any BellSouth name, service mark or trademark.
- 9.2 Ownership of Intellectual Property. Any intellectual property which originates from or is developed by a Party shall remain in the exclusive ownership of that Party. Except for a limited license to use patents or copyrights to the extent necessary for the Parties to use any facilities or equipment (including software) or to receive any service solely as provided under this Agreement, no license in patent, copyright, trademark or trade secret, or other proprietary or intellectual property right now or hereafter owned, controlled or licensable by a Party, is granted to the other Party or shall be implied or arise by estoppel. It is the responsibility of each Party to ensure at no additional cost to the other Party that it has obtained any necessary licenses in relation to intellectual property of third Parties used in its network that may be required to enable the other Party to use any facilities or equipment (including software), to receive any service, or to perform its respective obligations under this Agreement.
- 9.3 <u>Indemnification</u>. The Party providing a service pursuant to this Agreement will defend the Party receiving such service or data provided as a result of such service against claims of infringement arising solely from the use by the receiving Party of such service and will indemnify the receiving Party for any damages awarded based solely on such claims in accordance with Section 8 of this Agreement.
- 9.4 <u>Claim of Infringement</u>. In the event that use of any facilities or equipment (including software), becomes, or in reasonable judgment of the Party who owns the affected network is likely to become, the subject of a claim, action, suit, or proceeding based on intellectual property infringement, then said Party shall

promptly and at its sole expense, but subject to the limitations of liability set forth below:

- 9.4.1 modify or replace the applicable facilities or equipment (including software) while maintaining form and function, or
- 9.4.2 obtain a license sufficient to allow such use to continue.
- 9.4.3 In the event 9.4.1 or 9.4.2 are commercially unreasonable, then said Party may, terminate, upon reasonable notice, this contract with respect to use of, or services provided through use of, the affected facilities or equipment (including software), but solely to the extent required to avoid the infringement claim.
- 9.5 <u>Exception to Obligations</u>. Neither Party's obligations under this Section shall apply to the extent the infringement is caused by: (i) modification of the facilities or equipment (including software) by the indemnitee; (ii) use by the indemnitee of the facilities or equipment (including software) in combination with equipment or facilities (including software) not provided or authorized by the indemnitor provided the facilities or equipment (including software) would not be infringing if used alone; (iii) conformance to specifications of the indemnitee which would necessarily result in infringement; or (iv) continued use by the indemnitee of the affected facilities or equipment (including software) after being placed on notice to discontinue use as set forth herein.
- 9.6 <u>Exclusive Remedy</u>. The foregoing shall constitute the Parties' sole and exclusive remedies and obligations with respect to a third party claim of intellectual property infringement arising out of the conduct of business under this Agreement.

10. Proprietary and Confidential Information

10.1 <u>Proprietary and Confidential Information</u>: Defined. It may be necessary for BellSouth and GNAPS, each as the "Discloser," to provide to the other party, as "Recipient," certain proprietary and confidential information(including trade secret information) including but not limited to technical, financial, marketing, staffing and business plans and information, strategic information, proposals, request for proposals, specifications, drawings, prices, costs, procedures, processes, business systems, software programs, techniques, customer account data, call detail records and like information (collectively the Discloser's"Information"). All Information shall be provided to Recipient in written or other tangible or electronic form, clearly marked with a confidential and, proprietary notice . Information orally or visually provided to Recipient must be designated by Discloser as confidential and proprietary at the time of such disclosure and must be reduced to writing marked with a confidential and proprietary notice and provided to Recipient within thirty (30) calendar days after such oral or visual disclosure.

- Use and Protection of Information. Recipient shall use the Information solely for 10.2 the purpose(s) of performing this Agreement, and Recipient shall protect Information from any use, distribution or disclosure except as permitted hereunder. Recipient will use the same standard of care to protect Information as Recipient uses to protect its own similar confidential and proprietary information, but not less than a reasonable standard of care. Recipient may disclose Information solely to the Authorized Representatives of the Recipient who (a) have a substantive need to know such Information in connection with performance of the Agreement; (b) have been advised of the confidential and proprietary nature of the Information; and (c) have personally agreed in writing to protect from unauthorized disclosure all confidential and proprietary information, of whatever source, to which they have access in the course of their employment. "Authorized Representatives" are the officers, directors and employees of Recipient and its Affiliates, as well as Recipient's and its Affiliates' consultants, contractors, counsel and agents. " Affiliates" means any company that is owned in whole or in part, now or in the future, directly or indirectly through a subsidiary, by a party hereto.
- 10.3 <u>Ownership, Copying & Return of Information.</u> Information remains at all times the property of Discloser. Recipient may make tangible or electronic copies, notes, summaries or extracts of Information only as necessary for use as authorized herein. All such tangible or electronic copies, notes, summaries or extracts must be marked with the same confidential and proprietary notice as appears on the original. Upon Discloser's request, all or any requested portion of the Information (including, but not limited to, tangible and electronic copies, notes, summaries or extracts of any information) will be promptly returned to Discloser or destroyed, and Recipient will provide Discloser with written certification stating that such Information has been returned or destroyed.
- 10.4 Exceptions. Discloser's Information does not include: (a) any information publicly disclosed by Discloser; (b) any information Discloser in writing authorizes Recipient to disclose without restriction; (c) any information already lawfully known to Recipient at the time it is disclosed by the Discloser, without an obligation to keep confidential; or (d) any information Recipient lawfully obtains from any source other than Discloser, provided that such source lawfully disclosed and/or independently developed such information. If Recipient is required to provide Information to any court or government agency pursuant to written court order, subpoena, regulation or process of law, Recipient must first provided Discloser with prompt written notice of such requirement and cooperate with Discloser to appropriately protect against or limit the scope of such disclosure. To the fullest extent permitted by law, Recipient will continue to protect as confidential and proprietary all Information disclosed in response to a written court order, subpoena, regulation or process of law.
- 10.5 Equitable Relief. Recipient acknowledges and agrees that any breach or threatened breach of this Agreement is likely to cause Discloser irreparable harm for which money damages may not be an appropriate or sufficient remedy. Recipient therefore agrees that Discloser or its Affiliates, as the case may be, are

entitled to receive injunctive or other equitable relief to remedy or prevent any breach or threatened breach of this Agreement. Such remedy is not the exclusive remedy for any breach or threatened breach of this Agreement, but is in addition to all other rights and remedies available at law or in equity.

10.6 <u>Survival of Confidentiality Obligations.</u> The parties' rights and obligations under this Section 10 shall survive and continue in effect until two (2) years after the expiration or termination date of this Agreement with regard to all Information exchanged during the term of this Agreement. Thereafter, the parties' rights and obligations hereunder survive and continue in effect with respect to any Information that is a trade secret under applicable law.

11. Assignments

Any assignment by either Party to any non-affiliated entity of any right, obligation or duty, or of any other interest hereunder, in whole or in part, without the prior written consent of the other Party shall be void. A Party may assign this Agreement or any right, obligation, duty or other interest hereunder to an Affiliate company of the Party without the consent of the other Party. All obligations and duties of any Party under this Agreement shall be binding on all successors in interest and assigns of such Party. No assignment or delegation hereof shall relieve the assignor of its obligations under this Agreement in the event that the assignee fails to perform such obligations.

12. Resolution of Disputes

Except as otherwise stated in this Agreement, the Parties agree that if any dispute arises as to the interpretation of any provision of this Agreement or as to the proper implementation of this Agreement, either Party may petition the Commission for a resolution of the dispute. However, each Party reserves any rights it may have to seek judicial review of any ruling made by the Commission concerning this Agreement.

13. Taxes

13.1 <u>Definition</u>. For purposes of this Section, the terms "taxes" and "fees" shall include but not limited to federal, state or local sales, use, excise, gross receipts or other taxes or tax-like fees of whatever nature and however designated (including tariff surcharges and any fees, charges or other payments, contractual or otherwise, for the use of public streets or rights of way, whether designated as franchise fees or otherwise) imposed, or sought to be imposed, on or with respect to the services furnished hereunder or measured by the charges or payments therefore, excluding any taxes levied on income.

- 13.2 Taxes and Fees Imposed Directly On Either Providing Party or Purchasing Party.
- 13.2.1 Taxes and fees imposed on the providing Party, which are not permitted or required to be passed on by the providing Party to its customer, shall be borne and paid by the providing Party.
- 13.2.2 Taxes and fees imposed on the purchasing Party, which are not required to be collected and/or remitted by the providing Party, shall be borne and paid by the purchasing Party.
- 13.3
 Taxes and Fees Imposed on Purchasing Party But Collected And Remitted By Providing Party.
- 13.3.1 Taxes and fees imposed on the purchasing Party shall be borne by the purchasing Party, even if the obligation to collect and/or remit such taxes or fees is placed on the providing Party.
- 13.3.2 To the extent permitted by applicable law, any such taxes and/or fees shall be shown as separate items on applicable billing documents between the Parties. Notwithstanding the foregoing, the purchasing Party shall remain liable for any such taxes and fees regardless of whether they are actually billed by the providing Party at the time that the respective service is billed.
- 13.3.3 If the purchasing Party determines that in its opinion any such taxes or fees are not payable, the providing Party shall not bill such taxes or fees to the purchasing Party if the purchasing Party provides written certification, reasonably satisfactory to the providing Party, stating that it is exempt or otherwise not subject to the tax or fee, setting forth the basis therefor, and satisfying any other requirements under applicable law. If any authority seeks to collect any such tax or fee that the purchasing Party has determined and certified not to be payable, or any such tax or fee that was not billed by the providing Party, the purchasing Party may contest the same in good faith, at its own expense. In any such contest, the purchasing Party shall promptly furnish the providing Party with copies of all filings in any proceeding, protest, or legal challenge, all rulings issued in connection therewith, and all correspondence between the purchasing Party and the taxing authority.
- 13.3.4 In the event that all or any portion of an amount sought to be collected must be paid in order to contest the imposition of any such tax or fee, or to avoid the existence of a lien on the assets of the providing Party during the pendency of such contest, the purchasing Party shall be responsible for such payment and shall be entitled to the benefit of any refund or recovery.
- 13.3.5 If it is ultimately determined that any additional amount of such a tax or fee is due to the imposing authority, the purchasing Party shall pay such additional amount, including any interest and penalties thereon.

- 13.3.6 Notwithstanding any provision to the contrary, the purchasing Party shall protect, indemnify and hold harmless (and defend at the purchasing Party's expense) the providing Party from and against any such tax or fee, interest or penalties thereon, or other charges or payable expenses (including reasonable attorney fees) with respect thereto, which are incurred by the providing Party in connection with any claim for or contest of any such tax or fee.
- 13.3.7 Each Party shall notify the other Party in writing of any assessment, proposed assessment or other claim for any additional amount of such a tax or fee by a taxing authority; such notice to be provided, if possible, at least ten (10) days prior to the date by which a response, protest or other appeal must be filed, but in no event later than thirty (30) days after receipt of such assessment, proposed assessment or claim.
- 13.4 Taxes and Fees Imposed on Providing Party But Passed On To Purchasing Party.
- 13.4.1 Taxes and fees imposed on the providing Party, which are permitted or required to be passed on by the providing Party to its customer, shall be borne by the purchasing Party.
- 13.4.2 To the extent permitted by applicable law, any such taxes and/or fees shall be shown as separate items on applicable billing documents between the Parties. Notwithstanding the foregoing, the purchasing Party shall remain liable for any such taxes and fees regardless of whether they are actually billed by the providing Party at the time that the respective service is billed.
- 13.4.3 If the purchasing Party disagrees with the providing Party's determination as to the application or basis for any such tax or fee, the Parties shall consult with respect to the imposition and billing of such tax or fee. Notwithstanding the foregoing, the providing Party shall retain ultimate responsibility for determining whether and to what extent any such taxes or fees are applicable, and the purchasing Party shall abide by such determination and pay such taxes or fees to the providing Party. The providing Party shall further retain ultimate responsibility for determining whether and how to contest the imposition of such taxes and fees; provided, however, that any such contest undertaken at the request of the purchasing Party shall be at the purchasing Party's expense.
- 13.4.4 In the event that all or any portion of an amount sought to be collected must be paid in order to contest the imposition of any such tax or fee, or to avoid the existence of a lien on the assets of the providing Party during the pendency of such contest, the purchasing Party shall be responsible for such payment and shall be entitled to the benefit of any refund or recovery.
- 13.4.5 If it is ultimately determined that any additional amount of such a tax or fee is due to the imposing authority, the purchasing Party shall pay such additional amount, including any interest and penalties thereon.

- 13.4.6 Notwithstanding any provision to the contrary, the purchasing Party shall protect indemnify and hold harmless (and defend at the purchasing Party's expense) the providing Party from and against any such tax or fee, interest or penalties thereon, or other reasonable charges or payable expenses (including reasonable attorney fees) with respect thereto, which are incurred by the providing Party in connection with any claim for or contest of any such tax or fee.
- 13.4.7 Each Party shall notify the other Party in writing of any assessment, proposed assessment or other claim for any additional amount of such a tax or fee by a taxing authority; such notice to be provided, if possible, at least ten (10) days prior to the date by which a response, protest or other appeal must be filed, but in no event later than thirty (30) days after receipt of such assessment, proposed assessment or claim.
- 13.5 <u>Mutual Cooperation</u>. In any contest of a tax or fee by one Party, the other Party shall cooperate fully by providing records, testimony and such additional information or assistance as may reasonably be necessary to pursue the contest. Further, the other Party shall be reimbursed for any reasonable and necessary outof-pocket copying and travel expenses incurred in assisting in such contest.

14. Force Majeure

In the event performance of this Agreement, or any obligation hereunder, is either directly or indirectly prevented, restricted, or interfered with by reason of fire, flood, earthquake or like acts of God, wars, revolution, civil commotion, explosion, acts of public enemy, embargo, acts of the government in its sovereign capacity, labor difficulties, including without limitation, strikes, slowdowns, picketing, or boycotts, unavailability of equipment from vendor, changes requested by Customer, or any other circumstances beyond the reasonable control and without the fault or negligence of the Party affected, the Party affected, upon giving prompt notice to the other Party, shall be excused from such performance on a day-to-day basis to the extent of such prevention, restriction, or interference (and the other Party shall likewise be excused from performance of its obligations on a day-to-day basis until the delay, restriction or interference has ceased); provided however, that the Party so affected shall use diligent efforts to avoid or remove such causes of non-performance and both Parties shall proceed whenever such causes are removed or cease.

15. Year 2000 Compliance

Each Party warrants that it has implemented a program the goal of which is to ensure that all software, hardware and related materials (collectively called "Systems") delivered, connected with BellSouth or supplied in the furtherance of the terms and conditions specified in this Agreement: (i) will record, store, process and display calendar dates falling on or after January 1, 2000, in the same manner, and with the same functionality as such software records, stores, processes and calendar dates falling on or before December 31, 1999; and (ii) shall include without limitation date data century recognition, calculations that accommodate same century and multicentury formulas and date values, and date data interface values that reflect the century.

16. Modification of Agreement

- 16.1 BellSouth shall make available, pursuant to 47 USC § 252 and the FCC rules and regulations regarding such availability, to GNAPS any interconnection, service, or network element provided under any other agreement filed and approved pursuant to 47 USC § 252. The Parties shall adopt all rates, terms and conditions concerning such other interconnection, service or network element and any other rates, terms and conditions that are interrelated or were negotiated in exchange for or in conjunction with the interconnection, service or network element being adopted. The adopted interconnection, service, or network element and agreement shall apply to the same states as such other agreement and for the identical term of such other agreement.
- 16.2 If GNAPS changes its name or makes changes to its company structure or identity due to a merger, acquisition, transfer or any other reason, it is the responsibility of GNAPS to notify BellSouth of said change and request that an amendment to this Agreement, if necessary, be executed to reflect said change.
- 16.3 No modification, amendment, supplement to, or waiver of the Agreement or any of its provisions shall be effective and binding upon the Parties unless it is made in writing and duly signed by the Parties.
- 16.4 Execution of this Agreement by either Party does not confirm or infer that the executing Party agrees with any decision(s) issued pursuant to the Telecommunications Act of 1996 and the consequences of those decisions on specific language in this Agreement. Neither Party waives its rights to appeal or otherwise challenge any such decision(s) and each Party reserves all of its rights to pursue any and all legal and/or equitable remedies, including appeals of any such decision(s).
- 16.5 In the event that any effective legislative, regulatory, judicial or other legal action materially affects any material terms of this Agreement, or the ability of GNAPS or BellSouth to perform any material terms of this Agreement, GNAPS or BellSouth may, on thirty (30) days' written notice require that such terms be renegotiated, and the Parties shall renegotiate in good faith such mutually acceptable new terms as may be required. In the event that such new terms are not renegotiated within ninety (90) days after such notice, the Dispute shall be referred to the Dispute Resolution procedure set forth in Section 12.
- 16.6 If any provision of this Agreement, or the application of such provision to either Party or circumstance, shall be held invalid, the remainder of the Agreement, or the application of any such provision to the Parties or circumstances other than those to

which it is held invalid, shall not be effective thereby, provided that the Parties shall attempt to reformulate such invalid provision to give effect to such portions thereof as may be valid without defeating the intent of such provision.

17. Waivers

A failure or delay of either Party to enforce any of the provisions hereof, to exercise any option which is herein provided, or to require performance of any of the provisions hereof shall in no way be construed to be a waiver of such provisions or options, and each Party, notwithstanding such failure, shall have the right thereafter to insist upon the specific performance of any and all of the provisions of this Agreement.

18. Governing Law

This Agreement shall be governed by, and construed and enforced in accordance with, the laws of the State of Georgia, without regard to its conflict of laws principles.

19. Arm's Length Negotiations

This Agreement was executed after arm's length negotiations between the undersigned Parties and reflects the conclusion of the undersigned that this Agreement is in the best interests of all Parties.

20. Notices

20.1 Every notice, consent, approval, or other communications required or contemplated by this Agreement shall be in writing and shall be delivered in person or given by postage prepaid mail, address to:

BellSouth Telecommunications, Inc.

CLEC Account Team 9th Floor 600 North 19th Street Birmingham, Alabama 35203

and

General Attorney - COU Suite 4300 675 W. Peachtree St. Atlanta, GA 30375

Global Naps South, Inc.

William Rooney, Jr. 10 Merrymount Road Quincy, Massachusetts 02169

or at such other address as the intended recipient previously shall have designated by written notice to the other Party.

- 20.2 Where specifically required, notices shall be by certified or registered mail. Unless otherwise provided in this Agreement, notice by mail shall be effective on the date it is officially recorded as delivered by return receipt or equivalent, and in the absence of such record of delivery, it shall be presumed to have been delivered the fifth day, or next business day after the fifth day, after it was deposited in the mails.
- 20.3 BellSouth shall provide GNAPS notice via Internet posting of price changes and of changes to the terms and conditions of services available for resale.

21. Rule of Construction

No rule of construction requiring interpretation against the drafting Party hereof shall apply in the interpretation of this Agreement.

22. Headings of No Force or Effect

The headings of Articles and Sections of this Agreement are for convenience of reference only, and shall in no way define, modify or restrict the meaning or interpretation of the terms or provisions of this Agreement.

23. Multiple Counterparts

This Agreement may be executed multiple counterparts, each of which shall be deemed an original, but all of which shall together constitute but one and the same document.

24. Implementation of Agreement

If GNAPS is a facilities based provider or a facilities based and resale provider, this section shall apply. Within 60 days of the execution of this Agreement, the Parties will adopt a schedule for the implementation of the Agreement. The schedule shall state with specificity time frames for submission of including but not limited to, network design, interconnection points, collocation arrangement requests, presales testing and full operational time frames for the business and residential markets. An implementation template to be used for the implementation schedule is contained in Attachment 10 of this Agreement.

25. Filing of Agreement

Upon execution of this Agreement it shall be filed with the appropriate state regulatory agency pursuant to the requirements of Section 252 of the Act. If the regulatory agency imposes any filing or public interest notice fees regarding the filing or approval of the Agreement, GNAPS shall be responsible for publishing the required notice and the publication and/or notice costs shall be borne by GNAPS.

26. Entire Agreement

This Agreement and its Attachments, incorporated herein by this reference, sets forth the entire understanding and supersedes prior Agreements between the Parties relating to the subject matter contained herein and merges all prior discussions between them, and neither Party shall be bound by any definition, condition, provision, representation, warranty, covenant or promise other than as expressly stated in this Agreement or as is contemporaneously or subsequently set forth in writing and executed by a duly authorized officer or representative of the Party to be bound thereby.

This Agreement may include attachments with provisions for the following services:

Network Elements and Other Services Local Interconnection Resale Collocation

The following services are included as options for purchase by GNAPS. GNAPS shall elect said services by written request to its Account Manager if applicable.

Optional Daily Usage File (ODUF) Enhanced Optional Daily Usage File (EODUF) Access Daily Usage File (ADUF) Line Information Database (LIDB) Storage Centralized Message Distribution Service (CMDS) Calling Name (CNAM)

. <u>1-</u>7: ----

۰

General Terms and Conditions - Part A Page 19

IN WITNESS WHEREOF, the Parties have executed this Agreement the day and year above first written.

BellSouth Telecommunications, Inc.

•

Sk Jaliandun Signature Gregory R Fillensbee Name

<u>Sr. Director - Interconnection Services</u> Title

8/2/01 Date

.

.

.

Global NAPs, Inc Signature John U. Part Name

<u>August</u> 2, 2001

Venion 1Q00:3/6/00

22 of 452

.

Definitions

Affiliate is defined as a person that (directly or indirectly) owns or controls, is owned or controlled by, or is under common ownership or control with, another person. For purposes of this paragraph, the term "own" means to own an equity interest (or equivalent thereof) of more than 10 percent.

Centralized Message Distribution System is the Telcordia (formerly BellCore) administered national system, based in Kansas City, Missouri, used to exchange Exchange Message Interface (EMI) formatted data among host companies.

Commission is defined as the appropriate regulatory agency in each of BellSouth's nine state region, Alabama, Florida, Georgia, Kentucky, Louisiana, Mississippi, North Carolina, South Carolina, and Tennessee.

Daily Usage File is the compilation of messages or copies of messages in standard Exchange Message Interface (EMI) format exchanged from BellSouth to a CLEC.

Exchange Message Interface is the nationally administered standard format for the exchange of data among the Exchange Carriers within the telecommunications industry.

Information Service means the offering of a capability for generating, acquiring, storing, transforming, processing, retrieving, utilizing, or making available information via telecommunications, and includes electronic publishing, but does not include any use of any such capability for the management, control, or operation of a telecommunications system or the management of a telecommunications service.

Intercompany Settlements (ICS) is the revenue associated with charges billed by a company other than the company in whose service area such charges were incurred. ICS on a national level includes third number and credit card calls and is administered by Telcordia (formerly BellCore)'s Calling Card and Third Number Settlement System (CATS). Included is traffic that originates in one Regional Bell Operating Company's (RBOC) territory and bills in another RBOC's territory.

Intermediary function is defined as the delivery of traffic from GNAPS; a CLEC other than GNAPS or another telecommunications carrier through the network of BellSouth or GNAPS to an end user of GNAPS; a CLEC other than GNAPS or another telecommunications carrier.

Local Interconnection is defined as 1) the delivery of local traffic to be terminated on each Party's local network so that end users of either Party have the ability to reach end users of the other Party without the use of any access code or substantial delay in the processing of the call; 2) the LEC network features, functions, and capabilities set forth in this Agreement; and 3) Service Provider Number Portability sometimes referred to as temporary telephone number portability to be implemented pursuant to the terms of this Agreement.

Local Traffic is defined as any telephone call that originates in one exchange and terminates in either the same exchange, or other local calling area associated with the originating exchange as defined and specified in Section A3 of BellSouth's General Subscriber Service Tariff. As clarification of this definition and for reciprocal transport and termination compensation, Local Traffic does not include traffic that originates from or is directed to or through an enhanced service provider or information service provider. As further clarification, Local Traffic does not include calls that do not transmit information of the user's choosing. In any event, neither Party will pay reciprocal compensation to the other if the "traffic" to which such reciprocal compensation would otherwise apply was generated, in whole or in part, for the purpose of creating an obligation on the part of the originating carrier to pay reciprocal compensation for such traffic.

Message Distribution is routing determination and subsequent delivery of message data from one company to another. Also included is the interface function with CMDS, where appropriate.

Multiple Exchange Carrier Access Billing ("MECAB") means the document prepared by the Billing Committee of the Ordering and Billing Forum ("OBF:), which functions under the auspices of the Carrier Liaison Committee of the Alliance for Telecommunications Industry Solutions ("ATIS") and by Telcordia (formerly BellCore) as Special Report SR-BDS-000983, Containing the recommended guidelines for the billing of Exchange Service access provided by two or more LECs and/or CLECs or by one LEC in two or more states within a single LATA.

Network Element is defined to mean a facility or equipment used in the provision of a telecommunications service. Such term may include, but is not limited to, features, functions, and capabilities that are provided by means of such facility or equipment, including but not limited to, subscriber numbers, databases, signaling systems, and information sufficient for billing and collection or used in the transmission, routing, or other provision of a telecommunications service. BellSouth offers access to the Network Elements, unbundled loops; network interface device; sub-loop elements; local switching; transport; tandem switching; operator systems; signaling; access to call-related databases; dark fiber as set forth in Attachment 2 of this Agreement.

Non-Intercompany Settlement System (NICS) is the Telcordia (formerly BellCore) system that calculates non-intercompany settlements amounts due from one company to another within the same RBOC region. It includes credit card, third number and collect messages.

Percent of Interstate Usage (PIU) is defined as a factor to be applied to terminating access services minutes of use to obtain those minutes that should be rated as interstate access services minutes of use. The numerator includes all interstate "non-intermediary" minutes of use, including interstate minutes of use that are forwarded due to service provider number portability less any interstate minutes of use for Terminating Party Pays services, such as 800 Services. The denominator includes all "non-intermediary", local, interstate, intrastate, toll and access minutes of use adjusted for service provider number portability less all minutes attributable to terminating Party pays services.

Percent Local Usage (PLU) is defined as a factor to be applied to intrastate terminating minutes of use. The numerator shall include all "non-intermediary" local minutes of use adjusted for those

minutes of use that only apply local due to Service Provider Number Portability. The denominator is the total intrastate minutes of use including local, intrastate toll, and access, adjusted for Service Provider Number Portability less intrastate terminating Party pays minutes of use.

Revenue Accounting Office (RAO) Status Company is a local exchange company/alternate local exchange company that has been assigned a unique RAO code. Message data exchanged among RAO status companies is grouped (i.e. packed) according to From/To/Bill RAO combinations.

Service Control Points ("SCPs") are defined as databases that store information and have the ability to manipulate data required to offer particular services.

Signal Transfer Points ("STPs") are signaling message switches that interconnect Signaling Links to route signaling messages between switches and databases. STPs enable the exchange of Signaling System 7 ("SS7") messages between switching elements, database elements and STPs. STPs provide access to various BellSouth and third party network elements such as local switching and databases.

Signaling links are dedicated transmission paths carrying signaling messages between carrier switches and signaling networks. Signal Link Transport is a set of two or four dedicated 56 kbps transmission paths between GNAPS designated Signaling Points of Interconnection that provide a diverse transmission path and cross connect to a BellSouth Signal Transfer Point.

Telecommunications means the transmission, between or among points specified by the user, of information of the user's choosing, without change in the form or content of the information as sent and received.

Telecommunications Service means the offering of telecommunications for a fee directly to the public, or to such classes of users as to be effectively available directly to the public, regardless of the facilities used.

Telecommunications Act of 1996 ("Act") means Public Law 104-104 of the United States Congress effective February 8, 1996. The Act amended the Communications Act of 1934 (47, U.S.C. Section 1 et. seq.).

Attachment 1 Page 1

,

Attachment 1

•

Resale

Version 1Q00:3/6/00

_

TABLE OF CONTENTS

•

| 1. | Discount Rates |
|--|--|
| 2. | Definition of Terms |
| 3. | General Provisions4 |
| 4. | Bellsouth's Provision of Services To GNAPS8 |
| 5. | Maintenance of Services9 |
| 6. | Establishment of Service10 |
| 7. | Payment and Billing Arrangements <u>11</u> 12 |
| 8. | Discontinuance of Service14 |
| 9. | Line Information Database (LIDB)15 |
| 10. | RAO Hosting15 |
| 11. | Optional Daily Usage File (ODUF)16 |
| 12. | Enhanced Optional Daily Usage File (EODUF)16 |
| Exhibit A – Applicable Discounts/OSS Rates17 | |
| Exhibit B – Resale Restrictions20 | |
| Exhil | oit C – Line Information Database (LIDB) Storage Agreement |
| Exhibit D – CMDS/ROA Hosting28 | |
| Exhibit E – Optional Daily Usage File ODUF) | |
| Exhi | oit F – Enhanced Option Daily Usage File (EODUF) |
| Exhil | bit G - ODUF/EODUF/CMDS RatesRate Table |

÷

Attachment 1 Page 3

RESALE

1. Discount Rates

The discount rates applied to GNAPS purchases of BellSouth Telecommunications Services for the purpose of resale shall be as set forth in Exhibit A. Such discount shall reflect the costs avoided by BellSouth when selling a service for wholesale purposes.

2. Definition of Terms

- 2.1 COMPETITIVE LOCAL EXCHANGE COMPANY (CLEC) means a telephone company certificated by the public service commissions of BellSouth's franchised area to provide local exchange service within BellSouth's franchised area.
- 2.2 CUSTOMER OF RECORD means the entity responsible for placing application for service; requesting additions, rearrangements, maintenance or discontinuance of service; payment in full of charges incurred such as non-recurring, monthly recurring, toll, directory assistance, etc.
- 2.3 DEPOSIT means assurance provided by a customer in the form of cash, surety bond or bank letter of credit to be held by BellSouth.
- 2.4 END USER means the ultimate user of the telecommunications services.
- 2.5 END USER CUSTOMER LOCATION means the physical location of the premises where an end user makes use of the telecommunications services.
- 2.6 NEW SERVICES means functions, features or capabilities that are not currently offered by BellSouth. This includes packaging of existing services or combining a new function, feature or capability with an existing service.
- 2.7 RESALE means an activity wherein a certificated CLEC, such as GNAPS subscribes to the telecommunications services of BellSouth and then offers those telecommunications services to the public

2.8 RESALE SERVICE AREA means the area, as defined in a public service commission approved certificate of operation, within which a CLEC, such as GNAPS, may offer resold local exchange telecommunications service.

3. General Provisions

- 3.1 GNAPS may resell the tariffed local exchange and toll telecommunications services of BellSouth contained in the General Subscriber Service Tariff and Private Line Service Tariff subject to the terms, and conditions specifically set forth herein. Notwithstanding the foregoing, the exclusions and limitations on services available for resale will be as set forth in Exhibit B, attached hereto and incorporated herein by this reference.
- 3.2 All of the negotiated rates, terms and conditions set forth in this Attachment pertain to the resale of BellSouth's retail telecommunications services and other services specified in this Attachment. BellSouth shall make available telecommunications services for resale at the discount rates set forth in Exhibit A to this Agreement and subject to the exclusions and limitations set forth in Exhibit B to this Agreement. BellSouth does not however waive its rights to appeal or otherwise challenge any decision regarding resale that resulted in the discount rates contained in Exhibit A or the exclusions and limitations contained in Exhibit B. BellSouth reserves the right to pursue any and all legal and/or equitable remedies, including appeals of any decisions. If such appeals or challenges result in changes in the discount rates or exclusions and limitations, the parties agree that appropriate modifications to this Agreement will be made promptly to make its terms consistent with the outcome of the appeal.
- 3.3 GNAPS may purchase resale services from BellSouth for their own use in operating their business. The resale discount will apply to those services under the following conditions:
- 3.3.1 GNAPS must resell services to other end users.
- 3.3.2 GNAPS must order services through resale interfaces, i.e., the Local Carrier Service Center (LCSC) and/or appropriate Resale Account Teams pursuant to Section 3 of the General Terms and Conditions.
- 3.3.3 GNAPS cannot be a competitive local exchange telecommunications company for the single purpose of selling to themselves.
- 3.4 The provision of services by BellSouth to GNAPS does not constitute a joint undertaking for the furnishing of any service.

- 3.5 GNAPS will be the customer of record for all services purchased from BellSouth. Except as specified herein, BellSouth will take orders from, bill and expect payment from GNAPS for said services.
- 3.6 GNAPS will be BellSouth's single point of contact for all services purchased pursuant to this Agreement. BellSouth shall have no contact with the end user except to the extent provided for herein.
- 3.7 BellSouth will continue to bill the end user for any services that the end user specifies it wishes to receive directly from BellSouth.
- 3.8 BellSouth maintains the right to serve directly any end user within the service area of GNAPS. BellSouth will continue to directly market its own telecommunications products and services and in doing so may establish independent relationships with end users of GNAPS.
- 3.9 Neither Party shall interfere with the right of any person or entity to obtain service directly from the other Party.
- 3.10 Current telephone numbers may normally be retained by the end user and are assigned to the service furnished. However, neither Party nor the end user has a property right to the telephone number or any other call number designation associated with services furnished by BellSouth, and no right to the continuance of service through any particular central office. BellSouth reserves the right to change such numbers, or the central office designation associated with such numbers, or both, whenever BellSouth deems it necessary to do so in the conduct of its business and in accordance with BellSouth practices and procedures on a nondiscriminatory basis.
- 3.11 For the purpose of the resale of BellSouth's telecommunications services by GNAPS, BellSouth will provide GNAPS with an on line access to telephone numbers for reservation on a first come first serve basis. Such reservations of telephone numbers, on a pre-ordering basis shall be for a period of nine (9) days. GNAPS acknowledges that there may be instances where there is a shortage of telephone numbers in a particular Common Language Location Identifier Code (CLLIC) and in such instances BellSouth may request that GNAPS cancel its reservations of numbers. GNAPS shall comply with such request.
- 3.12 Further, upon GNAPS's request, and for the purpose of the resale of BellSouth's telecommunications services by GNAPS, BellSouth will reserve up to 100 telephone numbers per CLLIC, for GNAPS's sole use. Such telephone number reservations shall be valid for ninety (90) days from the reservation date. GNAPS acknowledges that there may be instances where there is a shortage of telephone numbers in a

particular CLLIC and in such instances BellSouth shall use its best efforts to reserve for a ninety (90) day period a sufficient quantity of GNAPS's reasonable need in that particular CLLIC.

- 3.13 Service is furnished subject to the condition that it will not be used for any unlawful purpose.
- 3.14 Service will be discontinued if any law enforcement agency advises that the service being used is in violation of the law.
- 3.15 BellSouth can refuse service when it has grounds to believe that service will be used in violation of the law.
- 3.16 BellSouth accepts no responsibility to any person for any unlawful act committed by GNAPS or its end users as part of providing service to GNAPS for purposes of resale or otherwise.
- 3.17 BellSouth will cooperate fully with law enforcement agencies with subpoenas and court orders for assistance with BellSouth's end users, pursuant to Section 7 of the General Terms and Conditions
- 3.18 The characteristics and methods of operation of any circuits, facilities or equipment provided by any person or entity other than BellSouth shall not:
- 3.18.1 Interfere with or impair service over any facilities of BellSouth, its affiliates, or its connecting and concurring carriers involved in its service; or
- 3.18.2 Cause damage to BellSouth's plant;
- 3.18.3 Impair the privacy of any communications; or
- 3.18.4 Create hazards to any BellSouth employees or the public.
- 3.19 If GNAPS utilizes a BellSouth resold telecommunications service in a manner other than which the service was originally intended as described in BellSouth's retail tariffs, GNAPS has the responsibility to notify BellSouth. BellSouth will only provision and maintain said service consistent with the terms and conditions of the tariff describing said service.
- 3.20 Facilities and/or equipment utilized by BellSouth to provide service to GNAPS remain the property of BellSouth.

- 3.21 White page directory listings will be provided in accordance with Section 5 of the General Terms and Conditions.
- 3.22 BellSouth provides electronic access to customer record information. Access is provided through the Local Exchange Navigation System (LENS) and the Telecommunications Access Gateway (TAG). Customer Record Information includes but is not limited to, customer specific information in CRIS and RSAG. In addition, GNAPS shall provide to BellSouth access to customer record information including electronic access where available. Otherwise, upon request by BellSouth GNAPS shall provide paper copies of customer record information within a reasonable period of time by BellSouth. Customer Record Information is equivalent to but not limited to the type of customer specific information contained in CRIS and RSAG. The Parties agree not to view, copy, or otherwise obtain access to the customer record information of any customer without that customer's permission, and further agrees that GNAPS and BellSouth will obtain access to customer record information only in strict compliance with applicable laws, rules, or regulations of the State in which the service is provided.
- 3.23 All costs incurred by BellSouth to develop and implement operational interfaces shall be recovered from Resellers who utilize the services. Charges for use of Operational Support Systems (OSS) shall be as set forth in Exhibit A of this Attachment.
- 3.24 Where available to BellSouth's end users, BellSouth shall provide the following telecommunications services at a discount to allow for voice mail services:
 - Simplified Message Desk Interface Enhanced ("SMDI-E")
 - Simplified Message Desk Interface ("SMDI")
 - Message Waiting Indicator ("MWI") stutter dialtone and message waiting light feature capabilities
 - Call Forward on Busy ("CF/B")
 - Call Forward Don't Answer ("CF/DA")

Further, BellSouth messaging services set forth in BellSouth's Messaging Service Information Package shall be made available for resale without the wholesale discount.

3.24.1 BellSouth shall provide branding for, or shall unbrand, voice mail services to GNAPS per the Bona Fide Request/New Business Request process as set forth in Section 6 of the General Terms and Conditions.

- 3.25 BellSouth's Inside Wire Maintenance Service Plans may be made available for resale at rates, terms and conditions as set forth by BellSouth and without the wholesale discount.
- 3.26 If GNAPS requires a special assembly GNAPS agrees to pay the costs incurred by BellSouth for providing the requested special assembly. The costs will be provided to GNAPS prior to providing the service. Such costs could include both recurring and non-recurring charges and shall exclude any cost attributable to any marketing ,billing collection or other costs that will be avoided by BellSouth in providing service to GNAPS.
- 3.27 Recovery of charges associated with implementing Number Portability through monthly charges assessed to end users has been authorized by the FCC. This end user line charge will be billed to Resellers of BellSouth's telecommunications services and will be as filed in FCC No. 1. This charge is not discounted.
- 3.28 BellSouth shall provide 911/E911 for GNAPS customers in the same manner that it is provided to BellSouth customers. BellSouth shall provide and validate GNAPS customer information to the PSAP. BellSouth shall use its service order process to update and maintain, on the same schedule that it uses for its customers, the GNAPS customer service information in the ALI/DMS (Automatic Location Identification/Location Information) databases used to support 911/E911 services.
- 3.29 Pursuant to 47 CFR Section 51.617, BellSouth will bill GNAPS end users common line charges identical to the end user common line charges BellSouth bills its end users.

4. BellSouth's Provision of Services to GNAPS

- 4.1 GNAPS agrees that its resale of BellSouth services shall be as follows:
- 4.1.1 The resale of telecommunications services shall be limited to users and uses conforming to the class of service restrictions.
- 4.1.2 Hotel and Hospital PBX services are the only telecommunications services available for resale to Hotel/Motel and Hospital end users, respectively. Similarly, Access Line Service for Customer Provided Coin Telephones is the only local service available for resale to Independent Payphone Provider (IPP) customers. Shared Tenant Service customers can only be sold those local exchange access services available in BellSouth's A23 Shared Tenant Service Tariff in the states of Florida, Georgia, North Carolina and South Carolina, and in A27 in the states of Alabama, Kentucky, Louisiana, Mississippi and Tennessee.

- 4.1.3 BellSouth reserves the right to periodically audit services purchased by GNAPS to establish authenticity of use. Such audit shall not occur more than once in a calendar year. GNAPS shall make any and all records and data available to BellSouth or BellSouth's auditors on a reasonable basis. BellSouth shall bear the cost of said audit.
- 4.2 Resold services can only be used in the same manner as specified in BellSouth's Tariffs. Resold services are subject to the same terms and conditions as are specified for such services when furnished to an individual end user of BellSouth in the appropriate section of BellSouth's Tariffs. Specific tariff features (e.g. a usage allowance per month), shall not be aggregated across multiple resold services.
- 4.3 GNAPS may resell services only within the specific resale service area as defined in its certificate.
- 4.4 Telephone numbers transmitted via any resold service feature are intended solely for the use of the end user of the feature. Resale of this information is prohibited.

5. Maintenance of Services

- 5.1 GNAPS will adopt and adhere to the standards contained in the applicable CLEC Work Center Operational Understanding Agreement regarding maintenance and installation of service.
- 5.2 Services resold pursuant to this Attachment and BellSouth's General Subscriber Service Tariff and Private Line Service Tariff and facilities and equipment provided by BellSouth shall be maintained by BellSouth.
- 5.3 GNAPS or its end users may not rearrange, move, disconnect, remove or attempt to repair any facilities owned by BellSouth, other than by connection or disconnection to any interface means used, except with the written consent of BellSouth.
- 5.4 GNAPS accepts responsibility to notify BellSouth of situations that arise that may result in a service problem.
- 5.5 GNAPS will be BellSouth's single point of contact for all repair calls on behalf of GNAPS's end users. The parties agree to provide one another with toll-free contact numbers for such purposes.
- 5.6 GNAPS will contact the appropriate repair centers in accordance with procedures established by BellSouth.

- 5.7 For all repair requests, GNAPS accepts responsibility for adhering to BellSouth's prescreening guidelines prior to referring the trouble to BellSouth.
- 5.8 BellSouth will bill GNAPS for handling troubles that are found not to be in BellSouth's network pursuant to its standard time and material charges. The standard time and material charges will be no more than what BellSouth charges to its retail customers for the same services.
- 5.9 BellSouth reserves the right to contact GNAPS's end users, if deemed necessary, for maintenance purposes.

6. Establishment of Service

- 6.1 After receiving certification as a local exchange company from the appropriate regulatory agency, GNAPS will provide the appropriate BellSouth service center the necessary documentation to enable BellSouth to establish a master account for GNAPS's resold services. Such documentation shall include the Application for Master Account, proof of authority to provide telecommunications services, an Operating Company Number ("OCN") assigned by the National Exchange Carriers Association ("NECA") and a tax exemption certificate, if applicable. When necessary deposit requirements are met, BellSouth will begin taking orders for the resale of service.
- 6.2 Service orders will be in a standard format designated by BellSouth.
- 6.3 When notification is received from GNAPS that a current end user of BellSouth will subscribe to GNAPS's service, standard service order intervals for the appropriate class of service will apply.
- 6.4 BellSouth will not require end user confirmation prior to establishing service for GNAPS's end user customer. GNAPS must, however, be able to demonstrate end user authorization upon request.
- 6.5 GNAPS will be the single point of contact with BellSouth for all subsequent ordering activity resulting in additions or changes to resold services except that BellSouth will accept_a request directly from the end user for conversion of the end user's service from GNAPS to BellSouth or will accept a request from another CLEC for conversion of the end user's service from GNAPS to the other LEC. BellSouth will notify GNAPS that such a request has been processed.
- 6.6 If BellSouth determines that an unauthorized change in local service to GNAPS has occurred, BellSouth will reestablish service with the appropriate local service provider

and will assess GNAPS as the CLEC initiating the unauthorized change, the unauthorized change charge described in F.C.C. Tariff No. 1, Section 13 or applicable state tariff. Appropriate nonrecurring charges, as set forth in Section A4 of the General Subscriber Service Tariff, will also be assessed to GNAPS. These charges can be adjusted if GNAPS provides satisfactory proof of authorization.

- 6.7 In order to safeguard its interest, BellSouth reserves the right to secure the account with a suitable form of security deposit, unless satisfactory credit has already been established.
- 6.7.1 Such security deposit shall take the form of an irrevocable Letter of Credit or other forms of security acceptable to BellSouth. Any such security deposit may be held during the continuance of the service as security for the payment of any and all amounts accruing for the service.
- 6.7.2 If a security deposit is required, such security deposit shall be made prior to the inauguration of service.
- 6.7.3 Such security deposit may not exceed two months' estimated billing.
- 6.7.4 The fact that a security deposit has been made in no way relieves GNAPS from complying with BellSouth's regulations as to advance payments and the prompt payment of bills on presentation nor does it constitute a waiver or modification of the regular practices of BellSouth providing for the discontinuance of service for non-payment of any sums due BellSouth.
- 6.7.5 BellSouth reserves the right to increase the security deposit requirements when, in its sole judgment, circumstances so warrant and/or gross monthly billing has increased beyond the level initially used to determine the security deposit.
- 6.7.6 In the event that GNAPS defaults on its account, service to GNAPS will be terminated and any security deposits held will be applied to its account.
- 6.7.7 Interest on a security deposit shall accrue and be paid in accordance with the terms in the appropriate BellSouth tariff.

7. Payment And Billing Arrangements

7.1 Prior to submitting orders to BellSouth for local service, a master account must be established for GNAPS. GNAPS is required to provide the following before a master account is established: proof of PSC/PUC certification, the Application for Master Account, an Operating Company Number ("OCN") assigned by the National Exchange Carriers Association ("NECA") and a tax exemption certificate, if applicable.

- 7.2 BellSouth shall bill GNAPS on a current basis all applicable charges and credits.
- 7.3 Payment of all charges will be the responsibility of GNAPS. GNAPS shall make payment to BellSouth for all services billed. BellSouth is not responsible for payments not received by GNAPS from GNAPS's end user. BellSouth will not become involved in billing disputes that may arise between GNAPS and its end user. Payments made to BellSouth as payment on account will be credited to an accounts receivable master account and not to an end user's account.
- 7.4 BellSouth will render bills each month on established bill days for each of GNAPS's accounts.
- 7.5 BellSouth will bill GNAPS in advance charges for all services to be provided during the ensuing billing period except charges associated with service usage, which will be billed in arrears. Charges will be calculated on an individual end user account level, including, if applicable, any charge for usage or usage allowances. BellSouth will also bill GNAPS, and GNAPS will be responsible for and remit to BellSouth, all charges applicable to resold services including but not limited to 911 and E911 charges, telecommunications relay charges (TRS), and franchise fees.
- 7.6 The payment will be due by the next bill date (i.e., same date in the following month as the bill date) and is payable in immediately available funds. Payment is considered to have been made when received by BellSouth.
- 7.6.1 If the payment due date falls on a Sunday or on a Holiday which is observed on a Monday, the payment due date shall be the first non-Holiday day following such Sunday or Holiday. If the payment due date falls on a Saturday or on a Holiday which is observed on Tuesday, Wednesday, Thursday, or Friday, the payment due date shall be the last non-Holiday day preceding such Saturday or Holiday. If payment is not received by the payment due date, a late payment penalty, as set forth in section 7.8 following, shall apply.
- 7.6.2 If GNAPS requests multiple billing media or additional copies of bills, BellSouth will provide these at an appropriate charge to GNAPS.
- 7.6.3 Billing Disputes
- 7.6.3.1 Each Party agrees to notify the other Party upon the discovery of a billing dispute. In the event of a billing dispute, the Parties will endeavor to resolve the dispute within

Version 1Q00:3/6/00

37 of 452

:

sixty (60) calendar days of the Bill Date on which such disputed charges appear. Resolution of the dispute is expected to occur at the first level of management resulting in a recommendation for settlement of the dispute and closure of a specific billing period. If the issues are not resolved within the allotted time frame, the following resolution procedure will begin:

- 7.6.3.2 If the dispute is not resolved within sixty (60) days of the Bill Date, the dispute will be escalated to the second level of management for each of the respective Parties for resolution. If the dispute is not resolved within ninety (90) days of the Bill Date, the dispute will be escalated to the third level of management for each of the respective Parties for resolution
- 7.6.3.3 If the dispute is not resolved within one hundred and twenty (120) days of the Bill Date, the dispute will be escalated to the fourth level of management for each of the respective Parties for resolution.
- 7.6.3.4 If a Party disputes a charge and does not pay such charge by the payment due date, such charges shall be subject to late payment charges as set forth in the Late Payment Charges provision of this Attachment. If a Party disputes charges and the dispute is resolved in favor of such Party, the other Party shall credit the bill of the disputing Party for the amount of the disputed charges along with any late payment charges assessed no later than the second Bill Date after the resolution of the dispute. Accordingly, if a Party disputes charges and the dispute is resolved in favor of the other Party shall pay the other Party the amount of the dispute charges and any associated late payment charges assessed no later than the second bill payment due date after the resolution of the dispute. BellSouth shall only assess interest on previously assessed late payment charges in a state where it has authority pursuant to its tariffs.
- 7.7 Upon proof of tax exempt certification from GNAPS, the total amount billed to GNAPS will not include any taxes due from the end user to reflect the tax exempt certification and local tax laws. GNAPS will be solely responsible for the computation, tracking, reporting, and payment of taxes applicable to GNAPS's end user.
- 7.8 If any portion of the payment is received by BellSouth after the payment due date as set forth preceding, or if any portion of the payment is received by BellSouth in funds that are not immediately available to BellSouth, then a late payment penalty shall be due to BellSouth. The late payment penalty shall be the portion of the payment not received by the payment due date times a late factor and will be applied on a per bill basis. The late factor shall be as set forth in Section A2 of the General Subscriber

Services Tariff and Section B2 of the Private Line Service Tariff. GNAPS will be charged a fee for all returned checks as set forth in Section to A2 of the General Subscriber Services Tariff or in applicable state law.

- 7.9 Any switched access charges associated with interexchange carrier access to the resold local exchange lines will be billed by, and due to, BellSouth. No additional charges are to be assessed to GNAPS
- 7.10 BellSouth will not perform billing and collection services for GNAPS as a result of the execution of this Agreement. All requests for billing services should be referred to the appropriate entity or operational group within BellSouth.
- 7.11 In general, BellSouth will not become involved in disputes between GNAPS and GNAPS's end user customers over resold services. If a dispute does arise that cannot be settled without the involvement of BellSouth, GNAPS shall contact the designated Service Center for resolution. BellSouth will make every effort to assist in the resolution of the dispute and will work with GNAPS to resolve the matter in as timely a manner as possible. GNAPS may be required to submit documentation to substantiate the claim.

8. Discontinuance of Service

- 8.1 The procedures for discontinuing service to an end user are as follows:
- 8.1.1 Where possible, BellSouth will deny service to GNAPS's end user on behalf of, and at the request of, GNAPS. Upon restoration of the end user's service, restoral charges will apply and will be the responsibility of GNAPS.
- 8.1.2 At the request of GNAPS, BellSouth will disconnect a GNAPS end user customer.
- 8.1.3 All requests by GNAPS for denial or disconnection of an end user for nonpayment must be in writing.
- 8.1.4 GNAPS will be made solely responsible for notifying the end user of the proposed disconnection of the service.
- 8.1.5 BellSouth will continue to process calls made to the Annoyance Call Center and will advise GNAPS when it is determined that annoyance calls are originated from one of their end user's locations. BellSouth shall be indemnified, defended and held harmless by GNAPS and/or the end user against any claim, loss or damage arising from providing this information to GNAPS. It is the responsibility of GNAPS to take the corrective action necessary with its end users who make annoying calls. Failure to do so will result in BellSouth's disconnecting the end user's service.

- 8.1.6 BellSouth may disconnect and reuse facilities when the facility is in a denied state and BellSouth has received an order to establish new service or transfer of service from an end user or an end user's CLEC at the same address served by the denied facility.
- 8.2 The procedures for discontinuing service to GNAPS are as follows:
- 8.2.1 BellSouth reserves the right to suspend or terminate service for nonpayment or in the event of prohibited, unlawful or improper use of the facilities or service, abuse of the facilities, or any other violation or noncompliance by GNAPS of the rules and regulations of BellSouth's Tariffs.
- 8.2.2 If payment of account is not received by the bill day in the month after the original bill day, BellSouth may provide written notice to GNAPS, that additional applications for service will be refused and that any pending orders for service will not be completed if payment is not received by the fifteenth day following the date of the notice. In addition BellSouth may, at the same time, give thirty days notice to the person designated by GNAPS to receive notices of noncompliance, and discontinue the provision of existing services to GNAPS at any time thereafter.
- 8.2.3 In the case of such discontinuance, all billed charges, as well as applicable termination charges, shall become due.
- 8.2.4 If BellSouth does not discontinue the provision of the services involved on the date specified in the thirty days notice and GNAPS's noncompliance continues, nothing contained herein shall preclude BellSouth's right to discontinue the provision of the services to GNAPS without further notice.
- 8.2.5 If payment is not received or arrangements made for payment by the date given in the written notification, GNAPS's services will be discontinued. Upon discontinuance of service on a GNAPS's account, service to GNAPS's end users will be denied. BellSouth will also reestablish service at the request of the end user or GNAPS upon payment of the appropriate connection fee and subject to BellSouth's normal application procedures. GNAPS is solely responsible for notifying the end user of the proposed disconnection of the service.
- 8.2.6 If within fifteen days after an end user's service has been denied no contact has been made in reference to restoring service, the end user's service will be disconnected.

9. Line Information Database (LIDB)

- 9.1 BellSouth will store in its Line Information Database (LIDB) records relating to service only in the BellSouth region. The LIDB Storage Agreement is included in this Attachment as Exhibit C.
- 9.2 BellSouth will provide LIDB Storage upon written request to GNAPS Account Manager stating requested activation date.

10. RAO Hosting

- 10.1 The RAO Hosting Agreement is included in this Attachment as Exhibit D. Rates for BellSouth's Centralized Message Distribution System (CMDS) are as set forth in Exhibit H of this Attachment.
- 10.2 BellSouth will provide RAO Hosting upon written request to its Account Manager stating requested activation date.

11. Optional Daily Usage File (ODUF)

- 11.1 The Optional Daily Usage File (ODUF) Agreement with terms and conditions is included in this Attachment as Exhibit E. Rates for ODUF are as set forth in Exhibit H of this Attachment.
- 11.2 BellSouth will provide Optional Daily Usage File (ODUF) service upon written request to its Account Manager stating requested activation date.

12. Enhanced Optional Daily Usage File (EODUF)

- 12.1 The Enhanced Optional Daily Usage File (EODUF) service Agreement with terms and conditions is included in this Attachment as Exhibit F. Rates for EODUF are as set forth in Exhibit H of this Attachment.
- 12.2 BellSouth will provide Enhanced Optional Daily Usage File (EODUF) service upon written request to its Account Manager stating requested activation date.

· --

Attachment 1 Page 17

EXHIBIT A Page 1

APPLICABLE DISCOUNTS

The telecommunications services available for purchase by GNAPS for the purposes of resale to GNAPS end users shall be available at the following discount off of the retail rate. If GNAPS cancels an order for telecommunications services for the purpose of resale, any costs incurred by BellSouth in conjunction with the provisioning of that order will be recovered in accordance with the applicable sections of the GSST and the PLST.

| DISCOUNT | | | | | | | | | | |
|----------------|-----------|----------|---------|--|--|--|--|--|--|--|
| STATE | RESIDENCE | BUSINESS | CSAs*** | | | | | | | |
| ALABAMA | 16.3% | 16.3% | | | | | | | | |
| FLORIDA | 21.83% | 16.81% | | | | | | | | |
| GEORGIA | 20.3% | 17.3% | | | | | | | | |
| KENTUCKY | 16.79% | 15.54% | | | | | | | | |
| LOUISIANA | 20.72% | 20.72% | 9.05% | | | | | | | |
| MISSISSIPPI | 15.75% | 15.75% | | | | | | | | |
| NORTH CAROLINA | 21.5% | 17.6% | | | | | | | | |
| SOUTH CAROLINA | 14.8% | 14.8% | 8.98% | | | | | | | |
| TENNESSEE** | 16% | 16% | | | | | | | | |

DISCOUNT*

- * When a CLEC provides Resale service in a cross boundary area (areas that are part of the local serving area of another state's exchange) the rates, regulations and discounts for the tariffing state will apply. Billing will be from the serving state.
- ** In Tennessee, if a CLEC provides its own operator services and directory services, the discount shall be 21.56%. CLEC must provide written notification to BellSouth within 30 days prior to providing its own operator services and directory services to qualify for the higher discount rate of 21.56%.
- *** Unless noted in this column, the discount for Business will be the applicable discount rate for CSAs.

Version 1Q00:3/6/00

- ---

Attachment 1 Page 18

EXHIBIT A Page 2

OPERATIONAL SUPPORT SYSTEMS (OSS) RATES

BellSouth has developed and made available the following mechanized systems by which GNAPS may submit LSRs electronically.

| LENS | Local Exchange Navigation System |
|------|-----------------------------------|
| EDI | Electronic Data Interchange |
| TAG | Telecommunications Access Gateway |

LSRs submitted by means of one of these interactive interfaces will incur an OSS electronic ordering charge as specified in the Table below An individual LSR will be identified for billing purposes by its Purchase Order Number (PON). LSRs submitted by means other than one of these interactive interfaces (mail, fax, courier, etc.) will incur a manual order charge as specified in the table below:

| OPERATIONAL SUPPORT SYSTEMS (OSS) RATES | <u>Electronic</u> Per LSR received from the CLEC by one of the OSS interactive interfaces | <u>Manual</u> Per LSR received from the CLEC by means other than one of the OSS interactive interfaces |
|--|--|--|
| OSS LSR Charge | \$3.50 | \$19.99 |
| USOC | SOMEC | SOMAN |

Note: In addition to the OSS charges, applicable discounted service order and related discounted charges apply per the tariff.

Denial/Restoral OSS Charge

In the event GNAPS provides a list of customers to be denied and restored, rather than an LSR, each location on the list will require a separate PON and, therefore will be billed as one LSR per location.

Cancellation OSS Charge

GNAPS will incur an OSS charge for an accepted LSR that is later canceled by GNAPS.

Note: Supplements or clarifications to a previously billed LSR will not incur another OSS charge.

Threshold Billing Plan

EXHIBIT A Page 3

The Parties agree that GNAPS will incur the mechanized rate for all LSRs, both mechanized and manual, if the percentage of mechanized LSRs to total LSRs meets or exceeds the threshold percentages shown below:

| Year | Ratio: Mechanized/Total LSRs |
|------|------------------------------|
| 2000 | 80% |
| 2001 | 90% |

The threshold plan will be discontinued in 2002.

•

BellSouth will track the total LSR volume for each CLEC for each quarter. At the end of that time period, a Percent Electronic LSR calculation will be made for that quarter based on the LSR data tracked in the LCSC. If this percentage exceeds the threshold volume, all of that CLECs' future manual LSRs will be billed at the mechanized LSR rate. To allow time for obtaining and analyzing the data and updating the billing system, this billing change will take place on the first day of the second month following the end of the quarter (e.g. May 1 for 1Q, Aug 1 for 2Q, etc.). There will be no adjustments to the amount billed for previously billed LSRs.

•

· _. /

. ._ .

.

.

Attachment 1 Page 21 EXHIBIT B

Exclusions and Limitations On Services Available for Resale

| | Type of Service | | AL | | FL | | GA | | кү | I | LA | - | MS | | NC | | sc | | ГN |
|----|---|--------|----------|--------|----------|--------|----------|--------|----------|----------|----------|--------|----------|--------|----------|--------|----------|--------|----------|
| | | Resale | Discount | Resale | Discount | Resale | Discount | Resale | Discount | Resale | Discount | Resale | Discount | Resale | Discount | Resale | Discount | Resale | Discount |
| 1 | Grandfathered Services (Note 1) | Yes | Yes | Yes | Yes | Yes | Yes | Yes | Yes | Yes | Yes | Yes | Yes | Yes | Yes | Yes | Yes | Yes | Yes |
| 2 | Contract Service Arrangements | Yes | Yes | Yes | Yes | Yes | Yes | Yes | Yes | Yes | Yes | Yes | Yes | Yes | Yes | Yes | Yes | Yes | Yes |
| 3 | Promotions - > 90 Days(Note 2) | Yes | Yes | Yes | Yes | Yes | Yes | Yes | Yes | Yes | Yes | Yes | Yes | Yes | Yes | Yes | Yes | Yes | Note 3 |
| 4 | Promotions - < 90 Days (Note 2) | Yes | No | Yes | No | Yes | No | No | No | Yes | No | Yes | No | Yes | No | Yes | No | No | No |
| 5 | Lifeline/Link Up Services | Yes | Yes | Yes | Yes | Yes | Yes | Note 4 | Note 4 | Yes | Yes | Yes | Yes | Yes | Yes | Yes | Yes | Yes | Yes |
| 6 | 911/E911 Services | Yes | Yes | Yes | Yes | Yes | Yes | Yes | Yes | No | No | Yes | Yes | Yes | Yes | Yes | Yes | Yes | Yes |
| 7 | N11 Services | Yes | Yes | Yes | Yes | Yes | Yes | No | No | No | No | Yes | Yes | Yes | Yes | No | No | Yes | Yes |
| 8 | AdWatch SM Svc (See Note 6) | Yes | Yes | Yes | Yes | Yes | Yes | Yes | Yes | Yes | Yes | Yes | Yes | Yes | Yes | Yes | Yes | Yes | Yes |
| 9 | MemoryCall [®] Service | Yes | No | Yes | No | Yes | No | Yes | No | Yes | No | Yes | No | Yes | No | Yes | No | Yes | No |
| 10 | Mobile Services | Yes | No | Yes | No | Yes | No | Yes | No | Yes | No | Yes | No | Yes | No | Yes | No | Yes | No |
| 11 | Federal Subscriber Line Charges | Yes | No | Yes | No | Yes | No | Yes | No | Yes | No | Yes | No | Yes | No | Yes | No | Yes | No |
| 12 | Non-Recurring Charges | Yes | Yes | Yes | Yes | Yes | Yes | Yes | Yes | Yes | Yes | Yes | Yes | Yes | Yes | Yes | Yes | Yes | No |
| 13 | End User Line Charge – Number Portability | Yes | No | Yes | No | Yes | No | Yes | No | Yes | No | Yes | No | Yes | No | Yes | No | Yes | No |

47

Exclusions and Limitations On Services Available for Resale

| 14 Public Telephone | Yes | No | Yes | Yes |
|---------------------|-----|-----|-----|-----|-----|-----|-----|-----|-----|-----|-----|-----|-----|-----|-----|----|-----|-----|
| Access Service | | | | | | | | | | | | | | | | | | |
| (PTAS) | | | | | | | | | | | | L | | | | | | |

Applicable

Notes:

- Grandfathered services can be resold only to existing subscribers of the grandfathered service. 1.
- Where available for resale, promotions will be made available only to end users who would have qualified for the promotion had it been provided by BellSouth directly. 2.
- In Tennessee, long-term promotions (offered for more than ninety (90) days) may be obtained at one of the following rates: 3.

(a) the stated tariff rate, less the wholesale discount;

- (a) the stated tariff rate, less the whoreard discount, (b) the promotional rate (the promotional rate offered by BellSouth will not be discounted further by the wholesale discount rate) Lifeline/Link Up services may be offered only to those subscribers who meet the criteria that BellSouth currently applies to subscribers of these services as set forth in Sections. 4.
- Some of BellSouth's local exchange and toll telecommunications services are not available in certain central offices and areas. 5.
- AdWatchSM Service is tariffed as BellSouth^{*} AIN Virtual Number Call Detail Service. 6.

LINE INFORMATION DATA BASE (LIDB) STORAGE AGREEMENT

I. SCOPE

- A. This Agreement sets forth the terms and conditions pursuant to which BellSouth agrees to store in its LIDB certain information at the request of GNAPS and pursuant to which BellSouth, its LIDB customers and GNAPS shall have access to such information. GNAPS understands that BellSouth provides access to information in its LIDB to various telecommunications service providers pursuant to applicable tariffs and agrees that information stored at the request of GNAPS, pursuant to this Agreement, shall be available to those telecommunications service providers. The terms and conditions contained in the attached Addendum(s) are hereby made a part of this Agreement as if fully incorporated herein.
- B. LIDB is accessed for the following purposes:
 - 1. Billed Number Screening
 - 2. Calling Card Validation
 - 3. Fraud Control
- C. BellSouth will provide seven days per week, 24-hours per day, fraud monitoring on Calling Cards, bill-to-third and collect calls made to numbers in BellSouth's LIDB, provided that such information is included in the LIDB query. BellSouth will establish fraud alert thresholds and will notify GNAPS of fraud alerts so that GNAPS may take action it deems appropriate. GNAPS understands and agrees BellSouth will administer all data stored in the LIDB, including the data provided by GNAPS pursuant to this Agreement, in the same manner as BellSouth's data for BellSouth's end user customers. BellSouth shall not be responsible to GNAPS for any lost revenue which may result from BellSouth's administration of the LIDB pursuant to its established practices and procedures as they exist and as they may be changed by BellSouth in its sole discretion from time to time.

GNAPS understands that BellSouth currently has in effect numerous billing and collection agreements with various interexchange carriers and billing clearing houses. GNAPS further understands that these billing and collection customers of BellSouth query BellSouth's LIDB to determine whether to accept various billing options from end users. Additionally, GNAPS understands that presently BellSouth has no method to differentiate between BellSouth's own billing and line data in the LIDB and such data which it includes in the LIDB on GNAPS's behalf pursuant to this Agreement. Therefore, until such time as BellSouth can and does implement in its LIDB and its supporting systems the means to differentiate GNAPS's data from BellSouth's data

and the Parties to this Agreement execute appropriate amendments hereto, the following terms and conditions shall apply:

- (a) GNAPS agrees that it will accept responsibility for telecommunications services billed by BellSouth for its billing and collection customers for GNAPS's end user accounts which are resident in LIDB pursuant to this Agreement. GNAPS authorizes BellSouth to place such charges on GNAPS's bill from BellSouth and agrees that it shall pay all such charges. Charges for which GNAPS hereby takes responsibility include, but are not limited to, collect and third number calls.
- (b) Charges for such services shall appear on a separate BellSouth bill page identified with the name of the entity for which BellSouth is billing the charge.
- (c) GNAPS shall have the responsibility to render a billing statement to its end users for these charges, but GNAPS's obligation to pay BellSouth for the charges billed shall be independent of whether GNAPS is able or not to collect from GNAPS's end users.
- (d) BellSouth shall not become involved in any disputes between GNAPS and the entities for which BellSouth performs billing and collection. BellSouth will not issue adjustments for charges billed on behalf of an entity to GNAPS. It shall be the responsibility of GNAPS and the other entity to negotiate and arrange for any appropriate adjustments.

II. TERM

This Agreement will be effective as of ______, and will continue in effect for one year, and thereafter may be continued until terminated by either Party upon thirty (30) days written notice to the other Party.

III. FEES FOR SERVICE AND TAXES

- A. GNAPS will not be charged a fee for storage services provided by BellSouth to GNAPS, as described in Section I of this Agreement.
- B. Sales, use and all other taxes (excluding taxes on BellSouth's income) determined by BellSouth or any taxing authority to be due to any federal, state or local taxing jurisdiction with respect to the provision of the service set forth herein will be paid by GNAPS. GNAPS shall have the right to have BellSouth contest with the imposing jurisdiction, at GNAPS's expense, any such taxes that GNAPS deems are improperly levied.

IV. INDEMNIFICATION

Attachment 1 Page 25 EXHIBIT C

To the extent not prohibited by law, each Party will indemnify the other and hold the other harmless against any loss, cost, claim, injury, or liability relating to or arising out of negligence or willful misconduct by the indemnifying Party or its agents or contractors in connection with the indemnifying Party's provision of services, provided, however, that any indemnity for any loss, cost, claim, injury or liability arising out of or relating to errors or omissions in the provision of services under this Agreement shall be limited as otherwise specified in this Agreement. The indemnifying Party under this Section agrees to defend any suit brought against the other Party for any such loss, cost, claim, injury or liability. The indemnified Party agrees to notify the other Party promptly, in writing, of any written claims, lawsuits, or demands for which the other Party is responsible under this Section and to cooperate in every reasonable way to facilitate defense or settlement of claims. The indemnifying Party shall not be liable under this Section for settlement by the indemnified Party of any claim, lawsuit, or demand unless the defense of the claim, lawsuit, or demand has been tendered to it in writing and the indemnifying Party has unreasonably failed to assume such defense.

V. LIMITATION OF LIABILITY

Neither Party shall be liable to the other Party for any lost profits or revenues or for any indirect, incidental or consequential damages incurred by the other Party arising from this Agreement or the services performed or not performed hereunder, regardless of the cause of such loss or damage.

VI. MISCELLANEOUS

- A. It is understood and agreed to by the Parties that BellSouth may provide similar services to other companies.
- B. All terms, conditions and operations under this Agreement shall be performed in accordance with, and subject to, all applicable local, state or federal legal and regulatory tariffs, rulings, and other requirements of the federal courts, the U. S. Department of Justice and state and federal regulatory agencies. Nothing in this Agreement shall be construed to cause either Party to violate any such legal or regulatory requirement and either Party's obligation to perform shall be subject to all such requirements.
- C. GNAPS agrees to submit to BellSouth all advertising, sales promotion, press releases, and other publicity matters relating to this Agreement wherein BellSouth's corporate or trade names, logos, trademarks or service marks or those of BellSouth's affiliated companies are mentioned or language from which the connection of said names or trademarks therewith may be inferred or implied; and GNAPS further agrees not to publish or use advertising, sales promotions, press releases, or publicity matters without BellSouth's prior written approval.

- D. This Agreement constitutes the entire Agreement between GNAPS and BellSouth which supersedes all prior Agreements or contracts, oral or written representations, statements, negotiations, understandings, proposals and undertakings with respect to the subject matter hereof.
- E. Except as expressly provided in this Agreement, if any part of this Agreement is held or construed to be invalid or unenforceable, the validity of any other Section of this Agreement shall remain in full force and effect to the extent permissible or appropriate in furtherance of the intent of this Agreement.
- F. Neither Party shall be held liable for any delay or failure in performance of any part of this Agreement for any cause beyond its control and without its fault or negligence, such as acts of God, acts of civil or military authority, government regulations, embargoes, epidemics, war, terrorist acts, riots, insurrections, fires, explosions, earthquakes, nuclear accidents, floods, strikes, power blackouts, volcanic action, other major environmental disturbances, unusually severe weather conditions, inability to secure products or services of other persons or transportation facilities, or acts or omissions of transportation common carriers.
- G. This Agreement shall be deemed to be a contract made under the laws of the State of Georgia, and the construction, interpretation and performance of this Agreement and all transactions hereunder shall be governed by the domestic law of such State.

Version1Q00:3/6/00

· _. ·

Attachment 1 Page 27 EXHIBIT C

RESALE ADDENDUM TO LINE INFORMATION DATA BASE (LIDB) STORAGE AGREEMENT

This is a Resale Addendum to the Line Information Data Base Storage Agreement dated ______, 2000, between BellSouth Telecommunications, Inc. ("BellSouth"), and GNAPS ("GNAPS"), effective the _____ day of _____, 2000.

I. GENERAL

This Addendum sets forth the terms and conditions for GNAPS's provision of billing number information to BellSouth for inclusion in BellSouth's LIDB. BellSouth will store in its LIDB the billing number information provided by GNAPS, and BellSouth will provide responses to on-line, call-by-call queries to this information for purposes specified in Section I.B. of the Agreement.

II. DEFINITIONS

- A. Billing number a number used by BellSouth for the purpose of identifying an account liable for charges. This number may be a line or a special billing number.
- B. Line number a ten-digit number assigned by BellSouth that identifies a telephone line associated with a resold local exchange service, or with a SPNP arrangement.
- C. Special billing number a ten-digit number that identifies a billing account established by BellSouth in connection with a resold local exchange service or with a SPNP arrangement.
- D. Calling Card number a billing number plus PIN number assigned by BellSouth.
- E. PIN number a four digit security code assigned by BellSouth which is added to a billing number to compose a fourteen digit calling card number.
- F. Toll billing exception indicator associated with a billing number to indicate that it is considered invalid for billing of collect calls or third number calls or both, by the GNAPS.
- G. Billed Number Screening refers to the activity of determining whether a toll billing exception indicator is present for a particular billing number.

- H. Calling Card Validation refers to the activity of determining whether a particular calling card number exists as stated or otherwise provided by a caller.
- I. Billing number information information about billing number or Calling Card number as assigned by BellSouth and toll billing exception indicator provided to BellSouth by the GNAPS.

III. RESPONSIBILITIES OF PARTIES

- A. BellSouth will include billing number information associated with resold exchange lines or SPNP arrangements in its LIDB. The GNAPS will request any toll billing exceptions via the Local Service Request (LSR) form used to order resold exchange lines, or the SPNP service request form used to order SPNP arrangements.
- B. Under normal operating conditions, BellSouth shall include the billing number information in its LIDB upon completion of the service order establishing either the resold local exchange service or the SPNP arrangement, provided that BellSouth shall not be held responsible for any delay or failure in performance to the extent such delay or failure is caused by circumstances or conditions beyond BellSouth's reasonable control. BellSouth will store in its LIDB an unlimited volume of the working telephone numbers associated with either the resold local exchange lines or the SPNP arrangements. For resold local exchange lines or for SPNP arrangements, BellSouth will issue line-based calling cards only in the name of GNAPS. BellSouth will not issue line-based calling cards in the name of GNAPS's individual end users. In the event that GNAPS wants to include calling card numbers assigned by the GNAPS in the BellSouth LIDB, a separate agreement is required.
- C. BellSouth will provide responses to on-line, call-by-call queries to the stored information for the specific purposes listed in the next paragraph.
- D. BellSouth is authorized to use the billing number information to perform the following functions for authorized users on an on-line basis:
- 1. Validate a 14 digit Calling Card number where the first 10 digits are a line number or special billing number assigned by BellSouth, and where the last four digits (PIN) are a security code assigned by BellSouth.
- 2. Determine whether the GNAPS has identified the billing number as one which should not be billed for collect or third number calls, or both.

Attachment 1 Page 29 EXHIBIT D

RAO Hosting

- 1. RAO Hosting, Calling Card and Third Number Settlement System (CATS) and Non-Intercompany Settlement System (NICS) services provided to GNAPS by BellSouth will be in accordance with the methods and practices regularly adopted and applied by BellSouth to its own operations during the term of this Agreement, including such revisions as may be made from time to time by BellSouth.
- 2. GNAPS shall furnish all relevant information required by BellSouth for the provision of RAO Hosting, CATS and NICS.
- 3. Applicable compensation amounts will be billed by BellSouth to GNAPS on a monthly basis in arrears. Amounts due from one Party to the other (excluding adjustments) are payable within thirty (30) days of receipt of the billing statement.
- 4. GNAPS must have its own unique RAO code. Requests for establishment of RAO status where BellSouth is the selected Centralized Message Distribution System (CMDS) interfacing host, require written notification from GNAPS to the BellSouth RAO Hosting coordinator at least eight (8) weeks prior to the proposed effective date. The proposed effective date will be mutually agreed upon between the Parties with consideration given to time necessary for the completion of required Telcordia (formerly BellCore) functions. BellSouth will request the assignment of an RAO code from its connecting contractor, currently Telcordia (formerly BellCore), on behalf of GNAPS and will coordinate all associated conversion activities.
- 5. BellSouth will receive messages from GNAPS that are to be processed by BellSouth, another LEC or CLEC in the BellSouth region or a LEC outside the BellSouth region.
- 6. BellSouth will perform invoice sequence checking, standard EMI format editing, and balancing of message data with the EMI trailer record counts on all data received from GNAPS.
- 7. All data received from GNAPS that is to be processed or billed by another LEC or CLEC within the BellSouth region will be distributed to that LEC or CLEC in accordance with the agreement(s) which may be in effect between BellSouth and the involved LEC or CLEC.
- 8. All data received from GNAPS that is to be placed on the CMDS network for distribution outside the BellSouth region will be handled in accordance with the

agreement(s) which may be in effect between BellSouth and its connecting contractor (currently Telcordia (formerly BellCore)).

- 9. BellSouth will receive messages from the CMDS network that are destined to be processed by GNAPS and will forward them to GNAPS on a daily basis.
- 10. Transmission of message data between BellSouth and GNAPS will be via CONNECT:Direct.
- 11. All messages and related data exchanged between BellSouth and GNAPS will be formatted in accordance with accepted industry standards for EMI formatted records and packed between appropriate EMI header and trailer records, also in accordance with accepted industry standards.
- 12. GNAPS will ensure that the recorded message detail necessary to recreate files provided to BellSouth will be maintained for back-up purposes for a period of three (3) calendar months beyond the related message dates.
- 13. Should it become necessary for GNAPS to send data to BellSouth more than sixty (60) days past the message date(s), GNAPS will notify BellSouth in advance of the transmission of the data. If there will be impacts outside the BellSouth region, BellSouth will work with its connecting contractor and GNAPS to notify all affected Parties.
- 14. In the event that data to be exchanged between the two Parties should become lost or destroyed, both Parties will work together to determine the source of the problem. Once the cause of the problem has been jointly determined and the responsible Party (BellSouth or GNAPS) identified and agreed to, the company responsible for creating the data (BellSouth or GNAPS) will make every effort to have the affected data restored and retransmitted. If the data cannot be retrieved, the responsible Party will be liable to the other Party for any resulting lost revenue. Lost revenue may be a combination of revenues that could not be billed to the end users and associated access revenues. Both Parties will work together to estimate the revenue amount based upon historical data through a method mutually agreed upon. The resulting estimated revenue loss will be paid by the responsible Party to the other Party within three (3) calendar months of the date of problem resolution, or as mutually agreed upon by the Parties.
- 15. Should an error be detected by the EMI format edits performed by BellSouth on data received from GNAPS, the entire pack containing the affected data will not be

processed by BellSouth. BellSouth will notify GNAPS of the error condition. GNAPS will correct the error(s) and will resend the entire pack to BellSouth for processing. In the event that an out-of-sequence condition occurs on subsequent packs, GNAPS will resend these packs to BellSouth after the pack containing the error has been successfully reprocessed by BellSouth.

- 16. In association with message distribution service, BellSouth will provide GNAPS with associated intercompany settlements reports (CATS and NICS) as appropriate.
- 17. In no case shall either Party be liable to the other for any direct or consequential damages incurred as a result of the obligations set out in this agreement.
- 18. <u>RAO Compensation</u>
- 18.1 Rates for message distribution service provided by BellSouth for GNAPS are as set forth in Exhibit A to this Attachment.
- 18.2 Rates for data transmission associated with message distribution service are as set forth in Exhibit A to this Attachment.
- 18.3 Data circuits (private line or dial-up) will be required between BellSouth and GNAPS for the purpose of data transmission. Where a dedicated line is required, GNAPS will be responsible for ordering the circuit, overseeing its installation and coordinating the installation with BellSouth. GNAPS will also be responsible for any charges associated with this line. Equipment required on the BellSouth end to attach the line to the mainframe computer and to transmit successfully ongoing will be negotiated on a case by case basis. Where a dial-up facility is required, dial circuits will be installed in the BellSouth data center by BellSouth and the associated charges assessed to GNAPS. Additionally, all message toll charges associated with the use of the dial circuit by GNAPS will be the responsibility of GNAPS. Associated equipment on the BellSouth end, including a modern, will be negotiated on a case by case basis between the Parties.
- 18.4 All equipment, including modems and software, that is required on the GNAPS end for the-purpose of data transmission will be the responsibility of GNAPS.
- 19. Intercompany Settlements Messages
- 19.1 This Section addresses the settlement of revenues associated with traffic originated from or billed by GNAPS as a facilities based provider of local exchange

Attachment 1 Page 32 EXHIBIT D

telecommunications services outside the BellSouth region. Only traffic that originates in one Bell operating territory and bills in another Bell operating territory is included. Traffic that originates and bills within the same Bell operating territory will be settled on a local basis between GNAPS and the involved company(ies), unless that company is participating in NICS.

- 19.2 Both traffic that originates outside the BellSouth region by GNAPS and is billed within the BellSouth region, and traffic that originates within the BellSouth region and is billed outside the BellSouth region by GNAPS, is covered by this Agreement (CATS). Also covered is traffic that either is originated by or billed by GNAPS, involves a company other than GNAPS, qualifies for inclusion in the CATS settlement, and is not originated or billed within the BellSouth region (NICS).
- 19.3 Once GNAPS is operating within the BellSouth territory, revenues associated with calls originated and billed within the BellSouth region will be settled via Telcordia (formerly BellCore)'s, its successor or assign, NICS system.
- 19.4 BellSouth will receive the monthly NICS reports from Telcordia (formerly BellCore), its successor or assign, on behalf of GNAPS. BellSouth will distribute copies of these reports to GNAPS on a monthly basis.
- 19.5 BellSouth will receive the monthly Calling Card and Third Number Settlement System (CATS) reports from Telcordia (formerly BellCore), its successor or assign, on behalf of GNAPS. BellSouth will distribute copies of these reports to GNAPS on a monthly basis.
- 19.6 BellSouth will collect the revenue earned by GNAPS from the Bell operating company in whose territory the messages are billed (CATS), less a per message billing and collection fee of five cents (\$0.05), on behalf of GNAPS. BellSouth will remit the revenue billed by GNAPS to the Bell operating company in whose territory the messages originated, less a per message billing and collection fee of five cents (\$0.05), on behalf on GNAPS. These two amounts will be netted together by BellSouth and the resulting charge or credit issued to GNAPS via a monthly Carrier Access Billing System (CABS) miscellaneous bill.
- 19.7 BellSouth will collect the revenue earned by GNAPS within the BellSouth territory from another CLEC also within the BellSouth territory (NICS) where the messages are billed, less a per message billing and collection fee of five cents (\$0.05), on behalf of GNAPS. BellSouth will remit the revenue billed by GNAPS within the BellSouth region to the CLEC also within the BellSouth region, where the messages originated,

Attachment 1 Page 33 EXHIBIT D

less a per message billing and collection fee of five cents (\$0.05). These two amounts will be netted together by BellSouth and the resulting charge or credit issued to GNAPS via a monthly Carrier Access Billing System (CABS) miscellaneous bill.

•

BellSouth and GNAPS agree that monthly netted amounts of less than fifty dollars (\$50.00) will not be settled.

Version1Q00:3/6/00

59 of 452

•

_ ·

Optional Daily Usage File

- 1. Upon written request from GNAPS, BellSouth will provide the Optional Daily Usage File (ODUF) service to GNAPS pursuant to the terms and conditions set forth in this section.
- 2. GNAPS shall furnish all relevant information required by BellSouth for the provision of the Optional Daily Usage File.
- 3. The Optional Daily Usage Feed will contain billable messages that were carried over the BellSouth Network and processed in the BellSouth Billing System, but billed to a GNAPS customer.

Charges for delivery of the Optional Daily Usage File will appear on GNAPS' monthly bills. The charges are as set forth in Exhibit A to this Attachment.

- 4. The Optional Daily Usage Feed will contain both rated and unrated messages. All messages will be in the standard Alliance for Telecommunications Industry Solutions (ATIS) EMI record format.
- 5. Messages that error in GNAPS's billing system will be the responsibility of GNAPS. If, however, GNAPS should encounter significant volumes of errored messages that prevent processing by GNAPS within its systems, BellSouth will work with the to determine the source of the errors and the appropriate resolution.
- 6. The following specifications shall apply to the Optional Daily Usage Feed.
- 6.1 Usage To Be Transmitted
- 6.1.1 The following messages recorded by BellSouth will be transmitted to GNAPS:
 - Message recording for per use/per activation type services (examples: Three Way Calling, Verify, Interrupt, Call Return, ETC.)
 - Measured billable Local
 - Directory Assistance messages
 - IntraLATA Toll
 - WATS & 800 Service
 - N11

- Information Service Provider Messages
- Operator Services Messages
- Operator Services Message Attempted Calls (UNE only)
- Credit/Cancel Records
- Usage for Voice Mail Message Service
- 6.1.2 Rated Incollects (originated in BellSouth and from other companies) can also be on Optional Daily Usage File. Rated Incollects will be intermingled with BellSouth recorded rated and unrated usage. Rated Incollects will not be packed separately.
- 6.1.3 BellSouth will perform duplicate record checks on records processed to Optional Daily Usage File. Any duplicate messages detected will be deleted and not sent to GNAPS.
- 6.1.4 In the event that GNAPS detects a duplicate on Optional Daily Usage File they receive from BellSouth, GNAPS will drop the duplicate message (GNAPS will not return the duplicate to BellSouth).
- 6.2 <u>Physical File Characteristics</u>
- 6.2.1 The Optional Daily Usage File will be distributed to GNAPS via an agreed medium with CONNECT:Direct being the preferred transport method. The Daily Usage Feed will be a variable block format (2476) with an LRECL of 2472. The data on the Daily Usage Feed will be in a non-compacted EMI format (175 byte format plus modules). It will be created on a daily basis (Monday through Friday except holidays). Details such as dataset name and delivery schedule will be addressed during negotiations of the distribution medium. There will be a maximum of one dataset per workday per OCN.
- 6.2.2 Data circuits (private line or dial-up) may be required between BellSouth and GNAPS for the purpose of data transmission. Where a dedicated line is required, GNAPS will be responsible for ordering the circuit, overseeing its installation and coordinating the installation with BellSouth. GNAPS will also be responsible for any charges associated with this line. Equipment required on the BellSouth end to attach the line to the mainframe computer and to transmit successfully ongoing will be negotiated on a case by case basis. Where a dial-up facility is required, dial circuits will be installed in the BellSouth data center by BellSouth and the associated charges assessed to GNAPS. Additionally, all message toll charges associated with the use of the dial circuit by

GNAPS will be the responsibility of GNAPS. Associated equipment on the BellSouth end, including a modem, will be negotiated on a case by case basis between the parties. All equipment, including modems and software, that is required on GNAPS end for the purpose of data transmission will be the responsibility of GNAPS.

6.3 <u>Packing Specifications</u>

- 6.3.1 A pack will contain a minimum of one message record or a maximum of 99,999 message records plus a pack header record and a pack trailer record. One transmission can contain a maximum of 99 packs and a minimum of one pack.
- 6.3.2 The OCN, From RAO, and Invoice Number will control the invoice sequencing. The From RAO will be used to identify to GNAPS which BellSouth RAO that is sending the message. BellSouth and GNAPS will use the invoice sequencing to control data exchange. BellSouth will be notified of sequence failures identified by GNAPS and resend the data as appropriate.

THE DATA WILL BE PACKED USING ATIS EMI RECORDS.

- 6.4 Pack Rejection
- 6.4.1 GNAPS will notify BellSouth within one business day of rejected packs (via the mutually agreed medium). Packs could be rejected because of pack sequencing discrepancies or a critical edit failure on the Pack Header or Pack Trailer records (i.e. out-of-balance condition on grand totals, invalid data populated). Standard ATIS EMI Error Codes will be used. GNAPS will not be required to return the actual rejected data to BellSouth. Rejected packs will be corrected and retransmitted to GNAPS by BellSouth.

6.5 <u>Control Data</u>

GNAPS will send one confirmation record per pack that is received from BellSouth. This confirmation record will indicate GNAPS received the pack and the acceptance or rejection of the pack. Pack Status Code(s) will be populated using standard ATIS EMI error codes for packs that were rejected by GNAPS for reasons stated in the above section.

- 6.6 <u>Testing</u>
- 6.6.1 Upon request from GNAPS, BellSouth shall send test files to GNAPS for the Optional Daily Usage File. The parties agree to review and discuss the file's content and/or format. For testing of usage results, BellSouth shall request that GNAPS set up a production (LIVE) file. The live test may consist of GNAPS's employees making test

calls for the types of services GNAPS requests on the Optional Daily Usage File. These test calls are logged by GNAPS, and the logs are provided to BellSouth. These logs will be used to verify the files. Testing will be completed within 30 calendar days from the date on which the initial test file was sent.

.

Version1Q00:3/6/00

Enhanced Optional Daily Usage File

- 1. Upon written request from GNAPS, BellSouth will provide the Enhanced Optional Daily Usage File (EODUF) service to GNAPS pursuant to the terms and conditions set forth in this section. EODUF will only be sent to existing ODUF subscribers who request the EODUF option.
- 2. The GNAPS shall furnish all relevant information required by BellSouth for the provision of the Enhanced Optional Daily Usage File.
- 3. The Enhanced Optional Daily Usage File (EODUF) will provide usage data for local calls originating from resold Flat Rate Business and Residential Lines.
- 4. Charges for delivery of the Enhanced Optional Daily Usage File will appear on GNAPSs' monthly bills. The charges are as set forth in Exhibit A to this Attachment.
- 5. All messages will be in the standard Alliance for Telecommunications Industry Solutions (ATIS) EMI record format.
- 6. Messages that error in the billing system of GNAPS will be the responsibility of GNAPS. If, however, GNAPS should encounter significant volumes of errored messages that prevent processing by GNAPS within its systems, BellSouth will work with GNAPS to determine the source of the errors and the appropriate resolution.
- 7. The following specifications shall apply to the Optional Daily Usage Feed.
- 7.1 <u>Usage To Be Transmitted</u>
- 7.1.1 The following messages recorded by BellSouth will be transmitted to GNAPS:

Customer usage data for flat rated local call originating from GNAPS's end user lines (1FB or 1FR). The EODUF record for flat rate messages will include:

Date of Call From Number To Number Connect Time Conversation Time Method of Recording From RAO Rate Class Message Type Billing Indicators Bill to Number

- 7.1.2 BellSouth will perform duplicate record checks on EODUF records processed to Optional Daily Usage File. Any duplicate messages detected will be deleted and not sent to GNAPS.
- 7.1.3 In the event that GNAPS detects a duplicate on Enhanced Optional Daily Usage File they receive from BellSouth, GNAPS will drop the duplicate message (GNAPS will not return the duplicate to BellSouth).

7.2 <u>Physical File Characteristics</u>

- 7.2.1 The Enhanced Optional Daily Usage Feed will be distributed to GNAPS over their existing Optional Daily Usage File (ODUF) feed. The EODUF messages will be intermingled among GNAPS's Optional Daily Usage File (ODUF) messages. The EODUF will be a variable block format (2476) with an LRECL of 2472. The data on the EODUF will be in a non-compacted EMI format (175 byte format plus modules). It will be created on a daily basis (Monday through Friday except holidays).
- 7.2.2 Data circuits (private line or dial-up) may be required between BellSouth and GNAPS for the purpose of data transmission. Where a dedicated line is required, GNAPS will be responsible for ordering the circuit, overseeing its installation and coordinating the installation with BellSouth. GNAPS will also be responsible for any charges associated with this line. Equipment required on the BellSouth end to attach the line to the mainframe computer and to transmit successfully ongoing will be negotiated on a case by case basis. Where a dial-up facility is required, dial circuits will be installed in the BellSouth data center by BellSouth and the associated charges assessed to GNAPS. Additionally, all message toll charges associated with the use of the dial circuit by GNAPS will be the responsibility of GNAPS. Associated equipment on the BellSouth end, including a modern, will be negotiated on a case by case basis between the parties. All equipment, including moderns and software, that is required on GNAPS's end for the purpose of data transmission will be the responsibility of GNAPS.
- 7.3 Packing Specifications
- 7.3.1 A pack will contain a minimum of one message record or a maximum of 99,999 message records plus a pack header record and a pack trailer record. One transmission can contain a maximum of 99 packs and a minimum of one pack.
- 7.3.2 The Operating Company Number (OCN), From Revenue Accounting Office (RAO), and Invoice Number will control the invoice sequencing. The From RAO will be used to identify to GNAPS which BellSouth RAO that is sending the message. BellSouth and GNAPS will use the invoice sequencing to control data exchange. BellSouth will be notified of sequence failures identified by GNAPS and resend the data as appropriate.

Version1Q00:3/6/00

í

Attachment 1 Page 41 EXHIBIT F

THE DATA WILL BE PACKED USING ATIS EMI RECORDS.

.

Version1Q00:3/6/00

• •

--- ·

.

Attachment 1 Exhibit G Rates - Page 1

BELLSOUTH/GNAPS RATES ODUF/EDOUF/CMDS

RATES BY STATE

| | - 1 | | 1 | | | T | 1 | 1 | Τ | 1 |
|---|------|-------------|-------------|-------------|-------------|-------------|-------------|-------------|----------------------|-----------|
| ESCRIPTION | USOC | AL | FL | GA | КҮ | LA | MS | NĆ | SC | TN |
| DUF/EOUU-/CMUS | | | | | | 100.000.000 | | | 1999-1996 or 1,00000 | |
| DUF; Recording, per message | N/A | \$0 0002 | \$0 008 | \$0.008 | \$0 0008611 | \$0 00019 | \$0 0001179 | \$0 008 | \$0.0002662 | \$0 008 |
| DUF: Message Processing, per message | N/A | \$0 0033 | \$0.004 | \$0 004 | \$0 0032357 | \$0.0024 | \$0 0032089 | \$0,004 | \$0 0032344 | \$0.004 |
| DOUF: Message Processing, per message | N/A | \$0.004 | \$0.004 | \$0 004 | \$0 004 | \$0.004 | \$0.004 | \$0.004 | \$0 004 | \$0.004 |
| MDS: Message Processing, per message | N/A | \$0.004 | \$0.004 | \$0 004 | \$0.004 | \$0 004 | \$0.004 | \$0.004 | \$0.004 | \$0 004 |
| DUF: Message Processing, per magnetic tage provisioned | N/A | \$55.19 | \$54.95 | \$54 95 | \$55.68 | \$47 30 | \$54.62 | \$54 95 | \$54 72 | \$54 95 |
| DDUF: Message Processing, per magnetic tape provisioned | N/A | \$47 30 | \$47.30 | \$47.30 | \$47 30 | \$47.30 | \$47.30 | \$47 30 | \$47.30 | \$47 30 |
| DUF: Data Transmission (CONNECT.DIRECT), per message | N/A | \$0.00004 | \$0.001 | \$0.001 | \$0 0000365 | \$0 00003 | \$0.0000354 | \$0.001 | \$0 0000357 | \$0 001 |
| DDUF: Data Transmission (CONNECT:DIRECT), per message | N/A | \$0.0000364 | \$0 0000364 | \$0 0000364 | \$0 0000364 | \$0.0000364 | \$0 0000364 | \$0 0000364 | \$0 0000364 | \$0 00003 |
| MDS: Data Transmission (CONNECT:DIRECT), per message | N/A | \$0.001 | \$0.001 | \$0.001 | \$0 001 | \$0.001 | \$0.001 | \$0.001 | \$0 001 | \$0 001 |
| /olume and term arrangements are also available. | | | | | | | | | | <u>!</u> |

.

Attachment 2 Page 1

Attachment 2

Network Elements and Other Services

Version 1Q00:3/6/00

· -- ·

•

TABLE OF CONTENTS

.

| 1. | INTRODUCTION |
|-------------|--|
| 2. DEV | UNBUNDLED LOOPS, INTEGRATED DIGITAL LOOP CARRIERS, NETWORK INTERFACES ICE, UNBUNDLED LOOP CONCENTRATION (ULC) SYSTEM, SUB LOOPS AND DARK FIBER. 5 |
| 3. | SWITCHING 19 |
| 4. | ENHANCED EXTENDED LINK (EEL) |
| 5. | PORT/LOOP COMBINATIONS |
| 6 | TRANSPORT AND DARK FIBER |
| 7 | BELLSOUTH SWA 8XX TOLL FREE DIALING TEN DIGIT SCREENING SERVICE 44 |
| 8 | LINE INFORMATION DATABASE (LIDB) 46 |
| 9 | SIGNALING |
| 10. ASSI | OPERATOR CALL PROCESSING, INWARD OPERATOR SERVICES AND DIRECTORY ISTANCE SERVICES |
| 11. | CALLING NAME (CNAM) DATABASE SERVICE 65 |
| 12. | BASIC 911 AND E911 |
| 13. | TRUE-UP |
| LID | B Storage AgreementExhibit |
| | Α |
| CN | AM Database ServicesExhibit |
| B | |
| Rat | esExhibit |
| С | |

ACCESS TO NETWORK ELEMENTS AND OTHER SERVICES

1. Introduction

- 1.1. This Attachment sets forth the unbundled network elements and combinations of unbundled network elements that BellSouth agrees to offer to GNAPS in accordance with its obligations under Section 251(c)(3) of the Act. The specific terms and conditions that apply to the unbundled network elements are described below in this Attachment 2. The price for each unbundled network element and combination of unbundled Network Elements are set forth in Exhibit A of this Agreement. As an option, deaveraged rates, where available, are included in Exhibit A. Where deaveraged rates are available, GNAPS is required to choose either deaveraged rates, which are zone specific, or statewide rates.
- 1.2. For purposes of this Agreement, "Network Element" is defined to mean a facility or equipment provided by BellSouth on an unbundled basis as is used by the CLEC in the provision of a telecommunications service. These unbundled network elements will be consistent with the requirements of the FCC 319 rule. For purposes of this Agreement, combinations of Network Elements shall be referred to as "Combinations."
- 1.2.1. Except as otherwise required by law, BellSouth shall not impose limitation restrictions or requirements or request for the use of the network elements or combinations that would impair the ability of GNAPS to offer telecommunications service in the manner GNAPS intends.
- 1.2.2. Except upon request by GNAPS, BellSouth shall not separate requested network elements that BellSouth currently combines.
- 1.2.2.1. Unless otherwise ordered by an appropriate state or federal regulatory agency, currently combined Network Elements are defined as elements that are already combined within BellSouth's network to a given location.
- 1.3. BellSouth shall, upon request of GNAPS, and to the extent technically feasible, provide to GNAPS access to its network elements for the provision of GNAPS's telecommunications service. If no rate is identified in the contract, the rate for the specific service or function will be as set forth in applicable BellSouth tariff or as negotiated by the Parties upon request by either Party.
- 1.4. GNAPS may purchase network elements and other services from BellSouth for the purpose of combining such network elements in any manner GNAPS chooses to provide telecommunication services to its intended users, including recreating existing

BellSouth services. The network elements shall be provided as set forth in this Attachment.

- 1.5. Subject to applicable and effective FCC Rules and Orders as well as effective State Commission Orders, BellSouth will offer combinations of network elements pursuant to such orders. BellSouth will provide the following combined network elements for purchase by GNAPS. The rate of the following combined network elements is the sum of the individual element prices as set forth in this Attachment. Order Coordination as defined in Section 2 of Attachment 2 of this Agreement is available for each of these combinations:
 - SL2 loop and cross connect
 - Port and cross connect
 - Port and cross connect and common (shared) transport
 - Port and vertical features
 - SL2 Loop with loop concentration
 - Port and common (shared) transport
 - SL2 Loop and LNP
- 1.6. BellSouth shall comply with the requirements as set forth in the technical references within Attachment 2 to the extent that they are consistent with the greater of BellSouth's actual performance or applicable industry standards.
- 1.7. In the event that any effective legislative, regulatory, judicial or other legal action modifies or redefines the "Network Elements" in a manner which materially affects the terms of this Attachment or the Network Elements and/or prices set forth herein, either Party may, on thirty (30) days written notice, require renegotiation of such terms, and the Parties shall renegotiate in good faith such new terms in accordance with such legislative, regulatory, judicial or other legal action. In the event such new terms are not renegotiated within ninety (90) days after the notice for renegotiation, either Party may petition the Commission for resolution of the dispute between the Parties. Each Party reserves the right to seek judicial review of any Commission ruling concerning this Attachment.
- 1.8. GNAPS will adopt and adhere to the standards contained in the applicable CLEC Work Center Operational Understanding Agreement regarding maintenance and installation of service.
- 1.9. Standards for Network Elements
- 1.9.1 BellSouth shall comply with the requirements set forth in the technical references, as well as any performance or other requirements identified in this Agreement, to the extent that they are consistent with the greater of BellSouth's actual performance or applicable industry standards.

1.9.2 If one or more of the requirements set forth in this Agreement are in conflict, the parties shall mutually agree on which requirement shall apply. If the parties cannot reach agreement, the dispute resolution process set forth in Section 12 of the General Terms and Conditions of this Agreement, incorporated herein by this reference, shall apply.

2. Unbundled Loops, Integrated Digital Loop Carriers, Network Interfaces Device, Unbundled Loop Concentration (ULC) System, Sub loops and Dark Fiber

All of the negotiated rates, terms and conditions set forth in this Section pertain to the provision of unbundled loops.

2.1 Unbundled Loops

- 2.1.1 <u>Definition</u>
- 2.1.2 The local loop network element ("Loop(s)") is defined as a transmission facility between a distribution frame (or its equivalent) in BellSouth's central office and the loop demarcation point at an end-user customer premises, including inside wire owned by BellSouth. The local loop network element includes all features, functions, and capabilities of the transmission facilities, including dark fiber and attached electronics (except those used for the provision of advanced services, such as Digital Subscriber Line Access Multiplexers) and line conditioning. The loop shall include the use of all test access functionality, including without limitation, smart jacks, for both voice and data.
- 2.1.3 The provisioning of service to a CLEC will require cross-office cabling and crossconnections within the central office to connect the loop to a local switch or to other transmission equipment in collocation space. These cross-connects are a separate element and are not considered a part of the loop.
- 2.1.4 BellSouth Order Coordination referenced in Attachment 2 includes two types: "Order Coordination" and "Order Coordination Time Specific."
- 2.1.5 "Order Coordination" refers to standard BellSouth service order coordination involving SL2 voice loops and all digital loops. Order coordination for physical conversions will be scheduled at BellSouth's discretion during normal working hours on the committed due date and GNAPS advised.
- 2.1.6 "Order Coordination Time Specific" refers to service order coordination in which GNAPS requests a specific time for a service order conversion to take place. Loops on a single service order of 14 or more loops will be provisioned on a project basis. This is a chargeable option for any coordinated order and is billed in addition to the OC charge. GNAPS may specify a time between 9:00 a.m. and 4:00 p.m. (location time) Monday through Friday (excluding holidays). If GNAPS specifies a time outside

this window, or selects a time or quantity of loops that requires BellSouth technicians to work outside normal work hours, overtime charges will apply in addition to the OC and OC-TS charges. Overtime charges will be applied according to actual costs based on type of force group required to perform the work, overtime hours worked and any special circumstances.

- 2.1.7 Where facilities are available, BellSouth will install loops within a 5-7 business days interval. For orders of 14 or more loops, the installation will be handled on a project basis and the intervals will be set by the BellSouth project manager for that order. Some loops require a Service Inquiry (SI) to determine if facilities are available prior to issuing the order. The interval for the SI process is separate from the installation interval. For expedite requests by GNAPS, expedite charges will apply for intervals less than 5 days. The charges outlined in BellSouth's FCC # 1 Tariff, Section 5.1.1, will apply. If GNAPS cancels an order for network elements and other services, any costs incurred by BellSouth in conjunction with the provisioning of that order will be recovered in accordance with FCC #1 Tariff, Section 5.4.
- 2.1.8 If GNAPS modifies an order after being sent a Firm Order Confirmation (FOC) from BellSouth, any costs incurred by BellSouth to accommodate the modification will be reimbursed by GNAPS.
- 2.1.9 BellSouth will offer Unbundled Voice Loops (UVL) in two different service levels -Service Level One (SL1) and Service Level Two (SL2).
- 2.1.10 SL1 loops will be non-designed, will not have test points, and will not come with any Order Coordination (OC) or engineering information/circuit make-up data. Upon issuance of an order in the service order system, SL1 loops will be activated on the due date in the same manner and time frames that BellSouth normally activates POTStype loops for its customers. If GNAPS requests work to be done for SL1s that requires BellSouth technicians to work outside normal work hours, overtime charges will be applied according to actual costs based on type of force group required to perform the work, overtime hours worked and any special circumstances.
- 2.1.11 SL2 loops shall have test points, with or without conditioning, will be designed with a design layout record provided to GNAPS, and will be provided with OC. The OC feature will allow GNAPS to coordinate the installation of the loop with the disconnect of an existing customer's service and/or number portability service. In these cases, BellSouth will perform the order conversion with standard order coordination at its discretion during normal work hours.
- 2.1.12 BellSouth will also offer Unbundled Digital Loops (UDL). They will be designed, will be provisioned with test points (where appropriate), and will come standard with Order Coordination and a Design Layout Record (DLR).

- 2.1.13 As a chargeable option on all loops except UVL-SL1 and UCL, BellSouth will offer Order Coordination - Time Specific (OC-TS). This will allow GNAPS the ability to specify the time that the coordinated conversion takes place. The OC-TS charge for orders due on the same day at the same location will be applied on a per Local Service Request (LSR) basis.
- 2.1.14 GNAPS will be responsible for testing and isolating troubles on the loops. Once GNAPS has isolated a trouble to the BellSouth provided loop, GNAPS will issue a trouble to BellSouth on the loop. BellSouth will take the actions necessary to repair the loop if a trouble actually exists. BellSouth will repair these loops in the same time frames that BellSouth repairs similarly situated loops to its customers.
- 2.1.15 If GNAPS reports a trouble on SL1 loops and no trouble actually exists, BellSouth will charge GNAPS for any dispatching and testing (both inside and outside the CO) required by BellSouth in order to confirm the loop's working status.
- 2.1.16 If GNAPS reports a trouble on SL2 loops and no trouble actually exists, BellSouth will charge GNAPS for any dispatching and testing, (outside the CO) required by BellSouth in order to confirm the loop's working status.
- 2.1.17 In addition to the UVLs and UDLs, BellSouth shall make available an Unbundled Copper Loop (UCL). The UCL will be a copper twisted pair loop that is unencumbered by any intervening equipment (e.g., filters, load coils, range extenders, digital loop carrier, or repeaters). The UCL will be offered in two versions Short and Long. A short UCL (18 kft or less) will be provisioned according to Resistance Design parameters. The long UCL (beyond 18kft) will be used when a CLEC wants to condition copper loops longer than 18kft by removing load coils and other intervening equipment. BST will only ensure electrical continuity and balance relative to tip and ring on UCLs.
- 2.1.18 The UCL will be a designed circuit, with or without conditioning, provisioned with a test point and come standard with a DLR. OC will be offered as a chargeable option on all UCL loops. Order Coordination Time Specific (OC-TS) will not be offered on UCLs.
- 2.1.19 The UCL is a dry cooper loop and is not intended to support any particular telecommunications service. GNAPS may use the UCL loop for a variety of services, including xDSL (e.g., ADSL and HDSL) services, by attaching appropriate terminal equipment of GNAPS's choosing. GNAPS will determine the type of service that will be provided over the loop.
- 2.1.20 Because the UCL loop shall be an unbundled loop offering that is separate and distinct from BellSouth's ADSL and HDSL capable loop offerings, CLEC agrees that

BellSouth's UCL loop will not be held to the service level and performance expectations that apply to its ADSL and HDSL unbundled loop offerings. BellSouth shall only be obligated to maintain copper continuity and provide balance relative to tip and ring on UCL loops.

- 2.1.21 The UCL loop shall be provided to CLEC in accordance with BellSouth's Technical Reference 73600.
- 2.1.22 <u>Technical Requirements</u>
- 2.1.22.1 To the extent available within BellSouth's Network at a particular location, BellSouth will offer loops capable of supporting telecommunications services such as: POTS, Centrex, basic rate ISDN, analog PBX, voice grade private line, ADSL, HDSL, DS1 and digital data (up to 64 kb/s). If a requested loop type is not available, then the CLEC can use the Special Construction process to request that BellSouth place facilities or otherwise modify facilities in order to meet GNAPS's request.
- 2.1.22.2 GNAPS will be responsible for providing BellSouth with a Service Profile Identifier (SPID) associated with a particular ISDN-capable loop and end user. With the SPID, BellSouth will be able to adequately test the circuit and ensure that it properly supports ISDN service.
- 2.1.22.3 The loop will support the transmission, signaling, performance and interface requirements of the services described in 2.1.3 above. It is recognized that the requirements of different services are different, and that a number of types or grades of loops are required to support these services. Services provided over the loop by GNAPS will be consistent with industry standards and BellSouth's TR73600.
- 2.1.22.4 GNAPS may utilize the unbundled loops to provide any telecommunication service it wishes. However, BellSouth will only provision, maintain and repair the loops to the standards that are consistent with the type of loop ordered. For example, if GNAPS orders an ISDN-capable loop but wants to use the loop for a service other than ISDN, BellSouth will only support that the loop is capable of providing ISDN service. For non-service specific loops (e.g. UCL, loops modified by GNAPS using the Special Construction process), BellSouth will only support that the loop has copper continuity and balanced tip-and-ring.
- 2.1.22.5 In some instances, GNAPS will require access to a copper twisted pair loop unfettered by any intervening equipment (e.g., filters, load coils, range extenders, etc.), so that GNAPS can use the loop for a variety of services by attaching appropriate terminal equipment at the ends. GNAPS will determine the type of service that will be provided over the loop. In some cases, GNAPS may be required to pay additional charges for the removal of certain types of equipment. BellSouth's Special Construction process will be used to determine the costs and feasibility of these activities.

- 2.1.22.6 In cases in which GNAPS has requested that BellSouth remove equipment from the BellSouth loop, BellSouth will no longer be expected to maintain and repair the loop to the standards specified for that loop type in the TR73600 and other standards referenced in this Agreement. BellSouth will only support that these loops provide electrical continuity and balance relative to tip-and-ring.
- 2.1.22.7 GNAPS, in performance of its obligations pursuant to the preceding Section, shall maintain records that will reflect that pursuant to GNAPS's request BellSouth has removed certain equipment from BellSouth provided loops and as such the loop may not perform within the technical specifications associated with that loop type. GNAPS will not report to BellSouth troubles on said loops where the loops are not performing within the technical specifications of that loop type.
- 2.1.22.8 In addition, GNAPS recognizes there may be instances where a loop modified in this manner may be subjected to normal network configuration changes that may cause the circuit characteristics to be changed and may create an outage of the service that GNAPS has placed on the loop. If this occurs, BellSouth will work cooperatively with GNAPS to restore the circuit to its previous modified status as quickly as possible. GNAPS will pay the Time and Materials costs associated with BellSouth's work efforts needed to bring the loop back to its previous modified status.
- 2.1.22.9 The loop shall be provided to GNAPS in accordance with BellSouth's TR73600 Unbundled Local Loop Technical Specification and applicable industry standard technical references.

2.2 Loop Conditioning

- 2.2.1 Subject to applicable and effective FCC rules and orders, BellSouth shall condition loops, as requested by GNAPS, whether or not BellSouth offers advanced services to the End User on that loop.
- 2.2.2 Loop conditioning is defined as the removal from the loop of any devices that may diminish the capability of the loop to deliver high-speed switched wireline telecommunications capability, including xDSL service. Such devices include, but are not limited to, bridge taps, low pass filters, and range extenders.
- 2.2.3 BellSouth shall recover the cost of line conditioning requested by GNAPS through a recurring charge and/or nonrecurring charge(s) in accordance with the FCC's forward-looking pricing principles promulgated pursuant to section 252 (d) (1) of the Act and in compliance with FCC Rule 52.507 (e).

2.3. Integrated Digital Loop Carriers

2.3.1 Where BellSouth uses Integrated Digital Loop Carrier (IDLC) systems to provide the local loop and BellSouth has a suitable alternate facility available, BellSouth will make arrangements to permit GNAPS to order a contiguous local loop. To the extent it is technically feasible, these arrangements will provide GNAPS with the capability to serve end users at a level that is at parity with the level of service BellSouth provides its customers. If no alternate facility is available, BellSouth will utilize its Special Construction (SC) process to determine the additional costs required to provision the loop facilities. GNAPS will then have the option of paying the one-time SC rates to place the loop facilities or GNAPS may chose some other method of providing service to the end-user (e.g., Resale, private facilities, etc.).

2.4 Network Interface Device

2.4.1 <u>Definition</u>

The NID is defined as any means of interconnection of end-user customer premises wiring to BellSouth's distribution plant, such as a cross-connect device used for that purpose. The NID is a single-line termination device or that portion of a multiple-line termination device required to terminate a single line or circuit at the premises. The NID features two independent chambers or divisions that separate the service provider's network from the End User's on-premises wiring. Each chamber or division contains the appropriate connection points or posts to which the service provider and the End User each make their connections. The NID provides a protective ground connection and is capable of terminating cables such as twisted pair cable.

- 2.4.2. BellSouth shall permit GNAPS to connect GNAPS's loop facilities to on-premises wiring through the BellSouth NID or at any other technically feasible point.
- 2.4.3 Access to Network Interface Device (NID)
- 2.4.3.1. Due to the wide variety of NIDs utilized by BellSouth (based on subscriber size and environmental considerations), GNAPS may access the on-premises wiring by any of the following means: BellSouth shall allow GNAPS to connect its loops directly to BellSouth's multi-line residential NID enclosures that have additional space and are not used by BellSouth or any other telecommunications carriers to provide service to the premise. GNAPS agrees to install compatible protectors and test jacks and to maintain the protection system and equipment and to indemnify BellSouth pursuant to Section 8 of the General Terms and Conditions of this Agreement.
- 2.4.3.2. Where an adequate length of on-premises wiring is present and environmental conditions permit, either Party may remove the on-premises wiring from the other Party's NID and connect that wire to that Party's own NID; or

- 2.4.3.3. Enter the subscriber access chamber or "side" of "dual chamber" NID enclosures for the purpose of extending a connecterized or spliced jumper wire from the on-premises wiring through a suitable "punch-out" hole of such NID enclosures; or
- 2.4.3.4. Request BellSouth to make other rearrangements to the on-premises wiring terminations or terminal enclosure on a time and materials cost basis to be charged to the requesting Party (i.e., GNAPS, its agent, the building owner or the subscriber). Such charges will be billed to the requesting Party.
- 2.4.3.5. In no case shall either Party remove or disconnect the other Party's loop facilities from either Party's NIDs, enclosures, or protectors, without state regulatory requirement, without providing prior notice to the other Party, and without appropriately capping off and guarding the other Party's loop. In such cases, it shall be the responsibility of the disconnecting party to properly ground the other party's loop, maintain the NID, and assume full liability for its action and any adverse consequences.
- 2.4.3.6. In no case shall either Party remove or disconnect ground wires from BellSouth's NIDs, enclosures, or protectors.
- 2.4.3.7. In no case shall either Party remove or disconnect NID modules, protectors, or terminals from BellSouth's NID enclosures.
- 2.4.3.8. Due to the wide variety of NID enclosures and outside plant environments BellSouth will work with GNAPS to develop specific procedures to establish the most effective means of implementing this Section, 2.4.3.
- 2.4.4 <u>Technical Requirements</u>
- 2.4.4.1 The NID shall provide an accessible point of interconnection and shall maintain a connection to ground.
- 2.4.4.2 The NID shall be capable of transferring electrical analog or digital signals between the subscriber's inside wiring and the Distribution Media and/or cross connect to GNAPS's NID, consistent with the NID's function at the Effective Date of this Agreement.
- 2.4.4.3 Where a BellSouth NID exists, it is provided in its "as is" condition. GNAPS may request BellSouth do additional work to the NID in accordance with Section 2.4.3.8.
- 2.4.4.4 When GNAPS deploys its own local loops with respect to multiple-line termination devices, GNAPS shall specify the quantity of NIDs connections that it requires within such device.
- 2.4.5 Interface Requirements

2.4.5.1 The NID shall be equal to or better than all of the requirements for NIDs set forth in the applicable industry standard technical references.

2.5 Unbundled Loop Concentration (ULC) System

- 2.5.1 BellSouth will provide to GNAPS Unbundled Loop Concentration (ULC). Loop concentration systems in the central office concentrate the signals transmitted over local loops onto a digital loop carrier system. The concentration device is placed inside a BellSouth central office. BellSouth will offer ULC with a TR008 interface or a TR303 interface.
- 2.5.2 ULC will be offered in two sizes. System A will allow up to 96 BellSouth loops to be concentrated onto multiple DS1s. The high-speed connection from the concentrator will be at the electrical DS1 level and may connect to GNAPS at GNAPS's collocation site. System B will allow up to 192 BellSouth loops to be concentrated onto multiple DS1s. System A may be upgraded to a System B. A minimum of two DS1s is required for each system (i.e., System A requires two DS1s and System B would require an additional two DS1s or four in total). All DS1 interfaces will terminate to the CLEC's collocation space. ULC service is offered with or without concentration and with or without protection. A Line Interface element will be required for each loop that is terminated onto the ULC system. Rates for ULC are as set forth in this Attachment.

2.6 Sub-loop Elements

- 2.6.1 Where facilities permit and subject to applicable and effective FCC rules and orders, BellSouth shall offer access to its Unbundled Sub Loop (USL), Unbundled Subloop Concentration (USLC) System and Unbundled Network Terminating Wire (UNTW) elements. BellSouth shall provide non-discriminatory access, in accordance with 51.311 and section 251(c) (3) of the Act, to the subloop. On an unbundled basis and pursuant to the following terms and conditions and the rates approved by the Commission and set forth in this Attachment.
- 2.6.2 Subloop components include but are not limited to the following:
- 2.6.2.1 Unbundled Sub-Loop Distribution;
- 2.6.2.2 Unbundled Sub-Loop Concentration/Multiplexing Functionality; and
- 2.6.2.3 Unbundled Network Terminating Wire; and
- 2.6.2.4 Unbundled Sub-Loop Feeder.

2.6.3 Unbundled Sub-Loop (distribution facilities)

2.6.3.1 Definition

- 2.6.3.2 Subject to applicable and effective FCC rules and orders, the unbundled sub-loop distribution facility is dedicated transmission facility that BellSouth provides from a customer's point of demarcation to a BellSouth cross-connect device. The BellSouth cross-connect device may be located within a remote terminal (RT) or a stand-alone cross-box in the field or in the equipment room of a building. There are two offerings available for Unbundled Sub-Loops (USL):
- 2.6.3.3 Unbundled Sub-Loop Distribution (USL-D) will include the sub-loop facility from the cross-box in the field up to and including the point of demarcation.
- 2.6.3.4 BellSouth will also provide sub-loop interconnection to the intrabuilding network cable (INC) (riser cable). INC is the distribution facility inside a subscriber's building or between buildings on one customer's same premises (continuous property not separated by a public street or road). USL-INC (riser cable) will include the facility from the cross-connect device in the building equipment room up to and including the point of demarcation.
- 2.6.4. Requirements for Unbundled Sub-Loop Distribution Facilities
- 2.6.4.1 Unbundled Sub-Loop distribution facilities were originally built as part of the entire voice grade loop from the BellSouth central office to the customer network interface. Therefore, the Unbundled Sub-Loop may have load coils, which are necessary for transmission of voice grade services. The Unbundled Sub-Loops will be provided in accordance with technical reference TR73600.
- 2.6.4.2 Unbundled Sub-Loop distribution facilities shall support functions associated with provisioning, maintenance and testing of the Unbundled Sub-Loop. In a scenario that involves connection at a BellSouth cross-box located in the field, GNAPS would be required to deliver a cable to the BellSouth remote terminal or cross-box to provide continuity to GNAPS's feeder facilities. This cable would be connected, by a BellSouth technician, to a cross-connect panel within the BellSouth RT/cross-box. GNAPS's cable pairs can then be connected to BellSouth's USL within the BellSouth cross-box by the BellSouth technician. In a scenario that requires connection in a building equipment room, BellSouth will install a cross connect panel on which access to the requested sub-loops will be connected. The CLEC's cable pairs can then be connected to the Unbundled Sub-Loop pairs on this cross-connect panel by the BellSouth technician.

- 2.6.4.3 BellSouth will provide Unbundled Sub-Loops where possible. Through the firm order Service Inquiry (SI) process, BellSouth will determine if it is feasible to place the required facilities where GNAPS has requested access to Unbundled Sub-Loops. If existing capacity is sufficient to meet the CLEC demand, then BellSouth will perform the set-up work as described in the next section 2.6.4.4. If any work must be done to modify existing BellSouth facilities or add new facilities (other than adding the cross-connect panel in a building equipment room as noted in 2.6.4.4) to accommodate GNAPS's request for Unbundled Sub-Loops, BellSouth will use its Special Construction (SC) process to determine the additional costs required to provision the Unbundled Sub-Loops. GNAPS will then have the option of paying the one-time SC charge to modify the facilities to meet GNAPS's request.
- 2.6.4.4 During the initial set-up in a BellSouth cross-connect box in the field, the BellSouth technician will perform the necessary work to splice the CLEC's cable into the cross-connect box. For the set-up inside a building equipment room, BellSouth will perform the necessary work to install the cross-connect panel that will be used to provide access to the requested USLs. Once the set-up is complete, the CLEC requested sub-loop pairs would be provisioned through the service order process based on the submission of a LSR to the LCSC.
- 2.6.5 Interface Requirements
- 2.6.5.1 Unbundled Sub-Loop shall be equal to or better than each of the applicable requirements set forth in the applicable industry standard technical references.

2.6.6 Unbundled Sub-Loop Concentration System (USLC)

- 2.6.6.1 Where facilities permit and where necessary to comply with an effective Commission order, BellSouth will provide to GNAPS with the ability to concentrate its sub-loops onto multiple DS1s back to the BellSouth Central Office. The DS1s will then be terminated into GNAPS's collocation space. TR-008 and TR303 interface standards are available.
- 2.6.6.2 USLC, using the Lucent Series 5 equipment, will be offered in two different systems. System A will allow up to 96 of GNAPS's sub-loops to be concentrated onto multiple DS1s. System B will allow an additional 96 of GNAPS's sub-loops to be concentrated onto multiple DS1s. One System A may be supplemented with one System B and they both must be physically located in a single Series 5 dual channel bank. A minimum of two DS1s is required for each system (i.e., System A requires two DS1s and System B would require an additional two DS1s or four in total). The DS1 level facility that connects the RT site with the serving wire center is known as a Feeder Interface. All DS1 Feeder Interfaces will terminate to the CLEC's collocation

space within the SWC that serves the RT where the CLEC's sub-loops are connected. USLC service is offered with or without concentration and with or without a protection DS1.

2.6.6.3 In these scenarios GNAPS would be required to place a cross-box, remote terminal (RT), or other similar device and deliver a cable to the BellSouth remote terminal. This cable would be connected, by a BellSouth technician, to a cross-connect panel within the BellSouth RT/cross-box and would allow GNAPS's sub-loops to then be placed on the ULSC and transported to their collocation space at a DS1 level.

2.6.7 Unbundled Network Terminating Wire (UNTW)

- 2.6.7.1 BellSouth agrees to offer its Unbundled Network Terminating Wire (UNTW) to GNAPS pursuant to the following terms and conditions at rates as set forth in this Attachment.
- 2.6.7.2 <u>Definition</u>
- 2.6.7.2.1 Subject to applicable and effective FCC rules and orders, UNTW is a dedicated transmission facility that BellSouth provides from the Wiring Closet /Garden Terminal (or other type of cross-connect point) at the point of termination of BellSouth's loop distribution facilities to the end user's point of demarcation.

2.6.7.3 Requirements

- 2.6.7.3.1 BellSouth will offer spare pairs that are available to an end user's premises to GNAPS. Available spare pairs are defined as pairs that are not being utilized by BellSouth or by a third party to provide an end user with working service at the time of GNAPS's request for UNTW. If no spare pairs are available and the end user is no longer using BellSouth's local service, BellSouth will relinquish the first pair to GNAPS. If after BellSouth has relinquished the first pair to GNAPS and the end user decides to change local service providers to BellSouth, GNAPS will relinquish the first pair back to BellSouth.
- 2.6.7.3.2 Notwithstanding the foregoing, should BellSouth subsequently require the use of additional pair(s) to provide for the activation of additional lines in an end users premises in response to a request from such end user, GNAPS agrees to surrender their spare pair(s) upon request by BellSouth.
- 2.6.7.3.3 If an end user of GNAPS desires to receive local exchange service from a service provider who is not a Party to this Agreement, and such third party service provider needs access to the BellSouth UNTW to provide local exchange service to the end user, then GNAPS agrees to surrender the requisite number of its inactive spare pair(s) if no other spare pair is available and upon request by BellSouth.

2.6.7.3.4 In new construction, where possible, both Parties may at their option and with the property owner's agreement install their own NTW. In existing construction, BellSouth shall not be required to install new or additional NTW beyond existing NTW to provision the services of the CLEC.

2.6.8 <u>Technical Requirements</u>

2.6.8.1 In these scenarios, BellSouth will connect the requested UNTW pairs to a single point of interconnection (SPOI) designed for CLEC access to BellSouth's NTW. The SPOI will be installed either near BellSouth's garden terminal or wiring closet. GNAPS will be required to place a cross-box, terminal or other similar device and deliver a cable to this SPOI. GNAPS will then connect their cable to the crossconnect panel to access the requested UNTW pairs.

2.7 Dark Fiber

2.7.1 <u>Definition</u>

Dark Fiber is optical transmission facilities without attached multiplexing, aggregation or other electronics that connects two points within BellSouth's network. Dark Fiber also includes strands of optical fiber existing in aerial or underground cable which may have lightwave repeater (regenerator or optical amplifier) equipment interspliced to it at appropriate distances, but which has no line terminating elements terminated to such strands to operationalize its transmission capabilities.

2.7.2 <u>Requirements</u>

- 2.7.2.1 BellSouth shall make available Dark Fiber where it exists in BellSouth's network and where, as a result of future building or deployment, it becomes available. If BellSouth has plans to use the fiber within a two –year planning period, there is no requirement to provide said fiber to GNAPS.
- 2.7.2.2 If the requested dark fiber has any lightwave repeater equipment interspliced to it, BellSouth will remove such equipment at GNAPS's request subject to time and materials charges.
- 2.7.2.3 GNAPS may test the quality of the Dark Fiber to confirm its usability and performance specifications.
- 2.7.2.4 BellSouth shall use its best efforts to provide to GNAPS information regarding the location, availability and performance of Dark Fiber within ten (10) business days for a records based answer and twenty (20) business days for a field based answer, after receiving a request from GNAPS ("Request"). Within such time period, BellSouth shall send written confirmation of availability of the Dark Fiber ("Confirmation"). From the time of the Request to forty-five (45) days after Confirmation, BellSouth

shall hold such requested Dark Fiber for GNAPS's use and may not allow any other party to use such media, including BellSouth.

- 2.7.2.5 BellSouth shall use its best efforts to make Dark Fiber available to GNAPS within thirty (30) business days after it receives written confirmation from GNAPS that the Dark Fiber previously deemed available by BellSouth is wanted for use by GNAPS. This includes identification of appropriate connection points (e.g., Light Guide Interconnection (LGX) or splice points) to enable GNAPS to connect or splice GNAPS provided transmission media (e.g., optical fiber) or equipment to the Dark Fiber.
- 2.7.2.6 Dark Fiber shall meet the manufacturer's design specifications.
- 2.7.2.7 GNAPS may splice and test Dark Fiber obtained from BellSouth using GNAPS or GNAPS designated personnel. BellSouth shall provide appropriate interfaces to allow splicing and testing of Dark Fiber. BellSouth shall provide an excess cable length of 25 feet minimum (for fiber in underground conduit) to allow the uncoiled fiber to reach from the manhole to a splicing van.

2.8 Rates

The prices that GNAPS shall pay to BellSouth for Network Elements and Other Services are set forth in Exhibit C to this Attachment.

2.9 Operational Support Systems (OSS)

BellSouth has developed and made available the following mechanized systems by which GNAPS may submit LSRs electronically.

| LENS | Local Exchange Navigation System |
|------|-----------------------------------|
| EDI | Electronic Data Interchange |
| TAG | Telecommunications Access Gateway |

2.9.1 LSRs submitted by means of one of these interactive interfaces will incur an OSS electronic ordering charge as specified in the table below. An individual LSR will be identified for billing purposes by its Purchase Order Number (PON). LSRs submitted by means other than one of these interactive interfaces (mail, fax, courier, etc.) will incur a manual order charge as specified in the table below:

| OPERATIONAL SUPPORT SYSTEMS | AL, GA, LA, MS, SC | FL, KY, NC, TN |
|---|--------------------|----------------|
| OSS LSR charge, per LSR received from the CLEC by one of the OSS interactive interfaces | \$3.50 | \$3.50 |
| - | SOMEC | SOMEC |

| Incremental charge per LSR received from the | See applicable rate | \$19.99 |
|--|---------------------|---------|
| CLEC by means other than one of the OSS | element | |
| interactive interfaces | | SOMAN |

2.9.2 Denial/Restoral OSS Charge

In the event GNAPS provides a list of customers to be denied and restored, rather than an LSR, each location on the list will require a separate PON and, therefore will be billed as one LSR per location.

2.9.3 Cancellation OSS Charge

GNAPS will incur an OSS charge for an accepted LSR that is later canceled by GNAPS.

Note: Supplements or clarifications to a previously billed LSR will not incur another OSS charge.

2.9.4 Network Elements and Other Services Manual Additive

2.9.4.1 The Commissions in some states have ordered per-element manual additive nonrecurring charges (NRC) for Network Elements and Other Services ordered by means other than one of the interactive interfaces. These ordered Network Elements and Other Services manual additive NRCs will apply in these states, rather than the charge per LSR. The per-element charges are listed on the Rate Tables in Exhibit A.

Version 1Q00:3/6/00

3. Switching

All of the negotiated rates, terms and conditions set forth in this Section pertain to the provision of local and tandem switching.

3.1 Local Switching

BellSouth shall provide non-discriminatory access to local circuit switching capability, and local tandem switching capability, on an unbundled basis, except as set forth below in Section 3.1.3 to GNAPS for the provision of a telecommunications service. BellSouth shall provide non-discriminatory access to packet switching capability on an unbundled basis to GNAPS for the provision of a telecommunications service only in the limited circumstance described below in Section 3.3.4.6.

- 3.1.1. Except as otherwise provided herein, BellSouth shall not impose any restrictions on GNAPS regarding the use of Switching Capabilities purchased from BellSouth provided such use does not result in demonstrable harm to either the BellSouth network or personnel or the use of the BellSouth network by BellSouth or any other telecommunication carrier.
- 3.1.2. Local Circuit Switching Capability, including Tandem Switching Capability
- 3.1.2.1 Definition

Local Circuit Switching Capability is defined as: (A) line-side facilities, which include, but are not limited to, the connection between a loop termination at a main distribution frame and a switch line card; (B) trunk-side facilities, which include, but are not limited to, the connection between trunk termination at a trunk-side cross-connect panel and a switch trunk card; and (C) All features, functions, and capabilities of the switch, which include, but are not limited to: (1) the basic switching function of connecting lines to lines, line to trunks, trunks to lines, and trunks to trunks, as well as the same basic capabilities made available to BellSouth's customers, such as a telephone number, white page listings, and dial tone; and (2) all other features that the switch is capable of providing, including but not limited to customer calling, customer local area signaling service features, and Centrex, as well as any technically feasible customized routing functions provided by the switch; (D) switching provided by remote switching modules.

- 3.1.2.2 When utilizing BellSouth's local circuit switching capability, local traffic shall be defined as set forth in Part B of the General Terms and Conditions.
- 3.1.3 Notwithstanding BellSouth's general duty to unbundle local circuit switching, BellSouth shall not be required to unbundle local circuit switching for GNAPS when

GNAPS serves end-users with four (4) or more voice-grade (DS-0) equivalents or lines in locations served by BellSouth's local circuit switches, which are in the following MSAs: Atlanta, GA; Miami, FL; Orlando, FL; Ft. Lauderdale, FL; Charlotte-Gastonia-Rock Hill, NC; Greensboro-Winston Salem-High Point, NC; Nashville, TN; and New Orleans, LA, and BellSouth has provided non-discriminatory cost based access to the Enhanced Extended Link (EEL) throughout Density Zone 1 as determined by NECA Tariff No. 4 as in effect on January 1, 1999.

- 3.1.4 In the event that GNAPS orders local circuit switching for a single end user account name at a single physical end user location with four (4) or more two (2) wire voicegrade loops from a BellSouth central office listed on Exhibit A, BellSouth's sole recourse shall be to charge GNAPS a rate to be negotiated for use of the local circuit switching functionality for the affected facilities, or in the alternative, to charge GNAPS the local services resale rate for use of all Combinations used to provide the affected facilities to GNAPS.
- 3.1.5 A featureless port is one that has a line port, switching facilities, and an interoffice port. A featured port is a port that includes all features then capable or a number of then capable features specifically requested by GNAPS. Any features that are not currently then capable but are technically feasible through the switch can be requested through the BFR process.
- 3.1.6 BellSouth will provide to GNAPS customized routing of calls: (i) to a requested directory assistance services platform; (ii) to an operator services platform pursuant to Section 10 of Attachment 2; (iii) for GNAPS's PIC'ed toll traffic in a two (2) PIC environment to an alternative OS/DA platform designated by GNAPS. GNAPS customers may use the same dialing arrangements as BellSouth customers.
- 3.1.7 Remote Switching Module functionality is included in Switching Capability. The switching capabilities used will be based on the line side features they support.
- 3.1.8 Switching Capability will also be capable of routing local, intraLATA, interLATA, and calls to international customer's preferred carrier; call features (e.g. call forwarding) and Centrex capabilities.
- 3.1.9 Where required to do so in order to comply with an effective Commission order, BellSouth will provide to GNAPS purchasing local BellSouth switching and reselling BellSouth local exchange service under Attachment 1, selective routing of calls to a requested directory assistance services platform or operator services platform. GNAPS customers may use the same dialing arrangements as BellSouth customers, but obtain a GNAPS branded service.
- 3.2 <u>Technical Requirements</u>

- 3.2.1 The requirements set forth in this Section apply to Local Switching, but not to the Data Switching function of Local Switching.
- 3.2.1.1 Local Switching shall be equal to or better than the requirements for Local Switching set forth in the applicable industry standard technical references.
- 3.2.1.2 When applicable, BellSouth shall route calls to the appropriate trunk or lines for call origination or termination.
- 3.2.1.3 Subject to this section, BellSouth shall route calls on a per line or per screening class basis to (1) BellSouth platforms providing Network Elements or additional requirements (2) Operator Services platforms, (3) Directory Assistance platforms, and (4) Repair Centers. Any other routing requests by GNAPS will be made pursuant to the Bona Fide Request/ New Business Request Process as set forth in General Terms and Conditions.
- 3.2.1.4 BellSouth shall provide unbranded recorded announcements and call progress tones to alert callers of call progress and disposition.
- 3.2.1.5 BellSouth shall activate service for an GNAPS customer or network interconnection on any of the Local Switching interfaces. This includes provisioning changes to change a customer from BellSouth's services to GNAPS's services without loss of switch feature functionality as defined in this Agreement.
- 3.2.1.6 BellSouth shall perform routine testing (e.g., Mechanized Loop Tests (MLT) and test calls such as 105, 107 and 108 type calls) and fault isolation on a mutually agreed upon schedule.
- 3.2.1.7 BellSouth shall repair and restore any equipment or any other maintainable component that may adversely impact Local Switching.
- 3.2.1.8 BellSouth shall control congestion points such as those caused by radio station callins, and network routing abnormalities. All traffic shall be restricted in a nondiscriminatory manner.
- 3.2.1.9 BellSouth shall perform manual call trace and permit customer originated call trace.
- 3.2.1.10 Special Services provided by BellSouth will include the following:
- 3.2.1.10.1 Telephone Service Prioritization;
- 3.2.1.10.2 Related services for handicapped;
- 3.2.1.10.3 Soft dial tone where required by law; and

- 3.2.1.10.4 Any other service required by law.
- 3.2.1.11 BellSouth shall provide Switching Service Point (SSP) capabilities and signaling software to interconnect the signaling links destined to the Signaling Transfer Point Switch (STPS). These capabilities shall adhere to the technical specifications set forth in the applicable industry standard technical references.
- 3.2.1.12 BellSouth shall provide interfaces to adjuncts through Telcordia (formerly BellCore) standard interfaces. These adjuncts can include, but are not limited to, the Service Circuit Node and Automatic Call Distributors.
- 3.2.1.13 BellSouth shall provide performance data regarding a customer line, traffic characteristics or other measurable elements to GNAPS, upon a reasonable request from GNAPS. CLEC will pay BellSouth for all costs incurred to provide such performance data through the Business Opportunity Request process.
- 3.2.1.14 BellSouth shall offer Local Switching that provides feature offerings at parity to those provided by BellSouth to itself or any other Party. Such feature offerings shall include but are not limited to:
- 3.2.1.14.1 Basic and primary rate ISDN;
- 3.2.1.14.2 Residential features;
- 3.2.1.14.3 Customer Local Area Signaling Services (CLASS/LASS);
- 3.2.1.14.4 CENTREX (including equivalent administrative capabilities, such as customer accessible reconfiguration and detailed message recording); and
- 3.2.1.14.5 Advanced intelligent network triggers supporting GNAPS and BellSouth service applications.
- 3.2.2 BellSouth shall offer to GNAPS all AIN triggers in connection with its SMS/SCE offering which are supported by BellSouth for offering AIN-based services. Triggers that are currently available are:
- 3.2.2.1 Off-Hook Immediate
- 3.2.2.2 Off-Hook Delay
- 3.2.2.3 Termination Attempt
- 3.2.2.4 6/10 Public Office Dialing Plan
- 3.2.2.5 Feature Code Dialing

- 3.2.2.6 Customer Dialing Plan
- 3.2.3 When the following triggers are supported by BellSouth, BellSouth will make these triggers available to GNAPS:
- 3.2.3.1 Private EAMF Trunk
- 3.2.3.2 Shared Interoffice Trunk (EAMF, SS7)
- 3.2.3.3 N11
- 3.2.3.4 Automatic Route Selection
- 3.2.4 Where capacity exists, BellSouth shall assign each GNAPS customer line the class of service designated by GNAPS (e.g., using line class codes or other switch specific provisioning methods), and shall route directory assistance calls from GNAPS customers to GNAPS directory assistance operators at GNAPS's option.
- 3.2.5 Where capacity exists, BellSouth shall assign each GNAPS customer line the class of services designated by GNAPS (e.g., using line class codes or other switch specific provisioning methods) and shall route operator calls from GNAPS customers to GNAPS operators at GNAPS's option. For example, BellSouth may translate 0- and 0+ intraLATA traffic, and route the call through appropriate trunks to an GNAPS Operator Services Position System (OSPS). Calls from Local Switching must pass the ANI-II digits unchanged.
- 3.2.6 Local Switching shall be offered in accordance with the technical specifications set forth in the applicable industry standard references.
- 3.2.7 Interface Requirements
- 3.2.7.1 BellSouth shall provide the following interfaces to loops:
- 3.2.7.1.1 Standard Tip/Ring interface including loopstart or groundstart, on-hook signaling (e.g., for calling number, calling name and message waiting lamp);
- 3.2.7.1.2 Coin phone signaling;
- 3.2.7.1.3 Basic Rate Interface ISDN adhering to appropriate Telcordia (formerly BellCore) Technical Requirements;
- 3.2.7.1.4 Two-wire analog interface to PBX;
- 3.2.7.1.5 Four-wire analog interface to PBX;

- 3.2.7.1.6 Four-wire DS1 interface to PBX or customer provided equipment (e.g. computers and voice response systems);
- 3.2.7.1.7 Primary Rate ISDN to PBX adhering to ANSI standards Q.931, Q.932 and appropriate Telcordia (formerly BellCore) Technical Requirements;
- 3.2.7.1.8 Switched Fractional DS1 with capabilities to configure Nx64 channels (where N = 1 to 24); and
- 3.2.7.1.9 Loops adhering to Telcordia (formerly BellCore) TR-NWT-08 and TR-NWT-303 specifications to interconnect Digital Loop Carriers.
- 3.2.7.2 BellSouth shall provide access to the following but not limited to:
- 3.2.7.2.1 SS7 Signaling Network or Multi-Frequency trunking if requested by GNAPS;
- 3.2.7.2.2 Interface to GNAPS operator services systems or Operator Services through appropriate trunk interconnections for the system; and
- 3.2.7.2.3 Interface to GNAPS Directory Assistance Services through the GNAPS switched network or to Directory Assistance Services through the appropriate trunk interconnections for the system; and 950 access or other GNAPS required access to interexchange carriers as requested through appropriate trunk interfaces.

3.3 Tandem Switching

3.3.1 Definition

Tandem Switching is the function that establishes a communications path between two switching offices through a third switching office (the Tandem switch).

- 3.3.2 <u>Technical Requirements</u>
- 3.3.2.1 Tandem Switching shall have the same capabilities or equivalent capabilities as those described in Bell Communications Research TR-TSY-000540 Issue 2R2, Tandem Supplement, 6/1/90. The requirements for Tandem Switching include, but are not limited to the following:
- 3.3.2.1.1 Tandem Switching shall provide signaling to establish a tandem connection;
- 3.3.2.1.2 Tandem Switching will provide screening as jointly agreed to by GNAPS and BellSouth;
- 3.3.2.1.3 Tandem Switching shall provide Advanced Intelligent Network triggers supporting AIN features where such routing is not available from the originating end office switch, to the extent such Tandem switch has such capability;

- 3.3.2.1.4 Tandem Switching shall provide access to Toll Free number portability database as designated by GNAPS;
- 3.3.2.1.5 Tandem Switching shall provide all trunk interconnections discussed under the "Network Interconnection" section (e.g., SS7, MF, DTMF, DialPulse, PRI-ISDN, DID, and CAMA-ANI (if appropriate for 911));
- 3.3.2.1.5.1 Tandem Switching shall provide connectivity to PSAPs where 911 solutions are deployed and the tandem is used for 911; and
- 3.3.2.1.5.2 Where appropriate, Tandem Switching shall provide connectivity to transit traffic to and from other carriers.
- 3.3.2.1.6 Tandem Switching shall accept connections (including the necessary signaling and trunking interconnections) between end offices, other tandems, IXCs, ICOs, CAPs and CLEC switches.
- 3.3.2.1.7 Tandem Switching shall provide local tandeming functionality between two end offices including two offices belonging to different CLEC's (e.g., between a CLEC end office and the end office of another CLEC).
- 3.3.2.1.8 Tandem Switching shall preserve CLASS/LASS features and Caller ID as traffic is processed.
- 3.3.2.1.9 Tandem Switching shall record billable events and send them to the area billing centers designated by GNAPS. Tandem Switching will provide recording of all billable events as jointly agreed to by GNAPS and BellSouth.
- 3.3.2.1.10 Upon a reasonable request from GNAPS, BellSouth shall perform routine testing and fault isolation on the underlying switch that is providing Tandem Switching and all its interconnections. The results and reports of the testing shall be made immediately available to GNAPS.
- 3.3.2.1.11 BellSouth shall maintain GNAPS's trunks and interconnections associated with Tandem Switching at least at parity to its own trunks and interconnections.
- 3.3.2.1.12 BellSouth shall control congestion points and network abnormalities. All traffic will be restricted in a non-discriminatory manner.
- 3.3.2.1.13 Selective Call Routing through the use of line class codes is not available through the use of tandem switching. Selective Call Routing through the use of line class codes is an end office capability only. Detailed primary and overflow routing plans for all interfaces available within BellSouth's switching network shall be mutually agreed to by GNAPS and BellSouth.

92 of 452

ź

- 3.3.2.1.14 Tandem Switching shall process originating toll-free traffic received from GNAPS's local switch.
- 3.3.2.1.15 In support of AIN triggers and features, Tandem Switching shall provide SSP capabilities when these capabilities are not available from the Local Switching Network Element, to the extent such Tandem Switch has such capability.
- 3.3.2.2 Interface Requirements
- 3.3.2.2.1 Tandem Switching shall provide interconnection to the E911 PSAP where the underlying Tandem is acting as the E911 Tandem.
- 3.3.2.2.2 Tandem Switching shall interconnect, with direct trunks, to all carriers with which BellSouth interconnects.
- 3.3.2.2.3 BellSouth shall provide all signaling necessary to provide Tandem Switching with no loss of feature functionality.
- 3.3.2.2.4 Tandem Switching shall interconnect with GNAPS's switch, using two-way trunks, for traffic that is transiting via BellSouth's network to interLATA or intraLATA carriers. At GNAPS's request, Tandem Switching shall record and keep records of traffic for billing.
- 3.3.2.2.5 Tandem Switching shall provide an alternate final routing pattern for GNAPS's traffic overflowing from direct end office high usage trunk groups.
- 3.3.2.2.6 Tandem Switching shall be equal or better than the requirements for Tandem Switching set forth in the applicable technical references.

3.4 AIN Selective Carrier Routing for Operator Services, Directory Assistance and Repair Centers

- 3.4.1 BellSouth will provide AIN Selective Carrier Routing at the request of GNAPS. AIN Selective Carrier Routing will provide GNAPS with the capability of routing operator calls, 0+ and 0- and 0+ NPA (LNPA) 555-1212 directory assistance, 1+411 directory assistance and 611 repair center calls to pre-selected destinations.
- 3.4.2 GNAPS shall order AIN Selective Carrier Routing through its Account Team. AIN Selective Carrier Routing must first be established regionally and then on a per central office, per state basis.
- 3.4.3 AIN Selective Carrier Routing is not available in DMS 10 switches.

Version 1Q00:3/6/00

93 of 452

- 3.4.4 Where AIN Selective Carrier Routing is utilized by GNAPS, the routing of GNAPS's end user calls shall be pursuant to information provided by GNAPS and stored in BellSouth's AIN Selective Carrier Routing Service Control Point database. AIN Selective Carrier Routing shall utilize a set of Line Class Codes (LCCs) unique to a basic class of service assigned on an 'as needed basis. The same LCCs will be assigned in each central office where AIN Selective Carrier Routing is established.
- 3.4.5 Upon ordering of AIN Selective Carrier Routing Regional Service, GNAPS shall remit to BellSouth the Regional Service Order non-recurring charges set forth in Exhibit A of this Attachment. There shall be a non-recurring End Office Establishment Charge per office due at the addition of each central office where AIN Selective Carrier Routing will be utilized. Said non-recurring charge shall be as set forth in Exhibit A of this Attachment. For each GNAPS end user activated, there shall be a non-recurring End User Establishment charge as set forth in Exhibit A of this Attachment, payable to BellSouth pursuant to the terms of the General Terms and Conditions, incorporated herein by this reference. GNAPS shall pay the AIN Selective Carrier Routing Per Query Charge set forth in Exhibit A of this Attachment.
- 3.4.6 This Regional Service Order non-recurring charge will be non-refundable and will be paid with 1/2 coming up-front with the submission of all fully completed required forms, including: Regional Selective Carrier Routing (SCR) Order Request-Form A, Central Office AIN Selective Carrier Routing (SCR) Order Request Form B, AIN_SCR Central Office Identification Form Form C, AIN_SCR Routing Options Selection Form Form D, and Routing Combinations Table Form E. BellSouth has 30 days to respond to the client's fully completed firm order as a Regional Service Order. With the delivery of this firm order response to the client, BellSouth considers that the delivery schedule of this service commences. The remaining 1/2 of the Regional Service Order payment must be paid when at least 90% of the Central Offices listed on the original order have been turned up for the service.
- 3.4.7 The non-recurring End Office Establishment Charge will be billed to the client following our normal monthly billing cycle for this type of order.
- 3.4.8 End-User Establishment Orders will not be turned-up until the 2nd payment is received for the Regional Service Order. The non-recurring End-User Establishment Charges will be billed to the client following our normal monthly billing cycle for this type of order.--
- 3.4.9 Additionally, the AIN Selective Carrier Routing Per Query Charge will be billed to the client following the normal billing cycle for per query charges.
- 3.4.10 All other network components needed, for example, unbundled switching and unbundled local transport, etc, will be billed according per contracted rates.

94 of 452

3.5 Packet Switching Capability

3.5.1 Definition

Packet Switching Capability. The packet switching capability network element is defined as the basic packet switching function of routing or forwarding packets, frames, cells or other data units based on address or other routing information contained in the packets, frames, cells or other data units, and the functions that are performed by Digital Subscriber Line Access Mulitplexers, including but not limited to:

- 3.5.2 The ability to terminate copper customer loops (which includes both a low band voice channel and a high-band data channel, or solely a data channel);
- 3.5.3 The ability to forward the voice channels, if present, to a circuit switch or multiple circuit switches;
- 3.5.4 The ability to extract data units from the data channels on the loops, and
- 3.5.5 The ability to combine data units from multiple loops onto one or more trunks connecting to a packet switch or packet switches.
- 3.5.6 BellSouth shall be required to provide non-discriminatory access to unbundled packet switching capability only where each of the following conditions are satisfied:
- 3.5.6.1 BellSouth has deployed digital loop carrier systems, including but not limited to, integrated digital loop carrier or universal digital loop carrier systems; or has deployed any other system in which fiber optic facilities replace copper facilities in the distribution section (e.g., end office to remote terminal, pedestal or environmentally controlled vault);
- 3.5.6.2 There are no spare copper loops capable of supporting the xDSL services GNAPS seeks to offer;
- 3.5.6.3 BellSouth has not permitted GNAPS to deploy a Digital Subscriber Line Access Multiplexer at the remote terminal, pedestal or environmentally controlled vault or other interconnection point, nor has the GNAPS obtained a virtual collocation arrangement at these subloop interconnection points as defined by 47 C.F.R. § 51.319 (b); and
- 3.5.6.4 BellSouth has deployed packet switching capability for its own use.
- 3.5.7 If there is a dispute as to whether BellSouth must provide Packet Switching, such dispute will be resolved according tot the dispute resolution process set forth in

Section of the General Terms and Conditions of this Agreement, incorporated herein by this reference.

3.6 Interoffice Transmission Facilities

BellSouth shall provide nondiscriminatory access, in accordance with FCC Rule 51.311 and Section 251(c)(3) of the Act, to interoffice transmission facilities on an unbundled basis to GNAPS for the provision of a telecommunications service.

3.7 Rates

The prices that GNAPS shall pay to BellSouth for Network Elements and Other Services are set forth in Exhibit C to this Attachment.

3.8 Operational Support Systems (OSS)

BellSouth has developed and made available the following mechanized systems by which GNAPS may submit LSRs electronically.

| LENS | Local Exchange Navigation System |
|------|-----------------------------------|
| EDI | Electronic Data Interchange |
| TAG | Telecommunications Access Gateway |

3.8.1 LSRs submitted by means of one of these interactive interfaces will incur an OSS electronic ordering charge as specified in the table below. An individual LSR will be identified for billing purposes by its Purchase Order Number (PON). LSRs submitted by means other than one of these interactive interfaces (mail, fax, courier, etc.) will incur a manual order charge as specified in the table below:

| OPERATIONAL SUPPORT SYSTEMS | AL, GA, LA, MS, SC | FL, KY, NC, TN |
|---|--------------------------------|----------------|
| OSS LSR charge, per LSR received from the CLEC by one of the OSS interactive interfaces | \$3.50 | \$3.50 |
| - | SOMEC | SOMEC |
| Incremental charge per LSR received from the CLEC by means other than one of the OSS | See applicable rate element | \$19.99 |
| interactive interfaces | | SOMAN |

3.8.2 Denial/Restoral OSS Charge

In the event GNAPS provides a list of customers to be denied and restored, rather than an LSR, each location on the list will require a separate PON and, therefore will be billed as one LSR per location.

3.8.3 <u>Cancellation OSS Charge</u> GNAPS will incur an OSS charge for an accepted LSR that is later canceled by GNAPS.

Note: Supplements or clarifications to a previously billed LSR will not incur another OSS charge.

3.8.4 Network Elements and Other Services Manual Additive

.

3.8.4.1 The Commissions in some states have ordered per-element manual additive nonrecurring charges (NRC) for Network Elements and Other Services ordered by means other than one of the interactive interfaces. These ordered Network Elements and Other Services manual additive NRCs will apply in these states, rather than the charge per LSR. The per-element charges are listed on the Rate Tables in Exhibit A.

Version 1Q00:3/6/00

4. Enhanced Extended Link (EEL)

4.1 Where facilities permit and where necessary to comply with an effective FCC and/or State Commission order, BellSouth shall offer access to the Enhanced Extended Link ("EEL") as defined in Section 4.3 below.

4.2 <u>Definition</u>

- 4.2.1 For purposes of this Amendment, references to "Currently Combined" network elements shall mean that such network elements are in fact already combined by BellSouth in the BellSouth network to provide service to a particular end user at a particular location.
- 4.2.2 BellSouth will provide access to the Enhanced Extended Link ("EEL") in the combinations set forth in 4.3 following. This offering is intended to provide connectivity from an end user's location through that end user's SWC and then connected to the GNAPS's POP serving wire center. The circuit must be connected to the GNAPS's circuit switch for the purpose of provisioning circuit switched telephone exchange service to the GNAPS's end-user customers. This can be done either in the collocation space at the POP SWC, or by using BellSouth's access facilities between the GNAPS's POP and GNAPS's collocation space at the POP SWC.
- 4.2.3 BellSouth shall provide combinations of loops and transport to GNAPS in Georgia regardless of whether or not such combinations of loops and transport are Currently Combined. Other combinations of network elements that are not Currently Combined but that BellSouth ordinarily combines in its network shall be made available to GNAPS in Georgia in accordance with Section 4.5.1.3 below. In all other states, BellSouth shall make available to GNAPS those EEL combinations of loop and transport described in Section 4.3 below only to the extent such combinations of loop and transport network elements are Currently Combined. BellSouth will make available new combinations of loops and transport network elements in density Zone 1, as defined in 47 C.F.R. 69.123 as of January 1, 1999, of the Miami, Orlando, Fort Lauderdale, Charlotte, New Orleans, Greensboro and Nashville MSAs to GNAPS. Except as stated above, other combinations of network elements will be provided to GNAPS only to the extent such network elements are Currently Combined.
- 4.2.4 Additionally, there may be instances wherein GNAPS will require multiplexing functionality. BellSouth will provide access to multiplexing within the central office pursuant to the terms, conditions and rates set forth in its Access Services Tariffs when the customer utilizes special access interoffice facilities. Multiplexing will be

provided pursuant to the interconnection agreement when unbundled network elements are used for interoffice transport.

- 4.3 <u>EEL Combinations</u>
- 4.3.1 2-wire voice grade extended loop with DS1 Dedicated Interoffice Transport;
- 4.3.2 4-wire voice grade extended loop with DS1 Dedicated Interoffice Transport;
- 4.3.3 4-wire 56 or 64 kbps extended digital loop with Dedicated DS1 Interoffice Transport;
- 4.3.4 Extended 2-wire VG Dedicated Local Channel with Dedicated DS1 Interoffice Transport;
- 4.3.5 Extended 4-wire VG Dedicated Local Channel with Dedicated DS1 Interoffice Transport;
- 4.3.6 Extended 4-wire DS1 Digital Loop with Dedicated DS1 Interoffice Transport;
- 4.3.7 Extended 4-wire DS1 Digital Loop with Dedicated DS3 Interoffice Transport; and
- 4.3.8 Extended DS1 Dedicated Local Channel with Dedicated DS3 Interoffice Transport.
- 4.4 Special Access Service Conversions
- 4.4.1 GNAPS may not convert special access services to combinations of loop and transport network elements, whether or not GNAPS self-provides its entrance facilities (or obtains entrance facilities from a third party), unless GNAPS uses the combination to provide a significant amount of local exchange service, in addition to exchange access service, to a particular customer. To the extent GNAPS converts its special access services to combinations of loop and transport network elements at UNE prices, GNAPS, hereby, certifies that it is providing a significant amount of local exchange service over such combinations. BellSouth may at its sole discretion audit GNAPS records in order to verify the type of traffic being transmitted over combinations of loop and transport network elements. If, based on its audits, BellSouth concludes that GNAPS is not providing a significant amount of local exchange traffic over the combinations of loop and transport network elements, BellSouth may file a complaint with the appropriate Commission, pursuant to the dispute resolution process as set forth in the Interconnection Agreement. In the event that BellSouth prevails, BellSouth may convert such combinations of loop and transport network elements to special access services and may seek appropriate retroactive reimbursement from GNAPS.
- 4.4.2 EEL combinations for DS1 level and above will be available only when GNAPS provides and handles at least one third of the end user's local traffic over the facility provided. In addition, on the DS1 loop portion of the combination, at least fifty (50) percent of the activated channels must have at least five (5) percent local voice traffic

individually and, for the entire DS1 facility, at least ten (10) percent of the traffic must be local voice traffic.

- 4.4.3 When combinations of loop and transport network elements include multiplexing, each of the individual DS1 circuits must meet the above criteria.
- 4.5 Rates
- 4.5.1 Georgia
- 4.5.1.1 The non-recurring and recurring rates for the EEL Combinations of network elements set forth in 4.3, whether Currently Combined or new, are as set forth in Exhibit A of this Amendment.
- 4.5.1.2 On an interim basis, for combinations of loop and transport network facilities not set forth in Section 4.3, where the elements are not Currently Combined but are ordinarily combined in BellSouth's network, the non-recurring and recurring charges for such UNE combinations shall be the sum of the stand-alone non-recurring and recurring charges of the network elements which make up the combination. These interim rates shall be subject to true-up based on the Commission's review of BellSouth's cost studies.
- 4.5.1.3 To the extent that GNAPS seeks to obtain other combinations of loop and transport network elements that BellSouth ordinarily combines in its network which have not been specifically priced by the Commission when purchased in combined form, GNAPS, at its option, can request that such rates be determined pursuant to the Bona Fide Request/New Business Request (NBR) process set forth in the Agreement.
- 4.5.2 All Other States
- 4.5.2.1 Subject to Section 4.2.3 preceding, for all other states, the non-recurring and recurring rates for the Currently Combined EEL combinations set forth in Section 1.3 and other Currently Combined loop and transport network elements will be the sum of the non-recurring and recurring rates for the individual network elements unless otherwise negotiated by the parties.

5. Port/Loop Combinations

- 5.1 At GNAPS's request, BellSouth shall provide access to combinations of port and loop network elements, as set forth in Section 1.4 below, that are currently combined in BellSouth's network except as specified in Sections 5.1.1 and 5.1.2 below.
- 5.1.1 BellSouth is not required to provide access to combinations of port and loop network elements in locations where BellSouth is not required to provide circuit switching.
- 5.1.2 BellSouth is not required to provide circuit switching in density Zone 1, as defined in 47 C.F.R. 69.123 as of January 1, 1999, of the Atlanta, Miami, Orlando, Fort

÷

Lauderdale, Charlotte, New Orleans, Greensboro and Nashville MSAs to GNAPS if GNAPS's customer has 4 or more DS0 equivalent lines.

- 5.2 <u>Definition</u>
- 5.2.1 For purposes of this Amendment, references to Currently Combined network elements shall mean that such network elements are in fact already combined in the BellSouth network to provide service to a particular end user at a particular location.
- 5.2.2 Combinations of port and loop network elements provide local exchange service for the origination or termination of calls. Section 5.4 following provides the combinations of port and loop network elements that may be ordered by GNAPS when currently combined except in those locations where BellSouth is not required to provide circuit switching, as set forth in Section 5.1.2 above.
- 5.2.3 In Georgia, BellSouth shall provide combinations of port and loop network elements to GNAPS regardless of whether or not such combinations are Currently Combined except in those locations where BellSouth is not required to provide circuit switching, as set forth in Section 5.1.2 above.
- 5.3 Rates for Combinations of Loop and Port Network Elements
- 5.3.1 Rates for combinations of loop and port network elements, as set forth in Section 5.4, are provided in Exhibit A of this Attachment
- 5.3.2 Rates for Circuit Switching
- 5.3.2.1 Rates for circuit switching, where BellSouth is not required, pursuant to Section 5.1, to provide circuit switching are as set forth in Exhibit A of this Attachment.
- 5.4 <u>Combination Offerings</u>
- 5.4.1 2-wire voice grade port, voice grade loop, virtual cross connect, unbundled end office switching, unbundled end office trunk port, common transport per mile per MOU, common transport facilities termination, tandem switching, and tandem trunk port.
- 5.4.2 2-wire voice grade DID port, voice grade loop, virtual cross connect, unbundled end office switching, unbundled end office trunk port, common transport per mile per MOU, common transport facilities termination, tandem switching, and tandem trunk port.
- 5.4.3 2-wire CENTREX port, voice grade loop virtual cross connect, unbundled end office switching, unbundled end office trunk port, common transport per mile per MOU, common transport facilities termination, tandem switching, and tandem trunk port.

- 5.4.4. 2-wire ISDN Basic Rate Interface, voice grade loop virtual cross connect, unbundled end office switching, unbundled end office trunk port, common transport per mile per MOU, common transport facilities termination, tandem switching, and tandem trunk port.
- 5.4.5 2-wire ISDN Primary Rate Interface, DS1 loop virtual cross connect, unbundled end office switching, unbundled end office trunk port, common transport per mile per MOU, common transport facilities termination, tandem switching, and tandem trunk port.
- 5.4.6 4-wire DS1 Trunk port, DS1 Loop virtual cross connect, unbundled end office switching, unbundled end office trunk port, common transport per mile per MOU, common transport facilities termination, tandem switching, and tandem trunk port.

6. Transport and Dark Fiber

All of the negotiated rates, terms and conditions set forth in this Section pertain to the provision of unbundled transport and dark fiber.

6.1. Transport

6.1.1 Definition of Common (Shared) Transport

Common (Shared) Transport is an interoffice transmission path between two BellSouth end-offices, BellSouth end-office and a local tandem, or between two local tandems. Where BellSouth Network Elements are connected by intra-office wiring, such wiring is provided as a part of the Network Elements and is not Common (Shared) Transport. Common (Shared) Transport consists of BellSouth inter-office transport facilities and is unbundled from local switching.

- 6.1.2 <u>Technical Requirements of Common (Shared) Transport</u>
- 6.1.2.1 Common (Shared) Transport provided on DS1 or VT1.5 circuits, shall, at a minimum, meet the performance, availability, jitter, and delay requirements specified for Central Office to Central Office ("CO to CO") connections in the appropriate industry standards.
- 6.1.2.2 Common (Shared) Transport provided on DS3 circuits, STS-1 circuits, and higher transmission bit rate circuits, shall, at a minimum, meet the performance, availability, jitter, and delay requirements specified for CO to CO connections in the appropriate industry standards.
- 6.1.2.3 BellSouth shall be responsible for the engineering, provisioning, and maintenance of the underlying equipment and facilities that are used to provide Common (Shared) Transport.

- 6.1.2.4 At a minimum, Common (Shared) Transport shall meet all of the requirements set forth in the applicable industry standard technical references.
- 6.2 Interoffice transmission facility network elements include:
- 6.2.1 Dedicated transport, defined as BellSouth's transmission facilities, including all technically feasible capacity-related services including, but not limited to, DS1, DS3 and OCn levels, dedicated to a particular customer or carrier, that provide telecommunications between wire centers or switches owned by BellSouth, or between wire centers and switches owned by BellSouth and GNAPS.
- 6.2.2 Dark Fiber transport, defined as BellSouth's optical transmission facilities without attached multiplexing, aggregation or other electronics;
- 6.2.3 Shared transport, defined as transmission facilities shared by more than one carrier, including BellSouth, between end office switches, between end office switches and tandem switches, and between tandem switches, in BellSouth's network.
- 6.2.4 BellSouth shall:
- 6.2.4.1 Provide GNAPS exclusive use of interoffice transmission facilities dedicated to a particular customer or carrier, or shared use of the features, functions, and capabilities of interoffice transmission facilities shared by more than one customer or carrier;
- 6.2.4.2 Provide all technically feasible transmission facilities, features, functions, and capabilities that GNAPS could use to provide telecommunications services;
- 6.2.4.3 Permit, to the extent technically feasible, GNAPS to connect such interoffice facilities to equipment designated by GNAPS, including but not limited to, GNAPS's collocated facilities; and
- 6.2.4.4 Permit, to the extent technically feasible, GNAPS to obtain the functionality provided by BellSouth's digital cross-connect systems in the same manner that BellSouth provides such functionality to interexchange carriers.
- 6.2.5 Provided that the facility is used to transport a significant amount of local exchange services GNAPS shall be entitled to convert existing interoffice transmission facilities (i.e., special access) to the corresponding interoffice transport network element option.

6.3 Dedicated Transport

- 6.3.1 Definitions
- 6.3.2 Dedicated Transport is defined as BellSouth transmission facilities dedicated to a particular customer or carrier that provide telecommunications between wire centers

owned by BellSouth or requesting telecommunications carriers, or between switches owned by BellSouth or requesting telecommunications carriers.

- 6.3.3 <u>Unbundled Local Channel</u>
- 6.3.4 Unbundled Local Channel is the dedicated transmission path between GNAPS's Point of Presence and the BellSouth Serving Wire Center's collocation.
- 6.3.5 Unbundled Interoffice Channel.
- 6.3.6 Unbundled Interoffice Channel is the dedicated transmission path that provides telecommunication between BellSouth's Serving Wire Centers' collocations.
- 6.3.7 BellSouth shall offer Dedicated Transport in each of the following ways:
- 6.3.7.1 As capacity on a shared UNE facility.
- 6.3.7.2 As a circuit (e.g., DS0, DS1, DS3) dedicated to GNAPS. This circuit shall consist of an Unbundled Local Channel or an Unbundled Interoffice Channel or both.
- 6.3.8 When Dedicated Transport is provided it shall include:
- 6.3.8.1 Transmission equipment such as, line terminating equipment, amplifiers, and regenerators;
- 6.3.8.2 Inter-office transmission facilities such as optical fiber, copper twisted pair, and coaxial cable.
- 6.3.9 Rates for Dedicated Transport are listed in this Attachment. For those states that do not contain rates in this Attachment the rates in the applicable State Access Tariff will apply as interim rates. When final rates are developed, these interim rates will be subject to true up, and the Parties will amend the Agreement to reflect the new rates.
- 6.3.10 <u>Technical Requirements</u>
- 6.3.10.1 This Section sets forth technical requirements for all Dedicated Transport.
- 6.3.10.2 When BellSouth provides Dedicated Transport, the entire designated transmission service (c.g., DS0, DS1, DS3) shall be dedicated to GNAPS designated traffic.
- 6.3.10.3 BellSouth shall offer Dedicated Transport in all technologies that become available including, but not limited to, (1) DS0, DS1 and DS3 transport services, and (2) SONET at available transmission bit rates.

- 6.3.10.4 For DS1 or VT1.5 circuits, Dedicated Transport shall, at a minimum, meet the performance, availability, jitter, and delay requirements specified for Customer Interface to Central Office ("CI to CO") connections in the appropriate industry standards.
- 6.3.10.5 Where applicable, for DS3, Dedicated Transport shall, at a minimum, meet the performance, availability, jitter, and delay requirements specified for CI to CO connections in the appropriate industry standards.
- 6.3.10.6 BellSouth shall offer the following interface transmission rates for Dedicated Transport:
- 6.3.10.6.1 DS0 Equivalent;
- 6.3.10.6.2 DS1 (Extended SuperFrame ESF);
- 6.3.10.6.3 DS3 (signal must be framed);
- 6.3.10.6.4 SDH (Synchronous Digital Hierarchy) Standard interface rates in accordance with International Telecommunications Union (ITU) Recommendation G.707 and Plesiochronous Digital Hierarchy (PDH) rates per ITU Recommendation G.704.
- 6.3.10.6.5 When Dedicated Transport is provided, BellSouth shall design it according to BellSouth's network infrastructure to allow for the termination points specified by GNAPS.
- 6.3.11 At a minimum, Dedicated Transport shall meet each of the requirements set forth in the applicable industry technical references.
- 6.3.11.1 BellSouth Technical References:
- 6.3.11.2 TR-TSY-000191 Alarm Indication Signals Requirements and Objectives, Issue 1, May 1986.
- 6.3.11.3 TR 73501 LightGate[®]Service Interface and Performance Specifications, Issue D, June 1995.
- 6.3.11.4 TR 73525 MegaLink[®]Service, MegaLink Channel Service & MegaLink Plus Service Interface and Performance Specifications, Issue C, May 1996.

6.4 Unbundled Channelization

6.4.1 BellSouth agrees to offer access to Unbundled Channelization when available pursuant to following terms and conditions and at the rates set forth in the Attachment.

6.4.2 Definition

- 6.4.2.1 Unbundled Channelization (UC) provides the multiplexing capability that will allow a DS1 (1.544 Mbps) or DS3 (44.736 Mbps) or STS-1 Unbundled Network Element (UNE) or collocation cross-connect to be multiplexed or channelized at a BellSouth central office. This can be accomplished through the use of a stand-alone multiplexer or a digital cross-connect system at the discretion of BellSouth. Once UC has been installed, GNAPS can have channels activated on an as-needed basis by having BellSouth connect lower level UNEs via Central Office Channel Interfaces (COCIs).
- 6.4.3 Channelization capabilities will be as follows:
- 6.4.3.1 DS3 Channelization System: An element that channelizes a DS3 signal into 28 DS1s/STS-1s.
- 6.4.3.2 DS1 Channelization System: An element that channelizes a DS1 signal into 24 DS0s.
- 6.4.3.3 Central Office Channel Interfaces (COCI): Elements that can be activated on a channelization system.
- 6.4.4 DS1 Central Office Channel Interface elements can be activated on a DS3 Channelization System.
- 6.4.5 Voice Grade and Digital Data Central Office Channel Interfaces can be activated on a DS1 Channelization System.
- 6.4.6 AMI and B8ZS line coding with either Super Frame (SF) and Extended Super Frame (ESF) framing formats will be supported as options.
- 6.4.7 COCI will be billed on the lower level UNE order that is interfacing with the UC arrangement and will have to be compatible with those UNEs.
- 6.4.8 Channelization may be incorporated within dedicated transport or ordered as a standalone capability, which requires either the high or low speed side to be connected to collocation.

6.4.9 Technical Requirements

6.4.9.1 In order to assure proper operation with BST provided central office multiplexing functionality, the customer's channelization equipment must adhere strictly to form and protocol standards. Separate standards exist for the multiplex channel bank, for voice frequency encoding, for various signaling schemes, and for subrate digital access.

6.4.9.2 DS0 to DS1 Channelization

- 6.4.9.2.1 The DS1 signal must be framed utilizing the framing structure defined in ANSI T1.107, Digital Hierarchy Formats Specifications and ANSI T1.403.02, DS1 Robbed-bit Signaling State Definitions. DS0 to DS1 Channelization requirements are essential the same as defined in BellSouth Technical Reference 73525, MegaLink[®] Service, MegaLink[®] Channel Service, MegaLink[®] Plus Service, and MegaLink[®] Light Service Interface and Performance Specification.
- 6.4.9.3 DS1 to DS3 Channelization
- 6.4.9.3.1 The DS3 signal must be framed utilizing the framing structure define in ANSI T1.107, *Digital Hierarchy Formats Specifications*. DS1 to DS3 Channelization requirements are essentially the same as defined in BellSouth Technical Reference 73501, *LightGate[®] Service Interface and Performance Specifications*. The asynchronous M13 multiplex format (combination of M12 and M23 formats) is specified for terminal equipment that multiplexes 28 DS1s into a DS3.
- 6.4.9.4 DS1 to STS Channelization
- 6.4.9.4.1 The STS-1 signal must be framed utilizing the framing structure define in ANSI T1.105, Synchronous Optical Network (SONET) – Basic Description Including Multiplex Structure, Rates and Formats and T1.105.02, Synchronous Optical Network (SONET) – Payload Mappings. DS1 to STS Channelization requirements are essentially the same as defined in BellSouth Technical Reference TR 73501, LightGate[®] Service Interface and Performance Specifications

6.5 Dark Fiber

- 6.5.1 <u>Definition</u>
- 6.5.2 Dark Fiber is optical transmission facilities without attached multiplexing, aggregation or other electronics that connects two points within BellSouth's network. Dark Fiber also includes strands of optical fiber existing in aerial or underground cable which may have lightwave repeater (regenerator or optical amplifier) equipment interspliced to it at appropriate distances, but which has no line terminating elements terminated to such strands to operationalize its transmission capabilities.6.4.2 Dark Fiber is unused strands of optical fiber. It may be strands of optical fiber existing in aerial or underground structure. No line terminating elements terminated to such strands to operationalize its transmission capabilities will be available. No regeneration or optical amplification will be included with this element.
- 6.5.3 <u>Requirements</u>

- 6.5.3.1 BellSouth shall make available Dark Fiber where it exists in BellSouth's network and where, as a result of future building or deployment, it becomes available. If BellSouth has plans to use the fiber within a two-year period, there is no requirement to provide said fiber to GNAPS.
- 6.5.3.2 If the requested dark fiber has any lightwave repeater equipment interspliced to it, BellSouth will remove such equipment at GNAPS's request subject to time and materials charges.
- 6.5.3.3 GNAPS may test the quality of the Dark Fiber to confirm its usability and performance specifications.
- 6.5.3.4 BellSouth shall use its best efforts to provide to GNAPS information regarding the location, availability and performance of Dark Fiber within ten (10) business days for a records based answer and twenty (20) business days for a field based answer, after receiving a request from GNAPS ("Request"). Within such time period, BellSouth shall send written confirmation of availability of the Dark Fiber ("Confirmation"). From the time of the Request to forty-five (45) days after Confirmation, BellSouth shall hold such requested Dark Fiber for GNAPS's use an may not allow any other party to use such media, including BellSouth.
- 6.5.3.5 BellSouth shall use its best efforts to make Dark Fiber available to GNAPS within thirty (30) business days after it receives written confirmation from GNAPS that the Dark Fiber previously deemed available by BellSouth is wanted for use by GNAPS. This includes identification of appropriate connection points (e.g., Light Guide Interconnection (LGX) or splice points) to enable GNAPS to connect or splice GNAPS provided transmission media (e.g., optical fiber) or equipment to the Dark Fiber.
- 6.5.3.6 Dark Fiber shall meet the manufacturer's design specifications.
- 6.5.3.7 GNAPS may splice and test Dark Fiber obtained from BellSouth using GNAPS or GNAPS designated personnel. BellSouth shall provide appropriate interfaces to allow splicing and testing of Dark Fiber. BellSouth shall provide an excess cable length of 25 feet minimum (for fiber in underground conduit) to allow the uncoiled fiber to reach from the manhole to a splicing van.

_, -

6.6 Rates

6.6.1 The prices that GNAPS shall pay to BellSouth for Network Elements and Other Services are set forth in Exhibit C to this Attachment.

6.7 Operational Support Systems (OSS)

6.7.1 BellSouth has developed and made available the following mechanized systems by which GNAPS may submit LSRs electronically.

| LENS | Local Exchange Navigation System |
|------|-----------------------------------|
| EDI | Electronic Data Interchange |
| TAG | Telecommunications Access Gateway |

6.7.2 LSRs submitted by means of one of these interactive interfaces will incur an OSS electronic ordering charge as specified in the table below. An individual LSR will be identified for billing purposes by its Purchase Order Number (PON). LSRs submitted by means other than one of these interactive interfaces (mail, fax, courier, etc.) will incur a manual order charge as specified in the table below:

| OPERATIONAL SUPPORT SYSTEMS | AL, GA, LA, MS, SC | FL, KY, NC, TN |
|---|--------------------------------|----------------|
| OSS LSR charge, per LSR received from the CLEC by one of the OSS interactive interfaces | \$3.50 | \$3.50 |
| • | SOMEC | SOMEC |
| Incremental charge per LSR received from the CLEC by means other than one of the OSS | See applicable rate element | \$19.99 |
| interactive interfaces | | SOMAN |

6.7.3 Denial/Restoral OSS Charge

- 6.7.3.1 In the event GNAPS provides a list of customers to be denied and restored, rather than an LSR, each location on the list will require a separate PON and, therefore will be billed as one LSR per location.
- 6.7.4 <u>Cancellation OSS Charge</u>
- 6.7.4.1 GNAPS will incur an OSS charge for an accepted LSR that is later canceled by GNAPS.

Note: Supplements or clarifications to a previously billed LSR will not incur another OSS charge.

- 6.7.5 Network Elements and Other Services Manual Additive
- 6.7.5.1 The Commissions in some states have ordered per-element manual additive nonrecurring charges (NRC) for Network Elements and Other Services ordered by means other than one of the interactive interfaces. These ordered Network Elements and

Other Services manual additive NRCs will apply in these states, rather than the charge per LSR. The per-element charges are listed on the Rate Tables in Exhibit A.

.

Version 1Q00:3/6/00

_____.

,

7. BellSouth SWA 8XX Toll Free Dialing Ten Digit Screening Service

All of the negotiated rates, terms and conditions set forth in this Section pertain to the provision of 8XX Access Ten Digit Screening Services.

- 7.1 BellSouth SWA 8XX Toll Free Dialing Ten Digit Screening Service database
- 7.1.1 The BellSouth SWA 8XX Toll Free Dialing Ten Digit Screening Service database (herein known as 8XX SCP) is a SCP that contains customer record information and functionality to provide call-handling instructions for 8XX calls. The 8XX SCP IN software stores data downloaded from the national SMS and provides the routing instructions in response to queries from the SSP or tandem. The BellSouth SWA 8XX Toll Free Dialing Ten Digit Screening Service (herein know as 8XX TFD), utilizes the 8XX SCP to provide identification and routing of the 8XX calls, based on the ten digits dialed. 8XX TFD is provided with or without POTS number delivery, dialing number delivery, and other optional complex features as selected by GNAPS. BellSouth shall provide 8XX TFD in accordance with the following:

7.1.2 <u>Technical Requirements</u>

- 7.1.2.1 BellSouth shall provide GNAPS with access to the 8XX record information located in the 8XX SCP. The 8XX SCP contains current records as received from the national SMS and will provide for routing 8XX originating calls based on the dialed ten digit 8XX number.
- 7.1.2.2 The 8XX SCP is designated to receive and respond to queries using the American National Standard Specification of Signaling System Seven (SS7) protocol. The 8XX SCP shall determine the carrier identification based on all ten digits of the dialed number and route calls to the carrier, POTS number, dialing number and/or other optional feature selected by GNAPS.
- 7.1.2.3 The SCP shall also provide, at GNAPS's option, such additional feature as described in SR-TSV-002275 (BOC Notes on BellSouth Networks, SR-TSV-002275, Issue 2, (Telcordia (formerly BellCore), April 1994)) as are available to BellSouth. These may include but are not limited to:
- 7.1.2.3.1 Network Management;
- 7.1.2.3.2 Customer Sample Collection; and
- 7.1.2.3.3 Service Maintenance.

7.2 Automatic Location Identification/Data Management System (ALI/DMS)

7.2.1 The ALI/DMS Database contains end user information (including name, address, telephone information, and sometimes special information from the local service provider or end user) used to determine to which Public Safety Answering Point (PSAP) to route the call. The ALI/DMS database is used to provide more routing flexibility for E911 calls than Basic 911. BellSouth shall provide the Emergency Services Database in accordance with the following:

7.3 Rates

.

The prices that GNAPS shall pay to BellSouth for Network Elements and Other Services are set forth in Exhibit C to this Attachment.

Version 1Q00:3/6/00

8 Line Information Database (LIDB)

- 8.1 All of the negotiated rates, terms and conditions set forth in this Section pertain to the provision of LIDB.
- 8.2 BellSouth will store in its LIDB only records relating to service in the BellSouth region. The LIDB Storage Agreement is included in this Attachment.

8.2.1 Definition

- 8.2.2 The Line Information Database (LIDB) is a transaction-oriented database accessible through Common Channel Signaling (CCS) networks. It contains records associated with end user Line Numbers and Special Billing Numbers. LIDB accepts queries from other Network Elements and provides appropriate responses. The query originator need not be the owner of LIDB data. LIDB queries include functions such as screening billed numbers that provides the ability to accept Collect or Third Number Billing calls and validation of Telephone Line Number based non-proprietary calling cards. The interface for the LIDB functionality is the interface between BellSouth's CCS network and other CCS networks. LIDB also interfaces to administrative systems.
- 8.2.3 <u>Technical Requirements</u>
- 8.2.4 BellSouth will offer to GNAPS any additional capabilities that are developed for LIDB during the life of this Agreement.
- 8.2.4.1 BellSouth shall process GNAPS's Customer records in LIDB at least at parity with BellSouth customer records, with respect to other LIDB functions. BellSouth shall indicate to GNAPS what additional functions (if any) are performed by LIDB in the BellSouth network.
- 8.2.4.2 Within two (2) weeks after a request by GNAPS, BellSouth shall provide GNAPS with a list of the customer data items, which GNAPS would have to provide in order to support each required LIDB function. The list shall indicate which data items are essential to LIDB function, and which are required only to support certain services. For each data item, the list shall show the data formats, the acceptable values of the data item and the meaning of those values.
- 8.2.4.3 BellSouth shall provide LIDB systems for which operating deficiencies that would result in calls being blocked shall not exceed 30 minutes per year.
- 8.2.4.4 BellSouth shall provide LIDB systems for which operating deficiencies that would not result in calls being blocked shall not exceed 12 hours per year.

- 8.2.4.5 BellSouth shall provide LIDB systems for which the LIDB function shall be in overload no more than 12 hours per year.
- 8.2.4.6 All additions, updates and deletions of GNAPS data to the LIDB shall be solely at the direction of GNAPS. Such direction from GNAPS will not be required where the addition, update or deletion is necessary to perform standard fraud control measures (e.g., calling card auto-deactivation).
- 8.2.4.7 BellSouth shall provide priority updates to LIDB for GNAPS data upon GNAPS's request (e.g., to support fraud detection), via password-protected telephone card, facsimile, or electronic mail within one hour of notice from the established BellSouth contact.
- 8.2.4.8 BellSouth shall provide LIDB systems such that no more than 0.01% of GNAPS customer records will be missing from LIDB, as measured by GNAPS audits. BellSouth will audit GNAPS records in LIDB against DBAS to identify record mismatches and provide this data to a designated GNAPS contact person to resolve the status of the records and BellSouth will update system appropriately. BellSouth will refer record of mis-matches to GNAPS within one business day of audit. Once reconciled records are received back from GNAPS, BellSouth will update LIDB the same business day if less than 500 records are received before 1:00PM Central Time. If more than 500 records are received, BellSouth will contact GNAPS to negotiate a time frame for the updates, not to exceed three business days.
- 8.2.4.9 BellSouth shall perform backup and recovery of all of GNAPS's data in LIDB including sending to LIDB all changes made since the date of the most recent backup copy, in at least the same time frame BellSouth performs backup and recovery of BellSouth data in LIDB for itself. Currently, BellSouth performs backups of the LIDB for itself on a weekly basis and when a new software release is scheduled, a backup is performed prior to loading the new release.
- 8.2.4.10 BellSouth shall provide GNAPS with LIDB reports of data, which are missing or contain errors, as well as any misrouted errors, within a reasonable time period as negotiated between GNAPS and BellSouth.
- 8.2.4.11 BellSouth shall prevent any access to or use of GNAPS data in LIDB by BellSouth personnel that are outside of established administrative and fraud control personnel, or by any-other Party that is not authorized by GNAPS in writing.
- 8.2.4.12 BellSouth shall provide GNAPS performance of the LIDB Data Screening function, which allows a LIDB to completely or partially deny specific query originators access to LIDB data owned by specific data owners, for Customer Data that is part of an NPA-NXX or RAO-0/1XX wholly or partially owned by GNAPS at least at parity with BellSouth Customer Data. BellSouth shall obtain from GNAPS the screening

information associated with LIDB Data Screening of GNAPS data in accordance with this requirement. BellSouth currently does not have LIDB Data Screening capabilities. When such capability is available, BellSouth shall offer it to GNAPS under the Bona Fide Request/New Business Process as set forth in General Terms and Conditions.

- 8.2.4.13 BellSouth shall accept queries to LIDB associated with GNAPS customer records, and shall return responses in accordance with industry standards.
- 8.2.4.14 BellSouth shall provide mean processing time at the LIDB within 0.50 seconds under normal conditions as defined in industry standards.
- 8.2.4.15 BellSouth shall provide processing time at the LIDB within 1 second for 99% of all messages under normal conditions as defined in industry standards.
- 8.2.5 Interface Requirements
- 8.2.6 BellSouth shall offer LIDB in accordance with the requirements of this subsection.
- 8.2.6.1 The interface to LIDB shall be in accordance with the technical references contained within.
- 8.2.6.2 The CCS interface to LIDB shall be the standard interface described herein.
- 8.2.6.3 The LIDB Data Base interpretation of the ANSI-TCAP messages shall comply with the technical reference herein. Global Title Translation shall be maintained in the signaling network in order to support signaling network routing to the LIDB.

8.3 Rates

The prices that GNAPS shall pay to BellSouth for Network Elements and Other Services are set forth in Exhibit C to this Attachment.

9 Signaling

- 9.1 All of the negotiated rates, terms and conditions set forth in this Section pertain to the provision of Signaling Transport Services.
- 9.2 BellSouth agrees to offer access to signaling and access to BellSouth's signaling databases subject to compatibility testing and at the rates set forth in this Attachment. BellSouth may provide mediated access to BellSouth signaling systems and databases. Available signaling elements include signaling links, signal transfer points and service control points. Signaling functionality will be available with both A-link and B-link connectivity.

9.3 Signaling Link Transport

9.3.1 Definition Signaling Link Transport is a set of two or four dedicated 56 Kbps. transmission paths between CLEC-designated Signaling Points of Interconnection (SPOI) that provides appropriate physical diversity.

9.3.2 <u>Technical Requirements</u>

- 9.3.2.1 Signaling Link Transport shall consist of full duplex mode 56 kbps transmission paths.
- 9.3.3 Of the various options available, Signaling Link Transport shall perform in the following two ways:
- 9.3.3.1 As an "A-link" which is a connection between a switch or SCP and a home Signaling Transfer Point Switch (STP) pair; and
- 9.3.3.2 As a "B-link" which is a connection between two STP pairs in different company networks (e.g., between two STP pairs for two Competitive Local Exchange Carriers (CLECs)).
- 9.3.4 Signaling Link Transport shall consist of two or more signaling link layers as follows:
- 9.3.4.1 An A-link layer shall consist of two links.
- 9.3.4.2 A B-link layer shall consist of four links.
- 9.3.5 A signaling link layer shall satisfy a performance objective such that:
- 9.3.5.1 There shall be no more than two minutes down time per year for an A-link layer; and
- 9.3.5.2 There shall be negligible (less than 2 seconds) down time per year for a B-link layer.

- 9.3.5.3 A signaling link layer shall satisfy interoffice and intraoffice diversity of facilities and equipment, such that:
- 9.3.5.3.1 No single failure of facilities or equipment causes the failure of both links in an A-link layer (i.e., the links should be provided on a minimum of two separate physical paths end-to-end); and
- 9.3.5.3.2 No two concurrent failures of facilities or equipment shall cause the failure of all four links in a B-link layer (i.e., the links should be provided on a minimum of three separate physical paths end-to-end).

9.3.5.4 Interface Requirements

9.3.5.4.1 There shall be a DS1 (1.544 Mbps) interface at the GNAPS designated SPOIs. Each 56 kbps transmission path shall appear as a DS0 channel within the DS1 interface.

9.4 Signaling Transfer Points (STPs)

- 9.4.1 <u>Definition</u> Signaling Transfer Points is a signaling network function that includes all of the capabilities provided by the signaling transfer point switches (STPs) and their associated signaling links which enable the exchange of SS7 messages among and between switching elements, database elements and signaling transfer point switches.
- 9.4.2 <u>Technical Requirements</u>
- 9.4.2.1 STPs shall provide access to Network Elements connected to BellSouth SS7 network. These include:
- 9.4.2.1.1 BellSouth Local Switching or Tandem Switching;
- 9.4.2.1.2 BellSouth Service Control Points/DataBases;
- 9.4.2.1.3 Third-party local or tandem switching;
- 9.4.2.1.4 Third-party-provided STPs.
- 9.4.2.2 The connectivity provided by STPs shall fully support the functions of all other Network Elements connected to the BellSouth SS7 network. This explicitly includes the use of the BellSouth SS7 network to convey messages which neither originate nor terminate at a signaling end point directly connected to the BellSouth SS7 network (i.e., transient messages). When the BellSouth SS7 network is used to convey transient messages, there shall be no alteration of the Integrated Services Digital Network User Part (ISDNUP) or Transaction Capabilities Application Part (TCAP) user data that constitutes the content of the message.

- 9.4.2.3 If a BellSouth tandem switch routes calling traffic, based on dialed or translated digits, on SS7 trunks between an GNAPS local switch and third party local switch, the BellSouth SS7 network shall convey the TCAP messages that are necessary to provide Call Management features (Automatic Callback, Automatic Recall, and Screening List Editing) between GNAPS local STPs and the STPs that provide connectivity with the third party local switch, even if the third party local switch is not directly connected to BellSouth STPs.
- 9.4.2.4 STPs shall provide all functions of the MTP as defined in the applicable industry standard technical references.
- 9.4.2.5 STPs shall provide all functions of the SCCP necessary for Class 0 (basic connectionless) service, as defined in Telcordia (formerly BellCore) ANSI Interconnection Requirements. In particular, this includes Global Title Translation (GTT) and SCCP Management procedures, as specified in T1.112.4. In cases where the destination signaling point is a GNAPS or third party local or tandem switching system directly connected to BellSouth SS7 network, BellSouth shall perform final GTT of messages to the destination and SCCP Subsystem Management of the destination. In all other cases, BellSouth shall perform intermediate GTT of messages to a gateway pair of STPs in an SS7 network connected with BellSouth SS7 network, and shall not perform SCCP Subsystem Management of the destination. If BellSouth performs final GTT to a GNAPS database, then GNAPS agrees to provide BellSouth with the Destination Point Code for the GNAPS database.
- 9.4.2.6 STPs shall provide on a non-discriminatory basis all functions of the OMAP commonly provided by STPs, as specified in the reference in Section 12.4.5 of this Attachment. All OMAP functions will be on a "where available" basis and can include:
- 9.4.2.6.1 MTP Routing Verification Test (MRVT); and
- 9.4.2.6.2 SCCP Routing Verification Test (SRVT).
- 9.4.2.7 In cases where the destination signaling point is a BellSouth local or tandem switching system or database, or is an GNAPS or third party local or tandem switching system directly connected to the BellSouth SS7 network, STPs shall perform MRVT and SRVT to the destination signaling point. In all other cases, STPs shall perform MRVT and SRVT to a gateway pair of STPs in an SS7 network connected with the BellSouth SS7 network. This requirement shall be superseded by the specifications for Internetwork MRVT and SRVT if and when these become approved ANSI standards and available capabilities of BellSouth STPs, and if mutually seed upon by GNAPS and BellSouth.
- 9.4.2.8 STPs shall be on parity with BellSouth.

9.4.2.9 SS7 Advanced Intelligent Network (AIN) Access

- 9.4.2.9.1 When technically feasible and upon request by GNAPS, SS7 Access shall be made available in association with switching. SS7 AIN Access is the provisioning of AIN 0.1 triggers in an equipped BellSouth local switch and interconnection of the BellSouth SS7 network with the GNAPS SS7 network to exchange TCAP queries and responses with an GNAPS SCP.
- 9.4.2.9.2 SS7 AIN Access shall provide GNAPS SCP access to BellSouth local switch in association with switching via interconnection of BellSouth SS7 and GNAPS SS7 Networks. BellSouth shall offer SS7 access through its STPs. If BellSouth requires a mediation device on any part of its network specific to this form of access, BellSouth must route its messages in the same manner. The interconnection arrangement shall result in the BellSouth local switch recognizing the GNAPS SCP as at least at parity with BellSouth's SCP's in terms of interfaces, performance and capabilities.
- 9.4.3 Interface Requirements
- 9.4.3.1 BellSouth shall provide the following STPs options to connect GNAPS or GNAPSdesignated local switching systems or STPs to the BellSouth SS7 network:
- 9.4.3.1.1 An A-link interface from GNAPS local switching systems; and,
- 9.4.3.1.2 A B-link interface from GNAPS local STPs.
- 9.4.3.2 Each type of interface shall be provided by one or more sets (layers) of signaling links.
- 9.4.3.3 The Signaling Point of Interconnection (SPOI) for each link shall be located at a cross-connect element, such as a DSX-1, in the Central Office (CO) where BellSouth STP is located. There shall be a DS1 or higher rate transport interface at each of the SPOIs. Each signaling link shall appear as a DS0 channel within the DS1 or higher rate interface. BellSouth shall offer higher rate DS1 signaling for interconnecting GNAPS local switching systems or STPs with BellSouth STPs as soon as these become approved ANSI standards and available capabilities of BellSouth STPs. BellSouth and GNAPS will work jointly to establish mutually acceptable SPOIs.
- 9.4.3.4 BellSouth CO shall provide intraoffice diversity between the SPOIs and BellSouth STPs, so that no single failure of intraoffice facilities or equipment shall cause the failure of both B-links in a layer connecting to a BellSouth STP. BellSouth and GNAPS will work jointly to establish mutually acceptable SPOIs.
- 9.4.3.5 STPs shall provide all functions of the MTP as defined in the applicable industry standard technical references.
- 9.4.3.6 Message Screening

- 9.4.3.6.1 BellSouth shall set message screening parameters so as to accept valid messages from GNAPS local or tandem switching systems destined to any signaling point within BellSouth's SS7 network where the GNAPS switching system has a legitimate signaling relation.
- 9.4.3.6.2 BellSouth shall set message screening parameters so as to pass valid messages from GNAPS local or tandem switching systems destined to any signaling point or network accessed through BellSouth's SS7 network where the GNAPS switching system has a legitimate signaling relation.
- 9.4.3.6.3 BellSouth shall set message screening parameters so as to accept and pass/send valid messages destined to and from GNAPS from any signaling point or network interconnected through BellSouth's SS7 network where the GNAPS SCP has a legitimate signaling relation.
- 9.4.4 STPs shall be equal to or better than all of the requirements for STPs set forth in the applicable industry standard technical references.

9.5 Service Control Points/Databases

9.5.1 <u>Definition</u>

- 9.5.1.1 Databases are the Network Elements that provide the functionality for storage of, access to, and manipulation of information required to offer a particular service and/or capability. Databases include, but are not limited to: Local Number Portability, LIDB, Toll Free Number Database, Automatic Location Identification/Data Management System, Calling Name Database, access to Service Creation Environment and Service Management System (SCE/SMS) application databases and Directory Assistance.
- 9.5.2 A Service Control Point (SCP) is a specific type of Database functionality deployed in a Signaling System 7 (SS7) network that executes service application logic in response to SS7 queries sent to it by a switching system also connected to the SS7 network. Service Management Systems provide operational interfaces to allow for provisioning, administration and maintenance of subscriber data and service application data stored in SCPs.

9.5.3 <u>Technical Requirements for SCPs/Databases</u>

9.5.3.1 Requirements for SCPs/Databases within this section address storage of information, access to information (e.g. signaling protocols, response times), and administration of information (e.g., provisioning, administration, and maintenance). All SCPs/Databases shall be provided to GNAPS in accordance with the following requirements.

- 9.5.3.2 BellSouth shall provide physical access to SCPs through the SS7 network and protocols with TCAP as the application layer protocol.
- 9.5.3.3 BellSouth shall provide physical interconnection to databases via industry standard interfaces and protocols (e.g. SS7, ISDN and X.25).
- 9.5.3.4 The reliability of interconnection options shall be consistent with requirements for diversity and survivability.

9.5.4 Database Availability

- 9.5.4.1 Call processing databases shall have a maximum unscheduled availability of 30 minutes per year. Unavailability due to software and hardware upgrades shall be scheduled during minimal usage periods and only be undertaken upon proper notification to providers, which might be impacted. Any downtime associated with the provision of call processing related databases will impact all service providers, including BellSouth, equally.
- 9.5.4.2 The operational interface provided by BellSouth shall complete Database transactions (i.e., add, modify, delete) for GNAPS customer records stored in BellSouth databases within 3 days, or sooner where BellSouth provisions its own customer records within a shorter interval.

9.6 Local Number Portability Database

9.6.1 <u>Definition</u>

9.6.2 The Permanent Number Portability (PNP) database supplies routing numbers for calls involving numbers that have been ported from one local service provider to another. PNP is currently being worked in industry forums. The results of these forums will dictate the industry direction of PNP. BellSouth agrees to provide access to the PNP database at rates, terms and conditions as set forth by BellSouth and in accordance with an effective FCC or Commission directive.

9.7 SS7 Network Interconnection

9.7.1 <u>Definition.</u>

9.7.2 SS7 Network Interconnection is the interconnection of GNAPS local Signaling Transfer Point Switches (STP) and GNAPS local or tandem switching systems with BellSouth STPs. This interconnection provides connectivity that enables the exchange of SS7 messages among BellSouth switching systems and databases (DBs), GNAPS local or tandem switching systems, and other third-party switching systems directly connected to the BellSouth SS7 network.

9.7.3 <u>Technical Requirements</u>

Version 1Q00:3/6/00

121 of 452

- 9.7.3.1 SS7 Network Interconnection shall provide connectivity to all components of the BellSouth SS7 network. These include:
- 9.7.3.1.1 BellSouth local or tandem switching systems;
- 9.7.3.1.2 BellSouth DBs; and
- 9.7.3.1.3 Other third-party local or tandem switching systems.
- 9.7.4 The connectivity provided by SS7 Network Interconnection shall fully support the functions of BellSouth switching systems and DBs and GNAPS or other third-party switching systems with A-link access to the BellSouth SS7 network.
- 9.7.5 If traffic is routed based on dialed or translated digits between an GNAPS local switching system and a BellSouth or other third-party local switching system, either directly or via a BellSouth tandem switching system, then it is a requirement that the BellSouth SS7 network convey via SS7 Network Interconnection the TCAP messages that are necessary to provide Call Management services (Automatic Callback, Automatic Recall, and Screening List Editing) between the GNAPS local STPs and BellSouth or other third-party local switch.
- 9.7.6 When the capability to route messages based on Intermediate Signaling Network Identifier (ISNI) is generally available on BellSouth STPs, the BellSouth SS7 Network shall also convey TCAP messages using SS7 Network Interconnection in similar circumstances where the BellSouth switch routes traffic based on a Carrier Identification Code (CIC).
- 9.7.7 SS7 Network Interconnection shall provide all functions of the MTP as specified in ANSI T1.111. This includes:
- 9.7.7.1 Signaling Data Link functions, as specified in ANSI T1.111.2;
- 9.7.7.2 Signaling Link functions, as specified in ANSI T1.111.3; and
- 9.7.7.3 Signaling Network Management functions, as specified in ANSI T1.111.4.
- 9.7.8 SS7 Network Interconnection shall provide all functions of the SCCP necessary for Class 0 (basic connectionless) service, as specified in ANSI T1.112. In particular, this includes Global Title Translation (GTT) and SCCP Management procedures, as specified in T1.112.4. Where the destination signaling point is a BellSouth switching system or DB, or is another third-party local or tandem switching system directly connected to the BellSouth SS7 network, SS7 Network Interconnection shall include final GTT of messages to the destination and SCCP Subsystem Management of the destination. Where the destination signaling point is an GNAPS local or tandem switching system, SS7 Network Interconnection shall include intermediate GTT of

messages to a gateway pair of GNAPS local STPs, and shall not include SCCP Subsystem Management of the destination.

- 9.7.9 SS7 Network Interconnection shall provide all functions of the Integrated Services Digital Network User Part (ISDNUP), as specified in ANSI T1.113.
- 9.7.10 SS7 Network Interconnection shall provide all functions of the TCAP, as specified in ANSI T1.114.
- 9.7.11 If and when Internetwork MTP Routing Verification Test (MRVT) and SCCP Routing Verification Test (SRVT) become approved ANSI standards and available capabilities of BellSouth STPs, SS7 Network Interconnection shall provide these functions of the OMAP.
- 9.7.12 SS7 Network Interconnection shall be equal to or better than the following performance requirements:
- 9.7.12.1 MTP Performance, as specified in ANSI T1.111.6;
- 9.7.12.2 SCCP Performance, as specified in ANSI T1.112.5; and
- 9.7.12.3 ISDNUP Performance, as specified in ANSI T1.113.5.
- 9.7.13 Interface Requirements
- 9.7.13.1 BellSouth shall offer the following SS7 Network Interconnection options to connect GNAPS or GNAPS-designated local or tandem switching systems or STPs to the BellSouth SS7 network:
- 9.7.13.1.1 A-link interface from GNAPS local or tandem switching systems; and
- 9.7.13.1.2 B-link interface from GNAPS STPs.
- 9.7.13.2 The Signaling Point of Interconnection (SPOI) for each link shall be located at a cross-connect element, such as a DSX-1, in the Central Office (CO) where the BellSouth STP is located. There shall be a DS1 or higher rate transport interface at each of the SPOIs. Each signaling link shall appear as a DS0 channel within the DS1 or higher rate interface. BellSouth shall offer higher rate DS1 signaling links for interconnecting GNAPS local switching systems or STPs with BellSouth STPs as soon as these become approved ANSI standards and available capabilities of BellSouth STPs. BellSouth and GNAPS will work jointly to establish mutually acceptable SPOI.
- 9.7.13.3 BellSouth CO shall provide intraoffice diversity between the SPOIs and the BellSouth STP, so that no single failure of intraoffice facilities or equipment shall cause the

failure of both B-links in a layer connecting to a BellSouth STP. BellSouth and GNAPS will work jointly to establish mutually acceptable SPOI.

- 9.7.13.4 The protocol interface requirements for SS7 Network Interconnection include the MTP, ISDNUP, SCCP, and TCAP. These protocol interfaces shall conform to the applicable industry standard technical references.
- 9.7.13.5 BellSouth shall set message screening parameters to accept messages from GNAPS local or tandem switching systems destined to any signaling point in the BellSouth SS7 network with which the GNAPS switching system has a legitimate signaling relation.
- 9.7.13.6 SS7 Network Interconnection shall be equal to or better than all of the requirements for SS7 Network Interconnection set forth in the applicable industry standard technical references.

9.8 Rates

.

The prices that GNAPS shall pay to BellSouth for Network Elements and Other Services are set forth in Exhibit C to this Attachment.

Version 1Q00:3/6/00

. ____

10. Operator Call Processing, Inward Operator Services and Directory Assistance Services

10.1 All of the negotiated rates, terms and conditions set forth in this Section pertain to the provision of Operator Call Processing, Inward Operator Services and Directory Assistance Services.

10.2 Operator Systems

10.2.1 <u>Definition.</u> Operator Systems is the Network Element that provides operator and automated call handling and billing, special services, end user telephone listings and optional call completion services. The Operator Systems, Network Element provides two types of functions: Operator Service functions and Directory Assistance Service functions, each of which are described in detail below.

10.3 Operator Service

- 10.3.1 <u>Definition</u>. Operator Service provides: (1) operator handling for call completion (for example, collect, third number billing, and manual credit card calls), (2) operator or automated assistance for billing after the end user has dialed the called number (for example, credit card calls); and (3) special services including but not limited to Busy Line Verification and Emergency Line Interrupt (ELI), Emergency Agency Call, Operator-assisted Directory Assistance, and Rate Quotes.
- 10.3.2 <u>Requirements</u>
- 10.3.2.1 When GNAPS requests BellSouth to provide Operator Services, the following requirements apply:
- 10.3.2.1.1 BellSouth shall complete 0+ and 0- dialed local calls.
- 10.3.2.1.2 BellSouth shall complete 0+ intraLATA toll calls.
- 10.3.2.1.3 BellSouth shall process calls that are billed to GNAPS end user's calling card that can be validated by BellSouth.
- 10.3.2.1.4 BellSouth shall complete person-to-person calls.
- 10.3.2.1.5 BellSouth shall complete collect calls.
- 10.3.2.1.6 BellSouth shall provide the capability for callers to bill to a third party and complete such calls.
- 10.3.2.1.7 BellSouth shall complete station-to-station calls.

- 10.3.2.1.8 BellSouth shall process emergency calls.
- 10.3.2.1.9 BellSouth shall process Busy Line Verify and Emergency Line Interrupt requests.
- 10.3.2.1.10 BellSouth shall process emergency call trace, as they do for their End users prior to the Effective Date. Call must originate from a 911 provider.
- 10.3.2.1.11 BellSouth shall process operator-assisted directory assistance calls.
- 10.3.2.1.12 BellSouth shall adhere to equal access requirements, providing GNAPS local end users the same IXC access as provided to BellSouth end users.
- 10.3.2.1.13 BellSouth shall exercise at least the same level of fraud control in providing Operator Service to GNAPS that BellSouth provides for its own operator service.
- 10.3.2.1.14 BellSouth shall perform Billed Number Screening when handling Collect, Personto-Person, and Billed-to-Third-Party calls.
- 10.3.2.1.15 BellSouth shall direct customer account and other similar inquiries to the customer service center designated by GNAPS.
- 10.3.2.1.16 BellSouth shall provide a feed of customer call records in "EMI" format to GNAPS in accordance with CLEC ODUF standards specified in Attachment 7.
- 10.3.3 Interface Requirements
- 10.3.3.1 With respect to Operator Services for calls that originate on local switching capability provided by or on behalf of GNAPS, the interface requirements shall conform to the then current established system interface specifications for the platform used to provide Operator Service and the interface shall conform to industry standards.

10.4 Directory Assistance Service

- 10.4.1 <u>Definition</u>. Directory Assistance Service provides local end user telephone number listings with the option to complete the call at the callers direction separate and distinct from local switching.
- 10.4.2 <u>Requirements</u>
- 10.4.3 Directory Assistance Service shall provide up to two listing requests per call. If available and if requested by GNAPS's end user, BellSouth shall provide calleroptional directory assistance call completion service at rates contained in this Attachment to one of the provided listings, equal to that which BellSouth provides its end users. If not available, GNAPS may request such requirement pursuant to the Bona Fide Request/New Business Process as set forth in General Terms and Conditions.

10.4.4 Directory Assistance Service Updates

- 10.4.4.1 BellSouth shall update end user listings changes daily. These changes include:
- 10.4.4.1.1 New end user connections: BellSouth will provide service to GNAPS that is equal to the service it provides to itself and its end users;
- 10.4.4.1.2 End user disconnections: BellSouth will provide service to GNAPS that is equal to the service it provides to itself and its end users; and
- 10.4.4.1.3 End user address changes: BellSouth will provide service to GNAPS that is equal to the service it provides to itself and its end users;
- 10.4.4.1.4 These updates shall also be provided for non-listed and non-published numbers for use in emergencies.
- 10.4.5 Branding for Operator Call Processing and Directory Assistance
- 10.4.5.1 The BellSouth Operator Systems Branding Feature provides a definable announcement to GNAPS end users using Directory Assistance (DA)/Operator Call Processing (OCP) prior to placing them in queue or connecting them to an available operator or automated operator system. This feature allows GNAPS to have its calls custom branded with GNAPS's name on whose behalf BellSouth is providing Directory Assistance and/or Operator Call Processing. Rates for Custom Branding, Operator Call Process and Directory Assistance are set forth in this Attachment.
- 10.4.5.2 BellSouth offers four service levels of branding to GNAPS when ordering Directory Assistance and/or Operator Call Processing.
- 10.4.5.2.1 Service Level 1 BellSouth Branding
- 10.4.5.2.2 Service Level 2 Unbranded
- 10.4.5.2.3 Service Level 3 Custom Branding
- 10.4.5.2.4 Service Level 4 Self Branding (applicable only to GNAPS for Resale or use with an Unbundled Port when routing to an operator service provider other than BellSouth).
- 10.4.6 For Resellers and Use with an Unbundled Port
- 10.4.6.1 BellSouth Branding is the Default Service Level.
- 10.4.6.2 Unbranding, Custom Branding, and Self Branding require GNAPS to order selective routing for each originating BellSouth end office identified by GNAPS. Rates for Selective Routing are set forth in this Attachment.

- 10.4.6.3 Customer Branding and Self Branding require GNAPS to order dedicated trunking from each BellSouth end office identified by GNAPS, to either the BellSouth Traffic Operator Position System (TOPS) or GNAPS Operator Service Provider. Rates for trunks are set forth in applicable BellSouth tariffs.
- 10.4.6.4 Unbranding Unbranded Directory Assistance and/or Operator Call Processing calls ride common trunk groups provisioned by BellSouth from those end offices identified by GNAPS to the BellSouth TOPS. These calls are routed to "No Announcement."
- 10.4.7 For Facilities Based Carriers
- 10.4.7.1 All Service Levels require GNAPS to order dedicated trunking from their end office(s) point of interface to the BellSouth TOPS Switches. Rates for trunks are set forth in applicable BellSouth tariffs.
- 10.4.7.2 Customized Branding includes charges for the recording of the branding announcement and the loading of the audio units in each TOPS Switch, IVS and NAV equipment for which GNAPS requires service.
- 10.4.8 Directory Assistance customized branding uses:
- 10.4.8.1 the recording of the name;
- 10.4.8.2 the front-end loading of the Digital Recorded Announcement Machine (DRAM) in each TOPS switch.
- 10.4.9 Operator Call Processing customized branding uses:
- 10.4.9.1 the recording of the name;
- 10.4.9.2 the front-end loading of the DRAM in the TOPS Switch;
- 10.4.9.3 the back-end loading in the audio units in the Automated Alternate Billing System (AABS) in the Interactive Voice Subsystem (IVS);
- 10.4.9.4 the 0- automation loading for the audio units in the Enhanced Billing and Access Service (EBAS) in the Network Applications Vehicle (NAV).
- 10.4.9.5 BellSouth will provide to GNAPS purchasing local BellSouth switching and reselling BellSouth local exchange service, selective routing of calls to a requested directory assistance services platform or operator services platform. GNAPS end users may use the same dialing arrangements as BellSouth end users, but obtain a GNAPS branded service.

10.5 Directory Assistance Database Service (DADS)

- 10.5.1 BellSouth shall make its Directory Assistance Database Service (DADS) available solely for the expressed purpose of providing Directory Assistance type services to GNAPS end users. The term "end user" denotes any entity which obtains Directory Assistance type services for its own use from a DADS customer. Directory Assistance type service is defined as Voice Directory Assistance (DA Operator assisted and Electronic Directory Assistance (Data System assisted)). GNAPS agrees that Directory Assistance Database Service (DADS) will not be used for any purpose which violates federal or state laws, statutes, regulatory orders or tariffs. Except for the permitted users, GNAPS agrees not to disclose DADS to others and shall provide due care in providing for the security and confidentiality of DADS. Further, GNAPS authorizes the inclusion of GNAPS Directory Assistance listings in the BellSouth Directory Assistance products.
- 10.5.2 BellSouth shall provide GNAPS initially with a base file of subscriber listings which reflect all listing change activity occurring since GNAPS's most recent update via magnetic tape, and subsequently using electronic connectivity such as Network Data Mover to be developed mutually by GNAPS and BellSouth. GNAPS agrees to assume the costs associated with CONNECT: Direct [™] connectivity, which will vary depending upon volume and mileage.
- 10.5.3 BellSouth will require approximately one month after receiving an order to prepare the Base File. BellSouth will provide daily updates which will reflect all listing change activity occurring since CLEC's most recent update. BellSouth shall provide updates to GNAPS on a Business, Residence, or combined Business and Residence basis. GNAPS agrees that the updates shall be used solely to keep the information current. Delivery of Daily Updates will commence the day after GNAPS receives the Base File.
- 10.5.4 BellSouth is authorized to include GNAPS Directory Assistance Listing Information in its Directory Assistance Database Service (DADS). Any other use by BellSouth of GNAPS Directory Assistance Listing Information is not authorized and with the exception of a request for DADS, BellSouth shall refer any request for such information to GNAPS.
- 10.5.5 Rates for DADS are as set forth in this Attachment.

10.6 Direct_Access to Directory Assistance Service

10.6.1 Direct Access to Directory Assistance Service (DADAS) will provide GNAPS's directory assistance operators with the ability to search all available BellSouth's subscriber listings using the Directory Assistance search format. Subscription to DADAS will allow GNAPS to utilize its own switch, operator workstations and optional audio subsystems.

- 10.6.2 BellSouth will provide DADAS from its DA location. GNAPS will access the DADAS system via a telephone company provided point of availability. GNAPS has the responsibility of providing the physical links required to connect to the point of availability. These facilities may be purchased from the telephone company as rates and charges billed separately from the charges associated with this offering.
- 10.6.3 A specified interface to each GNAPS subsystem will be provided by BellSouth. Interconnection between GNAPS's system and a specified BellSouth location will be pursuant to the use of GNAPS owned or GNAPS leased facilities and shall be appropriate sized based upon the volume of queries being generated by GNAPS.
- 10.6.4 The specifications for the three interfaces necessary for interconnection are available in the following documents:
- 10.6.4.1 DADAS to Subscriber Operator Position System—Northern Telecom Document CSI-2300-07; Universal Gateway/ Position Message Interface Format Specification;
- 10.6.4.2 DADAS to Subscriber Switch—Northern Telecom Document Q210-1 Version A107; NTDMS/CCIDAS System Application Protocol; and AT&T Document 250-900-535 Operator Services Position System Listing Service and Application Call Processing Data Link Interface Specification;
- 10.6.4.3 DADAS to Audio Subsystem (Optional)—Directory One Call Control to Audio Response Unit system interface specifications are available through Northern Telecom as a licensed access protocol—Northern Telecom Document 355-004424 and Gateway/Interactive Voice subsystem Protocol Specification.
- 10.6.5 Rates for DADAS are as set forth in this Attachment.

10.7 Automatic Location Identification/Data Management System (ALI/DMS)

- 10.7.1 The ALI/DMS Database contains end user information (including name, address, telephone information, and sometimes special information from the local service provider or end user) used to determine to which Public Safety Answering Point (PSAP) to route the call. The ALI/DMS database is used to provide more routing flexibility for E911 calls than Basic 911. BellSouth shall provide the Emergency Services Database in accordance with the following:
- 10.7.2 <u>Technical Requirements</u>
- 10.7.2.1 BellSouth shall offer GNAPS a data link to the ALI/DMS database or permit GNAPS to provide its own data link to the ALI/DMS database. BellSouth shall provide error reports from the ALI/DMS database to GNAPS immediately after GNAPS inputs information into the ALI/DMS database. Alternately, GNAPS may utilize BellSouth,

to enter end user information into the data base on a demand basis, and validate end user information on a demand basis.

- 10.7.2.2 The ALI/DMS database shall contain the following end user information:
- 10.7.2.2.1 Name;
- 10.7.2.2.2 Address;
- 10.7.2.2.3 Telephone number; and
- 10.7.2.2.4 Other information as appropriate (e.g., whether a end user is blind or deaf or has another disability).
- 10.7.2.3 When BellSouth is responsible for administering the ALI/DMS database in its entirety, ported number NXXs entries for the ported numbers should be maintained unless GNAPS requests otherwise and shall be updated if GNAPS requests, provided GNAPS supplies BellSouth with the updates.
- 10.7.2.4 When Remote Call Forwarding (RCF) is used to provide number portability to the local end user and a remark or other appropriate field information is available in the database, the shadow or "forwarded-to" number and an indication that the number is ported shall be added to the customer record.
- 10.7.2.5 If BellSouth is responsible for configuring PSAP features (for cases when the PSAP or BellSouth supports an ISDN interface) it shall ensure that CLASS Automatic Recall (Call Return) is not used to call back to the ported number. Although BellSouth currently does not have ISDN interface, BellSouth agrees to comply with this requirement once ISDN interfaces are in place.

10.7.3 Interface Requirements

The interface between the E911 Switch or Tandem and the ALI/DMS database for GNAPS end users shall meet industry standards.

10.8 Rates

The prices that GNAPS shall pay to BellSouth for Network Elements and Other Services are set forth in Exhibit C to this Attachment.

11. Calling Name (CNAM) Database Service

- 11.1 All of the negotiated rates, terms and conditions set forth in this Section pertain to the provision of CNAM.
- 11.2 The Agreement for Calling Name (CNAM) with standard pricing is included as Exhibit B to this Attachment. GNAPS must provide to its account manager a written request with a requested activation date to activate this service. If GNAPS is interested in requesting CNAM with volume and term pricing, GNAPS must contact its account manager to request a separate CNAM volume and term Agreement.
- 11.3 SCPs/Databases shall be equal to or better than all of the requirements for SCPs/Databases set forth in the applicable industry standard technical references.

11.4 Service Creation Environment and Service Management System (SCE/SMS) Advanced Intelligent Network (AIN) Access

- 11.4.1 BellSouth's Service Creation Environment and Service Management System (SCE/SMS) Advanced Intelligent Network (AIN) Access shall provide GNAPS the capability that will allow GNAPS and other third parties to create service applications in a BellSouth Service Creation Environment and deploy those applications in a BellSouth SMS to a BellSouth SCP. The third party service applications interact with AIN triggers provisioned on a BellSouth SSP.
- 11.4.2 BellSouth's SCE/SMS AIN Access shall provide access to SCE hardware, software, testing and technical support (e.g., help desk, system administrator) resources available to GNAPS. Scheduling procedures shall provide GNAPS equivalent priority to these resources.
- 11.4.2 BellSouth SCP shall partition and protect GNAPS service logic and data from unauthorized access, execution or other types of compromise.
- 11.4.3 When GNAPS selects SCE/SMS AIN Access, BellSouth shall provide training, documentation, and technical support to enable GNAPS to use BellSouth's SCE/SMS AIN Access to create and administer applications. Training, documentation, and technical support will address use of SCE and SMS access and administrative functions, but will not include support for the creation of a specific service application.
- 11.4.4 When GNAPS selects SCE/SMS AIN Access, BellSouth shall provide for a secure, controlled access environment in association with its internal use of AIN components. GNAPS access will be provided via remote data connection (e.g., dial-in, ISDN).

11.4.5 When GNAPS selects SCE/SMS AIN Access, BellSouth shall allow GNAPS to download data forms and/or tables to BellSouth SCP via BellSouth SMS without intervention from BellSouth (e.g., service customization and end user subscription).

11.5 Rates

•

The prices that GNAPS shall pay to BellSouth for Network Elements and Other Services are set forth in Exhibit C to this Attachment.

Version 1Q00:3/6/00

12. Basic 911 and E911

- 12.1 All of the negotiated terms and conditions set forth in this Section pertain to the provision of Basic 911 and E911.
- 12.2 If GNAPS orders network elements and other services, then GNAPS is also responsible for providing E911 to its end users. BellSouth agrees to offer access to the 911/E911 network pursuant to the following terms and conditions set forth in this Attachment.
- 12.3 Definition
- 12.4 Basic 911 and E911 is an additional requirement that provides a caller access to the applicable emergency service bureau by dialing a 3-digit universal telephone number (911).
- 12.5 <u>Requirements</u>
- 12.5.1 Basic 911 Service Provisioning. For Basic 911 service, BellSouth will provide to GNAPS a list consisting of each municipality that subscribes to Basic 911 service. The list will also provide, if known, the E911 conversion date for each municipality and, for network routing purposes, a ten-digit directory number representing the appropriate emergency answering position for each municipality subscribing to 911. GNAPS will be required to arrange to accept 911 calls from its end users in municipalities that subscribe to Basic 911 service and translate the 911 call to the appropriate 10-digit directory number as stated on the list provided by BellSouth. GNAPS will be required to route that call to BellSouth at the appropriate tandem or end office. When a municipality converts to E911 service, GNAPS will be required to discontinue the Basic 911 procedures and being using E911 procedures.
- 12.5.2 <u>E911 Service Provisioning.</u> For E911 service, GNAPS will be required to install a minimum of two dedicated trunks originating from the GNAPS serving wire center and terminating to the appropriate E911 tandem. The dedicated trunks shall be, at a minimum, DS-0 level trunks configured either as a 2-wire analog interface or as part of a digital (1.544 Mb/s) interface. Either configuration shall use CAMA-type signaling with multifrequency ("MF") pulsing that will deliver automatic number identification ("ANI") with the voice portion of the call. If the user interface is digital, MF pulses, as well as other AC signals, shall be encoded per the u-255 Law convention. GNAPS will be required to provide BellSouth daily updates to the E911 database. GNAPS will be required to forward 911 calls to the appropriate E911 tandem, along with ANI, based upon the current E911 end office to tandem homing arrangement as provided by BellSouth. If the E911 tandem trunks are not available, GNAPS will be required to route the call to a designated 7-digit local number residing in the appropriate Public

Service Answering Point ("PSAP"). This call will be transported over BellSouth's interoffice network and will not carry the ANI of the calling party. GNAPS shall be responsible for providing BellSouth with complete and accurate data for submission to the 911/E911 database for the purpose of providing 911/E911 to its end users.

- 12.5.3 <u>Rates.</u> Charges for 911/E911 service are borne by the municipality purchasing the service. BellSouth will impose no charge on GNAPS beyond applicable charges for BellSouth trunking arrangements.
- 12.5.4 Basic 911 and E911 functions provided to GNAPS shall be at least at parity with the support and services that BellSouth provides to its end users for such similar functionality.
- 12.5.5 Detailed Practices and Procedures. The detailed practices and procedures contained in the E911 Local Exchange Carrier Guide For Facility-Based Providers as amended from time to time during the term of this Agreement will determine the appropriate practices and procedures for BellSouth and GNAPS to follow in providing 911/E911 services.

13. True-Up

This section applies only to North Carolina and Tennessee and other rates that are interim or expressly subject to true-up under this attachment.

- 13.1 The interim prices for Network Elements and Other Services and Local Interconnection shall be subject to true-up according to the following procedures:
- 13.2 The interim prices shall be trued-up, either up or down, based on final prices determined either by further agreement between the Parties, or by a final order (including any appeals) of the Commission which final order meets the criteria of (3) below. The Parties shall implement the true-up by comparing the actual volumes and demand for each item, together with interim prices for each item, with the final prices determined for each item. Each Party shall keep its own records upon which the trueup can be based, and any final payment from one Party to the other shall be in an amount agreed upon by the Parties based on such records. In the event of any disagreement as between the records or the Parties regarding the amount of such trueup, the Parties agree that the body having jurisdiction over the matter shall be called upon to resolve such differences, or the Parties may mutually agree to submit the matter to the Dispute Resolution process in accordance with the provisions of Section 16 of the General Terms and Conditions and Attachment 1 of the Agreement.

- 13.3 The Parties may continue to negotiate toward final prices, but in the event that no such Agreement is reached within nine (9) months, either Party may petition the Commission to resolve such disputes and to determine final prices for each item. Alternatively, upon mutual agreement, the Parties may submit the matter to the Dispute Resolution Process set forth in Section 16 of the General Terms and Conditions and Attachment 1 of the Agreement, so long as they file the resulting Agreement with the Commission as a "negotiated Agreement" under Section 252(e) of the Act.
- 13.4 A final order of this Commission that forms the basis of a true-up shall be the final order as to prices based on appropriate cost studies, or potentially may be a final order in any other Commission proceeding which meets the following criteria:
 - (a) BellSouth and GNAPS are entitled to be a full Party to the proceeding;
 - (b) It shall apply the provisions of the federal Telecommunications Act of 1996, including but not limited to Section 252(d)(1) (which contains pricing standards) and all then-effective implementing rules and regulations; and,
 - (c) It shall include as an issue the geographic deaveraging of network element and other services prices, which deaveraged prices, if any are required by said final order, shall form the basis of any true-up.

Version 1Q00:3/6/00

EXHIBIT A

LINE INFORMATION DATA BASE (LIDB) STORAGE AGREEMENT

I. SCOPE

- A. This Agreement sets forth the terms and conditions pursuant to which BellSouth agrees to store in its LIDB certain information at the request of GNAPS and pursuant to which BellSouth, its LIDB customers and GNAPS shall have access to such information. GNAPS understands that BellSouth provides access to information in its LIDB to various telecommunications service providers pursuant to applicable tariffs and agrees that information stored at the request of GNAPS, pursuant to this Agreement, shall be available to those telecommunications service providers. The terms and conditions contained in the attached Addendum(s) are hereby made a part of this Agreement as if fully incorporated herein.
- B. LIDB is accessed for the following purposes:
 - 1. Billed Number Screening
 - 2. Calling Card Validation
 - 3. Fraud Control
- C. BellSouth will provide seven days per week, 24-hours per day, fraud monitoring on Calling Cards, bill-to-third and collect calls made to numbers in BellSouth's LIDB, provided that such information is included in the LIDB query. BellSouth will establish fraud alert thresholds and will notify GNAPS of fraud alerts so that GNAPS may take action it deems appropriate. GNAPS understands and agrees BellSouth will administer all data stored in the LIDB, including the data provided by GNAPS pursuant to this Agreement, in the same manner as BellSouth's data for BellSouth's end user customers. BellSouth shall not be responsible to GNAPS for any lost revenue which may result from BellSouth's administration of the LIDB pursuant to its established practices and procedures as they exist and as they may be changed by BellSouth in its sole discretion from time to time.

GNAPS understands that BellSouth currently has in effect numerous billing and collection agreements with various interexchange carriers and billing clearing houses. GNAPS further understands that these billing and collection customers of BellSouth query BellSouth's LIDB to determine whether to accept various billing options from end users. Additionally, GNAPS understands that presently BellSouth has no method to differentiate between BellSouth's own billing and line data in the LIDB and such data which it includes in the LIDB on GNAPS's behalf pursuant to this Agreement. Therefore, until such time as BellSouth can and does implement in its LIDB and its supporting systems the means to differentiate GNAPS's data from BellSouth's data

and the Parties to this Agreement execute appropriate amendments hereto, the following terms and conditions shall apply:

- (a) GNAPS agrees that it will accept responsibility for telecommunications services billed by BellSouth for its billing and collection customers for GNAPS's end user accounts which are resident in LIDB pursuant to this Agreement. GNAPS authorizes BellSouth to place such charges on GNAPS's bill from BellSouth and agrees that it shall pay all such charges. Charges for which GNAPS hereby takes responsibility include, but are not limited to, collect and third number calls.
- (b) Charges for such services shall appear on a separate BellSouth bill page identified with the name of the entity for which BellSouth is billing the charge.
- (c) GNAPS shall have the responsibility to render a billing statement to its end users for these charges, but GNAPS's obligation to pay BellSouth for the charges billed shall be independent of whether GNAPS is able or not to collect from GNAPS's end users.
- (d) BellSouth shall not become involved in any disputes between GNAPS and the entities for which BellSouth performs billing and collection. BellSouth will not issue adjustments for charges billed on behalf of an entity to GNAPS. It shall be the responsibility of GNAPS and the other entity to negotiate and arrange for any appropriate adjustments.

II. TERM

This Agreement will be effective as of ______, and will continue in effect for one year, and thereafter may be continued until terminated by either Party upon thirty (30) days written notice to the other Party.

III. FEES FOR SERVICE AND TAXES

- A. GNAPS will not be charged a fee for storage services provided by BellSouth to GNAPS, as described in Section I of this Agreement.
- B. Sales, use and all other taxes (excluding taxes on BellSouth's income) determined by BellSouth or any taxing authority to be due to any federal, state or local taxing jurisdiction with respect to the provision of the service set forth herein will be paid by GNAPS. GNAPS shall have the right to have BellSouth contest with the imposing jurisdiction, at GNAPS's expense, any such taxes that GNAPS deems are improperly levied.

Attachment 2 Page 72

IV. INDEMNIFICATION

To the extent not prohibited by law, each Party will indemnify the other and hold the other harmless against any loss, cost, claim, injury, or liability relating to or arising out of negligence or willful misconduct by the indemnifying Party or its agents or contractors in connection with the indemnifying Party's provision of services, provided, however, that any indemnity for any loss, cost, claim, injury or liability arising out of or relating to errors or omissions in the provision of services under this Agreement shall be limited as otherwise specified in this Agreement. The indemnifying Party under this Section agrees to defend any suit brought against the other Party for any such loss, cost, claim, injury or liability. The indemnified Party agrees to notify the other Party promptly, in writing, of any written claims, lawsuits, or demands for which the other Party is responsible under this Section and to cooperate in every reasonable way to facilitate defense or settlement of claims. The indemnifying Party shall not be liable under this Section for settlement by the indemnified Party of any claim, lawsuit, or demand unless the defense of the claim, lawsuit, or demand has been tendered to it in writing and the indemnifying Party has unreasonably failed to assume such defense.

V. LIMITATION OF LIABILITY

Neither Party shall be liable to the other Party for any lost profits or revenues or for any indirect, incidental or consequential damages incurred by the other Party arising from this Agreement or the services performed or not performed hereunder, regardless of the cause of such loss or damage.

VI. MISCELLANEOUS

- A. It is understood and agreed to by the Parties that BellSouth may provide similar services to other companies.
- B. All terms, conditions and operations under this Agreement shall be performed in accordance with, and subject to, all applicable local, state or federal legal and regulatory tariffs, rulings, and other requirements of the federal courts, the U. S. Department of Justice and state and federal regulatory agencies. Nothing in this Agreement shall be construed to cause either Party to violate any such legal or regulatory requirement and either Party's obligation to perform shall be subject to all such requirements.
- C. GNAPS agrees to submit to BellSouth all advertising, sales promotion, press releases, and other publicity matters relating to this Agreement wherein BellSouth's corporate or trade names, logos, trademarks or service marks or those of BellSouth's affiliated companies are mentioned or language from which the connection of said names or trademarks therewith may be inferred or implied; and GNAPS further agrees not to

publish or use advertising, sales promotions, press releases, or publicity matters without BellSouth's prior written approval.

- D. This Agreement constitutes the entire Agreement between GNAPS and BellSouth which supersedes all prior Agreements or contracts, oral or written representations, statements, negotiations, understandings, proposals and undertakings with respect to the subject matter hereof.
- E. Except as expressly provided in this Agreement, if any part of this Agreement is held or construed to be invalid or unenforceable, the validity of any other Section of this Agreement shall remain in full force and effect to the extent permissible or appropriate in furtherance of the intent of this Agreement.
- F. Neither Party shall be held liable for any delay or failure in performance of any part of this Agreement for any cause beyond its control and without its fault or negligence, such as acts of God, acts of civil or military authority, government regulations, embargoes, epidemics, war, terrorist acts, riots, insurrections, fires, explosions, earthquakes, nuclear accidents, floods, strikes, power blackouts, volcanic action, other major environmental disturbances, unusually severe weather conditions, inability to secure products or services of other persons or transportation facilities, or acts or omissions of transportation common carriers.
- G. This Agreement shall be deemed to be a contract made under the laws of the State of Georgia, and the construction, interpretation and performance of this Agreement and all transactions hereunder shall be governed by the domestic law of such State.

Version 1Q00:3/6/00

.

FACILITIES BASED ADDENDUM TO LINE INFORMATION DATA BASE (LIDB) STORAGE AGREEMENT

| This is a Facilities Based Addendum to the Line | e Information Data Base Storage |
|---|---------------------------------|
| Agreement dated | , between BellSouth |
| Telecommunications, Inc. ("BellSouth"), and | ("GNAPS"), |
| effective the day of,, | |

I. GENERAL

This Addendum sets forth the terms and conditions for GNAPS's provision of billing number information to BellSouth for inclusion in BellSouth's LIDB. BellSouth will store in its LIDB the billing number information provided by GNAPS, and BellSouth will provide responses to on-line, call-by-call queries to this information for purposes specified in Section I.B. of the Agreement.

II. **DEFINITIONS**

- A. Billing number a number that GNAPS creates for the purpose of identifying an account liable for charges. This number may be a line or a special billing number.
- B. Line number a ten digit number that identifies a telephone line administered by GNAPS.
- C. Special billing number a ten digit number that identifies a billing account established by GNAPS.
- D. Calling Card number a billing number plus PIN number.
- E. PIN number a four digit security code assigned by GNAPS which is added to a billing number to compose a fourteen digit calling card number.
- F. Toll billing exception indicator associated with a billing number to indicate that it is considered invalid for billing of collect calls or third number calls or both, by GNAPS.
- G. Billed Number Screening refers to the activity of determining whether a toll billing exception indicator is present for a particular billing number.

- H. Calling Card Validation refers to the activity of determining whether a particular calling card number exists as stated or otherwise provided by a caller.
- I. Billing number information information about billing number, Calling Card number and toll billing exception indicator provided to BellSouth by GNAPS.

III. RESPONSIBILITIES OF PARTIES

- A. GNAPS will provide its billing number information to BellSouth's LIDB each business day by a method that has been mutually agreed upon by both Parties.
- BellSouth will store in its LIDB the billing number information provided by GNAPS. Under normal operating conditions, BellSouth shall include GNAPS's billing number information in its LIDB no later than two business days following BellSouth's receipt of such billing number information, provided that BellSouth shall not be held responsible for any delay or failure in performance to the extent such delay or failure is caused by circumstances or conditions beyond BellSouth's reasonable control. BellSouth will store in its LIDB an unlimited volume of GNAPS's working telephone numbers.
- C. BellSouth will provide responses to on-line, call-by-call queries to the stored information for the specific purposes listed in the next paragraph.
- D. BellSouth is authorized to use the billing number information provided by GNAPS to perform the following functions for authorized users on an on-line basis:
 - 1. Validate a 14 digit Calling Card number where the first 10 digits are a line number or special billing number assigned by GNAPS, and where the last four digits (PIN) are a security code assigned by GNAPS.
 - 2. Determine whether GNAPS or the subscriber has identified the billing number as one which should not be billed for collect or third number calls, or both.
- E. GNAPS will provide its own billing number information to BellSouth for storage and to be used for Billed Number Screening and Calling Card Validation. GNAPS will arrange and pay for transport of updates to BellSouth.

IV. COMPLIANCE

Unless expressly authorized in writing by GNAPS, all billing number information provided pursuant to this Addendum shall be used for no purposes other than those set forth in this Addendum.

÷

Attachment 2 Page 76

EXHIBIT B

CALLING NAME DELIVERY (CNAM) DATABASE SERVICES

1. Definitions

For the purpose of this Attachment, the following terms shall be defined as:

CALLING NAME DELIVERY DATABASE SERVICE (CNAM) - The ability to associate a name with the calling party number, allowing the end user subscriber (to which a call is being terminated) to view the calling party's name before the call is answered. This service also provides GNAPS the opportunity to load and store its subscriber names in the BellSouth CNAM SCPs.

CALLING PARTY NUMBER (CPN) - The number of the calling party that is delivered to the terminating switch using common channel signaling system 7 (CCS7) technology, and that is contained in the Initial Address Message (IAM) portion of the CCS7 call setup.

COMMON CHANNEL SIGNALING SYSTEM 7 (CCS7) - A network signaling technology in which all signaling information between two or more nodes is transmitted over high-speed data links, rather than over voice circuits.

SERVICE CONTROL POINTs (SCPs) - The real-time data base systems that contain the names to be provided in response to queries received from CNAM SSPs.

SERVICE MANAGEMENT SYSTEM (SMS) - The main operations support system of CNAM DATABASE SERVICE. CNAM records are loaded into the SMS, which in turn downloads into the CNAM SCP.

SERVICE SWITCHING POINTs (SSPs) - Features of computerized switches in the telephone network that determine that a terminating line has subscribed to CNAM service, and then communicate with CNAM SCPs in order to provide the name associated with the calling party number.

SUBSYSTEM NUMBER (SSN) - The address used in the Signaling Connection Control Part (SCCP) layer of the SS7 protocol to designate an application at an end signaling point. A SSN for CNAM at the end office designates the CNAM application within the end office. BellSouth uses the CNAM SSN of 232.

2. Attachment

- 2.1 This Attachment contains the terms and conditions where BellSouth will provide to the GNAPS access to the BellSouth CNAM SCP for query or record storage purposes.
- 2.2 GNAPS shall submit to BellSouth a notice of its intent to access and utilize BellSouth CNAM Database Services pursuant to the terms and conditions of this Attachment. Said notice shall be in writing, no less than 60 days prior to GNAPS's access to BellSouth's CNAM Database Services and shall be addressed to GNAPS's Account Manager.

3. Physical Connection and Compensation

- BellSouth's provision of CNAM Database Services to GNAPS requires interconnection from GNAPS to BellSouth CNAM Service Control Points (SCPs).
 Such interconnections shall be established pursuant to Attachment 3 of this Agreement
 The appropriate charge for access to and use of the BellSouth CNAM Database service shall be as set forth in this Attachment.
- 3.2 In order to formulate a CNAM query to be sent to the BellSouth CNAM SCP, GNAPS shall provide its own CNAM SSP. GNAPS's CNAM SSPs must be compliant with TR-NWT-001188, "CLASS Calling Name Delivery Generic Requirements".
- 3.3 If GNAPS elects to access the BellSouth CNAM SCP via a third party CCS7 transport provider, the third party CCS7 provider shall interconnect with the BellSouth CCS7 network according to BellSouth's Common Channel Signaling Interconnection Guidelines and Telcordia (formerly BellCore)'s CCS Network Interface Specification document, TR-TSV-000905. In addition, the third party provider shall establish CCS7 interconnection at the BellSouth Local Signal Transfer Points (LSTPs) serving the BellSouth CNAM SCPs that GNAPS desires to query.

3.4 Out-Of-Region Customers

If the customer queries the BellSouth CNAM SCP via a third party national SS7 transport provider, the third party SS7 provider shall interconnect with the BellSouth CCS7 network according to BellSouth's Common Channel Signaling Interconnection Guidelines and Telcordia's (formerly BellCore's) CCS Network Interface Specification document, TR-TSV-000905. In addition, the third party provider shall establish SS7 interconnection at one or more of the BellSouth Gateway Signal Transfer Points (STPs). The payment of all costs associated with the transport of SS7 signals via a third party will be established by mutual agreement of the Parties in writing and shall, by this reference become an integral part of this Agreement.

4. CNAM Record Initial Load and Updates

- 4.1 The mechanism to be used by GNAPS for initial CNAM record load and/or updates shall be determined by mutual agreement. The initial load and all updates shall be provided by GNAPS in the BellSouth specified format and shall contain records for every working telephone number that can originate phone calls. It is the responsibility of GNAPS to provide accurate information to BellSouth on a current basis.
- 4.2 Updates to the SMS shall occur no less than once a week, reflect service order activity affecting either name or telephone number, and involve only record additions, deletions or changes.
- 4.3 GNAPS CNAM records provided for storage in the BellSouth CNAM SCP shall be available, on a SCP query basis only, to all Parties querying the BellSouth CNAM SCP. Further, CNAM service shall be provided by each Party consistent with state and/or federal regulation.

Version 1Q00:3/6/00

......

BELLSOUTH/GNAPS RATES NETWORK ELEMENTS

| | | AND OTHER SER | VICES | | | | | | | |
|--|-------|---------------|---------|---------|----------|---------|---------|--------|---------|--------|
| | | | | | | | | | | |
| DESCRIPTION | USOC | AL | FL | GA | KY | LA | MS | NC | SC | TN |
| NIDS | | <u> </u> | | | <u> </u> | | | | | |
| NID (all types), per month | UNDAX | NA | \$1.08 | NA | \$1.80 | NA | NA | \$0.52 | NA | \$0.56 |
| Installation of 2-Wire/4Wire CLEC NID | UNDAX | | | | | | | 40.02 | + | |
| NRC - 1st | UNDAX | NA | \$70.32 | NA | NA | NA | NA | NA | NA | NA |
| NRC - Add'i | UNDAX | NA | \$54.35 | NA | NA | NA | NA | NĂ | NA | NA |
| NID to NID Cross Connect, 2-Wire or 4-Wire, NRC | UNDC2 | NA | \$6.15 | NA | NA | NA | NA | NA | NA | NA |
| NID per 2-Wire Analog VG Loop, Per Month | UNDAX | \$1.18 | NA | \$1.10 | NA | \$1.09 | \$1.22 | NA | \$1.13 | NA |
| NRC - 1st | UNDAX | \$1.44 | NA | \$2.10 | NA | \$2.02 | \$2.84 | NA | \$1.36 | NA |
| NRC - Add'l | UNDAX | \$1.44 | NA | \$2.10 | NA | \$2.02 | \$2.84 | NA | \$1.36 | NA |
| NRC - Disconnect Charge - 1st | UNDAX | \$1.44 | NA | NA | NA | \$2.01 | \$2.84 | NA | NA | NA |
| NRC - Disconnect Charge - Add'l | UNDAX | \$1,44 | NÅ | NA | NA | \$2.01 | \$2.84 | NA | NA | NA |
| NRC - Incremental Charge - Manual Service Order - 1st | SOMAN | \$27.37 | NA | \$18.94 | NA | \$18,14 | \$25.52 | NA | \$44.42 | NA |
| NRC - Incremental Charge - Manual Service Order - Add'I | SOMAN | \$12.97 | NA | \$8.42 | NA | \$8.06 | \$11.34 | NA | \$13.55 | NA |
| NRC - Incremental Charge - Manual Service Order - Disconnect | SOMAN | \$17.77 | NA | NA | NA | \$11.41 | \$16.06 | NA | NA | NA |
| NID per 4-Wire Analog VG Loop, Per Month | UNDAX | \$1.30 | NA | \$1,21 | NA | \$1.22 | \$1.34 | NA | \$1.25 | NA |
| NRC - 1st | UNDAX | \$1.44 | NA | \$2.10 | NA | \$2.02 | \$2.84 | NA | \$1.35 | NA |
| NRC - Add'l | UNDAX | \$1.44 | NA | \$2.10 | NA | \$2.02 | \$2.84 | NA | \$1.35 | NA |
| NRC - Disconnect Charge - 1st | UNDAX | \$1,44 | NA | NA | NA | \$2.01 | \$2.84 | NA | NA | NA |
| NRC - Disconnect Charge - Add'l | UNDAX | \$1.44 | NA | NA | NA | \$2.01 | \$2.84 | NA | NA | NA |
| NRC - Incremental Charge - Manual Service Order - 1st | SOMAN | \$27.37 | NA | \$18.94 | NA | \$18.14 | \$25.52 | NA | \$44.06 | NA |
| NRC - Incremental Charge - Manual Service Order - Add'l | SOMAN | \$12.97 | NA NA | \$8.42 | NA | \$8.06 | \$11.34 | NA | \$13.55 | NA |
| NRC - Incremental Charge - Manual Service Order - Disconnect | SOMAN | \$17.77 | NA | NA | NA | \$11.41 | \$16.06 | NA | NA | NA |
| NID per 2-Wire ISDN Digital VG Loop, Per Month | UNDAX | \$1.18 | NA | \$1.10 | NA | \$1.08 | \$1.22 | NA | \$1.13 | NA |
| NRC - 1st | UNDAX | \$1.44 | NA | \$2.10 | NA | \$2.02 | \$2.84 | NA | \$1.36 | NA |
| NRC - Add'i | UNDAX | \$1.44 | NA | \$2.10 | NA | \$2.02 | \$2.84 | NA | \$1.36 | NA |
| NRC - Disconnect Charge - 1st | UNDAX | \$1.44 | NA | NA | NA | \$2.01 | \$2.84 | NA | NA | NA |
| NRC - Disconnect Charge - Add'l | UNDAX | \$1.44 | NA | NA | NA | \$2.01 | \$2.84 | NÁ | NA | NA |
| NRC - Incremental Charge - Manual Service Order - 1st | SOMAN | \$27.37 | NA | \$18,94 | NA | \$18.14 | \$25.52 | ŇĂ | \$44.42 | NA |
| NRC - Incremental Charge - Manual Service Order - Add'I | SOMAN | \$12.97 | NA | \$8.42 | NA | \$8.06 | \$11.34 | NA | \$13.55 | NA |
| NRC - Incremental Charge - Manual Service Order - Disconnect | SOMAN | \$17.77 | NA | NA | NA | \$11.41 | \$16.06 | NA | NA | NA |
| NID per 2-Wire Asymmetrical Dig Subscriber Line (ADSL) Loop, Per Mo. | UNDAX | \$1.18 | NA | \$1.10 | NA | \$1.09 | \$1.22 | NA | \$1.13 | NA |
| NRC - 1st | UNDAX | \$1.44 | NA | \$2.10 | NA | \$2.02 | \$2.84 | NA | \$1.36 | NA |
| NRC - Add'l | UNDAX | \$1.44 | NA | \$2.10 | NA | \$2.02 | \$2.84 | NA | \$1.36 | NA |
| NRC - Disconnect Charge - 1st | UNDAX | \$1.44 | NA | NA | NA | \$2.01 | \$2.84 | NA | NA | NA |
| NRC - Disconnect Charge - Add'l | UNDAX | \$1.44 | NA | NA | NA | \$2.01 | \$2.84 | NA | NA | NA |
| NRC - Incremental Charge - Manual Service Order - 1st | SOMAN | \$27.37 | NA | \$18.94 | NA | \$18.14 | \$25.52 | NA | \$44.42 | NA |
| NRC - Incremental Charge - Manual Service Order - Add'I | SOMAN | \$12.97 | NA | \$8.42 | NA | \$8.06 | \$11.34 | NA | \$13.55 | NA |
| NRC - Incremental Charge - Manual Service Order - Disconnect | SOMAN | \$17.77 | NA | NĂ | NA | \$11.41 | \$16.06 | NA | NA | NA_ |
| NID per 2-Wire High Bit Rate Dig Subscriber Line (HDSL) Loop | UNDAX | \$1.18 | NA | \$1.10 | NA | \$1.09 | \$1.22 | NA | \$1.13 | NA |
| NRC - 1st | UNDAX | \$1.44 | NA | \$2.10 | NA | \$2.02 | \$2.84 | NA | \$1.36 | NA |
| NRC - Add1 | UNDAX | \$1.44 | NA | \$2.10 | NA | \$2.02 | \$2.84 | NA | \$1.36 | NA |
| NRC - Disconnect Charge - 1st | UNDAX | \$1.44 | NA | NĀ | NA | \$2.01 | \$2.84 | NA | NA | NA |
| NRC - Disconnect Charge - Add'l | UNDAX | \$1.44 | NA | NA | NA | \$2.01 | \$2.84 | NA | NA | NA |
| NRC - Incremental Charge - Manual Service Order - 1st | SOMAN | \$27.37 | NA | \$18,94 | NĂ | \$18.14 | \$25.52 | NA | \$44.42 | NA |
| NRC - Incremental Charge - Manual Service Order - Add'i | SOMAN | \$12.97 | NA | \$8.42 | ŇA | \$8.06 | \$11.34 | NA | \$13.55 | NA |
| NRC - Incremental Charge - Manual Service Order - Disconnect | SOMAN | \$17.77 | NA | NA | NA | \$11.41 | \$16.06 | NA | NĂ | NA |
| NID per 4-Wire High Bit Rate Dig Subscriber Line (HDSL) Loop | UNDAX | \$1.30 | NA | \$1.21 | NA | \$1.21 | \$1.34 | NA | \$1.25 | NA |
| NRC - 1st | UNDAX | \$1.44 | NA | \$2.10 | NA | \$2.02 | \$2.84 | NA | \$1.35 | NA |
| NRC - Add'l | UNDAX | \$1.44 | NA | \$2.10 | NA | \$2.02 | \$2.84 | NA | \$1.35 | NA |
| NRC - Disconnect Charge - 1st | UNDAX | \$1.44 | NA | NA | NA | \$2.01 | \$2.84 | NA | NA | NA |
| NRC - Disconnect Charge - Add'l | UNDAX | \$1.44 | NA | NA | NA | \$2.01 | \$2.84 | NA | NA | NA |
| NRC - Incremental Charge - Manual Service Order - 1st | SOMAN | \$27.37 | NA | \$18.94 | NA | \$18.14 | \$25.52 | NA | \$44.06 | NA |
| NRC - Incremental Charge - Manual Service Order - Add'l | SOMAN | \$12.97 | NA | \$8.42 | NA | \$8.06 | \$11.34 | NA | \$13.55 | NA |

Attachment 2 Exhibit C Rates - Page 2

| BELLSOUTH/GNAPS RATES |
|-----------------------|
| NETWORK ELEMENTS |

| | | AND OTHER SER | | | | _ | | | | |
|---|----------|---------------|---------|---------|----------|---------|---------|---------|---------|----------|
| | | | | | | | | T | | |
| NRC - Incremental Charge - Manual Service Order - Disconnect | SOMAN | \$17.77 | 1 NA | NA | NA | \$11.41 | \$16.06 | NA | NA | NA |
| NID per 4-Wire 56 Kbps Dig Grade Loop | UNDAX | \$1.30 | NA | \$1.21 | NA | \$1.21 | \$1.34 | NA | \$1.25 | NA |
| INRC - 1st | UNDAX | \$1.44 | NA | \$2.10 | NA | \$2.02 | \$2.84 | NA | \$1.35 | NA |
| NRC - Add' | UNDAX | \$1.44 | NA | \$2.10 | NA | \$2.02 | \$2.84 | NA | \$1.35 | NA |
| NRC - Disconnect Charge - 1st | UNDAX | \$1.44 | NA | NA | NA | \$2.01 | \$2.84 | NA | NA | NA |
| NRC - Disconnect Charge - Add'l | UNDAX | \$1.44 | NA | NA | NA | \$2.01 | \$2.84 | NA | NA | NA |
| NRC - Incremental Charge - Manual Service Order - 1st | SOMAN | \$27.37 | NA | \$18.94 | NA | \$18.14 | \$25.52 | NA | \$44.06 | NA |
| NRC - Incremental Charge - Manual Service Order - Add'I | SOMAN | \$12.97 | NA | \$8.42 | NA | \$8.06 | \$11.34 | NA | \$13.55 | NA |
| NRC - Incremental Charge - Manual Service Order - Disconnect | SOMAN | \$17.77 | NA | NA | NA | \$11.41 | \$16.06 | NA | NA | NA |
| NID per 4-Wire 64 Kbps Dig Grade Loop | UNDAX | \$1.30 | NA | \$1.21 | NA | \$1.21 | \$1.34 | NA | \$1.25 | NA |
| NRC - 1st | UNDAX | \$1.44 | NA | \$2.10 | NA | \$2.02 | \$2.84 | NA | \$1.35 | NA |
| NRC - Add'l | UNDAX | \$1.44 | NA | \$2.10 | NA | \$2.02 | \$2.84 | NA | \$1.35 | NA |
| NRC - Disconnect Charge - 1st | UNDAX | \$1.44 | NA | NA | NA | \$2.01 | \$2.84 | NA | NA | NA |
| NRC - Disconnect Charge - Add'l | UNDAX | \$1.44 | NA | NA | NA | \$2.01 | \$2,84 | NA | NA | NA |
| NRC - Incremental Charge - Manual Svc Ord - 1st | SOMAN | \$27.37 | NA | \$18,94 | NA | \$18.14 | \$25.52 | NA | \$44.06 | NA |
| NRC - Incremental Charge - Manual Svc Ord - Add I | SOMAN | \$12.97 | NA | \$8.42 | NA | \$8.06 | \$11.34 | NA | \$13.55 | NA |
| NRC - Incremental Charge - Manual Svc Ord - Disconnect | SOMAN | \$17.77 | NA | NA | NA | \$11.41 | \$16.06 | NA | NA | NA |
| NID per 2-Wire Unbundled Copper Loop, per month | UNDAX | \$1.55 | \$1.55 | \$1.55 | \$1.55 | \$1.55 | \$1.55 | \$1.55 | \$1.55 | \$1.55 |
| NRC - 1st | UNDAX | \$5.60 | \$5.60 | \$5.60 | \$5.60 | \$5.60 | \$5.60 | \$5.60 | \$5.60 | \$5.60 |
| NRC - Add'I | UNDAX | \$5.60 | \$5.60 | \$5.60 | \$5.60 | \$5.60 | \$5.60 | \$5.60 | \$5.60 | \$5.60 |
| NRC - Disconnect Charge - 1st | UNDAX | NA | NA | NA | NA | NA | NA | NA | NA | NA |
| NRC - Disconnect Charge - Add'l | UNDAX | NA | NA | NA | NA | NA | NA | NA | NA | NA |
| NRC - Incremental Charge - Manual Svc. Ord - 1st | SOMAN | \$47.00 | \$47.00 | \$47.00 | \$47.00 | \$47.00 | \$47.00 | \$47.00 | \$47.00 | \$47.00 |
| NRC - Incremental Charge - Manual Svc. Ord - Add1 | SOMAN | \$21.00 | \$21.00 | \$21.00 | \$21.00 | \$21.00 | \$21.00 | \$21.00 | \$21.00 | \$21.00 |
| NRC - Incremental Charge - Manual Svc. Ord Disconnect | SOMAN | NA | NA | NA | NA | NA | NA | NA | NA | NA |
| | | | | | | | | | | |
| Nonrecurring Charge - customer transfer, feature additions, changes (1) | | \$5.00 | NA | NA | NA | NA | \$5.00 | NA | NA | NA |
| | | 1 | 1 | 1 | 1 | | | | 1 | |
| LOOP, EXCLUDING NID | | 1 | | | | | | - | | |
| 2-Wire Analog VG Loop (Standard), per month | TBD | NA | NA | NA | \$18.20 | NA | NA | NA | NA | NA |
| NRC - 1st | | NA | NA | NA | \$86.08 | NA | NA | NA | NA | NA |
| NRC - Add'i | | NA | NA | NA | \$58.57 | NA | NA | NA | NA | NA |
| 2-Wire Analog VG Loop (Customized), per month | TBD | NA | NA | NA | \$21.41 | NA | NA | NA | NA | NA |
| NRC - 1st | | NA | NA | NA | \$236.75 | NA | NA | NA | NA | NA |
| NRC - Add'i | 1 | NA | NA | NA | \$177.10 | NA | NA | NA | NA | NA |
| 4-Wire Analog VG Loop (Standard), per month | TBD | NA | NA | NA | \$26.38 | NA | NA | NA | NA | NA |
| NRC - 1st | | NA | NA | NA | \$457.14 | NA | NA | NA | NA | NA |
| NRC - Add'i | | NA | NA | NA | \$348.83 | NA | NA | NA | NA | NA |
| 2-Wire ISDN Digital Grade Loop (Standard), per month | TBD | NA | NA | NA | \$29.65 | NA | NA | NA | NA | NA |
| NRC - 1st | _ | NA | NA | NA | \$541.28 | NA | NA | NA | NA | NA |
| NRC - Add'i | | NA | NA | NA | \$431.61 | NA | NA | NA | NA | NA |
| 2-Wire ADSL Loop (Standard), per month | TBD | NA | NA | NA | \$10.63 | NA | NA | NA | NA | NA |
| NRC - 1st | | NA | NA | NA | \$713.50 | NA | NA | NA | NA | NA |
| NRC - Add'l | | NA | NA | NA | \$609.44 | NA | NA | NA | NA | NA |
| 2-Wire HDSL Loop (Standard), per month | TBD | NA | NA | NA | \$7.40 | NA | NA | NA | NA | NA |
| NRC - 1st | | NA | NA | NA | \$713.50 | NA | NA | NĂ | NA | NA |
| NRC - Add'I | | NA | NA | NA | \$609.44 | NA | NA | NA | NA | NA |
| 4-Wire HDSL Loop (Standard), per month | TBD | NA | NA | NA | \$9.70 | NA | NA | NA | NA | NA |
| NRC - 1st | | NA | NA | NA | \$748.93 | NA | NA | NA | NA | NA |
| NRC - Add'l | | NA | NĂ | NA | \$646.17 | NA | NA | NA | NA | NA |
| | <u> </u> | | 1 | | 1 | | | | | <u> </u> |
| OOP, INCLUDING NID | | | | | | | | | | |
| 2-Wire Analog VG Loop | | | | | | | | | | |
| RC - Statewide, per month | UEAL2 | NA | \$17.00 | NA | NA | NA | NA | \$16.71 | NA – | \$18.00 |

147 of 452

Attachment 2 Exhibit C Setse Dom 2

| | | LLSOUTH/GNAPS NETWORK ELEM AND OTHER SER | ENTS | | | • | | | f | lates - Page 3 |
|--|-------|--|----------|----------------------|---------|-------------------|----------|--------------|----------|----------------|
| | | | | | | | | | | |
| RC - Zone 1, per month (Note 2) | TBD | NA | \$13.75 | NA | NA | ŇA | NA | TBD | NA | \$15.54 |
| RC - Zone 2, per month (Note 2) | TBD | NA NA | \$20.13 | NA | NA | NA | NA | TBD | NA | \$19.55 |
| RC - Zone 3, per month (Note 2) | TBD | NA | \$44.40 | NA | NA | NA | NA | TBD | NA | \$28.02 |
| RC - Zone 3, per month (Note 2) | TBD | NA | NA | NA | NA | NA | NA | NA | NA | NA |
| | UEAL2 | NA NA | \$140.00 | NA NA | NA | NA | NA | \$86.50 | NA | \$58.50 |
| NRC - 1st NRC - Add'I | UEAL2 | NA NA | \$42.00 | NA | NA NA | NA | NA | \$27.80 | NA | \$31.00 |
| NRC - Add T NRC - Incremental Charge - Order Coordination - Time Specific (per LSR) | OCOSL | NA | \$55.00 | NA | NA | NA | NA | \$55.00 | NA | \$55.00 |
| | UUUSL | | \$35.00 | INA | | | | 403.00 | | 400.00 |
| 2-Wire Analog VG Loop-SL1 | UEAL2 | \$19.04 | \$17.00 | \$16.51 | NA | \$19.35 | \$21.26 | \$16.71 | \$22.49 | \$18.00 |
| RC - Statewide, per month | TBD | \$16.90 | \$13.75 | \$14,21 | NA NA | \$15.82 | \$15.58 | TBD | \$18.48 | \$15.54 |
| RC - Zone 1, per month (Note 2) | | | | | | | | TBD | \$27.87 | \$19.55 |
| RC - Zone 2, per month (Note 2) | TBD | \$21.76 | \$20.13 | \$16.41 | NA | \$21.75 | \$20.65 | TBD | \$36.91 | \$28.02 |
| RC - Zone 3, per month (Note 2) | TBD | \$28.48 | \$44.40 | \$26.08 | NA | \$32.93 | 534.77 | | NA | 320.02 NA |
| RC - Zone 4, per month (Note 2) | TBD | NA | NA | NA | NA | NA | \$45.88 | NA EBE EO | | \$78.93 |
| NRC - 1st | UEAL2 | \$59.03 | \$80.00 | \$42.54 | NA | \$40.69 | \$59.25 | \$86.50 | \$70.44 | |
| NRC - Add'l | UEAL2 | \$43.14 | \$55.00 | \$31.33 | NA | \$29.96 | \$43.67 | \$27.80 | \$44.05 | \$50.98 |
| NRC - Disconnect Charge - 1st | UEAL2 | \$15.21 | NA | NA | NA | \$16.48 | \$16.35 | NA | NA | NA |
| NRC - Disconnect Charge - Add'l | UEAL2 | \$3.22 | NA | NA | NA | \$3.36 | \$4.06 | NA | NA | NA |
| NRC - Incremental Charge - Manual Service Order - 1st | SOMAN | \$27.37 | NA | \$18.94 | NA | \$18.14 | \$25.52 | NA | \$44.22 | NA |
| NRC - Incremental Charge - Manual Service Order - Add'l | SOMAN | \$12.97 | NA | \$8.42 | NA | \$8.06 | \$11.34 | NA | \$13.55 | NA |
| NRC - Incremental Charge - Manual Service Order - Disconnect | SOMAN | \$17.77 | NA | NA | NA | \$11.41 | \$16.06 | NA | NA | NA |
| NRC - Loop Make-Up | UEANM | TBD | TBD | TBD | TBD | TBD | TBD | TBD | TBD | TBD |
| 2-Wire Analog VG Loop-SL2 w/loop or ground start signaling | | | | | | | | | | |
| RC - Statewide, per month | UEAL2 | \$22.43 | \$17.00 | \$19.57 | NA | \$22.84 | \$25.05 | \$25.89 | \$26.25 | \$26.02 |
| RC - Zone 1, per month (Note 2) | TBD | \$19.90 | \$13.75 | \$16.84 | NA | \$18.67 | \$18.35 | TBD | \$21.57 | \$22.46 |
| RC - Zone 2, per month (Note 2) | TBD | \$25.63 | \$20.13 | \$19.45 | NA | \$25.67 | \$24.33 | TBD | \$32.53 | \$28.27 |
| RC - Zone 3, per month (Note 2) | TBD | \$33.55 | \$44.40 | \$30.92 | NA | \$38.86 | \$34.77 | TBD | \$43.08 | \$40.51 |
| RC - Zone 4, per month (Note 2) | TBD | NA | NA | NA | NA | NA | NA | NA | NA | NA |
| NRC - 1st | UEAL2 | \$145.46 | \$140.00 | \$104.17 | NA | \$99.69 | \$144.01 | \$192.64 | \$178.12 | \$192.97 |
| NRC - Add'i | UEAL2 | \$108.40 | \$42.00 | \$78.10 | NA | \$74.73 | \$107.70 | \$140.49 | \$128.80 | \$140,72 |
| NRC - Disconnect Charge - 1st | UEAL2 | \$40.31 | NA | NA | NA | \$28.73 | \$40.98 | NA | NA | NA |
| NRC - Disconnect Charge - Add'l | UEAL2 | \$26.01 | NA | NA | NA | \$18.87 | \$26.95 | NA | NA | NA |
| NRC - Incremental Charge - Manual Service Order - 1st | SOMAN | 527.37 | NA | \$18.94 | NA | \$18.14 | \$25.52 | NA | \$44.42 | NĂ |
| NRC - Incremental Charge - Manual Service Order - Add'i | SOMAN | \$12.97 | NA | \$8.42 | NA | \$8.06 | \$11.34 | NA | \$13.55 | NA |
| NRC - Incremental Charge - Manual Service Order - Disconnect | SOMAN | \$17.77 | NA | NA | NA | \$11.41 | \$26.95 | I NA | NA | NA |
| NRC - Incremental Charge - Order Coordination - Time Specific (per LSR) | OCOSL | \$45.99 | \$55.00 | \$34.22 | NA | \$32.77 | \$45.27 | \$55.00 | \$45.43 | \$55.00 |
| 2-Wire Analog VG Loop-SL2 w/ reverse battery signaling | | | | | | 1 | | 1 | | |
| RC - Statewide, per month | UEAR2 | \$22.43 | \$17.00 | \$19.57 | NA | \$22.84 | \$25.05 | \$25.89 | \$26.25 | \$26.02 |
| RC - Zone 1, per month (Note 2) | TBD | \$19.90 | \$13.75 | \$16.84 | NA | \$18.67 | \$18.35 | TBD | \$21.57 | \$22.46 |
| RC - Zone 2, per month (Note 2) | TBD | \$25.63 | \$20.13 | \$19.45 | NA | \$25.67 | \$24.33 | TBD | \$32.53 | \$28.27 |
| RC - Zone 3, per month (Note 2) | TBD | \$33.55 | \$44.40 | \$30.92 | NA | \$38.86 | \$34.77 | TBD | \$43.08 | \$40.51 |
| RC - Zone 4, per month (Note 2) | TBD | NA | NA | NA | NA | NA | \$45.88 | NA | NA | NA |
| NRC - 1st | UEAR2 | \$145.46 | \$140.00 | \$104.17 | NA | \$99.69 | \$144.01 | \$192.64 | \$178.12 | \$192.97 |
| NRC - Add1 | UEAR2 | \$108.40 | \$42.00 | \$78.10 | NA | \$74.73 | \$107.70 | \$140.49 | \$128.80 | \$140.72 |
| NRC - Disconnect Charge - 1st | UEAR2 | \$40.31 | NA | NA | NA | \$28.73 | \$40.98 | NA | NA | NA |
| NRC - Disconnect Charge - Add'l | UEAR2 | \$26.01 | NA | NA . | NA | \$18.87 | \$26.95 | NA | NA | NA |
| NRC - Incremental Charge - Manual Service Order - 1st | SOMAN | \$27.37 | NA | \$18.94 | NA | \$18.14 | \$25.52 | NA | \$44.42 | NA |
| NRC - Incremental Charge - Manual Service Order - 1st | SOMAN | \$12.97 | NA | \$8.42 | NA | \$8.06 | \$11.34 | NA | \$13.55 | NA |
| NRC - Incremental Charge - Manual Service Order - Disconnect | SOMAN | \$17.77 | NA | \$0.4Z NA | NA | \$0.00 \$11.41 | \$26.95 | NA | NA | NA |
| | | \$45.99 | \$55.00 | \$34.22 | NA NA | \$32.77 | \$45.27 | \$55.00 | \$45.43 | \$55.00 |
| NRC - Incremental Charge - Order Coordination - Time Specific (per LSR) | OCOCL | <u> </u> | \$53.00 | φ. 34 .22 | 1104 | #32.11 | | | 0.40 | 900.00 |
| 2-Wire Analog VG Loop (Standard) | | | | 1 N/A | \$20.00 | NA | NA | NA | NA | NA |
| RC - Statewide, per month | UEAL2 | NA | NA | NA | | | | NA NA | NA NA | NA NA |
| RC - Zone 1, per month (Note 2) | TBD | NA | NA | NA NA | \$14.79 | NA NA | NA NA | | NA NA | NA |
| RC - Zone 2, per month (Note 2) | TBD | NA | NA | | \$27.68 | | | NA NA | NA NA | NA NA |
| RC - Zone 3, per month (Note 2) | TBD | NA | NA | NA | \$47.78 | NA | NA | | I NA | NA |

-

.

| | | BE | LLSOUTH/GNAPS | RATES | | | | | | 1 | Exhibit C Raies - Page 4 |
|-----------|---|----------|---------------|----------------|-----------|----------|----------|----------|----------|----------|-----------------------------|
| | | <u> </u> | NETWORK ELEM | | | | | _ | _ | - | - |
| | | | | | | | | | | | |
| \square | RC - Zone 4, per month (Note 2) | TBD | NA | NA | NA | NA | NA | NA NA | NA | NA | NA |
| | NRC - 1st | UEAL2 | NA | NA | NA | \$86.08 | NA | NA | NA | NA | NA |
| | NRC - Add'i | UEAL2 | NA | NA | NA | \$58.57 | NA | NA | NA | NA | NA |
| | NRC - Loop Make-up | UEANM | NA | NA | NA | TBD | NA | NA | NA | NA | NA |
| \square | NRC - Manual Order Coordination | UEAMC | NA | NA | NA | TBD | NA | NA | NA | NA | NA |
| | NRC - Incremental Charge - Order Coordination - Time Specific (per LSR) | OCOSL | NA | NA | NA | \$55.00 | NA | NA | NA | NA | NA |
| 2-1 | Vire Analog VG Loop (Customized), w/ loop or ground start signaling | | | 1 | | | | <u> </u> | | | |
| H | RC - Statewide, per month | UEAL2 | NA | NA | NA | \$23.35 | NA | NA | NA | NĂ | NA |
| \square | RC - Zone 1, per month (Note 2) | TBD | NA | NA | NA | \$17.27 | NA | NA | NA | NA | NA |
| \square | RC - Zone 2, per month (Note 2) | TBD | NA | NA | NA | \$32.32 | NA | NA | NA | NA | NA |
| ПП | RC - Zone 3, per month (Note 2) | TBD | NA | NA | NA | \$55.78 | NA | NA | NA | NA | NA |
| | RC - Zone 4, per month (Note 2) | TBD | NA | NA | NA | NA | NA | NA | NA | NA | NA |
| | NRC - 1st | UEAL2 | NA | NA | NA | \$236.75 | NA | NA | NA | NA | NA |
| 177 | NRC - Add'l | UEAL2 | NA | NA | NA | \$177.10 | NA | NA | NA | NA | NA |
| П | NRC - Incremental Charge - Order Coordination - Time Specific (per LSR) | OCOSL | NA | NA | NA | \$55.00 | NA | NA | NA | NA | NA |
| 2-1 | Vire Analog VG Loop (Customized), w/ reverse battery signaling | | | | | | - | 1 | | | |
| | RC - Statewide, per month | UEAR2 | NA | NA | NA | \$23.35 | NA | NA | NA | NA | NA |
| | RC - Zone 1, per month (Note 2) | TBD | NA | NA | NA | \$17.27 | NA | NA | NA | NA | NA |
| | RC - Zone 2, per month (Note 2) | TBD | NA | NA | NA | \$32.32 | NA | NA | NA | NA | NA |
| | RC - Zone 3, per month (Note 2) | TBD | NA | NA NA | NA | \$55.78 | NA | NA | NA | NA | NA |
| | RC - Zone 4, per month (Note 2) | TBD | NA | NA | NA | NA | NA | NA | NA | NA | NA |
| H^{+} | NRC - 1st | UEAR2 | NA | NA | NA | \$236.75 | NA | NA | NA | NA | NA |
| \square | NRC - Add'l | UEAR2 | NA | NA | NA | \$177.10 | NA | NA | NA | NA | NA |
| H | NRC - Incremental Charge - Order Coordination - Time Specific (per LSR) | OCOSL | NA | NA | NA | \$55.00 | NA | NA | NA | NA | NA |
| 4-1 | Vire Analog VG Loop | | | | [| | [| f | · | <u> </u> | |
| | RC - Statewide, per month | UEAL4 | \$30.00 | \$30.00 | \$25.86 | NA | \$31.52 | \$30.55 | \$27.20 | \$35.86 | \$18.00 |
| П | RC - Zona 1, per month (Note 2) | TBD | \$26.62 | \$24.26 | \$22.26 | NA | \$25.76 | \$22.38 | TBD | \$29.47 | \$15.54 |
| | RC - Zone 2, per month (Note 2) | TBD | \$34.28 | \$35.51 | \$25.70 | NA | \$35.42 | \$29.67 | TBD | \$44.44 | \$19.55 |
| | (RC - Zone 3, permonth (Note 2) | T8D | \$44.87 | \$78.35 | \$40.85 | NA | \$53.63 | \$42.40 | TBD | \$58.85 | \$28.02 |
| ТТ | RC - Zone 4, per month (Note 2) | TBD | NA | NA | NA | NA | NA | \$55.96 | NA | NA | NA |
| | NRC - 1st | UEAL4 | \$293.70 | \$141.00 | \$206.95 | NA | \$198,10 | \$289.06 | \$86.50 | \$383.39 | \$58.50 |
| | NRC - Add'l | UEAL4 | \$241.76 | \$43.00 | \$170.57 | NA | \$163.26 | \$238.19 | \$27.80 | \$286.77 | \$31.00 |
| | NRC - Disconnect Charge - 1st | UEAL4 | \$108.96 | NA | NA | NA | \$74.27 | \$108.14 | NA | NA | NA |
| | NRC - Disconnect Charge - Add'l | UEAL4 | \$57.01 | NA | NA | NA | \$39.44 | \$57,28 | NA | NA | NA |
| | NRC - Incremental Charge - Manual Service Order - 1st | SOMAN | \$27.37 | NA | \$18.94 | NA | \$18.14 | \$25.52 | NA | \$44.06 | NA |
| | NRC - Incremental Charge - Manual Service Order - Add1 | SOMAN | \$12.97 | NA | \$8.42 | NA | \$8.06 | \$11.34 | NA | \$13.55 | NA |
| | NRC - Incremental Charge - Manual Service Order - Disconnect | SOMAN | \$17.77 | NA | NA | NA | \$11.41 | \$16.06 | NA | NA | NA |
| | NRC - Incremental Charge - Order Coordination - Time Specific (per LSR) | OCOSL | \$45.99 | \$55.00 | \$34.22 | NA | \$32.77 | \$45.27 | \$55.00 | \$45.43 | \$55.00 |
| 4-1 | Vire Analog VG Loop (Standard) | | | | | | | | | | 400.00 |
| | RC - Statewide, per month | UEAL4 | NA | NA | NA | \$28.28 | NA | NA | NA | NA | NA |
| | RC - Zone 1, per month (Note 2) | TBD | NA | NA | NA | \$20.92 | NA | NA | NA | NA | NA |
| | RC - Zone 2, per month (Note 2) | TBD | NA | NA | NA | \$39.14 | NA | NA + | NA | NA | NA |
| | RC - Zone 3, per month (Note 2) | TBD | NA | NA | NA | \$67.56 | NA | NA | NA | NA | NA |
| | RC - Zone 4, per month (Note 2) | TBD | NA | NA | NA | NA | NA | NA | NA NA | NA | NA |
| ++ | NRC - 1st | UEAL4 | NA | NA | NA NA | \$457.14 | NA NA | NA NA | NA | NA NA | NA NA |
| ++ | NRC - Add'i | UEAL4 | NA | NA | NA NA | \$348.83 | NA | NA NA | NA | NA | NA NA |
| ┽╀ | NRC - Incremental Charge - Order Coordination - Time Specific (per LSR) | OCOSL | NA NA | NA | NA | \$55.00 | NA NA | NA NA | NA NA | NA NA | NA |
| 17.0 | Fire ISDN Digital Grade Loop | 0003L | | | <u>NA</u> | ູ ລວວ.ບບ | | INA | NA. | | NA |
| ŦŤ | RC - Statewide, per month | U1L2X | \$29.03 | \$40.00 | \$25.43 | NA | \$27.36 | £20.92 | \$27.20 | 823.47 | 619.00 |
| ++ | RC - Zone 1, per month (Note 2) | TBD | \$29.03 | \$32.34 | | | | \$29.83 | \$27.20 | \$32.47 | \$18.00 |
| ++ | RC - Zone 2, per month (Note 2) | TBD | \$25.76 | | \$21.89 | NA | \$22.36 | \$21.86 | TBD | \$26.68 | \$15.54 |
| ++ | RC - Zone 3, per month (Note 2) | TBD | \$43.42 | \$47.35 | \$25.27 | NA | \$30.75 | \$28.97 | TBD | \$40.24 | \$19.55 |
| ++ | RC - Zone 4, per month (Note 2) | TBD | NA | \$104.47 | \$40.17 | NA | \$40.56 | \$41.40 | TBD | \$53.29 | \$28.02 |
| ++ | NRC - 1st | U1L2X | \$331.85 | NA \$205.00 | NA | NA | NA | \$54.64 | NA | NA | NA AFO FO |
| | | | 1 9331.65 | \$306.00 | \$233.38 | NA | \$223.27 | \$326.38 | \$276.96 | \$423.04 | \$58.50 |

149 of 452

| | · | | LLSOUTH/GNAPS NETWORK ELEM AND OTHER SER | ENTS | r | | r · · · · | · | ····- | F | Exhibit C Rates - Page 5 |
|------------------------|--|----------------|--|---------------------|----------------|----------|----------------------|----------------------|----------------------|----------------|---------------------------------------|
| | | | | | | | | | | | |
| μ | NRC - Add I | U1L2X | \$255.87 | \$283.00 | \$180.35 | NA | \$172.63 | \$252.00 | \$234.99 | \$301.75 | \$31,00 |
| | NRC - Disconnect Charge - 1st | U1L2X | \$108.95 | NA | NA | NA | \$74.27 | \$108.14 | NA | NA | NA |
| $H \rightarrow $ | NRC - Disconnect Charge - Add'l | U1L2X | \$57.01 | NA | NA | NA | \$39.44 | \$57.27 | NA | NA | NA |
| -+-+ | NRC - Incremental Charge - Manual Service Order - 1st | SOMAN | \$27.37 | NA | \$18.94 | NA | \$18.14 | \$25.52 | NA NA | \$44.42 | NA NA |
| H+ | NRC - Incremental Charge - Manual Service Order - Add'l NRC - Incremental Charge - Manual Service Order - Disconnect | SOMAN SOMAN | \$12.97 \$17.77 | NA NA | \$8.42 NA | NA NA | \$8.06 \$11.41 | \$11.34 \$16.06 | NA NA | \$13.55 NA | |
| ++-+- | NRC - Incremental Charge - Manual Service Order - Disconnect NRC - Incremental Charge - Order Coordination - Time Specific (per LSR) | OCOSL | \$17.77 | \$55.00 | \$34.22 | \$55.00 | \$11.41 | \$45.27 | \$55.00 | \$45.43 | \$55.00 |
| 12-W | ire ISDN Digital Grade Loop (Standard) | | | \$33.00 | 334.22 | \$55.00 | \$32.11 | - 04J.Z/ | 355.00 | <u> </u> | |
| 2-11 | RC - Statewide, per month | U1L2X | NA | NA | NA | \$31.99 | NA | NA | NA | NA | NA |
| ++-+- | RC - Zone 1, per month (Note 2) | TBD | NA | NA | NA | \$23.66 | NA | NA | NA | NA | NA |
| H+ | RC - Zone 2, permonth (Note 2) | TBD | | NA | NA | \$44.28 | NA | NA | NA | NA | NA |
| | RC - Zone 3, per month (Note 2) | TBD | NA | NA | NA | \$76.42 | NA | NA | NA | NA | NA |
| | RC - Zone 4, per month (Note 2) | TBD | NA | NA | NA | NA | NA | NA | NA | NA | NA |
| | NRC - 1st | UIL2X | NA | NA | NA | \$541.28 | NA | NA | NA | NA | NA |
| TT T | NRC - Add1 | U1L2X | NA | NA | NA | \$431.61 | NA | NA | NA | NA | NA |
| | NRC - Incremental Charge - Order Coordination - Time Specific (per LSR) | OCOSL | NA | NA | NA | \$55.00 | NA | NA | NA | NA | NA |
| 2-W | ire Asymmetrical Dig Subscriber Line (ADSL) Compatible Loop | | 1 | | | | | | | | |
| | RC - Statewide, per month | UAL2X | \$15.11 | \$15.81 | \$13.05 | NA | \$15.39 | \$14.83 | \$17.00 | \$20.81 | \$18.46 |
| Ш | RC - Zone 1, per month (Note 2) | TBD | \$13.41 | \$12.78 | \$11.23 | NA | \$12.58 | \$10.87 | TBD | \$17.10 | \$15.93 |
| | RC - Zone 2, per month (Note 2) | TBD | \$17.26 | \$18.72 | \$12.97 | NA | \$17.30 | \$14.40 | TBD | \$25.79 | \$20.05 |
| | RC - Zone 3, per month (Note 2) | TBD | \$22.60 | \$41.29 | \$20.62 | NA | \$26.19 | \$20.58 | TBD | \$34.15 | \$28.74 |
| | RC - Zone 4, per month (Note 2) | TBD | NA | NA | NA | NA | NA | \$27.16 | NA | NA | NA |
| | NRC - 1st | UAL2X | \$514.21 | \$113.85 | \$359.73 | NA | \$343.13 | \$504.82 | \$280.15 | \$600.61 | \$640.79 |
| H + | NRC - Add'l NRC - Disconnect Charge - 1st | UAL2X UAL2X | \$464.58 \$106.65 | \$99.61 NA | \$325.15 NA | NA | \$310.03 \$72.54 | \$456.24 \$105.86 | \$243.91 NA | \$507.33 NA | \$541.94 NA |
| H + H | NRC - Disconnect Charge - Add'l | SOMAN | \$56,98 | NA NA | NA NA | NA NA | \$72.54 | \$105.66 | NA | NA NA | NA NA |
| $\left + + \right $ | NRC - Incremental Charge - Manual Service Order - 1st | SOMAN | \$27.37 | NA NA | \$18.94 | NÁ | \$18.14 | \$25.52 | NA | \$44.42 | NA |
| | NRC - Incremental Charge - Manual Service Order - Add'l | SOMAN | \$12.97 | NA NA | \$8.42 | NA | \$8.06 | \$11.34 | NA | \$13.55 | NA |
| <u>}</u> | NRC - Incremental Charge - Manual Service Order - Disconnect | SOMAN | \$17.77 | NA | NA | NA | \$11.41 | \$16.06 | NA | NA | NA |
| H | NRC - Incremental Charge - Order Coordination - Time Specific (per LSR) | OCOSL | \$45.99 | \$55.00 | \$34.22 | NA | \$32.77 | \$45.27 | \$55.00 | \$45.43 | \$55.00 |
| 2-W | re ADSL Loop (Standard) | | | | | | | | | | |
| HT | RC - Statewide, per month | UAL2X | NA | NA NA | NA | \$11.89 | NA | NA | NA | NA | NA |
| | RC - Zone 1, per month (Note 2) | TBD | NA | NA | NA | \$8.79 | NA | NA | NA | NA | NA |
| Π | RC - Zone 2, per month (Note 2) | TBD | NA | NA | NA | \$16.46 | NA | NA | NA | NA | NA |
| | RC - Zone 3, per month (Note 2) | TBD | NA | NA | NĂ | \$28.40 | NA | NA | NA | NA | NA |
| | RC - Zone 4, per month (Note 2) | TBD | NA | NA | NA | NA | NA | NA | NA | NA | NA |
| | NRC - 1st | UAL2X | NA | NA | NÁ | \$713.50 | NA | NA | NA | NA | NA |
| | NRC - Add'l | UAL2X | NA | NA NA | NA | \$609.44 | NA | NA | NA | NA | NA |
| | NRC - Incremental Charge - Order Coordination - Time Specific (per LSR) | OCOSL | NA | NA | NA | \$55.00 | NA | NA | NA | NA | NA |
| 2-Wi | re High Bit Rate Dig Subscriber Line (HDSL) Compatible Loop | | | | | | | | | | |
| H | RC - Statewide, per month | UHL2X | \$11.76 | \$12.12 | \$9.15 | NA | \$11.61 | \$11.60 | \$17.00 | \$14.86 | \$13.46 |
| H + | RC - Zone 1, per month (Note 2) | TBD | \$10.44 | \$9.80 | \$7.88 | NA | \$9.49 | \$8.50 | TBD | \$12.21 | \$11.62 |
| ↓↓ | RC - Zone 2, per month (Note 2) | TBD | \$13.44 | \$14.35 | \$9.09 | NA | \$13.05 | \$11.26 | TBD | \$18.41 | \$14.62 |
| H | RC - Zone 3, per month (Note 2) | TBD | \$17.59 | \$31.65 | \$14.46 | NA | \$19.76 | \$16,10 | TBD | \$24.39 | \$20.96 |
| ┝┼ ─ ┼ - | RC - Zone 4, per month (Note 2) | TBD UHL2X | NA \$514.21 | NA | NA \$359.73 | NA NA | NA \$343.13 | \$21.25 | NA | NA \$600.61 | NA \$640.79 |
| ├┼ - ├ | NRC - 19 | UHL2X | \$514.21 | \$113.85 \$99.61 | \$359.73 | NA NA | \$343,13 \$310,03 | \$504.82 \$456.24 | \$280,15 \$243,91 | \$507.33 | \$541.94 |
| H | NRC - Add I NRC - Disconnect Charge - 1st | UHL2X | \$464.58 | \$99.61 NA | \$325.15 NA | NA NA | \$72.54 | \$105.86 | \$243.91 NA | \$507.33 NA | 3541.94 NA |
| H + f | NRC - Disconnect Charge - Add'l | | \$56,98 | NA NA | NA NA | NA NA | \$39.42 | \$57.25 | NA NA | NA | NA NA |
| | NRC - Incremental Charge - Manual Service Order - 1st | SOMAN | \$27.37 | NA NA | \$18.94 | NA | \$18.14 | \$25.52 | NA | \$44.42 | NA |
| ┝┼╶╂┄ | NRC - Incremental Charge - Manual Service Order - Add'l | SOMAN | \$12.97 | NA NA | \$8.42 | NA NA | \$8.06 | \$11.34 | NA NA | \$13.55 | NA NA |
| ┝╂═╄╴ | NRC - Incremental Charge - Manual Service Order - Disconnect | SOMAN | \$17.77 | NA | NA | NA | \$11.41 | \$15.06 | NA | NA | NA |
| <u> </u> +-+- | NRC - Incremental Charge - Order Coordination - Time Specific (per LSR) | OCOSL | \$45.99 | \$55.00 | \$34.22 | NA | \$32.77 | \$45.27 | \$55.00 | \$45.43 | \$55.00 |
| 2-Wi | re HDSL Loop (Standard) | | + | 1 | | | | | | t | L |
| | P_1_P_1_P_P_1_P_2_P_1_P_2_P_2 | | <u> </u> | 1 | | l | | · | | · | · · · · · · · · · · · · · · · · · · · |

BELLSOUTH/GNAPS RATES NETWORK ELEMENTS

| | | | AND OTHER SER | | | | | | | | |
|-----------------------------------|--|-------|-----------------|----------|----------|----------|----------|----------|-----------|----------|----------|
| | | | | | | | | | | | |
| RC - Slatewide, per month | | UHL2X | NA | NA | NA | \$8.51 | NA | NA - | NA | NA | NA |
| RC - Zone 1, permonth (Note | | TBD | NA | NA | NA | \$6.29 | NA | NA | NA | NA | NA |
| RC - Zone 2, per month (Note | | TBD | NA | NA | NA | \$11.78 | NA | NA | NA | NA | NA NA |
| RC - Zone 3, per month (Note | | TBD | NA | NA | NA | \$20.33 | NA | NA | NA | NA | NA |
| RC - Zone 4, per month (Note | 9 2) | TBD | NA | NA | NA | NA | NA | NA | NA | NA | NA |
| NRC - 1st | | UHL2X | NA | NA | NA | \$713.50 | NA | NA | NA | NA | NA |
| NRC - Add 1 | | UHL2X | NA | NA | NA | \$609.44 | NA | NA | NA | NA | NA |
| NRC - Incremental Charge - C | Order Coordination - Time Specific (per LSR) | OCOSL | NA | NA | NA | \$55.00 | NA | NA | NA | NA | NA |
| 4-Wire High Bit Rate Dig Subscrib | er Line (HDSL) Compatible Loop | | | | | 1 | 1 | | | | |
| RC - Statewide, per month | | UHL4X | \$14.39 | \$18.24 | \$12.07 | NA | \$16.39 | \$14.14 | \$27.20 | \$19.73 | \$17.91 |
| RC - Zone 1, per month (Note | 9 2) | TBD | \$12.77 | \$14.75 | \$10.39 | NA | \$13.40 | \$10.36 | TBD | \$16.21 | \$15,46 |
| RC · Zone 2, per month (Note | | TBD | \$16.44 | \$21.59 | \$12.00 | NA | \$18.42 | \$13,73 | TBD | \$24.45 | \$19.46 |
| RC - Zone 3, per month (Note | | TBO | \$21.52 | \$47.64 | \$19.07 | NA | \$27.89 | \$19.62 | TBD | \$32.38 | \$27.88 |
| RC - Zone 4, per month (Note | 2) | TBD | NA | NA | NA | NA | NA | \$25.90 | NA | NA | NA |
| NRC - 1st | | UHL4X | \$541,13 | \$116.91 | \$378.86 | NA | \$361.45 | \$531.21 | \$291.43 | \$625.11 | \$666.70 |
| NRC - Add'l | | UHL4X | \$491.50 | \$101.71 | \$344.28 | NA | \$328.35 | \$482.63 | \$255.46 | \$532.78 | \$568.86 |
| NRC - Disconnect Charge - 1s | t | UHL4X | \$106.65 | NA | NA | NA | \$72.54 | \$105.86 | NA | NA | NA |
| NRC - Disconnect Charge - Ac | id i | UHL4X | \$56.98 | NA | NA | NA | \$39.42 | \$57.25 | NA | NA | NA |
| NRC - Incremental Charge - M | anual Service Order - 1st | SOMAN | \$27.37 | NA | \$18.94 | NA | \$18.14 | \$25.52 | NA | \$44.06 | NA |
| NRC - Incremental Charge - M | | SOMAN | \$12.97 | NA | \$8.42 | NA | \$8.06 | \$11.34 | NA | \$13,55 | NA |
| NRC - Incremental Charge - M | anual Service Order - Disconnect | SOMAN | \$17.77 | NA | NA | NA | \$11.41 | \$16.06 | NA | NA | NA |
| NRC - Incremental Charge - O | rder Coordination - Time Specific (per LSR) | OCOSL | \$45.99 | \$55.00 | \$34.22 | NA | \$32.77 | \$45.27 | \$55.00 | \$45.43 | \$55.00 |
| 4-Wire HDSL Loop (Standard) | | | | | | | | | | | 1 |
| RC - Statewide, per month | | UHL4X | NA | NA | NA | \$10.39 | NA | NA | NA | NA | NA |
| RC - Zone 1, per month (Note | | TBD | NA | NA | NA | \$7.68 | NA | NA | NA | NA | NA |
| RC - Zone 2, per month (Note | | TBD | NA | NA | NA | \$14.38 | NA | NA | NA | NA | NA |
| RC - Zone 3, per month (Note | | TBD | NA | NA | NA | \$24.82 | NA | NA | NA | NA | NA |
| RC - Zone 4, per month (Note | 2) | TBD | NA | NA | NA | NA | NA | NA | NA | NA | NA |
| NRC - 1st | | UHL4X | NA | NA | NA | \$748.93 | NA | NA | NA | NA | NA |
| NRC - Add I | | UHL4X | NA | NA | NA | \$646.17 | NA | NA | NA | NA | NA |
| NRC - Incremental Charge - O | rder Coordination - Time Specific (per LSR) | OCOSL | NA | NA | NA | \$55.00 | NA | NA | NA | NA | NA |
| 4-Wire DS1 Digital Loop | | | | | | | | | | | |
| RC - Stalewide, per month | | USLXX | \$64.65 | \$80.00 | \$64.52 | \$67.96 | \$72.86 | \$69.59 | \$151.50 | \$72.55 | TBD |
| RC - Zone 1, per month (Note | | TBD | \$57.37 | \$64.69 | \$55.53 | \$50.26 | \$59.56 | \$50.99 | TBD | \$59.61 | TBO |
| RC - Zone 2, per month (Note | | TBD | \$73.87 | \$94.71 | \$64.13 | \$94.06 | \$81.88 | \$67.58 | TBD | \$89.90 | TBD |
| RC - Zone 3, per month (Note | | TBD | \$96.69 | \$208.93 | \$101.93 | \$162.34 | \$123.98 | \$96.58 | TBD | \$119.06 | TBD |
| RC - Zone 4, per month (Note | 2) | TBD | NA | NA | NA | NA | NA | \$127.47 | NA | NA | NA |
| NRC - 1st | | USLXX | \$610.13 | \$540.00 | \$429.98 | \$849.80 | \$410.38 | \$599.09 | \$568.96 | \$715.77 | TBD |
| NRC - Add'l | | USLXX | \$380.26 | \$465.00 | \$268.18 | \$523.27 | \$255.48 | \$373.90 | \$335.56 | \$421.50 | TBD |
| NRC - Disconnect Charge - 1st | | USLXX | \$134.77 | NA | NA | NA | \$92.35 | \$133.53 | NA | NA | NA |
| NRC - Disconnect Charge - Ad | d'I | USLXX | \$55.97 | NA | NA | NA | \$38.44 | \$56.25 | NA | NA | NA |
| NRC - Incremental Charge - M | anual Service Order - 1st | SOMAN | \$27.37 | NA | \$18.94 | NA | \$18.14 | \$25.52 | NA | \$43.77 | NA |
| NRC - Incremental Charge - M | anual Service Order - Add'l | SOMAN | \$12.97 | NA | \$8.42 | NA | \$8.06 | \$11.34 | NA | \$13.55 | NA |
| NRC - Incremental Charge - Ma | anual Service Order - Disconnect | SOMAN | \$17.77 | NA | NA | NA | \$11.41 | \$16.06 | NA | NA | NA |
| INRC - Incremental Charge - Or | der Coordination - Time Specific (per LSR) | OCOSL | \$49.18 | \$55.00 | \$34.52 | \$55.00 | \$33.05 | \$48.17 | NA | \$48.47 | NA |
| 4-Wire 56 Kbps Dig Grade Loop | | | | | | | | | | | |
| RC - Statewide, per month | | UDL56 | \$34.15 | \$48.33 | \$29.92 | NA | \$35.58 | \$34.95 | \$40.12 | \$41.70 | \$42.23 |
| RC - Zone 1, per month (Note | 2) | TBD | \$30.30 | \$39.08 | \$25.75 | NA | \$29.08 | \$25.61 | TBD | \$34.26 | \$36.45 |
| RC - Zone 2, per month (Note | 2) | TBD | \$39.02 | \$57.21 | \$29.74 | NA | \$39.98 | \$33.94 | TBD | \$51.67 | \$45.87 |
| RC - Zone 3, per month (Note | 2) | TBD | \$51.07 | \$126.22 | \$47.27 | NA | \$60.54 | \$48.51 | ТВД | \$68.43 | \$65.75 |
| RC - Zone 4, per month (Note | 2) | TBD | NA | NA | NA | NA | NA | \$64.02 | NA | NA | NA |
| NRC - 1st | | UDL56 | \$498.05 | \$654.72 | \$348.55 | NA | \$333.28 | \$489.00 | \$642.74 | \$602.73 | \$643.00 |
| NRC - Add'l | | UDL56 | \$343.70 | \$428.45 | \$241.20 | NA | \$230.50 | \$337.93 | \$421.02 | \$393.50 | \$421.26 |
| NRC - Disconnect Charge - 1st | | 00000 | \$340.70 | 3420.45 | 9241.20 | 1100 1 | 9230.30 | | 1 3421.02 | 3393.30 | 44Z1.ZD |

Attachment 2 Exhibit C

Rales - Page 6

Attachment 2 Exhibit C Rates - Page 7

ł

| | | LLSOUTH/GNAPS NETWORK ELEM | ENTS | | | | | | I | Exhlorit Rates - Page 3 |
|---|-------|-------------------------------|----------|----------|----------|----------|----------|----------|----------|----------------------------|
| | | | | | | | | | T T | |
| NRC - Disconnect Charge - Add'l | UDL56 | \$64.25 | NA | NA | NA | \$44.24 | \$64.35 | NA | \$13.55 | NA |
| NRC - Incremental Charge - Manual Service Order - 1st | SOMAN | \$27.37 | NA | \$18.94 | NA | \$18.14 | \$25.52 | NA | NA | NA |
| NRC - Incremental Charge - Manual Service Order - Add'I | SOMAN | \$12.97 | NA | \$8.42 | NA | \$8.06 | \$11.34 | NA | NA | NA |
| NRC - Incremental Charge - Manual Service Order - Disconnect | SOMAN | \$17.77 | NA | NA | NA | \$11.41 | \$16.06 | NA | NA | NA |
| NRC - Incremental Charge - Order Coordination - Time Specific (per LSR) | OCOSL | \$45.99 | \$55.00 | \$34.22 | NA | \$32.77 | \$45.27 | \$55.00 | \$45.43 | \$55.00 |
| 4-Wire 64 Kbps Dig Grade Loop | | | | | | | | | | 1 |
| RC - Statewide, per month | UDL64 | \$34.15 | \$48.33 | \$29.22 | NA | \$35.58 | \$34.95 | \$40.12 | \$41.70 | \$42.2 |
| RC - Zone 1, per month (Note 2) | TBD | \$30.30 | \$39.08 | \$25.75 | NA | \$29.08 | \$25,61 | TBD | \$34.26 | \$36.4 |
| RC - Zone 2, per month (Note 2) | TBD | \$39.02 | \$57.21 | \$29.74 | NA | \$39.98 | \$33.94 | TBD | \$51.67 | \$45.8 |
| RC - Zone 3, per month (Note 2) | TBD | \$51.07 | \$126.22 | \$47.27 | NA | \$60.54 | \$48.51 | TBD | \$68.43 | \$65.7 |
| RC - Zone 4, per month (Note 2) | TBD | NA | NA | NA | NA | NA | \$64.02 | NA | NA | NA |
| NRC - 1st | UDL64 | \$498.05 | \$654.72 | \$348,55 | NA | \$333.28 | \$489.00 | \$642.74 | \$602.73 | \$643.0 |
| NRC - Add I | UDL64 | \$343.70 | \$428.45 | \$241.20 | NA | \$230.50 | \$337.93 | \$421.02 | \$393.50 | \$421.2 |
| NRC - Disconnect Charge - 1st | UDL64 | \$129.62 | NA | NA | NA | \$87.99 | \$128.36 | NA | \$44.06 | NA |
| NRC - Disconnect Charge - Add'l | UDL64 | \$64.25 | NA | NA | NA | \$44.24 | \$64.35 | NA | \$13.55 | NA |
| NRC - Incremental Charge - Manual Service Order - 1st | SOMAN | \$27,37 | NA | \$18.94 | NA | \$18.14 | \$25.52 | NA | NA | NA |
| NRC - Incremental Charge - Manual Service Order - Add I | SOMAN | \$12.97 | NA | \$8.42 | NA | \$8.06 | \$11.34 | NA | NA | NÁ |
| NRC - Incremental Charge - Manual Service Order - Disconnect | SOMAN | \$17.77 | NA | NA | NA | \$11.41 | \$16.06 | NA | NA | NA |
| NRC - Incremental Charge - Order Coordination - Time Specific (per LSR) | OCOSL | \$45,99 | \$55.00 | \$34.22 | NA | \$32.77 | \$45.27 | \$55.00 | \$45.43 | \$55.0 |
| 2-Wire Unbundled Copper Loop | | · · · · | | | | | | | 1 | |
| RC - Statewide, per month | UCLPB | \$23.00 | \$23.00 | \$23.00 | \$23.00 | \$23.00 | \$23.00 | \$23.00 | \$23.00 | \$23.0 |
| RC - Zone 1, per month (Note 2) | TBD | TBD | \$18.60 | \$19.80 | TBN | \$18.80 | \$16.85 | TBD | \$18.90 | \$19.8 |
| RC - Zone 2, per month (Note 2) | TBD | TBD | \$27.23 | \$22.86 | TBN | \$25.85 | \$22.34 | TBD | \$28.50 | \$24.9 |
| RC - Zone 3, per month (Note 2) | TBD | TBD | \$60.07 | \$36.34 | TBN | \$39.14 | \$31.92 | TBD | \$37.75 | \$35.8 |
| RC - Zone 4, per month (Note 2) | TBD | NA | NA | NA | NA | NÁ | \$42.13 | NA | NA | NA |
| NRC - 1st | UCLPB | \$560.00 | \$560.00 | \$560.00 | \$560.00 | \$560.00 | \$560.00 | \$560.00 | \$560.00 | \$560. |
| NRC - Add'i | ÜCLPB | \$460.00 | \$460.00 | \$460.00 | \$460.00 | \$460.00 | \$460.00 | \$460.00 | \$460.00 | \$460. |
| NRC - Disconnect Charge - 1st | UCLPB | NA | NA | NÁ | NA | NA | NA | NA | NA | NA |
| NRC - Disconnect Charge - Add'l | UCLPB | NA | NA | NA | NA | NA | NA | NA | NA | NA |
| NRC - Incremental Charge - Manual Service Order - 1st | SOMAN | \$47.00 | \$47.00 | \$47.00 | \$47,00 | \$47.00 | \$47.00 | \$47.00 | \$47.00 | \$47.0 |
| NRC - Incremental Charge - Manual Service Order - Add'l | SOMAN | \$21.00 | \$21.00 | \$21.00 | \$21.00 | \$21.00 | \$21.00 | \$21.00 | \$21.00 | \$21.0 |
| NRC - Incremental Charge - Manual Service Order - Disconnect | SOMAN | \$16.00 | \$16.00 | \$16.00 | \$16.00 | \$16.00 | \$16.00 | \$16.00 | \$16.00 | \$16.0 |
| NRC - Incremental Charge - Manual Order Coordination - per loop | UCLMC | \$16.00 | \$16.00 | \$16.00 | \$16.00 | \$16.00 | \$16.00 | \$16.00 | \$16.00 | \$16.0 |
| DS3 Unbundled Local Loop | | | | | | | | | | |
| DS3 Unbundled Local Loop - per mile | 1L5ND | \$43.96 | \$40.01 | \$29.96 | \$43.69 | \$38.98 | \$54.39 | \$32.53 | \$56.71 | \$30.5 |

Attachment 2 Exhibit C Rates - Page 8

| | DE | LLSOUTH/GNAPS | DATES | | | | | | F | Exhibit C Railes - Page 8 |
|--|--------|---------------|----------|----------|------------|------------|----------|----------|---------------------------------------|------------------------------|
| | | NETWORK ELEM | | | | | | | • | 10.00 . 034 6 |
| | | AND OTHER SER | | | | | | | | |
| | | | | | | | | | 1 | |
| DS3 Unbundled Local Loop- per Facility Termination | UE3PX | \$456.18 | \$470.83 | \$392.61 | \$436.95 | \$497.08 | \$427.81 | \$387.01 | \$510.30 | \$400.21 |
| NRC - Facility Termination - 1st | UE3PX | \$973.58 | \$770.47 | \$770.96 | \$1.091.00 | \$709.14 | \$975.22 | \$964.04 | \$1.091.00 | \$726.16 |
| NRC - Facility Termination - Add'l | UE3PX | \$547.59 | \$436.40 | \$437,71 | \$661.23 | \$402.63 | \$549.17 | \$542.73 | \$654.13 | \$411.64 |
| NRC - Facility Termination - Disconnect - 1st | UE3PX | \$132.56 | \$108.95 | \$111.07 | NA | \$102.16 | \$134.07 | \$131.65 | NA | \$103.36 |
| NRC - Facility Termination - Disconnect - Add'l | UE3PX | \$129.07 | \$106.01 | \$108.14 | NA | \$99.46 | \$130.59 | \$128.19 | NA | \$100.59 |
| NRC - Incremental Charge-Manual Svc Order - 1st | SOMAC | \$70,10 | NA | \$54.64 | \$93.12 | \$50.25 | \$68.62 | \$69.34 | \$92.52 | \$53.03 |
| NRC - Incremental Charge-Manual Svc Order - Add'l | SOMAC | \$70.10 | NA | \$54.64 | \$93.12 | \$50.25 | \$68.62 | \$69.34 | \$92.52 | \$53.03 |
| NRC - Incremental Cost - Manual Svc. Order vs. Elect-Disconnect-1st | SOMAC | \$30.09 | NA | \$22.77 | NA | \$20.94 | \$28.59 | \$29.76 | NA | \$22.95 |
| NRC - Incremental Cost - Manual Svc. Order vs. Elect-Disconnect-Add'I | SOMAC | \$30.09 | NA | \$22.77 | NA | \$20.94 | \$28.59 | \$29.76 | NA | \$22.95 |
| STS-1 Unbundled Local Loop | | | | | | | | | | |
| STS-1 Unbundled Local Loop - per mile | 1L5ND | \$43.96 | \$40.01 | \$29.96 | \$43.69 | \$38.98 | \$54.39 | \$32.53 | \$56.71 | \$30.53 |
| STS-1 Unbundled Local Loop- per Facility Termination | UDLS1 | \$456.18 | \$470.83 | \$392.61 | \$436.95 | \$497.08 | \$427.81 | \$387.01 | \$510.30 | \$400.21 |
| NRC - STS-1 - Facility Termination - 1st | UDLS1 | \$973.58 | \$770.47 | \$770.96 | \$1,091 | \$709.14 | \$975.22 | \$964.04 | \$1,091 | \$726.16 |
| NRC - STS-1 - Facility Termination - Add'l | UDLS1 | \$547.59 | \$436.40 | \$437,71 | \$661.23 | \$402.63 | \$549.17 | \$542.73 | \$654.13 | \$411.64 |
| NRC - STS-1 - Facility Termination - Disconnect - 1st | UDLS1 | \$132.56 | \$108.95 | \$111.07 | NA | \$102.16 | \$134.07 | \$131.65 | NA | \$103.36 |
| NRC - STS-1 - Fac#ity Termination - Disconnect - Add'i | UDL\$1 | \$129.07 | \$106.01 | S108.14 | NA | \$99.46 | \$130.59 | \$128.19 | NA | \$100.59 |
| NRC - STS-1 - Incremental Charge-Manual Svc Order - 1st | SOMAC | \$70.10 | NA | \$54.64 | \$93.12 | \$50.25 | \$68.62 | \$69.34 | \$92.52 | \$53.03 |
| NRC - STS-1 - Incremental ChargeManual Svc Order - Add1 | SOMAC | \$70.10 | NA | \$54.64 | \$93.12 | \$50.25 | \$68.62 | \$69.34 | \$92.52 | \$53.03 |
| NRC - STS-1 - Incremental Cost - Manual Svc. Order vs. Elect-Disconnect-1st | SOMAC | \$30.09 | NA | \$22.77 | NA | \$20.94 | \$28.59 | \$29.76 | NA | \$22.95 |
| NRC - STS-1 - Incremental Cost - Manual Svc. Order vs. Elect-Disconnect-Add'I | SOMAC | \$30.09 | NA | \$22.77 | NA | \$20.94 | \$28.59 | \$29.76 | NA | \$22.95 |
| | [| <u> </u> | | | i | | [| | l | |
| | | ļ | | | | | | | | |
| Unbundled Sub-Loops | · _ · | | | L | | | ļ | | · · · · · · · · · · · · · · · · · · · | |
| Sub-Loop Analog | | | | | | | | | | 60.70 |
| Loop Distribution per 2-Wire Analog VG Loop (Including NID), per month | USBN2 | NA | \$8.57 | \$9.12 | \$10.83 | BFR | NA | NA | NA | \$9.79 |
| NRC - Set-Up per Cross Box location - CLEC Feeder Facility set-up | USBSA | TBN | TBD | TBD | TBD | TBN | TBN | TBN | TBN | TBD |
| NRC - Set-Up per Cross Box location - per 25 pair panel set-up | USBSB | TBN | TBD | TBD | TBD | TBN | TBN | TBN | TBN | TBD \$586.00 |
| NRC - 1st | USBN2 | TBN | \$78.28 | \$207.01 | \$459.85 | TBN | TBN | TBN | TBN | |
| NRC - Addi | USBN2 | TBN | \$58.33 | \$171.32 | \$352.89 | TBN | TBN | TBN | | \$255.00 |
| NRC - Disconnect Charge - 1st | USBN2 | TBN | NA | NA | NA | TBN | TBN | TBN | TBN | NA |
| NRC - Disconnect Charge - Add'l | USBN2 | TBN | NA | NA | NA | TBN TBN | TBN | TBN | TBN | NA NA |
| NRC - Incremental Charge - Manual Service Order - 1st | SOMAN | TBN | NA | \$18.94 | NA | | TBN | TBN | TBN | NA NA |
| NRC - Incremental Charge - Manual Service Order - Add'I | SOMAN | TBN | NA | \$8.42 | NA | TBN | TBN | TBN | TBN | |
| NRC - Incremental Charge - Manual Service Order - Disconnect | SOMAN | TBN | NA | NA | NA | TBN | TBN | TBN | TBN | NA |
| NRC - Incremental Charge - Manual Order Coordination - per loop | USBMC | TBN | TBD | TBD | TBD | TBN | TBN | TBN | TBN | TBD |
| Loop Distribution per 2-Wire Analog VG Loop (Excluding NID), per month | TBD | NA | NA | NA | \$9.95 | NA | NA | NA | NA | \$9.23 |
| NRC - Set-Up per Cross Box location - CLEC Feeder Facility set-up | USBSA | NA | NA | NA | \$9.95 | NA | NA | NA | NA | TBD |
| NRC - Set-Up per Cross Box location - per 25 pair panel set-up | USBSB | NA | NA | NA | \$9.95 | NA | NA | NA | NA | TBD |
| NRC - 1st | TBD | NA | NA | NA | \$459.85 | NA | NA | NA | NA | \$587.00 |
| NRC - Add'I | TBD | NA | NA | NA | \$352.89 | NA | NA · | NA | NA | \$255.00 |
| NRC - Incremental Charge - Manual Order Coordination - per loop | USBMC | TBN | TBD | TBN | TBN | TBN | TBN | TBN | TBN | TBD |
| Loop Distribution per 4-Wire Analog VG Loop (Incl NID), per month | USBN4 | TBN | \$11.29 | TBN | TBN | TBN | TBN | TBN | TBN | TBD |
| NRC - Set-Up per Cross Box location - CLEC Feeder Facility set-up | USBSA | TBN | TBD | TBN | TBN | TBN | TBN | TBN | TBN | TBD |
| NRC - Set-Up per Cross Box location - per 25 pair panel set-up | USBSB | TBN | TBD | TBN | TBN | TBN | TBN | TBN | TBN | TBD |
| NRC - 1st | USBN4 | TBN | \$112.07 | TBN | TBN | TBN | TBN | TBN | TBN | TBD |
| NRC - Add'l | USBN4 | TBN | \$92.11 | TBN | TBN | TBN | TBN | TBN | TBN | TBD |
| NRC - Incremental Charge - Manual Order Coordination - per loop | USBMC | TBN | TBD | TBN | TBN | TBN | TBN | TBN | TBN | TBD |
| Sub-Loop-Intrabuilding Network Cable (INC) (riser cable), 2W analog, per month | USBR2 | L | | | | | | | | |
| NRC - Set-Up per Building Equipment Room - CLEC Feeder Facility set-up | USBSC | TBN | TBN | TBN | TBN | TBN | TBN | TBN | TBN | TBN |
| NRC - Set-Up per Building Equipment Room - per 25 pair panel set-up | USBSD | TBN | TBN | TBN | TBN | TBN | TBN | TBN | TBN | TBN |
| NRC - 1st | USBR2 | TBN | TBN | TBN | TBN | TBN | TBN | TBN | TBN | TBN |
| NRC - Add'I | USBR2 | TBN | TBN | TBN | TBN | TBN | TBN | TBN | TBN | TBN |
| NRC - Disconnect Charge - 1st | USBR2 | TBN | TBN | TBN | TBN | TBN | TBN | TBN | TBN | TBN |
| NRC - Disconnect Charge - Add'l | USBR2 | TBN | TBN | TBN | TBN | TBN | TBN | TBN | TBN | TBN |
| NRC - Incremental Charge - Manual Service Order - 1st | SOMAN | TBN | TBN | TBN | TBN | TBN | TBN | TBN | TBN | TBN |

Attachment 2 Exhibit C Rales - Page 9

| Intel: Disk < | | N | LSOUTH/GNAPS ETWORK ELEME ND OTHER SERV | NTS | | | | | ·1 | R | ales - Page 9 |
|---|---|---------|---|---------|---|----------|-----|-----------|-------|---|---------------|
| INR Constrated Compare - Manual Serves Order - Add1 COMAN TBN | | | | . 1 | | | | | | | TBN |
| INCC Free TEN TEN </td <td>New Add Charge Manual Senace Order Add 1</td> <td>SOMAN</td> <td>TBN</td> <td>TBN</td> <td></td> <td></td> <td></td> <td></td> <td></td> <td></td> <td>TBN</td> | New Add Charge Manual Senace Order Add 1 | SOMAN | TBN | TBN | | | | | | | TBN |
| INFC Intro TBN | NRC - Incremental Charge - Manual Service Order - Addi | | TBN | TBN | | | | | | | TBN |
| Differentiation of training training to the difference of the | NRC - Incremental Charge - Manual Order Coordination - ner 1000 | USBMC | TBN | TBN | 1.4 | | | | | | TBN |
| INFC. SeeL per Building Equipment Room - DLC Fleeder Acids SeeLgo USB820 Text Te | NRC - Incremental Charge - Manual Order Coordinator - par loop | | TBN | TBN | TBN | | | | | | TBN |
| PMCC Construct Security Construction USBSD TEN < | Sub-Loop-Intrabuilding Network Cable (INC) (Itsel Cable), 40 analog, per mond | | TBN | TBN | | | | | | | TBN |
| Inter-server USBR4 TEN | NRC - Set-Up per Building Equipment Room - CEEC reader / down out op | | TBN | TBN | TBN | | | | | | TBN |
| Image: Aug USBR4 TEN TEN <t< td=""><td></td><td></td><td>TBN</td><td>TBN</td><td></td><td></td><td></td><td></td><td></td><td>and the second se</td><td>TBN</td></t<> | | | TBN | TBN | | | | | | and the second se | TBN |
| Invice Additioned Charge 14 USBR4 TDN TD | | | TBN | TBN | TBN | | | | | | TBN |
| Inter-Descrined Charge-Ardit UISR44 TEN | NRC - Add'1 | | | TBN | TBN | | | | | | TBN |
| Inter- Description Display Film TBN | NRC - Disconnect Charge - 1st | | TBN | TBN | TBN | 1 | | | | | TBN |
| INC - Incremental Lings - Markal Service Outer - 14d1 SQUANI TEN | NRC - Disconnect Charge - Add 1 | | | TBN | TBN | TBN | | | | | TBN |
| INRC - Incremental Charge - Manual Service Discoluted SQUAN TEN | NRC - Incremental Charge - Manual Service Order - 1st | | | TBN | TBN | TBN | | | | | |
| NRC - Incremental Charge - Manual Deter Coordination: per lenge UBM TEN State Under de Averant Terminal Proparation, per ferminal UENS TEN State 00 State 00 State 00 State 00 State 00 TEN TEN <td< td=""><td>NRC - Incremental Charge - Manual Service Order - Add I</td><td></td><td></td><td>TBN</td><td>TBN</td><td>TBN</td><td></td><td></td><td></td><td></td><td>TBN</td></td<> | NRC - Incremental Charge - Manual Service Order - Add I | | | TBN | TBN | TBN | | | | | TBN |
| INRC - Incremental Charge - Manual Coder Costonia for the ACC UENPP TBN Store Store NA | NRC - Incremental Charge - Manual Service Order - Disconnect | | | TBN | TBN | TBN | TBN | TBN | TBN | IBN | |
| UNIT WE per, per per terminal UE NPP TBN \$12.60 \$12.60 NA NA< | | | | | | | | | | | |
| UNTW Part, per part, per month UENX TBN \$225.00 \$225.00 NA | | LIENIDD | TBN | \$0.67 | \$1.56 | \$1.24 | | | | | \$1.31 |
| Ste Vist Survey, per MOUNTU Complex, NRC UEWVS 101 5202 Control Control <thcontrol< th=""> Control <thc< td=""><td>UNTW Pair, per pair, per month</td><td></td><td></td><td></td><td></td><td>\$225.00</td><td>NA</td><td>NA</td><td>NA</td><td>NA</td><td>\$225.00</td></thc<></thcontrol<> | UNTW Pair, per pair, per month | | | | | \$225.00 | NA | NA | NA | NA | \$225.00 |
| INRC - fit seminal UENSS TBN 598.00 398.00 398.00 598.00 TBN SS0 SS0.00 SS0.00 SS0.00 TBN TBN TBN TBN SS0 Isomeon variable for provisioning, per par. NRC UENVP TBN SS0.00 SS0.00 SS0.00 SS0.00 TBN TBN TBN TBN SS0 SS0.00 SS0.00 TS0 TBN | Site Visit Survey, per MDU/MTU Complex, NRC | UEINIO | | | | | | - | | | |
| INRC - 1st terminal UENSS TEN 565.00 565.00 TEN TEN< | | LIENSS | TBN | \$98.00 | \$98.00 | \$98.00 | | | | | \$98.00 |
| INRC - Add1 terminal TEN | | | | | THE REAL PROPERTY OF THE PARTY | \$65.00 | TBN | TBN | | | \$65.00 |
| Access Terminal Provisioning & 13 25 par panel (SPO), per ferminal, NRC UENT Ton T | NRC - Add'I terminal | | | | | | TBN | TBN | | | \$110.00 |
| Exesting Access Emminal Provisioning, 2nd 25 pair paired, per forminal, NRC UENEP TBN \$9,00 \$9,00 TBN | Access Terminal Provisioning & 1st 25 pair panel (SPOI), per terminal, NRC | | | | | | TBN | TBN | | | \$35.00 |
| UNTW Par Provisioning, per park, NRC Delivery TBN S55.00 S55.00 TBN TBN </td <td>Existing Access Terminal Provisioning, 2nd 25 pair panel, per terminal, NRC</td> <td></td> <td></td> <td></td> <td></td> <td></td> <td>TBN</td> <td>TBN</td> <td></td> <td></td> <td>\$9.00</td> | Existing Access Terminal Provisioning, 2nd 25 pair panel, per terminal, NRC | | | | | | TBN | TBN | | | \$9.00 |
| Service Visit for Provisioning, per request, per premises, NRC Duccla Teix \$45.00 \$45.00 \$45.00 TEix TEix TEix TEix TEix TEix TEix TEix Teix Stat-Loop Concentration - Channelization Sys (Outside CO) Def BFR BFR BFR DEF Tix Teix Stat-Loop Concentration - Channelization Sys (Outside CO) Def BFR BFR DEF Tix Tix Teix Stat-Loop Concentration - Channelization Sys (Outside CO) Def BFR BFR BFR DEF Tix Teix Tix | UNTW Pair Provisioning, per pair, NRC | | | | | | TBN | TBN | | | \$55.00 |
| Image Image <th< td=""><td>Service Visit for Provisioning, per request, per premises, NRC</td><td></td><td></td><td></td><td></td><td></td><td>TBN</td><td>TBN</td><td>TBN</td><td>TBN</td><td>\$45.00</td></th<> | Service Visit for Provisioning, per request, per premises, NRC | | | | | | TBN | TBN | TBN | TBN | \$45.00 |
| INRC - Incremental Charge - Manual Servace Order - 1st SOUMARN \$22.93 TBD EAR DEFR DFR DFR DFR DFR T INRC - Incremental Charge - Manual Servace Order - Addi SOMAN \$12.97 TBD \$757.00 NA S03.03 \$503.26 \$603.94 NA NA NA NA \$105.32 \$510.82 \$311.60 NA NA NA \$107.579.95 NA NA NA \$10.77 \$107.05 \$107.05 \$107.05 \$107.05 | Manual Service Order, NRC | MOCLA | | 2.0.00 | | | | | | | |
| INRC - Incremental Charge - Manual Service Order - Add1 DOMA S12.97 TBD \$84.27 TBD DFR DFR DFR BFR BFR A S5 INRC - Incremental Charge - Manual Service Order - Add1 UCTRA NA S792.49 \$724.79 \$757.00 NA S633.94 NA S633.94 NA NA NA NA S633.94 NA NA NA S633.94 NA NA S633 | Sub-Loop Concentration - Channelization Sys (Outside CO) | SOMAN | \$27.37 | TBD | \$18.94 | TBD | BFR | 8FR | | | TBD |
| INRC - Incremental Charge - Manual Service Order Add1 Outstan NA State State S | NRC - Incremental Charge - Manual Service Order - 1st | | | | | TBD | BFR | BFR | | | TBD |
| TR008 - System A (96 channel capacity - channels 1-96), per month UCTBA NA S640:93 S632.36 S633.94 NA S15.03 S310.82 S311.160 NA NA NA NA S163.34 NA NA NA NA NA NA S163.35 S10.82 S311.160 NA NA NA S163.36 S1 | NRC - Incremental Charge - Manual Service Order - Add1 | | | | | | NA | NA | | | \$683.78 |
| NRC - 1st OUTBA NA S315.03 S310.82 S311.60 NA S130.32 S3310.82 S3310.82 S331.60 NA NA NA NA NA NA NA NA NA S130.32 S331.60 NA NA NA S130.33 S310.82 S331.60 NA | | | | | | | NA | NA | | | \$634.31 |
| INRC - Add1 OUTBA INRC - Add1 S95.60 NA S310.62 S310.62 S310.62 S310.62 S331.60 NA NA NA S460.93 S632.36 S633.94 NA NA NA S460.93 S632.36 S633.94 NA NA NA S47 S47 S47 S472 S476.34 S472.12 | NRC - 1st | | | | | \$311.60 | NA | NA | NA | | \$311.78 |
| If R008 - System B (96 channel capacity - channels 97-192), per month UCT8B NA S640.93 S632.36 S633.94 NA NA NA NA S633.94 NRC - 1st UCT8B NA \$515.03 \$510.82 \$311.60 NA NA NA NA S632.94 NA NA NA NA S632.94 NA NA NA NA NA S632.94 NA NA NA NA NA S632.94 NA NA NA NA NA S632.95 NA NA NA NA S632.95 NA S632.95 NA NA NA S632.95 NA S632.95 NA NA NA S632.95 NA S632.95 NA S632.95 NA S632.95 NA S632.95 NA S632.95 S633.94 NA | NRC - Add'l | UCION | <u></u> | | | | NA | NA | | | \$102.12 |
| NRC - 1st UC18b NA G30,55 S310,82 S311,60 NA NA NA NA S31 NRC - Add ⁻¹ UC18B NA \$315,03 \$310,82 \$311,60 NA S315,03 \$310,82 \$311,60 NA NA NA NA NA NA S315,03 \$310,82 \$311,60 NA NA NA NA NA NA NA NA S31,50 \$311,60 NA NA NA S315,63 S311,6 | TR008 - System B (96 channel capacity - channels 97-192), per month | UCTO | - NA | | | | NA | NA | NA | NA | \$634.31 |
| INRC - Add1 OUtlob INR Status Status NA Status NA Status Status NA Status Status Status Status Status Status Status Status Status | NRC - 1st | | | | | | NA | NA | NA | NA | \$311.78 |
| TFR303 - System A (96 channel capacity - channels 1-96), per month UCT3A NA \$640.93 \$632.36 \$633.34 NA | NRC - Add' | 00188 | NA | | | | NA | NA | NA | NA | \$726.87 |
| NRC - 1st UC 13A NA S310_02 S311.60 NA NA NA NA NA S310_02 S311.60 NA NA NA S310_02 S311.60 NA NA NA S310_02 S311.60 NA NA NA NA NA NA NA S310_02 S311.60 NA NA NA NA NA NA NA NA S310_02 S311.60 NA S315.03 S310.02 S311.60 NA NA NA NA NA NA S315.03 S310.02 S311.60 NA NA NA NA NA S31 S31 S31 S310_02 S311.60 NA NA NA NA S33 S310_02 S31.60 NA NA NA NA S31 S310_02 S316 S310_02 <td>TR303 - System A (96 channel capacity - channels 1-96), per month</td> <td></td> <td></td> <td></td> <td></td> <td></td> <td></td> <td>NA</td> <td>NA</td> <td>NA</td> <td>\$634.31</td> | TR303 - System A (96 channel capacity - channels 1-96), per month | | | | | | | NA | NA | NA | \$634.31 |
| NRC - Add? UC 13A NA \$310.53 \$300.32 \$138.55 NA NA NA \$14 TR303 - System B (96 channel capacity - channels 97-192), per month UC 13B NA \$198.55 \$138.55 NA NA NA \$198.55 \$138.55 NA S12.54 \$138.55 NA NA NA NA NA NA NA NA S12.54 NA \$12.55 \$138.55 NA \$12.55 \$138.55 NA \$12.55 \$17.60 NA NA NA NA NA \$12.57 \$188.56 \$198.56 NA NA NA NA | | | | | | | | NA | NA | NA | \$311.78 |
| TR303 - System B (96 channel capacity - channels 97-192), per month UC13B NA \$195.35 \$192.24 \$100.33 NA S130.32 \$130.32 \$130.32 \$130.32 \$130.32 NA S10.62 S18.56 NA NA NA S2.62 S2.68 NA NA NA NA NA NA NA NA S10.57 S11.58 S41.58 S41.59 NA <td>NRC - Add'i</td> <td></td> <td></td> <td></td> <td></td> <td></td> <td></td> <td>NA</td> <td>NA</td> <td>NA</td> <td>\$145.21</td> | NRC - Add'i | | | | | | | NA | NA | NA | \$145.21 |
| NRC - 1st UC13B NA SU00.30 S310.82 S311.60 NA NA NA NA NA S310.82 S311.60 NA NA NA NA NA NA S310.82 S311.60 NA NA NA NA NA S310.82 S311.60 NA NA NA NA NA S310.82 S311.60 NA NA NA S310.82 S311.60 NA NA NA NA NA S310.82 S311.60 NA NA NA NA NA S310.82 S311.60 NA NA NA S310.82 S311.60 NA NA NA NA NA S310.82 S311.60 NA NA NA NA S310.82 S311.60 NA NA NA S320.74 S418.13 NA NA NA S425.66 NA NA NA NA S32.66 NA NA NA S32.66 NA NA NA S42.39 | TR303 - System B (96 channel capacity - channels 97-192), per month | | | | the second se | | | | NA | NA | \$634.31 |
| NRC - Add'i OUT3B NA Strate Strat Strat | | | | | | | | NA | NA | NA | \$311.78 |
| DS1 Feeder Interface, per month UCTFS NA \$42.574 \$4418.13 NA NA NA NA NA \$42.574 \$4418.13 NA NA NA NA NA \$42.574 \$4418.13 NA NA NA NA S42.574 \$4418.13 NA NA NA S42.574 \$4218.74 \$4218.74 \$420.74 \$198.06 \$198.56 NA NA NA NA NA S42.574 \$4218.74 \$4218.74 \$4218.74 \$4218.74 \$4218.74 \$4218.74 \$4218.74 \$4218.74 \$4218.75 \$41.82 \$41.92 NA NA NA NA NA S42.57 \$518.56 NA NA NA NA NA S42.57 \$41.58 \$41.69 NA NA NA NA NA S42.57 S41.57 S41.57 S4 | NRC - Add'l | | | | | | | | NA | NA | \$76.73 |
| NRC 1st UCTFS NA \$422.14 \$423.14 \$433.16 NT State | DS1 Feeder Interface, per month | | | | | | | | NA | NA | \$418.37 |
| NRC Add1 UCTFS NA \$200.74 \$196.00 \$196.30 NA NA NA NA NA NA S196.30 NA NA NA NA NA NA NA S196.30 S16.30 S16.3 | | | | | | | | | | | \$198.67 |
| Channel Interface - 2 Wire Voice - Loop Start, per month TBD NA \$2,52 \$2,36 \$2,60 NA NA NA NA NA NA \$2,62 \$2,36 \$2,60 NA NA NA NA NA NA NA \$2,62 \$2,36 \$2,60 NA \$42,39 \$41,69 NA S42,39 | | | | | | | | | | | \$2.61 |
| IBD NA 542.03 541.58 541.69 NA | | | | | | | | | | | \$41.95 |
| INRC Add1 TBD NA \$42,15 \$41,58 \$41,69 NA S41,58 \$41,69 NA S42,15 S41,58 S41,59 NA NA NA NA NA NA NA NA NA S42,15 S41,55 S41,55 S41,55 S41,55 S41,55 S41,55 S41,55 S41,55 S41,55 S41 | | | | | | | | | | | \$41.71 |
| Channel Interface - 2 Wire ISDN, per month ULCC1 NA \$10.49 \$9.53 \$10.72 NA S42.39 \$41.69 NA NA NA NA NA NA S42.39 \$41.58 \$41.69 NA NA NA S42.39 \$41.58 \$41.69 NA NA NA S42.39 \$314.17 \$15.94 NA NA NA S42 S41.92 NA NA NA S42 S41.58 \$41.69 NA NA NA S42 | | | | | | | | | | | \$10.43 |
| NRC 1st OLCC1 NA S41.58 \$41.69 NA NA NA S4 INRC Add1 ULCC1 NA \$42.15 \$41.58 \$41.69 NA NA NA S4 Channel Interface - 2 Wire Voice - Ground Start or Reverse Battery, per month TBD NA \$15.59 \$14.17 \$15.94 NA NA NA \$42 I. NRC 1st TBD NA \$42.39 \$41.82 \$41.92 NA NA NA \$42 NRC Add1 TBD NA \$42.15 \$41.58 \$41.69 NA NA NA \$42 | Channel Interface - 2 Wire ISDN per month | | | | | | | 1 | | | \$41.95 |
| INRC Add'i ULCC1 NA \$42.15 \$41.58 \$41.69 NA S41.59 S41.69 NA NA NA NA NA S41.59 S41.69 NA NA NA NA S41.59 S41.69 NA NA NA NA S41.59 S41.69 NA NA NA NA S41.59 S41.69 NA NA NA NA S42.15 S41.58 S41.69 NA NA NA NA S42.55 S41.58 S41.69 NA NA NA NA S42.55 S41.58 S41.69 NA NA | | ULCC1 | | | | | | | | | \$41.71 |
| Inc Addi | | ULCC1 | NA | | | | | | | | \$15.51 |
| Channel Interrace - 2 wire voice - Ground Start of New Section, portional TBD NA \$42.39 \$41.82 \$41.92 NA NA <th< td=""><td>I INKO A001</td><td></td><td>NA</td><td>\$15.59</td><td></td><td></td><td></td><td></td><td></td><td></td><td>\$41.95</td></th<> | I INKO A001 | | NA | \$15.59 | | | | | | | \$41.95 |
| TBD NA \$42.15 \$41.38 \$41.69 NA NA NA NA S | | | NA | \$42.39 | | | | | | | \$41.71 |
| NRC Add1 NA | | TBD | NA | \$42.15 | | | | | - | | \$9.26 |
| ULCC4 NA 39.30 30.43 39.30 144 414 Atta | | ULCC4 | NA | \$9.30 | \$8.45 | \$9.50 | | | | | \$9.20 |
| Channel Interface - 4 Wire Voice, per month OLCC4 NA State | | | | \$42.39 | \$41.82 | \$41.92 | NA | <u>NA</u> | NA NA | 1NA | \$41.95 |

154 of 452

- -

Attachment 2 Exhibit C Rates - Page 10

| | | LLSOUTH/GNAPS | | | | | | | R | Exhibit C ates • Page 10 |
|---|----------------|----------------------|----------------------|--------------------|--------------------|--------------------|-------------------|-------------------|-------------------|-----------------------------|
| | | NETWORK ELEM | ENTS | | | | | | 1.00 | 3103 - 1 090 10 |
| | | AND OTHER SERV | /ICES | 1 | | | 1 | | · · · · · | |
| | | | | | A 4 4 6 5 | | | | <u> </u> | 644.74 |
| NRC Add'I | ULCC4 | NA | \$42.15 | \$41.58 | \$41.69 | NA NA | NA NÁ | NA NA | NA NA | \$41.71 \$45.22 |
| Test Circuit, per month | | NA | \$45.46 | \$41.30 | \$46.44 | NA NA | NA NA | NA NA | NA NA | \$41.95 |
| NRC 1st | | NA | \$42.39 \$42.15 | \$41.82 \$41.58 | \$41.92 \$41.69 | NA NA | NA NA | NA NA | NA NA | \$41.95 |
| NRC Add'I | UCTTC ULCC5 | NA NA | \$42.15 | \$41.56 | \$41.09 | NA NA | NA NA | NA NA | NA | \$13.71 |
| Channel Interface - Digital 56Kbps, per month NRC 1st | ULCC5 | NA NA | \$42.39 | \$41.82 | \$41.92 | NA NA | NA | NA | NA | \$41.95 |
| NRC Add'I | ULCC5 | NA NA | \$42.15 | \$41.52 | \$41.69 | NA NA | NA | NA | NA | \$41.71 |
| Channel Interface - Digital 64Kbps, per month | ULCC6 | NA | \$13.78 | \$12.51 | \$14.08 | NA | NA | NA | NA | \$13.7 |
| NRC 1st | ULCC6 | NA | \$42.39 | \$41.82 | \$41.92 | NA | NA | NA | NA | \$41.9 |
| NRC Add'I | ULCC6 | NA | \$42.15 | \$41.58 | \$41.69 | NA | NA | NA | NA | \$41.7* |
| Loop Concentration System (Inside C.O.) | | | | | | | | | | |
| NRC - Incremental Charge - Manual Service Order - 1st | SOMAN | \$27.37 | TBD | \$18.94 | TBD | \$18.14 | \$25.52 | TBD | \$44.06 | TBD |
| NRC - Incremental Charge - Manual Service Order - Add1 | SOMAN | \$12.97 | TBD | \$8.42 | TBD | \$8.06 | \$11.34 | TBD | \$13.55 | TBD |
| TR008 -System A (96 channel capacity - channels 1-96), per month | ABTOU A | \$327.44 | \$400.33 | \$316.63 | \$394.00 | \$308.74 | \$454,79 | \$375.96 | \$399.21 | \$380.0 |
| NRC - 1st | UCT8A | \$1,115.10 | \$1,128.75 | \$1,111.95 | \$1,116,15 | \$1,117.20 | \$1,115.10 | \$1,113.00 | \$1,119.30 | \$1,114 |
| NRC - Add'l | UCT8A | NA | NA | NA | NA | NA | NA | NA | NA | NA |
| TR008 -System B (96 channel capacity - channels 97-192), per month | UCT88 | \$67,41 | \$70.48 | \$65.27 | \$72.21 | \$76.58 | \$73.30 | \$65.98 | \$71.91 | \$68.71 |
| NRC - 1st | UCT8B | \$464.57 | \$470.41 | \$463.37 | \$465.11 | \$465.64 | \$464.71 | \$463.74 | \$466.38 | \$464.2 |
| NRC - Add'l | UCT8B | NA | NA | NA | NA | NA | NA | NA | NA | NA |
| R303 - System A (96 channel capacity - channels 1-96), per month | UCT3A | \$375.18 | \$450.24 | \$362.87 | \$445.14 | \$385.97 | \$506.70 | \$422.68 | \$450.13 | \$428.7 |
| NRC - 1st | UCT3A | \$1,115.10 | \$1,128.75 | \$1,111.95 | \$1,116.15 | \$1,117.20 | \$1,115.10 | \$1,113.00 NA | \$1,119.30 NA | \$1,114. NA |
| NRC - Add'I | UCT3A | NA | NA 6449.76 | NA \$110.02 | NA \$121,45 | NA \$129.05 | NA \$123.52 | \$111.17 | \$121.16 | \$115.7 |
| TR303 - System B (96 channel capacity - channels 97-192), per month NRC - 1st | UCT3B UCT3B | \$111.30 \$464.57 | \$118.76 \$470.41 | \$463.37 | \$465.11 | \$465.64 | \$464.71 | \$463,74 | \$466.38 | \$464.2 |
| NRC - Add'I | UCT3B | 5464.57 NA | NA | 5403.37 NA | NA | NA | NA | NA | NA | NA |
| DS1 Interface, per month | UCTCO | \$6.42 | \$6.47 | \$6.15 | \$403.20 | \$7.35 | \$6.99 | \$6.27 | \$6.79 | \$6.49 |
| INRC 1st | UCTCO | \$367.70 | \$372.32 | \$366.72 | \$132.18 | \$368.54 | \$367.80 | \$367.04 | \$369.13 | \$367.4 |
| NRC Add'I | UCTCO | \$132.03 | \$133.69 | \$130.63 | \$132.18 | \$132.33 | \$132.07 | \$131.79 | \$132.54 | \$131.9 |
| Channel Interface - 2 Wire Voice - Loop Start , per month | TBD | \$2.55 | \$2.66 | \$2.44 | \$2.79 | \$2.91 | \$2.77 | \$2.48 | \$2.69 | \$2.58 |
| NRC 1st | твр | \$35.77 | \$36.23 | \$35.68 | \$35.82 | \$35.86 | \$35.78 | \$35.71 | \$35.91 | \$35.74 |
| NRC Add'I | TBD | \$35.55 | \$36.02 | \$35.48 | \$35.62 | \$35.66 | \$35.37 | \$35.51 | \$35.71 | \$35.5 |
| Channel Interface - 2 Wire ISDN, per month | ULCC1 | \$10.19 | \$10.67 | \$9.76 | \$11.18 | \$11.66 | \$11.10 | \$9.95 | \$10.76 | \$10.3 |
| NRC 1st | ULCC1 | \$35.77 | \$36.23 | \$35.68 | \$35.82 | \$35.86 | \$35.78 | \$35.71 | \$35.91 | \$35.7 |
| NRC Add'I | ULCC1 | \$35.55 | \$36.02 | \$35.48 | \$35.62 | \$35.66 | \$35.37 | \$35.51 | \$35.71 | \$35.5 |
| Channel Interface - 2 Wire Voice - Ground Start or Reverse Battery, per month | TBD | \$15.15 | \$15.85 | \$14.51 | \$16.62 | \$17.33 | \$16.46 | \$14.80 | \$16.01 | \$15.3 |
| . NRC 1st | TBD | \$35.77 | \$36.23 | \$35.68 | \$35.82 | \$35.86 | \$35.78 | \$35.71 | \$35.91 | \$35.7 |
| NRC Add1 | TBD | \$35.55 | \$36.02 | \$35.48 | \$35.62 | \$35.66 | \$35.37 | \$35.51 | \$35.71 | \$35.5 |
| Channel Interface - 4 Wire Voice, per month | ULCC4 | \$9.04 | \$9.44 | \$8.65 | \$9.91 | \$10.34 | \$9.83 \$35.78 | \$8.82 \$35.71 | \$9.55 \$35.91 | \$9.13 \$35.7 |
| NRC 1st | ULCC4 | \$35.77 | \$36.23 | \$35.68 | \$35.82 | \$35.86 | \$35.78 | \$35.51 | \$35.91 | \$35.5 |
| NRC Add'I | ULCC4 UCTTC | \$35.55 \$44.16 | \$36.02 \$46.14 | \$35.48 \$42.30 | \$35.62 \$48.43 | \$35.66 \$50.53 | \$47.85 | \$43.13 | \$46.66 | \$44.6 |
| Test Circuit, per month | | \$35.77 | \$36.23 | \$35.68 | \$35.82 | \$35.86 | \$35.78 | \$35.71 | \$35.91 | \$35.7 |
| NRC 1st NRC Add! | | \$35.55 | \$36.02 | \$35.48 | \$35.62 | \$35.66 | \$35.37 | \$35.51 | \$35.71 | \$35.5 |
| Channel Interface - Digital 56Kbps, per month | ULCC5 | эзэ.55 ТВD | 102 TBD | TBD | TBD | TBD | TBD | TBD | 1BD | TBD |
| INRC 1st | ULCC5 | TBD | TBD | TBD | TBD | TBD | TBD | TBD | TBD | TBD |
| NRC Add1 | ULCCS | TBD | TBD | TBD | TBD | TBD | TBD | TBD | TBD | TBD |
| Channel Interface - Digital 64Kbps, per month | ULCC6 | твр | TBD | TBO | ТВО | твр | TBD | TBD | тво | TBD |
| NRC 1st | ULCC6 | ТВО | TBD | TBD | TBD | тво | TBD | TBD | TBD | TBD |
| NRC Add'I | ULCC6 | TBD | TBD | TBD | TBD | TBD | тво | ТВО | TBD | TBD |
| DARK FIBER | | 1 | 1 | 1 | 1 | | t | † | 1 | 1 |
| Per four fiber strands, per route mile or fraction thereof, per month | 1L5DF | \$59.84 | \$55.35 | \$44.22 | \$64.64 | \$65.29 | \$70.35 | \$49.88 | \$72.45 | \$52.6 |
| NRC - Per each four-fiber dark fiber arrangement - 1st | 1L5DF | \$2,518.66 | \$1,715.61 | \$1,355.29 | \$2,304.00 | \$1,685.19 | \$2,389.99 | \$2,277.00 | \$2,406.00 | \$1,672. |
| NRC - Per each four-fiber dark fiber arrangement - Add1 | 1L5DF | \$835.08 | \$622.68 | \$273.69 | \$740.93 | \$580.11 | \$804.32 | \$733.08 | \$765.30 | \$509.0 |
| | 1 | 1 | 1 | 1 | 1 | | | 1 | Τ | T |

| | BELLSOUTH/GNAPS NETWORK ELEM AND OTHER SER | ENTS | | | | Attachment 2 Exhibit C Rates - Page 11 |
|---|--|------|---|---|--------------------|--|
| | | | | | | |
| NOTES: | | | | | | |
| 1 In states where a specific NRC for customer transfer, feature additions and changes is not stated, the applicable NRC from the appropriate tariff applies. | | | | | | |
| 2 Deaveraged Loop Rates by Zone will be available effective May 1, 2000. The status of rates shown by state is as follows: | | | | | | |
| Alabama - Proposed rates. | | | | | | |
| Florida - Interim rates established in Joint Stipulation and signed by parties in December, 1999; Docket No. 990649-TP. These rates will be replaced by permanent rates in October, 2000. | | | | | | |
| Georgia - Rates established in Joint Stipulation and signed by parties in December, 2000: Docket Nos. 5825-U, 7061-U, and 10692-U. | | | | | | |
| Kentucky - Rates established in Joint Stipulation and signed by parties in January, 2000; Admin. Case No. 382. | | | | | | |
| Louisiana - Proposed rates, | | | | | | |
| Mississippi - Proposed rates. | | | | | | |
| North Carolina - To be decided. | | L | | | | |
| South Carolina - Proposed rates. | | | | | ├ ────┤ | |
| Tennessee - Proposed rates, | | | | | ł | |
| | | | l | 1 | | l |

156 of 452

ł

Attachment 2 Exhibit C Rates - Page 12

| DESCRIPTION | USOC | AL | FL | GA | KY | LA | MS | NC | SC | TN |
|--|----------------|--------------|----------|------------------|--------------|-----------------|--------------|------------------|---------------------------------------|--------------------|
| AL EXCHANGE SWITCHING (PORTS) | | | | | | | | | | |
| 2-Wire Analog Line Port (Res., Bus.), per month | | | | | | | | | • | |
| 2- wre voice unburidled port - residence | UEPRL | \$2.07 | | 1.85 - Note 1 | | \$2.20 | \$2.11 | 2.00 - Note 1 | \$2.35 | 1.90 - Note |
| 2-wire voice unbundled port with caller ID - residence | UEPRC | \$2.07 | \$2.00 | \$1.85 | \$2.61 | \$2.20 | \$2.11 | \$2.00 | \$2.35 | \$1.90 |
| 2-wire voice unbundled port outgoing only - residence 2-wire voice unbundled area plus port with caller ID - residence | UEPRO | \$2.07 | \$2.00 | \$1.85 | \$2.61 | \$2.20 | \$2.11 | \$2.00 \$2.00 | \$2.35 \$2.35 | \$1.90 |
| 2-wire voice unbuildied area plus port with caller ID - residence | UEPAF | \$2.07 NA | \$2.00 | \$1.85 NA | \$2.61 NA | \$2.20 NA | \$2.11 NA | NA 1 | | NA NA |
| Z-wire voice unbundled Louisiana Area Plus with caller ID - residence (RUL) | UEPAG | NA NA | NA 52.00 | NA | NA | \$2.20 | NA | | NA | NA NA |
| 2-wire voice unbuildled Louisiana Area Plus with caller ID - residence (AC7) | UEPAH | NA | - NA | NA | NA | \$2.20 | NA | NA | NA | NA NA |
| 2-wre voice unbuildled South Carolina Area Calling port with Caller ID - | UEPAJ | NA | NA | NA | NA | NA | NA | I NA | \$2.35 | NA |
| 2-wire voice unbuildled Tennessee Area Calling port with Caller ID - residence | UEPAK | NA | NA | NA | NA | NA | NA | NA | NA | \$1.90 |
| 2-wire voice unbundled Tennessee Area Calling port with Caller ID - residence | UEPAL | NA | NA | NA | NA | NA | NA | NA | NA | \$1.90 |
| 2-wire voice unbuildled Tennessee Area Calling port with Caller ID - residence | UEPAM | NA NA | NA | NA | NA | NA | NA | NA | NA | 51.90 |
| 2-wire voice unbundled Tennessee Area Calling port with Caller ID - residence | UEPAN | NA | NA | NA | NA | NA | NA | NA | NA | \$1.90 |
| 2-wire voice unbundled Tennessee Area Calling port with Caller ID - residence | UEPAO UEPAP | NA | NA | NA | NA | NA | NA | NA | NA | \$1.90 |
| 2-wire voice unbundled res, low usage line port with Caller ID (LUM) | UEPAP | \$2.07 | \$2.00 | \$1.85 | \$2.61 | \$2.20 | \$2.11 | S2.00 | \$2.35 | \$1.90 |
| LOCAL NUMBER PORTABILITY (REQUIRES ONE PER PORT) | LNPCX | | | | | | | | | |
| 2-wire voice unbundled port without Caller ID | UEPBL | \$2.07 | \$2.00 | £1.05 | \$2.61 | \$2.20 | \$2.11 | \$2.00 | \$2.35 | \$1.90 |
| | UEPBC | | | \$1.85 \$1.85 | \$2.61 | \$2.20 | \$2.11 | | \$2.35 | \$1.90 |
| 2-wire voice unbundled port with unbundled port with Caller+E484 ID | | \$2.07 | \$2.00 | | | | | \$2.00 | | |
| 2-wire voice unbundled outgoing only port | UEPBO | \$2.07 | \$2.00 | \$1.85 | \$2.61 | \$2.20 | \$2.11 | \$2.00 | \$2.35 | \$1.90 |
| 2-wire voice unbundled area plus port with Caller ID | UEPBM | \$2.07 | \$2.00 | \$1.85 | \$2.61 | \$2.20 | \$2.11 | \$2.00 | \$2.35 | \$1.90 |
| 2-wire voice unbundled incoming only port with Caller ID | UEPB1 | \$2.07 | \$2.00 | \$1.85 | \$2.61 | \$2.20 | \$2.11 | \$2.00 | \$2.35 | \$1.90 |
| 2-wire voice unbundled LA Bus Area Calling Port with Caller ID (BUC) | UEPAA | NA | NA | NA | NA | \$2.20 | NA | NA | NA . | NA |
| 2-wire voice unbundled SC Bus Area Calling Port with Caller ID (LMB) | UEPAB | NA | NA | NA | NA | NA | NA | NA | \$2.35 | NA |
| 2-wire voice unbundled TN Bus 2-Way Area Calling Port Economy Option (TACC1) | UEPAC | NA | NA | NA | NA | NA | NA | NA | NA | \$1,90 |
| 2-wre voice unbundled TN Bus 2-Way Area Cailing Port Standard Option | 021710 | | | | | | | | | |
| (TACC2) | UEPAD | NA | NA | NA | NA | NA | NA | NA | NA | \$1.90 |
| 2-wire voice unbundled TN Bus 2-WAY Collierville and Memphis Local Calling | | | | | | | | | | T |
| Port (B2F) | UEPAE | NA | NA | NA | NA | NA | NA | NA | NA | \$1.90 |
| | | | 1 | | | | | | · | |
| LOCAL NUMBER PORTABILITY (REQUIRES ONE PER PORT) | LNPCX | <u> </u> | 4 | | | | ļ | + | · · · · · · · · · · · · · · · · · · · | + |
| Non-Recurring Charges (NRC) - 1st (Residence) | | | | <u> </u> | | | | | | |
| | | † | 1 | <u> </u> | | | | <u> </u>] | | BST GSST |
| 2- wire voice unbundled port - residence | UEPRL | \$21.93 | \$38.00 | \$17.16 | \$37.78 | \$16.43 | \$22.98 | \$24.04 | \$24.98 | A4.3.2 |
| 2-wire voice unbundled port with caller ID - residence | UEPRC | \$21.93 | \$38.00 | \$17,16 | \$37,78 | \$16.43 | \$22.98 | \$24.04 | \$24.98 | A4.3.3 |
| 2 vim up un hundled part autoring only meidance | UEPRO | | | | | | 1 | | | BST GSST |
| 2-wire voice unbundled port outgoing only - residence | | \$21.93 | \$38.00 | \$17.16 | \$37.78 | \$16.43 | \$22.98 | \$24.04 | \$24.98 | 64.3.4 53T GSST |
| 2-wire voice unbundled area plus port with caller ID - residence | UEPRM | \$21.93 | \$38.00 | \$17.16 | \$37.78 | \$16.43 | \$22.98 | \$24.04 | \$24.98 | A4.3.5 |
| 2-wire voice unbundled Florida area calling with caller ID - residence | UEPAF | NA | \$38.00 | NA | NA | NA | NA | I NA | NA | NA |
| 2-wire voice unbundled Louisiana Area Plus with caller ID - residence (RUL) | UEPAG | NA | NA | NA | NA | \$ 16.43 | NA | NA | NA | NA |
| 2-wine voice unbundled Louisiana Area Plus with caller ID - residence (AC7) | UEPAH | NA | NA | NA | NA | \$16.43 | NA | NA | NA | NA |
| residence (LW8) | UEPAJ | NA | NA | NA | NA | NA | NA | NA | \$24.98 | NA |
| 2-wile voice unbundled Termessee Area Calling port with Caller 10 - residence (F2R) | UEPAK | NA | NA | NA | | | NA | | NA | DST GSST |
| Z-wiré voice unbundled Termessée Area Calling port with Caller ID - residence | | | | | NA | NA | | NA | | A4.3.10 |
| (TACER) 2-wire voice unbundled Tennessee Area Califing port with Caller ID - residence | UEPAL | NA | NA | NA | NA | NA | NA . | NA | NA | A4.3.11 |
| (TACSR) 2-wire wice unbundled Termessee Area Calling port with Caller ID - residence | UEPAM | NA | | NA | NA | NA | NA | NA | NA | A4.3.12 |
| (1MF2X) | UEPAN | NA | NA | NA | NA | NA | NA | NA | NA | A4.3.13 |



.

Attachment 2 Exhibit C Rates - Page 13

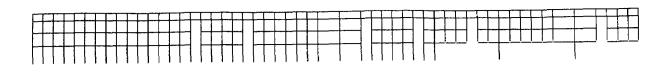
| | -wire voice onbondled Tennessee Area Calling port with Caller ID - residence 2MR) | UEPAO | NA | NA | NA | NA | NA | NA | NA | NA | - ьЗТ G33T А4.3.14 - ь ST GSST |
|------------------|---|-------|---------|---------|---------|-----------|---------|---------|---------|---------|--|
| 2. | -wire voice unbundled Res Low Usage Line Port with Caller+E563 ID (LUM) | UEPAP | \$21.93 | \$38.00 | \$17.16 | \$37.78 | \$16.43 | \$22.98 | \$24.04 | \$24.98 | A4.3.15 |
| N | IRC - Add'l (Residence) | | | | | | | | | | BST GSST |
| 2. | - wire voice unbundled port - residence | UEPRL | \$21.93 | \$15.00 | \$17.16 | \$37.78 | \$16.43 | \$22.98 | \$9.08 | \$24.98 | A4.3.3 |
| 2 | -wire voice unbundled port with caller ID - residence | UEPRC | \$21.93 | \$15.00 | \$17.16 | \$37.78 | \$16.43 | \$22.98 | \$9.08 | \$24.98 | A4.3.4 |
| 2. | -wire voice unbundled port outgoing only - residence | UEPRO | \$21.93 | \$15.00 | \$17.16 | \$37.78 | \$16.43 | \$22.98 | \$9.08 | \$24.98 | A4.3.5 |
| 2 | -wire voice unbundled area plus port with caller ID - residence | UEPRM | \$21.93 | \$15.00 | \$17.16 | \$37.78 | \$16.43 | \$22.98 | \$9.08 | \$24.98 | 657 GSS A4.3.6 |
| 2 | -wire voice unbundled Florida area calling with caller ID - residence | UEPAF | NA | \$15.00 | NA | NA | NA | NA | NA | NA | NA |
| 2 | -wire voice unbundled Louisiana Area Plus with caller ID - residence (RUL) | UEPAG | NA | NA | NA | NA | \$16.43 | NA | NA | NA | NA |
| 2 | wire voice unbundled Louisiana Area Plus with caller ID - residence (AC7) | UEPAH | NA | NA | NA | NA | \$16.43 | NA | NA | NA | NA |
| | -wire voice unbundled South Carolina Area Calling port with Caller (D' esidence (LW8) | UEPAJ | NA | NA | NA | NA | NA | NA | NA | \$24.98 | NA |
| | -wre voice unbundled Tennessee Area Calling port with Caller ID - residence F2R) | UEPAK | NA | NA | NA | NA | NA | NA | NA | NA | BST GSS1 A4.3.11 |
| 1-1-12 | -write voice unbondled Termessee Area Calling port with Caller tD - residence TACER) | UEPAL | NA | NA | NA | NA | NA | NA | NA | NA | A4.3.12 |
| | -wire voice unburidled Termessee Area Calling port with Caller ID - residence TACSR) | UEPAM | NA | NA | NA | NA | NA | NA | NA | NA | →ST G33 A4.3.13 →ST G33 |
| 2 | -wire voice unbundled Tennessee Area Calling port with Caller ID - residence 1MF2X) | UEPAN | NA | NA | NA | NA | NA | NA | NA | NA | A4.3.14 |
| <u> 2</u> : | wine voice unbundled Tennessee Area Calling port with Caller ID - residence | UEPAO | NA | NA | NA | NA | NA | NA | NA | NA | A4.3.15 |
| | -wire voice unbundled Res Low Usage Line Port with Caller ID (LUM) | UEPAP | \$21.93 | \$15.00 | \$17.16 | \$37.78 | \$16.43 | \$22.98 | \$9.08 | \$24.98 | БST GSS A4.3.16 |
| | | | | | | ļ | | | | | |
| | IRC - 1st (Business) | UEPBL | \$21.93 | \$38.00 | \$17.16 | \$37.55 | \$16.43 | \$22.98 | \$24.04 | \$24,98 | 63T 033 A4.3.4 |
| | -wire Voice Unbundled Port without Caller ID | UEPBC | 1 | | | | 1 | \$22.98 | \$24.04 | \$24.98 | A4.3.5 |
| | -wire voice unbundled port with Caller ID | | \$21.93 | \$38.00 | \$17.16 | \$37.55 | \$16,43 | | 1 | \$24.98 | + BST GSS A4.3.6 |
| | -wire voice unbundied outgoing only port | UEPBO | \$21.93 | \$38.00 | \$17.16 | \$37.55 | \$16.43 | \$22.98 | \$24.04 | | 857 GSS A4.3.7 |
| | -wre voice unbundled Area Plus Port with Caller ID | UEPBM | \$21.93 | \$38.00 | \$17.16 | \$37.55 | \$16.43 | \$22.98 | \$24.04 | \$24.98 | A4.3.8 |
| | -wire voice unbundled Incoming only Port with Caller ID | UEP81 | \$21,93 | \$38.00 | \$17.16 | \$37.55 | \$16.43 | \$22.98 | \$24.04 | \$24.98 | |
| | -wire voice unbundled LA Bus Area Calling Port with Caller ID (BUC) | UEPAA | NA | NA | NA | NA | \$16.43 | NA | NA | NA | NA |
| | -wire voice unbundled SC Bus Area Calling Port with Caller ID+E587 (LMB) -wire voice unbundled TN Bus 2-way Area Calling Port Economy Option | UEPAB | NA | NA | NA | <u>NA</u> | NA | NA | NA | \$24.98 | -st ess |
| | TACC1) -wire voice unbundled TN Bus 2-way Area Caliling Port Standard Option | UEPAC | NA | NA | NA | <u>NA</u> | NA | NA | NA | NA | A4.3.11 BST GSS |
| | TACC2) -wire voice unbundled TN Bus 2-way Collierville and Memphis Local Calling Port | UEPAD | NA | NA | NA | NA | NA | NA | NA | NA | A4.3.12 |
| (E | B2F) | UEPAE | NA | NA | NA | NA | NA | NA | NA | NA | A4.3.13 |
| | IRC - Add'l (Business) | UEPBL | \$21.93 | \$15.00 | \$17.16 | \$37.55 | \$16.43 | \$22.98 | \$9.08 | \$24.98 | BST GSS BST GSS |
| 2- | wire voice unbundled port without Caller ID | UEPBL | \$21.93 | \$15.00 | \$17.16 | \$37.55 | \$16.43 | \$22.98 | \$9.08 | \$24.98 | A4.3.5 |
| 2- | wire voice unbundled port with Caller ID | UEPBC | \$21.93 | \$15.00 | \$17.16 | \$37.55 | \$16.43 | \$22.98 | \$9.08 | \$24.98 | A4.3.6 |
| 2- | -wire voice unbundled outgoing only port | UEPBO | \$21.93 | \$15.00 | \$17.16 | \$37.55 | \$16.43 | \$22.98 | \$9.08 | \$24.98 | A4.3.7 |
| 2 | -wire voice unbundled Area Plus Port with Caller ID | UEPBM | \$21.93 | \$15.00 | \$17.16 | \$37.55 | \$16.43 | \$22.98 | \$9.08 | \$24.98 | A4.3.8 |

| | | 2-wire voice unbundled incoming only port with Caller ID | UEPB1 | \$21.93 | \$15.00 | \$17,16 | \$37.55 | \$16.43 | \$22,98 | \$9.08 | \$24.98 | A4.3.9 |
|------------------|--------------|--|-----------|---------|---------|---------|---------|---------|---------|--------|---------|---------------------|
| \mathbb{H}^{-} | + | 2-wire voice unbundled LA Bus Area Calling Port with Caller ID (BUC) | UEPAA | NA | NA | NA | NA | \$16,43 | NA | NA | NA | NA |
| | | | UEPAB | NA | NA | NA | NA | NA | NA | NA | \$24.98 | NA |
| | | 2-wire voice unbundled SC Bus Area Calling Port with Caller ID (LMB) 2-wire voice unbundled TN Bus 2-way Area Calling Port Economy Option | | | | NA | NA NA | NA | NA | NA | NA | A4.3.12 |
| \vdash | | (TACC1) 2-wine voice unbundled TN Bus 2-way Area Calling Port Standard Option | UEPAC | NA | NA | | | | | | | BST GSST |
| \square | | (TACC2) 2-wire voice unbundled TN Bus 2-way Collierville and Memphis Local Caliing Port | UEPAD | NA | NA | NA | NA | NA | NA | NA | NA | A4.3.13 BST GSST |
| <u> </u> | <u> </u> | (B2F) | UEPAE | NA | NA | NA | NA | NA | NA | NA | NA | A4.3.14 |
| | + | NRC - Disconnect Charge - 1st | | | | | | | | | | |
| | T | 2- wre voice unbundled port - residence | | \$6.21 | NA | NA | NA | \$4.38 | \$6.56 | NA | NA | NĂ |
| | | 2-wire voice unbundled port with caller ID - residence | | \$6.21 | NA | NA | NA NA | \$4.38 | \$6.56 | NA | NA | NA _ |
| | 1 | 2-wire voice unbundled port outgoing only - residence | | \$6.21 | NA | NA | NA | \$4.38 | \$6.56 | NA | NA | NA |
| | | 2-wire voice unbundled area plus port with caller ID - residence | | \$6.21 | NA | NA | NA NA | \$4.38 | \$6.56 | NA | NA | NA |
| | | 2-wire voice unbundled Florida area calling with caller ID - residence | | NA | NA | NA | NA | NA | NA | NA | NA | NA |
| | | 2-wire voice unbundled Louisiana Area Plus with caller ID - residence (RUL) | | NA | NA | NA | NA | \$4.38 | NA | NA | NA | NA |
| | | 2-wire voice unbundled Louisiana Area Plus with caller ID - residence (AC7) | | NA | NA | NA | NA | \$4.38 | NA | NA | NA | NA |
| + | 1 | 2-wire voice unbundled South Carolina Area Calling port with Caller ID - | | NA | NÁ | NA | NA | NA | NA | NA | NA | NA |
| | | 2-wire voice unbundled Tennessee Area Calling port with Caller ID - residence | | NA | NA | NA | NA | NA | NA | NA | NA | NA |
| + | \mathbf{t} | 2-wire voice unbundled Tennessee Area Calling port with Caller ID - residence | | NA | NA | NA | NA | NA | NA | NA | NA | NA |
| + | 1 | 2-wire voice unbundled Tennessee Area Calling port with Caller ID - residence | | NA | NA | NA | NA | NA | NA | NA | NA | NÁ |
| + | 1 | 2-wire voice unbundled Tennessee Area Calling port with Caller ID - residence | | NA | NA | NA | NA | NA | NA | NA | NA | NA |
| + | 1 | 2-wire voice unbundled Tennessee Area Calling port with Caller ID - residence | | NA | NA | NA | NA | NA | NA | NA | NA | NA |
| | | 2-wre voice unbundled Res Low Usage Line Port with Caller ID (LUM) | | \$6.21 | NA | NA | NÁ | \$4.38 | \$6.56 | NA | NA | NA |
| | | | | | | | | | | | | + |
| | | 2-wire voice unbundled port without Caller ID | | \$6.21 | NA | NA | NA | \$4.38 | \$6.56 | NA | NA | NA |
| | | 2-wire voice unbundled port with Caller ID | | \$6.21 | NA | NA | NA | \$4.38 | \$6.56 | NA | NA | NA |
| ł | | 2-wire voice unbundled outgoing only Port | | \$6.21 | NA | NA | NA | \$4.38 | \$6.56 | NA | NA | NA_ |
| | | 2-wire voice unbundled Area Plus Port with Caller ID | | \$6.21 | NA | NA | NA | \$4.38 | \$6.56 | NA | NA | NA |
| | | 2-wire voice unbundled Incoming only Port with Caller ID | | \$6.21 | NA | NĄ | NA | \$4.38 | \$6.55 | NA | NA | NA |
| | T | 2-wire voice unbundled LA Bus Area Calling Port with Caser ID (BUC) | | NA | NA | NA | NA | \$4.38 | NA | NA | NA | NA |
| | | 2-wire voice unbundles SC Bus Area Calling Port with Caller ID (LMB) | | NA | NA | NA | NA | NA | NA | NA | NA | NA |
| | | 2-wire voice unbundled TN Bus 2-way Area Calling Port Economy Option | | NA | NA | NA | NA | NA | NA | NA | NA | NA |
| 1 | 1 | 2-wire voice unbundled TN Bus 2-way Area Calling Port Standard Option | | NA | NA | NA | NA | NA | NA | NA | NA | NA |
| | | 2-wire voice unbundled TN Bus 2-Way Collierville and Memphis Local Calling | | NA | NA | NA | NA | NA | NA | NA | NA | NA |
| | + | NRC - Disconnect Charge - Add'i | | | | | | | | | | + |
| ┢╌ | | 2- wre voice unbundled port - residence | | \$6.21 | NÁ | NA | NA | \$4.38 | \$6.56 | NA | NA | NA |
| | | 2-wire voice unbundled port with caller ID - residence | · · · | \$6.21 | NA | NA | NA | \$4.38 | \$6.56 | NA | NA | NA |
| + | | 2-wire voice unbundled port outgoing only - residence | | \$6.21 | NA | NA | NA | \$4.38 | \$6.56 | · NA | NA | NĂ |
| | | 2-wire voice unbundled area plus port with caller ID - residence | | \$6.21 | NA | NA | NA | \$4.38 | \$6.56 | NA | NA | NA |
| | | 2-wire voice unbundled Florida area calling with caller ID - residence | | NA | NA | NA | NA | NA | NA | I NA | NA | NA |
| \vdash | | 2-wire voice unbundled Louisiana Area Plus with caller ID - residence (RUL) | | NA | NA | NA | NA | \$4,38 | NA | NA | NA | NA |
| ┼── | | 2-wre voice unbundled Louisiana Area Plus with caller ID - residence (AC7) | | NA NA | NA | NA | NA | \$4.38 | NA | NA | NA | NA |
| + | | 2-wire voice unbundled South Carolina Area Calling port with Caller ID - | | NA | NA | NA | NA | NA | NA | NA | NA | NA |
| + | | 2-wire voice unbundled Tennessee Area Calling port with Caller ID - residence | | NA | NA | NA | NA | NA | NA | NA | NA | NA |
| \vdash | | 2-wre voice unbuilded Tennessee Area Calling port with Caller ID - residence | | NA | NA | NÁ | NA | NA | NA | NA NA | NA | NA |
| \vdash | | 2-wire voice unbundled Tennessee Area Calling port with Caller ID - residence | | NA | NA | NA | NA | NA NA | NA | NA | NA NA | NA |
| + | | 2-wre voice unbundled Tennessee Area Calling port with Caller ID - residence | | NA NA | NA | NA | NA | NA NA | NA | NA | NA NA | NA |
| \vdash | | 2-wre voice unbundled Tennessee Area Calling port with Caller ID - residence | | NA | NA NA | NA | NA | \$4.38 | \$6.56 | NA | NA | NA |
| \vdash | | 2-wire voice unbundled Res Low Usage Line Port with Caller ID - residence | · · · · - | \$6.21 | NA | NA | NA | \$4.38 | \$6.56 | NA | NA | NA |
| | | | | | | | | | | | | |
| | | 2-wire voice unbundled port without Caller ID | | \$6.21 | NA | NA | NA | \$4.38 | \$6.56 | NA | NA | NA |
| | | 2-wre voice unbundled port with Caler ID | | \$6.21 | NA | NA | NA | \$4.38 | \$6.56 | NA | NA | NA |
| | | 2-wire voice unbundled outgoing only port | | \$6.21 | NA | NA | NA NA | \$4.38 | \$6.56 | NA | NA | NA |

• •

| 1 12 wire voice unbuilded Area Dive Ded with Calles ID | | te ar | F1A | | | | - | | T | |
|--|--------|--------------|----------|----------|-------|----------|----------|----------|----------|------------|
| 2-wire voice unbundled Area Plus Port with Caller ID | | \$6.21 | NA | NA | NA | \$4.38 | \$6.56 | NA | NA NA | NA |
| 2-wire voice unbundled incoming only port with Caller ID | | \$6.21 | NA | NA | NA | \$4.38 | \$6.56 | NA | NA NA | NA |
| 2-wre voice unbundled LA Bus Area Calling Port with Caller ID (BUC) | | NA | NÁ | NA | NA | \$4.38 | NA | NA | NA | NA |
| 2-wire voice unbundled SC Bus Area Calling Port with Caller ID (LMB) | | NA | NA | NA | NA | NA | NA | NA | NA | NA |
| 2-wire voice unbuilded TN Bus 2-way Area Calling Port Economy Option | | NA | NA | NA | NA | NA | NA | NA | NA | NA |
| 2-wre voice unbundled TN Bus 2-way Area Calling Port Standard Option | | NA | NA | NA | NA | NA | NA | NA | NA | NA |
| 2-wre voice unbundled TN Bus 2-way Collierville and Memphis Local Calling Port | | NA | NA | NA | NA | NA | NA | NA | NA | NA |
| | | 1 | | 1 | 1 | | | | T | |
| NRC - Incremental Charge - Manual Service Order - 1st | SOMAN | \$27.37 | NA | \$18.94 | NA | \$18.14 | \$25.52 | NA | \$44.42 | NA |
| NRC - Incremental Charge - Manual Service Order - Add1 | SOMAN | \$12.97 | NA | \$8.42 | NA | \$8.06 | \$11.34 | NA | \$14.63 | NA |
| NRC - Incremental Charge - Manual Service Order - Disconnect - 1st | SOMAN | \$17.77 | NA | NA | NA | \$10.39 | \$16.06 | NA | NA | NA |
| NRC - Incremental Charge - Manual Service Order - Disconnect - Add1 | SOMAN | \$1.44 | NA | NA | NA | NA | NA | NA | NA | NA |
| | | | | · | | | | + | | |
| All available features, per month | UEPVF | \$5.55 | NA | NA | NA | \$8.28 | \$6.75 | NA | \$6.29 | NÁ |
| NRC - 1st (all types) | | \$24.72 | NA NA | NA NA | NA | NA | \$21.42 | NA | \$36.24 | NA |
| NRC - Add1 (all types) | | \$24.72 | NA NA | NA | NA NA | NA | \$21.42 | NA | \$36.24 | NA |
| NRC - Disconnect Charge - 1st | •····· | 518.41 | | | | | | NA NA | | |
| NRC - Disconnect Charge - 1st NRC - Disconnect Charge - Add'I | | | NA | NA | NA | NA | \$19.68 | | NA | NA |
| | | \$18.41 | NA | NA | NA | NA | \$19.68 | NA | NA | NA |
| NRC - Incremental Charge - Manual Service Order - 1st | SOMAN | \$27.37 | NA | NA | NA | NA | \$25.52 | NA | \$44.42 | NA |
| NRC - Incremental Charge - Manual Service Order - Add1 | SOMAN | \$12.97 | NA | NA | NA | NA | \$11.34 | NA | \$14.63 | NA |
| NRC - Incremental Charge - Manual Service Order - Disconnect - 1st | SOMAN | \$17.77 | NA | NA | NA | NA | \$16.06 | NA | NA | NA |
| NRC - Incremental Charge - Manual Service Order - Disconnect - Add1 | SOMAN | \$1.44 | NA NA | NA | NA | NA | NA | NA | NA | NA |
| Three available feature, per month | UEPVF | NA | NA | NA | NA | \$8.28 | \$3.31 | NA | \$3.03 | NA |
| NRC - 1st (all types) | | NA | NA | NA | NA | NA | \$3.06 | NA | \$4.53 | NA |
| NRC - Add'I (all types) | | NA | NA | NA | NA | NA | \$3.06 | NA | \$4.53 | NA |
| NRC - Disconnect Charge - 1st | | NA | NA | NA | NA | NA | \$8.20 | NA | NA | NA |
| NRC - Disconnect Charge - Add'l | | NA | NA | NA | NA | NA | \$8.20 | NA | NA | NA |
| NRC - Incremental Charge - Manual Service Order - 1st | SOMAN | NA | NA | NA | NA | NA | \$25.52 | NA | \$44.42 | NA |
| NRC - Incremental Charge - Manual Service Order - Add1 | SOMAN | NA | NA | NA | NA | NA | \$11.34 | NA | \$14.63 | NA |
| NRC - Incremental Charge - Manual Service Order - Disconnect - 1st | SOMAN | NA | NA | NA | NA | NA | \$16.06 | NA | NA | NA |
| NRC - Incremental Charge - Manual Service Order - Disconnect - Add1 | SOMAN | NA | NA | NA | NA | NA | NA | NA | NA | NA |
| | | | | | | | | | | |
| 4-Wire Analog VG Port, per month | UEP4A | NA | \$9,14 | \$8.47 | NA | \$10,13 | \$9.60 | \$3,15 | \$2.28 | NA |
| INRC - 1st | UEP4A | NA | \$5.86 | \$17.16 | NA | \$16,43 | \$22.98 | \$24.17 | \$3.50 | NA |
| NRC - Add'l | UEP4A | NA | \$5.86 | \$17.16 | NA | \$16.43 | \$22.98 | \$9.63 | \$3.50 | NA |
| NRC - Disconnect Charge - 1st | BFR | NA NA | NA | NA | NA | \$3.77 | \$6.56 | NA NA | NA | NA |
| NRC - Disconnect Charge - Add'l | BFR | NA | NA | NA | NA | \$3.77 | \$6.56 | NA NA | NA | NA NA |
| NRC - Incremental Charge - Manual Service Order - 1st | SOMAN | NA | NA | \$18.94 | NA | \$18,14 | \$25.52 | NA NA | NA NA | NA |
| NRC - Incremental Charge - Manual Service Order - Add'l | SOMAN | NA NA | NA | \$8.42 | NA | \$8.06 | | NA NA | NA NA | NA NA |
| NRC - Incremental Charge - Manual Service Order - Disconnect - 1st | SOMAN | | | | | | \$11.34 | | | |
| 2-Wire DID Port, per month | | NA S12.08 | NA | NA | NA | \$8.94 | \$16.06 | NA | NA | NA |
| | UEPP2 | \$12.08 | TBD | \$11.35 | NA | \$13,12 | \$14.63 | \$12.68 | \$12.08 | \$12.68 |
| | | | | | | | | | | BST GSST |
| NRC - 1st | UEPP2 | \$50.00 | TBD | \$61.91 | NA | \$59.28 | \$83.09 | \$50.00 | \$50.00 | A4.3.1 |
| | | 1 | | | | | | | | BST GSST |
| NRC - Add'l | UEPP2 | \$18.00 | TBD | \$61.91 | NA | \$59.28 | \$83.09 | \$18.00 | \$50.00 | A4.3.1 |
| NRC - Disconnect Charge - 1st | UEPP2 | NA | NA | NA | NA | \$9.20 | \$13.48 | NA | NA | NA |
| NRC - Disconnect Charge - Add'l | UEPP2 | NA | NA | NA | NA | \$9.20 | \$13.48 | NA | NA | NA |
| NRC - Incremental Charge - Manual Service Order - 1st | SOMAN | NA | NA | \$18,94 | NA | \$18.14 | \$25.52 | NA | NA | NA |
| NRC - Incremental Charge - Manual Service Order - Add1 | SOMAN | NA | NA | \$8.42 | NA | \$8.06 | \$11.34 | NA | NA | NA |
| NRC - Incremental Charge - Manual Service Order - Disconnect - 1st | SOMAN | NA - | NA | NA | NA | \$10.39 | \$16.07 | NA | NA NA | NA |
| 4-Wire DS1 Port w/DID capability, per month | UEPDD | \$130.23 | \$125.00 | \$120.80 | NA | \$149.27 | \$146.46 | \$120.00 | \$130.23 | \$120.00 |
| | | w1.00.20 | | | | #173.21 | w1+0.40 | 9120.00 | 9130.23 | To be |
| NRC - 1st | UEODD | \$50.00 | 6112.02 | 600.44 | | £95.00 | | PALE OC | #00.00 | 1 |
| | UEPDD | \$50.00 | \$112.00 | \$89.44 | NA | \$85.63 | \$117.81 | \$145.00 | \$60.00 | negotiated |
| | | | | | | | | | | To be |
| NRC - Add'l | UEPDD | \$18.00 | \$91.00 | \$52.46 | NA | \$50.23 | \$71.18 | \$126.09 | \$60.00 | negotiated |
| NRC - Disconnect Charge - 1st | UEPDD | NA | NA | NA | NA | \$8.82 | \$12.94 | NA | NA | NA |
| NRC - Disconnect Charge - Add'l | UEPDD | NA | NA | NA | NA | \$8.82 | \$12.94 | NA | NA | NA |

| NRC - Incremental Charge - Manual Service Order - 1st | SOMAN | T NA | NA | \$18.94 | NA | \$18.14 | \$25.52 | NA | NA NA | NA |
|---|---|--|--|---|--|---|--|---|---|---|
| NRC - Incremental Charge - Manual Service Order - Add1 | SOMAN | NA | NA | \$8.42 | NA | \$8.06 | \$11.34 | NA | NA | NA |
| NRC - Incremental Charge - Manual Service Order - Disconnect - 1st | SOMAN | NA | NA | NA | NA | \$10.39 | \$16.06 | NA | NA | NA |
| 2-Wire ISDN Port(2) (3), per month | U1PMA | \$16.42 | \$13.00 | \$13.47 | \$12.33 | \$23.33 | \$51.91 | \$12.50 | \$33.74 | \$1.90 |
| NRC - 1st | U1PMA | \$63.24 | \$88.00 | \$47.37 | \$90.48 | \$45.35 | \$63.59 | \$75.81 | \$65.79 | BST GSST A4.3.1 |
| | | | | | | | | | 303.19 | BSTGSST |
| NRC - Add'l | U1PMA | \$63.24 | \$66.00 | \$47.37 | \$84.53 | \$45.35 | \$63.59 | \$56.91 | \$65.79 | A4.3.1 |
| NRC - Disconnect Charge - 1st | U1PMA | \$5.69 | NA | NA | NA | \$4.31 | \$7.04 | NA | NA | NA |
| NRC - Disconnect Charge - Add'l | U1PMA | \$5.69 | NA | NA | NA | \$4.31 | \$7.04 | NA | NĀ | NA |
| NRC - Incremental Charge - Manual Service Order - 1st | SOMAN | \$56.19 | NA | \$39.98 | NA | \$38.29 | \$53.87 | NA | \$67.52 | NA |
| NRC - Incremental Charge - Manual Service Order - Add1 | SOMAN | \$56.19 | NA | \$39.98 | NA | \$38.29 | \$53.87 | NA | \$67.52 | NA |
| NRC - Incremental Charge - Manual Service Order - Disconnect - 1st | SOMAN | \$12.97 | NA | NA | NA | \$6.65 | \$11.34 | NA | NA | NA |
| NRC - Incremental Charge - Manual Service Order - Disconnect - Add'l | SOMAN | \$12.97 | NA | NA | NA | \$6.65 | \$11.34 | NA | NA | NA |
| NRC - User Profile per B Channel (4) | UTUMA | NA | NA | NA | \$5.61 | NA NA | NA | NA | NA | NA |
| 2-Wire ISON Port(2) (3) including all available features, per month | UIPMA | NA | NA | NA | NA | NA | NA | NA | \$38.68 | NA |
| NRC - 1st | U1PMA | NA | NA | NA | NA | NA | NA | NA | \$106.40 | NA |
| NRC - Add'l | UTPMA | NA | NA | NA | NA | NA | NA | NA | \$106.40 | NÁ |
| NRC - Incremental Charge - Manual Service Order - 1st | SOMAN | NA | NA | NA | NA | NA | NA | NA | \$67.52 | NA |
| NRC - Incremental Charge - Manual Service Order - Add'l | SOMAN | NA | NA | NA | NA | NA | NA | NA | \$67.52 | NA |
| 2-Wire ISDN Port(2) (3) including three available features, per month | U1PMA | NA | NA | NA | NA | NA | NA | NA | \$36.01 | NA |
| NRC - 1st | U1PMA | NÁ | NA | NA | NA | NA | NA | NA | \$70.32 | NA |
| NRC - Add' | U1PMA | NA | NA | NA | NA | NA | NA | NA | \$70.32 | NA |
| NRC - Incremental Charge - Manual Service Order - 1st | SOMAN | NA | NA | NA | NA | NA | NA | NA | \$67.52 | NA |
| NRC - Incremental Charge - Manual Service Order - Add1 | SOMAN | NA | NA | NA | NA | NA | NA | NA | \$67.52 | NA |
| 4-Wire ISDN DS1 Port, per month | UEPEX | \$186.02 | NA | \$163.16 | NA | \$194.72 | \$213.21 | \$246.00 | \$214.79 | \$308.00 |
| | | | | | | | | | 1 | Tobe |
| NRC - 1st | UEPEX | \$244.85 | NA | \$186.80 | NA | \$181.89 | \$244.12 | \$113.86 | \$278.37 | negotiated |
| NRC - Add'l | UEPEX | \$244.85 | NA | \$186.80 | NA | C101 00 | 8944 12 | ¢05.90 | \$278.37 | To be |
| | | 3244.65 | | | | \$181.89 | \$244.12 | \$95.80 | 32/6.3/ | negotiated |
| NRC - Disconnect Charge - 1st | LEDCY | \$51.10 | NA | NIA . | NIA | | | | N 1A | 1 816 |
| NRC - Disconnect Charge - 1st | UEPEX | \$51.19 | NA | NA | NA | \$27.11 | \$53.32 | NA | NA | NA |
| NRC - Disconnect Charge - Add'l | UEPEX | \$51,19 | NA | NA | NA | \$27.11 | \$53.32 | NA | NA | NA |
| NRC - Disconnect Charge - Add'l NRC - Incremental Charge - Manual Service Order - 1st | UEPEX SOMAN | \$51.19 \$54.75 | NA NA | NA \$37.88 | NA NA | \$27.11 \$33.18 | \$53.32 \$51.03 | NA NA | NA \$65.48 | NA NA |
| NRC - Disconnect Charge - Add'l NRC - Incremental Charge - Manual Service Order - 1st NRC - Incremental Charge - Manual Service Order - Add'l | UEPEX SOMAN SOMAN | \$51,19 \$54.75 \$54.75 | NA NA NA | NA \$37.88 \$37.88 | NA NA NA | \$27.11 \$33.18 \$33.18 | \$53.32 \$51.03 \$51.03 | NA NA NA | NA \$65.48 \$65.48 | NA NA NA |
| NRC - Disconnect Charge - Add'I NRC - Incremental Charge - Manual Service Order - 1st NRC - Incremental Charge - Manual Service Order - Add'I NRC - Incremental Charge - Manual Service Order - Disconnect - 1st | UEPEX SOMAN SOMAN SOMAN | \$51,19 \$54,75 \$54,75 \$11,53 | NA NA NA NA | NA \$37.88 \$37.88 NA | NA NA NA NA | \$27.11 \$33.18 \$33.18 \$33.18 \$7.73 | \$53.32 \$51.03 \$51.03 \$8.51 | NA NA NA NA | NA \$65.48 \$65.48 NA | NA NA NA NA |
| NRC - Disconnect Charge - Add'l NRC - Incremental Charge - Manual Service Order - 1st NRC - Incremental Charge - Manual Service Order - Add'l NRC - Incremental Charge - Manual Service Order - Disconnect - 1st NRC - Incremental Charge - Manual Service Order - Disconnect - Add'l | UEPEX SOMAN SOMAN SOMAN SOMAN | \$51,19 \$54,75 \$54,75 \$11,53 \$11,53 | NA NA NA NA NA | NA \$37.88 \$37.88 NA NA | NA NA NA NA | \$27.11 \$33.18 \$33.18 \$7.73 \$7.73 | \$53.32 \$51.03 \$51.03 \$8.51 \$8.51 | NA NA NA NA NA | NA \$65.48 \$65.48 NA NA | NA NA NA NA |
| NRC - Disconnect Charge - Add'l NRC - Incremental Charge - Manual Service Order - 1st NRC - Incremental Charge - Manual Service Order - Add'l NRC - Incremental Charge - Manual Service Order - Disconnect - 1st NRC - Incremental Charge - Manual Service Order - Disconnect - Add'l 4-Wire ISDN DS1 Port including all available features, per month | UEPEX SOMAN SOMAN SOMAN SOMAN UEPEX | \$51,19 \$54,75 \$54,75 \$11,53 \$11,53 \$11,53 NA | NA NA NA NA NA NA | NA \$37.88 \$37.88 NA NA NA | NA NA NA NA \$275.48 | \$27.11 \$33.18 \$33.18 \$7.73 \$7.73 \$7.73 NA | \$53.32 \$51.03 \$51.03 \$8.51 \$8.51 \$8.51 NA | NA NA NA NA NA NA | NA \$65.48 \$65.48 NA NA \$251.00 | NA NA NA NA NA |
| NRC - Disconnect Charge - Add'l NRC - Incremental Charge - Manual Service Order - 1st NRC - Incremental Charge - Manual Service Order - Add'l NRC - Incremental Charge - Manual Service Order - Disconnect - 1st NRC - Incremental Charge - Manual Service Order - Disconnect - Add'l NRC - Incremental Charge - Manual Service Order - Disconnect - Add'l 4-Wire ISDN DS1 Port including all available features, per month NRC - 1st | UEPEX SOMAN SOMAN SOMAN SOMAN UEPEX UEPEX | \$51,19 \$54,75 \$54,75 \$11,53 \$11,53 \$11,53 NA NA | NA NA NA NA NA NA | NA \$37.88 \$37.88 NA NA NA NA | NA NA NA NA \$275.48 \$181.27 | \$27.11 \$33.18 \$33.18 \$7.73 \$7.73 \$7.73 NA NA | \$53.32 \$51.03 \$51.03 \$8.51 \$8.51 NA NA | NA NA NA NA NA NA | NA \$65.48 \$65.48 NA \$251.00 \$311.73 | NA NA NA NA NA NA |
| NRC - Disconnect Charge - Add'I NRC - Incremental Charge - Manual Service Order - 1st NRC - Incremental Charge - Manual Service Order - Add'I NRC - Incremental Charge - Manual Service Order - Disconnect - 1st NRC - Incremental Charge - Manual Service Order - Disconnect - Add'I 4-Wire ISDN DS1 Port including all available features, per month NRC - 1st NRC - Add'I | UEPEX SOMAN SOMAN SOMAN SOMAN UEPEX UEPEX UEPEX | \$51,19 \$54,75 \$54,75 \$11,53 \$11,53 NA NA NA | NA NA NA NA NA NA NA | NA \$37.88 \$37.88 NA NA NA NA NA | NA NA NA NA \$275.48 \$181.27 \$116.42 | \$27.11 \$33.18 \$33.18 \$7.73 \$7.73 NA NA NA | \$53.32 \$51.03 \$51.03 \$8.51 \$8.51 NA NA NA | NA NA NA NA NA NA NA | NA \$65.48 \$65.48 NA NA \$251.00 \$311.73 \$311.73 | NA NA NA NA NA NA NA |
| NRC - Disconnect Charge - Add'I NRC - incremental Charge - Manual Service Order - 1st NRC - Incremental Charge - Manual Service Order - Add'I NRC - Incremental Charge - Manual Service Order - Disconnect - 1st NRC - Incremental Charge - Manual Service Order - Disconnect - Add'I 4-Wire 1SDN DS1 Port including all available features, per month NRC - 1st NRC - Add'I NRC - Add'I NRC - Incremental Charge - Manual Service Order - 1st | UEPEX SOMAN SOMAN SOMAN SOMAN UEPEX UEPEX UEPEX SOMAN | \$51,19 \$54,75 \$54,75 \$11,53 \$11,53 \$11,53 NA NA NA | NA NA NA NA NA NA NA NA | NA \$37.88 \$37.88 NA NA NA NA NA NA | NA NA NA NA \$275.48 \$181.27 \$116.42 NA | \$27.11 \$33.18 \$33.18 \$7.73 \$7.73 NA NA NA NA | \$53.32 \$51.03 \$51.03 \$8.51 \$8.51 NA NA NA NA | NA NA NA NA NA NA NA NA | NA \$65.48 \$65.48 NA \$251.00 \$311.73 \$311.73 \$65.48 | NA |
| NRC - Disconnect Charge - Add'I NRC - Incremental Charge - Manual Service Order - 1st NRC - Incremental Charge - Manual Service Order - Add'I NRC - Incremental Charge - Manual Service Order - Disconnect - 1st NRC - Incremental Charge - Manual Service Order - Disconnect - Add'I 4-Wire ISDN DS1 Port Including all available features, per month NRC - 1st NRC - 1st NRC - Incremental Charge - Manual Service Order - 1st NRC - Incremental Charge - Manual Service Order - 1st NRC - Incremental Charge - Manual Service Order - Add'I | UEPEX SOMAN SOMAN SOMAN SOMAN UEPEX UEPEX UEPEX | \$51,19 \$54,75 \$54,75 \$11,53 \$11,53 NA NA NA | NA NA NA NA NA NA NA | NA \$37.88 \$37.88 NA NA NA NA NA | NA NA NA NA \$275.48 \$181.27 \$116.42 | \$27.11 \$33.18 \$33.18 \$7.73 \$7.73 NA NA NA | \$53.32 \$51.03 \$51.03 \$8.51 \$8.51 NA NA NA | NA NA NA NA NA NA NA | NA \$65.48 \$65.48 NA NA \$251.00 \$311.73 \$311.73 | NA |
| NRC - Disconnect Charge - Add'I NRC - Incremental Charge - Manual Service Order - 1st NRC - Incremental Charge - Manual Service Order - Add'I NRC - Incremental Charge - Manual Service Order - Disconnect - 1st NRC - Incremental Charge - Manual Service Order - Disconnect - 1st NRC - Incremental Charge - Manual Service Order - Disconnect - 1st NRC - Incremental Charge - Manual Service Order - Disconnect - Add'I 4-Wire ISDN DS1 Port including all available features, per month NRC - 1st NRC - Incremental Charge - Manual Service Order - 1st NRC - Incremental Charge - Manual Service Order - 1st NRC - Incremental Charge - Manual Service Order - 4dd'I 2-Wire Analog Line Port (PBX), per month | UEPEX SOMAN SOMAN SOMAN UEPEX UEPEX UEPEX SOMAN SOMAN | \$51,19 \$54,75 \$54,75 \$11,53 \$11,53 NA NA NA NA NA | NA NA NA NA NA NA NA NA NA | NA \$37.88 \$37.88 NA NA NA NA NA NA NA | NA NA NA \$275.48 \$181.27 \$116.42 NA NA | \$27.11 \$33.18 \$33.18 \$7.73 \$7.73 NA NA NA NA NA | \$53.32 \$51.03 \$51.03 \$8.51 \$8.51 NA NA NA NA NA NA | NA NA NA NA NA NA NA NA NA | NA \$65.48 \$65.48 NA \$251.00 \$311.73 \$311.73 \$65.48 \$65.48 | NA NA NA NA NA NA NA NA NA |
| NRC - Disconnect Charge - Add'I NRC - Incremental Charge - Manual Service Order - 1st NRC - Incremental Charge - Manual Service Order - Add'I NRC - Incremental Charge - Manual Service Order - Disconnect - 1st NRC - Incremental Charge - Manual Service Order - Disconnect - 1st NRC - Incremental Charge - Manual Service Order - Disconnect - Add'I 4-Wire ISDN DS1 Port Including all available features, per month NRC - 1st NRC - Incremental Charge - Manual Service Order - 1st NRC - Ist NRC - Incremental Charge - Manual Service Order - 1st NRC - Incremental Charge - Manual Service Order - 1st NRC - Incremental Charge - Manual Service Order - Add'I 2-Wire Analog Line Port (PBX), per month 2 WIRE VOICE UNBUNDLED COMBINATION 2-WAY PBX TRUNK - Residence | UEPEX SOMAN SOMAN SOMAN UEPEX UEPEX UEPEX SOMAN SOMAN | \$51,19 \$54,75 \$54,75 \$11,53 \$11,53 NA NA NA NA NA S2,07 | NA NA NA NA NA NA NA NA S2.00 | NA \$37.88 \$37.88 NA NA NA NA NA NA NA S1.85 | NA NA NA \$275.48 \$181.27 \$116.42 NA NA \$2.61 | \$27.11 \$33.18 \$33.18 \$7.73 \$7.73 NA NA NA NA NA S2.20 | \$53.32 \$51.03 \$51.03 \$8.51 \$8.51 NA NA NA NA NA S2.11 | NA NA NA NA NA NA NA NA S2.00 | NA \$65.48 \$65.48 NA \$251.00 \$311.73 \$311.73 \$65.48 \$65.48 \$65.48 | NA S1.90 |
| NRC - Disconnect Charge - Add'I NRC - Incremental Charge - Manual Service Order - 1st NRC - Incremental Charge - Manual Service Order - Add'I NRC - Incremental Charge - Manual Service Order - Disconnect - 1st NRC - Incremental Charge - Manual Service Order - Disconnect - 1st NRC - Incremental Charge - Manual Service Order - Disconnect - Add'I +Wire 1SDN DS1 Port including all available features, per month NRC - 1st NRC - Incremental Charge - Manual Service Order - 1st NRC - 1st NRC - Incremental Charge - Manual Service Order - 1st NRC - Incremental Charge - Manual Service Order - 1st NRC - Incremental Charge - Manual Service Order - 1st NRC - Incremental Charge - Manual Service Order - Add'I 2-Wire Analog Line Port (PBX), per month 2 WIRE VOICE UNBUNDLED COMBINATION 2-WAY PBX TRUNK - Residence LINE SIDE UNBUNDLED COMBINATION 2-WAY PBX TRUNK - BUSINESS | UEPEX SOMAN SOMAN SOMAN UEPEX UEPEX UEPEX UEPEX SOMAN SOMAN UEPRD UEPPC | \$51.19 \$54.75 \$54.75 \$11.53 NA NA NA NA NA S2.07 \$2.07 | NA NA NA NA NA NA NA NA S2:00 \$2:00 | NA \$37.88 37.88 NA NA NA NA NA NA S1.85 \$1.85 | NA NA NA \$275.48 \$181.27 \$116.42 NA NA \$2.61 | \$27.11 \$33.18 \$33.18 \$7.73 \$7.73 NA NA NA NA NA S2.20 \$2.20 | \$53.32 \$51.03 \$51.03 \$8.51 NA NA NA NA NA S2.11 \$2.11 | NA NA NA NA NA NA NA NA S2.00 \$2.00 | NA \$65.48 \$65.48 NA \$251.00 \$311.73 \$311.73 \$65.48 \$65.48 \$65.48 \$2.35 \$2.35 | NA NA NA NA NA NA NA S1.90 \$1.90 |
| NRC - Disconnect Charge - Add'I NRC - incremental Charge - Manual Service Order - 1st NRC - Incremental Charge - Manual Service Order - Add'I NRC - Incremental Charge - Manual Service Order - Disconnect - 1st NRC - Incremental Charge - Manual Service Order - Disconnect - Add'I 4-Wire ISDN DS1 Port including all available features, per month NRC - 1st NRC - Incremental Charge - Manual Service Order - 1st NRC - Incremental Charge - Manual Service Order - 1st NRC - Incremental Charge - Manual Service Order - 1st NRC - Incremental Charge - Manual Service Order - 1st NRC - Incremental Charge - Manual Service Order - Add'I 2-Wire Analog Line Port (PBX), per month 2 WIRE VOICE UNBUNDLED COMBINATION 2-WAY PBX TRUNK - Residence LINE SIDE UNBUNDLED COMBINATION 2-WAY PBX TRUNK - BUSINESS LINE SIDE UNBUNDLED OUTWARD PBX TRUNK - BUSINESS | UEPEX SOMAN SOMAN SOMAN SOMAN UEPEX UEPEX UEPEX SOMAN SOMAN UEPRD UEPPC UEPPO | \$51.19 \$54.75 \$54.75 \$11.53 NA NA NA NA NA S2.07 \$2.07 \$2.07 | NA S2.00 \$2.00 | NA \$37.88 \$37.88 NA NA NA NA NA NA S1.85 \$1.85 \$1.85 | NA NA NA \$275.48 \$181.27 \$116.42 NA NA \$2.61 \$2.61 \$2.61 | \$27.11 \$33.18 \$33.18 \$7.73 \$7.73 NA NA NA NA NA S2.20 \$2.20 \$2.20 | \$53.32 \$51.03 \$51.03 \$8.51 NA NA NA NA NA S2.11 \$2.11 \$2.11 | NA NA NA NA NA NA NA NA S2.00 \$2.00 | NA \$65.48 \$65.48 NA \$251.00 \$311.73 \$311.73 \$65.48 \$65.48 \$65.48 \$22.35 \$2.35 \$2.35 | NA NA NA NA NA NA NA NA S1.90 \$1.90 |
| NRC - Disconnect Charge - Add'I NRC - incremental Charge - Manual Service Order - 1st NRC - Incremental Charge - Manual Service Order - Add'I NRC - Incremental Charge - Manual Service Order - Disconnect - 1st NRC - Incremental Charge - Manual Service Order - Disconnect - Add'I 4-Wire ISDN DS1 Port Including all available features, per month NRC - 1st NRC - Incremental Charge - Manual Service Order - 1st NRC - Incremental Charge - Manual Service Order - 1st NRC - Incremental Charge - Manual Service Order - 1st NRC - Incremental Charge - Manual Service Order - 1st NRC - Incremental Charge - Manual Service Order - 4dd'I 2-Wire Analog Line Port (PBX), per month 2 WIRE VOICE UNBUNDLED COMBINATION 2-WAY PBX TRUNK - Residence LINE SIDE UNBUNDLED COMBINATION 2-WAY PBX TRUNK - BUSINESS LINE SIDE UNBUNDLED OUTWATD PBX TRUNK - BUSINESS LINE SIDE UNBUNDLED OUTWATD PBX TRUNK - BUSINESS | UEPEX SOMAN SOMAN SOMAN UEPEX UEPEX UEPEX UEPEX SOMAN SOMAN UEPRD UEPPO UEPPO UEPP1 | \$51.19 \$54.75 \$54.75 \$11.53 \$11.53 NA NA NA NA S2.07 \$2.07 \$2.07 \$2.07 | NA NA NA NA NA NA NA NA NA S2.00 \$2.00 \$2.00 \$2.00 | NA \$37.88 \$37.88 NA NA NA NA NA NA NA S1.85 \$1.85 \$1.85 \$1.85 | NA NA NA \$275.48 \$181.27 \$116.42 NA \$2.61 \$2.61 \$2.61 \$2.61 | \$27.11 \$33.18 \$33.18 \$7.73 \$7.73 NA NA NA NA NA S2.20 \$2.20 \$2.20 \$2.20 | \$53.32 \$51.03 \$51.03 \$8.51 \$8.51 NA NA NA NA NA S2.11 \$2.11 \$2.11 \$2.11 | NA S2.00 \$2.00 \$2.00 | NA \$65.48 \$65.48 NA \$251.00 \$311.73 \$311.73 \$65.48 \$65.48 \$65.48 \$65.48 \$65.48 \$65.48 \$65.48 | NA NA NA NA NA NA NA S1.90 \$1.90 \$1.90 \$1.90 |
| NRC - Disconnect Charge - Add'I NRC - Incremental Charge - Manual Service Order - 1st NRC - Incremental Charge - Manual Service Order - Add'I NRC - Incremental Charge - Manual Service Order - Disconnect - 1st NRC - Incremental Charge - Manual Service Order - Disconnect - Add'I 4-Wire ISDN DS1 Port including all available features, per month NRC - 1st NRC - Incremental Charge - Manual Service Order - 1st NRC - Add'I NRC - Incremental Charge - Manual Service Order - 1st NRC - Incremental Charge - Manual Service Order - 1st NRC - Incremental Charge - Manual Service Order - 1st NRC - Incremental Charge - Manual Service Order - Add'I 2-Wire Analog Line Port (PBX), per month 2 WIRE VOICE UNBUNDLED COMBINATION 2-WAY PBX TRUNK - Residence LINE SIDE UNBUNDLED COMBINATION 2-WAY PBX TRUNK - BUSINESS LINE SIDE UNBUNDLED OUTWARD PBX TRUNK - BUSINESS LINE SIDE UNBUNDLED OUTWARD PBX TRUNK - BUSINESS LINE SIDE UNBUNDLED INCOMING PBX TRUNK - BUSINESS LINE SIDE UNBUNDLED INCOMING PBX TRUNK - BUSINESS LONG DISTANCE TERMINAL PBX TRUNK-BUSINESS | UEPEX SOMAN SOMAN SOMAN UEPEX UEPEX UEPEX UEPEX SOMAN SOMAN UEPRD UEPPC UEPPC UEPP1 UEPP1 UEPP1 | \$51.19 \$54.75 \$54.75 \$11.53 \$11.53 \$11.53 NA NA NA NA \$2.07 \$2.07 \$2.07 \$2.07 \$2.07 | NA NA NA NA NA NA NA NA S2.00 \$2.00 \$2.00 \$2.00 \$2.00 \$2.00 | NA \$37.88 \$37.88 NA NA NA NA NA NA S1.85 \$1.85 \$1.85 \$1.85 \$1.85 \$1.85 \$1.85 | NA NA NA \$275.48 \$181.27 \$116.42 NA \$2.61 \$2.61 \$2.61 \$2.61 \$2.61 \$2.61 | \$27.11 \$33.18 \$33.18 \$7.73 \$7.73 NA NA NA NA S2.20 \$2.20 \$2.20 \$2.20 \$2.20 | \$53.32 \$51.03 \$51.03 \$8.51 \$8.51 NA NA NA NA S2.11 \$2.11 \$2.11 \$2.11 \$2.11 \$2.11 | NA NA NA NA NA NA NA S2.00 \$2.00 \$2.00 \$2.00 \$2.00 | NA \$65.48 \$85.48 NA \$251.00 \$311.73 \$311.73 \$65.48 \$65.48 \$2.35 \$2.35 \$2.35 \$2.35 \$2.35 \$2.35 | NA NA NA NA NA NA NA S1.90 S1.90 S1.90 S1.90 S1.90 |
| NRC - Disconnect Charge - Add'I NRC - Incremental Charge - Manual Service Order - 1st NRC - Incremental Charge - Manual Service Order - Add'I NRC - Incremental Charge - Manual Service Order - Disconnect - 1st NRC - Incremental Charge - Manual Service Order - Disconnect - Add'I 4-Wire ISDN DS1 Port Including all available features, per month NRC - 1st NRC - Add'I NRC - Incremental Charge - Manual Service Order - 1st NRC - Incremental Charge - Manual Service Order - 1st NRC - Incremental Charge - Manual Service Order - 1st NRC - Incremental Charge - Manual Service Order - 1st NRC - Incremental Charge - Manual Service Order - Add'I 2-Wire Analog Line Port (PBX), per month 2 WIRE VOICE UNBUNDLED COMBINATION 2-WAY PBX TRUNK - Residence LINE SIDE UNBUNDLED COMBINATION 2-WAY PBX TRUNK - BUSINESS LINE SIDE UNBUNDLED OUTWARD PBX TRUNK - BUSINESS LINE SIDE UNBUNDLED OUTWARD PBX TRUNK - BUSINESS LINE SIDE UNBUNDLED INCOMING PBX TRUNK - BUSINESS LINE SIDE UNBUNDLED INCOMING PBX TRUNK - BUSINESS LINE SIDE UNBUNDLED NOTWARD PBX TRUNK - BUSINESS | UEPEX SOMAN SOMAN SOMAN UEPEX UEPEX UEPEX UEPEX SOMAN SOMAN UEPRD UEPPC UEPPC UEPPO UEPP1 UEPLD UEPLD UEPT2 | \$51.19 \$54.75 \$54.75 \$11.53 \$11.53 NA NA NA NA \$2.07 \$2.07 \$2.07 \$2.07 \$2.07 | NA NA NA NA NA NA NA NA S2.00 \$2.00 \$2.00 \$2.00 \$2.00 \$2.00 \$2.00 \$2.00 \$2.00 | NA \$37.88 \$37.88 NA NA NA NA NA NA \$1.85 \$1.85 \$1.85 \$1.85 \$1.85 \$1.85 \$1.85 \$1.85 \$1.85 | NA NA NA S275.48 \$181.27 \$116.42 NA NA \$2.61 \$2.61 \$2.61 \$2.61 \$2.61 \$2.61 | \$27.11 \$33.18 \$33.18 \$33.18 \$7.73 \$7.73 NA NA NA NA \$2.20 \$2.20 \$2.20 \$2.20 \$2.20 \$2.20 \$2.20 \$2.20 | \$53.32 \$51.03 \$51.03 \$8.51 NA NA NA NA NA S2.11 \$2.11 \$2.11 \$2.11 \$2.11 \$2.11 | NA NA NA NA NA NA NA NA S2.00 \$2.00 \$2.00 \$2.00 \$2.00 | NA \$65.48 \$65.48 NA \$251.00 \$311.73 \$311.73 \$65.48 \$65.48 \$2.35 \$2.35 \$2.35 \$2.35 \$2.35 \$2.35 \$2.35 \$2.35 | NA NA NA NA NA NA NA NA S1.90 S1.90 S1.90 S1.90 S1.90 S1.90 S1.90 |
| NRC - Disconnect Charge - Add'I NRC - incremental Charge - Manual Service Order - 1st NRC - Incremental Charge - Manual Service Order - Add'I NRC - Incremental Charge - Manual Service Order - Disconnect - 1st NRC - Incremental Charge - Manual Service Order - Disconnect - Add'I 4.Wire ISDN DS1 Port including all available features, per month NRC - 1st NRC - Incremental Charge - Manual Service Order - 1st NRC - Incremental Charge - Manual Service Order - 1st NRC - Incremental Charge - Manual Service Order - 1st NRC - Incremental Charge - Manual Service Order - 1st NRC - Incremental Charge - Manual Service Order - Add'I 2.Wire Analog Line Port (PBX), per month 2 WIRE VOICE UNBUNDLED COMBINATION 2-WAY PBX TRUNK - Residence LINE SIDE UNBUNDLED COMBINATION 2-WAY PBX TRUNK - BUSINESS LINE SIDE UNBUNDLED COMBINATION 2-WAY PBX TRUNK - BUSINESS LINE SIDE UNBUNDLED OUTWARD PBX TRUNK - BUSINESS LONG DISTANCE TERMINAL PBX TRUNK - BUSINESS TN 2-WAY CALLING PLAN PBX TRUNK - BUSINESS TN 2-WAY CALLING PLAN PBX TRUNK - BUSINESS | UEPEX SOMAN SOMAN SOMAN UEPEX UEPEX UEPEX SOMAN SOMAN UEPRD UEPPC UEPPC UEPP1 UEPP1 UEPT2 UEPT0 | \$51.19 \$54.75 \$54.75 \$11.53 NA NA NA NA NA S2.07 \$2.07 \$2.07 \$2.07 \$2.07 \$2.07 \$2.07 \$2.07 | NA S2.00 \$2.00 \$2.00 \$2.00 \$2.00 \$2.00 \$2.00 | NA \$37.88 \$37.88 NA NA NA NA NA NA S1.85 \$1.85 \$1.85 \$1.85 \$1.85 \$1.85 \$1.85 \$1.85 \$1.85 \$1.85 \$1.85 \$1.85 | NA NA NA S275.48 \$181.27 \$116.42 NA NA S2.61 \$2.61 \$2.61 \$2.61 \$2.61 \$2.61 \$2.61 \$2.61 | \$27.11 \$33.18 \$33.18 \$7.73 NA NA NA NA NA \$2.20 \$2.20 \$2.20 \$2.20 \$2.20 \$2.20 \$2.20 \$2.20 \$2.20 \$2.20 | \$53.32 \$51.03 \$51.03 \$8.51 NA NA NA NA NA S2.11 \$2.11 \$2.11 \$2.11 \$2.11 \$2.11 \$2.11 \$2.11 | NA NA NA NA NA NA NA NA NA S2.00 \$2.00 \$2.00 \$2.00 \$2.00 \$2.00 \$2.00 | NA \$65.48 \$65.48 NA \$251.00 \$311.73 \$65.48 \$65.48 \$65.48 \$2.35 \$2.35 \$2.35 \$2.35 \$2.35 \$2.35 \$2.35 \$2.35 | NA NA NA NA NA NA NA NA S1.90 \$1.90 \$1.90 \$1.90 \$1.90 \$1.90 \$1.90 \$1.90 \$1.90 \$1.90 |
| NRC - Disconnect Charge - Add'I NRC - incremental Charge - Manual Service Order - 1st NRC - Incremental Charge - Manual Service Order - Add'I NRC - Incremental Charge - Manual Service Order - Disconnect - 1st NRC - Incremental Charge - Manual Service Order - Disconnect - Add'I 4.Wire ISDN DS1 Port Including all available features, per month NRC - 1st NRC - Incremental Charge - Manual Service Order - 1st NRC - Incremental Charge - Manual Service Order - 1st NRC - Incremental Charge - Manual Service Order - 1st NRC - Incremental Charge - Manual Service Order - 1st NRC - Incremental Charge - Manual Service Order - Add'I 2.Wire Analog Line Port (PBX), per month 2 WIRE VOICE UNBUNDLED COMBINATION 2-WAY PBX TRUNK - Residence LINE SIDE UNBUNDLED COMBINATION 2-WAY PBX TRUNK - BUSINESS LINE SIDE UNBUNDLED COMBINATION 2-WAY PBX TRUNK - BUSINESS LINE SIDE UNBUNDLED OUTWARD PBX TRUNK - BUSINESS LINE SIDE UNBUNDLED OUTWARD PBX TRUNK - BUSINESS LONG DISTANCE TERMINAL PBX TRUNK - BUSINESS TN 2-WAY CALLING PLAN PBX TRUNK - BUSINESS TN 0-WARD CALLING PLAN PBX TRUNK - BUSINESS 2-WIRE VOICE UNBUNDLED 2-WAY COMBINATION PBX ALABAMA | UEPEX SOMAN SOMAN SOMAN UEPEX UEPEX UEPEX UEPEX SOMAN SOMAN UEPRD UEPPC UEPPC UEPPC UEPP1 UEPP1 UEP10 UEPT2 UEPT2 UEPT0 UEPA2 | \$51.19 \$54.75 \$54.75 \$11.53 \$11.53 NA NA NA NA NA S2.07 \$2.07 \$2.07 \$2.07 \$2.07 \$2.07 \$2.07 \$2.07 \$2.07 \$2.07 | NA NA NA NA NA NA NA NA S2.00 \$2.00 | NA \$37.88 \$37.88 NA NA NA NA NA NA NA S1.85 \$1.85 | NA NA NA NA \$275.48 \$181.27 \$116.42 NA NA \$2.61 | \$27.11 \$33.18 \$33.18 \$7.73 NA NA NA NA NA \$2.20 | \$53.32 \$51.03 \$51.03 \$8.51 NA NA NA NA NA S2.11 \$2.11 \$2.11 \$2.11 \$2.11 \$2.11 \$2.11 \$2.11 \$2.11 \$2.11 \$2.11 \$2.11 \$2.11 \$2.11 \$2.11 \$2.11 \$2.11 | NA NA NA NA NA NA NA NA S2.00 \$2.00 | NA \$65.48 \$65.48 NA \$251.00 \$311.73 \$65.48 \$65.48 \$65.48 \$65.48 \$2.35 \$2.35 \$2.35 \$2.35 \$2.35 \$2.35 \$2.35 \$2.35 \$2.35 \$2.35 \$2.35 \$2.35 \$2.35 \$2.35 | NA NA NA NA NA NA NA NA NA S1.90 S1. |
| NRC - Disconnect Charge - Add'I NRC - Incremental Charge - Manual Service Order - 1st NRC - Incremental Charge - Manual Service Order - Add'I NRC - Incremental Charge - Manual Service Order - Disconnect - 1st NRC - Incremental Charge - Manual Service Order - Disconnect - 1st NRC - Incremental Charge - Manual Service Order - Disconnect - Add'I 4-Wire ISDN DS1 Port Including all available features, per month NRC - 1st NRC - Incremental Charge - Manual Service Order - 1st NRC - Incremental Charge - Manual Service Order - 1st NRC - Incremental Charge - Manual Service Order - 1st NRC - Incremental Charge - Manual Service Order - Add'I 2-Wire Analog Line Port (PBX), per month 2 WiRE VOICE UNBUNDLED COMBINATION 2-WAY PBX TRUNK - Residence LINE SIDE UNBUNDLED COMBINATION 2-WAY PBX TRUNK - BUSINESS LINE SIDE UNBUNDLED OUTWARD PBX TRUNK - BUSINESS LINE SIDE UNBUNDLED OUTWARD PBX TRUNK - BUSINESS LINE SIDE UNBUNDLED INCOMING PBX TRUNK - BUSINESS TN 2-WAY CALLING PLAN PBX TRUNK - BUSINESS TN 2-WAY CALLING PLAN PBX TRUNK - BUSINESS 2-WIRE VOICE UNBUNDLED 2-WAY COMBINATION PBX ALABAMA 2-WIRE VOICE UNBUNDLED 2-WAY COMBINATION PBX LOUISIANA | UEPEX SOMAN SOMAN SOMAN UEPEX UEPEX UEPEX UEPEX UEPEX UEPEX UEPEX UEPEX UEPEX UEPEX UEPEX UEPPO UEPPO UEPPO UEPP1 UEPP1 UEPT2 UEPT2 UEPA2 UEPA2 UEPL2 | \$51.19 \$54.75 \$54.75 \$11.53 \$11.53 \$11.53 NA NA NA NA NA S2.07 \$2.07 | NA NA NA NA NA NA NA NA NA S2.00 \$2.00 | NA \$37.88 \$37.88 NA NA NA NA NA NA S1.85 \$1.85 | NA NA NA S275.48 \$181.27 \$116.42 NA S2.61 \$2.61 | \$27.11 \$33.18 \$33.18 \$7.73 \$7.73 NA NA NA NA NA \$2.20 | \$53.32 \$51.03 \$51.03 \$8.51 \$8.51 NA NA NA NA NA S2.11 \$2.11 | NA NA NA NA NA NA NA NA S2.00 \$2.00 | NA \$65.48 \$65.48 NA \$251.00 \$311.73 \$65.48 \$65.48 \$65.48 \$65.48 \$65.48 \$65.48 \$65.48 \$2.35 | NA NA NA NA NA NA NA NA S1.90 |
| NRC - Disconnect Charge - Add'I NRC - Incremental Charge - Manual Service Order - 1st NRC - Incremental Charge - Manual Service Order - Add'I NRC - Incremental Charge - Manual Service Order - Disconnect - 1st NRC - Incremental Charge - Manual Service Order - Disconnect - Add'I •Wire 1SDN DS1 Port including all available features, per month NRC - 1st NRC - Incremental Charge - Manual Service Order - 1st NRC - Incremental Charge - Manual Service Order - 1st NRC - Incremental Charge - Manual Service Order - 1st NRC - Incremental Charge - Manual Service Order - Add'I 2 Wire Analog Line Port (PBX), per month 2 Wire Voice UNBUNDLED COMBINATION 2-WAY PBX TRUNK - Residence LINE SIDE UNBUNDLED COMBINATION 2-WAY PBX TRUNK - BUSINESS LINE SIDE UNBUNDLED COMBINATION 2-WAY PBX TRUNK - BUSINESS LINE SIDE UNBUNDLED OUTWARD PBX TRUNK - BUSINESS LINE SIDE UNBUNDLED INCOMING PBX TRUNK - BUSINESS TN 2-WAY CALLING PLAN PBX TRUNK - BUSINESS TN 2-WAY CALLING PLAN PBX TRUNK - BUSINESS 2-WIRE VOICE UNBUNDLED 2-WAY COMBINATION PBX ALABAMA 2-WIRE VOICE UNBUNDLED 2-WAY COMBINATION PBX ALABAMA | UEPEX SOMAN SOMAN SOMAN UEPEX UEPEX UEPEX UEPEX SOMAN SOMAN UEPRD UEPPC UEPPC UEPPC UEPP1 UEPP1 UEP10 UEPT2 | \$51.19 \$54.75 \$54.75 \$11.53 \$11.53 \$11.53 NA NA NA NA S2.07 \$2.07 \$2.07 \$2.07 \$2.07 \$2.07 \$2.07 \$2.07 \$2.07 \$2.07 \$2.07 \$2.07 \$2.07 \$2.07 \$2.07 \$2.07 \$2.07 \$2.07 \$2.07 \$2.07 | NA NA NA NA NA NA NA NA S2.00 \$2.000 | NA \$37.88 \$37.88 NA NA NA NA NA S1.85 \$1.85 | NA NA NA \$275.48 \$181.27 \$116.42 NA \$2.61 | \$27.11 \$33.18 \$33.18 \$7.73 \$7.73 NA NA NA NA NA \$2.20 | \$53.32 \$51.03 \$51.03 \$8.51 NA NA NA NA S2.11 \$2.11 | NA NA NA NA NA NA NA S2.00 \$2.00 \$2.00 \$2.00 \$2.00 \$2.00 \$2.00 \$2.00 \$2.00 \$2.00 \$2.00 \$2.00 \$2.00 \$2.00 \$2.00 \$2.00 \$2.00 \$2.00 | NA \$65.48 \$85.48 NA \$251.00 \$311.73 \$311.73 \$65.48 \$65.48 \$2.35 | NA S1.90 \$1.90 \$1.90 \$1.90 \$1.90 \$1.90 \$1.90 \$1.90 \$1.90 \$1.90 \$1.90 \$1.90 \$1.90 \$1.90 \$1.90 \$1.90 |
| NRC - Disconnect Charge - Add'I NRC - incremental Charge - Manual Service Order - 1st NRC - Incremental Charge - Manual Service Order - Add'I NRC - Incremental Charge - Manual Service Order - Disconnect - 1st NRC - Incremental Charge - Manual Service Order - Disconnect - Add'I 4.Wire 1SDN DS1 Port including all available features, per month NRC - 1st NRC - Incremental Charge - Manual Service Order - 1st NRC - Incremental Charge - Manual Service Order - 1st NRC - Incremental Charge - Manual Service Order - 1st NRC - Incremental Charge - Manual Service Order - 1st NRC - Incremental Charge - Manual Service Order - 1st NRC - Incremental Charge - Manual Service Order - Add'I 2.Wire Analog Line Port (PBX), per month 2 WIRE VOICE UNBUNDLED COMBINATION 2-WAY PBX TRUNK - Residence LINE SIDE UNBUNDLED COMBINATION 2-WAY PBX TRUNK - BUSINESS LINE SIDE UNBUNDLED COMBINATION 2-WAY PBX TRUNK - BUSINESS LINE SIDE UNBUNDLED OUTWARD PBX TRUNK - BUSINESS LINE SIDE UNBUNDLED INCOMING PBX TRUNK - BUSINESS TN 2-WAY CALLING PLAN PBX TRUNK - BUSINESS TN 2-WAY CALLING PLAN PBX TRUNK - BUSINESS TN OUTWARD CALLING PLAN PBX TRUNK - BUSINESS 2-WIRE VOICE UNBUNDLED 2-WAY COMBINATION PBX LABAMA 2-WIRE VOICE UNBUNDLED 2-WAY COMBINATION PBX LABAMA 2-WIRE VOICE UNBUNDLED 2-WAY COMBINATION PBX TRUNS ALABAMA 2-WIRE VOICE UNBUNDLED 2-WAY COMBINATION PBX TRUNS ALABAMA 2-WIRE VOICE UNBUNDLED 2-WAY COMBINATION PBX TRUNS ALABAMA | UEPEX SOMAN SOMAN SOMAN UEPEX UEPEX UEPEX SOMAN SOMAN UEPRD UEPPC UEPPC UEPPC UEPP1 UEPT2 UEPT2 UEPT2 UEPL2 UEPL2 UEPL2 | \$51.19 \$54.75 \$54.75 \$11.53 NA NA NA NA NA S2.07 \$2.07 | NA S2.00 \$2.00 \$2.00 \$2.00 \$2.00 \$2.00 \$2.00 \$2.00 \$2.00 \$2.00 \$2.00 \$2.00 \$2.00 \$2.00 \$2.00 \$2.00 \$2.00 | NA \$37.88 NA NA NA NA NA NA NA NA S1.85 \$1.85 | NA NA NA NA \$275.48 \$181.27 \$116.42 NA NA \$2.61\$ | \$27.11 \$33.18 \$33.18 \$7.73 NA NA NA NA NA NA NA S2.20 \$2.20 | \$53.32 \$51.03 \$51.03 \$8.51 NA NA NA NA NA NA S2.11 \$2.11 | NA NA NA NA NA NA NA NA S2.00 \$2.00 | NA \$65.48 \$65.48 NA \$251.00 \$311.73 \$65.48 \$65.48 \$2.35 | NA S1.90 \$1.90 \$1.90 \$1.90 \$1.90 \$1.90 \$1.90 \$1.90 \$1.90 \$1.90 \$1.90 \$1.90 \$1.90 \$1.90 \$1.90 \$1.90 \$1.90 |
| NRC - Disconnect Charge - Add'I NRC - incremental Charge - Manual Service Order - 1st NRC - Incremental Charge - Manual Service Order - Add'I NRC - Incremental Charge - Manual Service Order - Disconnect - 1st NRC - Incremental Charge - Manual Service Order - Disconnect - Add'I 4.Wire ISDN DS1 Port Including all available features, per month NRC - 1st NRC - Incremental Charge - Manual Service Order - 1st NRC - 1st NRC - Incremental Charge - Manual Service Order - 1st NRC - Incremental Charge - Manual Service Order - 1st NRC - Incremental Charge - Manual Service Order - 1st NRC - Incremental Charge - Manual Service Order - Add'I 2.Wire Analog Line Port (PBX), per month 2 WIRE VOICE UNBUNDLED COMBINATION 2-WAY PBX TRUNK - Residence LINE SIDE UNBUNDLED COMBINATION 2-WAY PBX TRUNK - BUSINESS LINE SIDE UNBUNDLED COMBINATION 2-WAY PBX TRUNK - BUSINESS LINE SIDE UNBUNDLED COMBINATION PBX TRUNK - BUSINESS LINE SIDE UNBUNDLED COMBINATION PBX TRUNK - BUSINESS TN 2-WAY CALLING PLAN PBX TRUNK - BUSINESS TN 2-WAY CALLING PLAN PBX TRUNK - BUSINESS TN 0-WARD CALLING PLAN PBX TRUNK - BUSINESS 2-WIRE VOICE UNBUNDLED 2-WAY COMBINATION PBX ALABAMA 2-WIRE VOICE UNBUNDLED 2-WAY COMBINATION PBX ALABAMA 2-WIRE VOICE UNBUNDLED 2-WAY COMBINATION PBX TENNESSEE 2-WIRE VOICE UNBUNDLED 2-WAY COMBINATION PBX TENNESSEE 2-WIRE VOICE UNBUNDLED 1-WAY OUTGOING PBX TENNESSEE 2-WIRE VOICE UNBUNDLED 1-WAY COMBINATION PBX TENNESSEE 2-WIRE VOICE UNBUNDLED 1-WAY COMBINATION PBX TENNESSEE 2-WIRE VOICE UNBUNDLED 1-WAY OUTGOING PBX TENNESSEE | UEPEX SOMAN SOMAN SOMAN UEPEX UEPEX UEPEX UEPEX SOMAN SOMAN UEPPD UEPPC UEPPO UEPPO UEPP1 UEPT0 UEPT2 UEPT0 UEPT2 UEPT2 UEPT2 UEPT2 UEPT2 | \$51.19 \$54.75 \$54.75 \$11.53 \$11.53 NA NA NA NA NA S2.07 \$2.07 | NA S2.00 \$2.00 \$2.00 \$2.00 \$2.00 \$2.00 \$2.00 \$2.00 \$2.00 \$2.00 \$2.00 \$2.00 \$2.00 NA NA NA | NA \$37.88 \$37.88 NA NA NA NA NA NA NA S1.85 \$1.85 | NA NA NA NA \$275.48 \$181.27 \$116.42 NA NA \$2.61 | \$27.11 \$33.18 \$33.18 \$7.73 NA NA NA NA NA \$2.20 | \$53.32 \$51.03 \$51.03 \$8.51 NA NA NA NA NA S2.11 \$2.11 \$2.11 \$2.11 \$2.11 \$2.11 \$2.11 \$2.11 \$2.11 \$2.11 \$2.11 \$2.11 \$2.11 NA NA NA | NA NA NA NA NA NA NA NA NA S2.00 \$2. | NA \$65.48 \$65.48 NA \$251.00 \$311.73 \$311.73 \$65.48 \$65.48 \$65.48 \$2.35 | NA S1.90 \$1.90 \$1.90 \$1.90 \$1.90 \$1.90 \$1.90 \$1.90 \$1.90 \$1.90 \$1.90 \$1.90 \$1.90 \$1.90 \$1.90 \$1.90 \$1.90 |
| NRC - Disconnect Charge - Add'I NRC - incremental Charge - Manual Service Order - 1st NRC - Incremental Charge - Manual Service Order - Add'I NRC - Incremental Charge - Manual Service Order - Disconnect - 1st NRC - Incremental Charge - Manual Service Order - Disconnect - Add'I 4.Wire ISDN DS1 Port Including all available features, per month NRC - 1st NRC - Incremental Charge - Manual Service Order - 1st NRC - 1st NRC - Incremental Charge - Manual Service Order - 1st NRC - Incremental Charge - Manual Service Order - 1st NRC - Incremental Charge - Manual Service Order - 1st NRC - Incremental Charge - Manual Service Order - 4dd'I 2.Wire Analog Line Port (PBX), per month 2 WIRE VOICE UNBUNDLED COMBINATION 2-WAY PBX TRUNK - Residence LINE SIDE UNBUNDLED COMBINATION 2-WAY PBX TRUNK - Residence LINE SIDE UNBUNDLED OUTWARD PBX TRUNK - BUSINESS LINE SIDE UNBUNDLED OUTWARD PBX TRUNK - BUSINESS LINE SIDE UNBUNDLED OUTWARD PBX TRUNK - BUSINESS LINE SIDE UNBUNDLED OTWARD PBX TRUNK - BUSINESS TN 2-WAY CALLING PLAN PBX TRUNK - BUSINESS TN 2-WAY CALLING PLAN PBX TRUNK - BUSINESS TN 0UTWARD CALLING PLAN PBX TRUNK - BUSINESS 2-WIRE VOICE UNBUNDLED 2-WAY COMBINATION PBX ALABAMA 2-WIRE VOICE UNBUNDLED PSX LD TERMINAL PORTS 2-WIRE VOICE UNBUNDLED 2-WAY COMBINATION PBX LOUISIANA 2-WIRE VOICE UNBUNDLED 2-WAY COMBINATION PBX TENNESSEE 2-WIRE VOICE UNBUNDLED 2-WAY COMBINATION PBX USAGE PORT | UEPEX SOMAN SOMAN SOMAN SOMAN UEPEX UEPEX UEPEX UEPEX SOMAN SOMAN UEPPC UEPPC UEPPC UEPPC UEPPC UEPP1 UEP10 UEP12 UEPT2 UEPA2 UEPL2 UEPA2 UEPL2 UEPT0 UEPT0 UEPT0 UEPT0 UEPT0 | \$51.19 \$54.75 \$54.75 \$11.53 \$11.53 NA NA NA NA NA S2.07 \$2.07 | NA S2.00 \$2.00 \$2.00 \$2.00 \$2.00 \$2.00 NA NA NA \$2.00 NA NA \$2.00 NA NA \$2.00 | NA \$37.88 \$37.88 NA NA NA NA NA NA NA S1.85 \$1.85 | NA NA NA NA \$275.48 \$181.27 \$116.42 NA NA \$2.61 | \$27.11 \$33.18 \$33.18 \$7.73 \$7.73 NA NA NA NA \$2.20 | \$53.32 \$51.03 \$51.03 \$8.51 NA NA NA NA NA S2.11 \$2.11 | NA S2.00 \$2.00 \$2.00 \$2.00 \$2.00 \$2.00 \$2.00 \$2.00 NA NA NA NA NA | NA \$65.48 \$85.48 NA \$251.00 \$311.73 \$65.48 \$65.48 \$65.48 \$65.48 \$65.48 \$65.48 \$2.35 | NA S1.90 \$1.90 \$1.90 \$1.90 \$1.90 \$1.90 \$1.90 \$1.90 \$1.90 \$1.90 \$1.90 \$1.90 \$1.90 \$1.90 \$1.90 |
| NRC - Disconnect Charge - Add'I NRC - incremental Charge - Manual Service Order - 1st NRC - Incremental Charge - Manual Service Order - Add'I NRC - Incremental Charge - Manual Service Order - Disconnect - 1st NRC - Incremental Charge - Manual Service Order - Disconnect - Add'I 4.Wire ISDN DS1 Port Including all available features, per month NRC - 1st NRC - Incremental Charge - Manual Service Order - 1st NRC - 1st NRC - Incremental Charge - Manual Service Order - 1st NRC - Incremental Charge - Manual Service Order - 1st NRC - Incremental Charge - Manual Service Order - 1st NRC - Incremental Charge - Manual Service Order - Add'I 2.Wire Analog Line Port (PBX), per month 2 WIRE VOICE UNBUNDLED COMBINATION 2-WAY PBX TRUNK - Residence LINE SIDE UNBUNDLED COMBINATION 2-WAY PBX TRUNK - BUSINESS LINE SIDE UNBUNDLED COMBINATION 2-WAY PBX TRUNK - BUSINESS LINE SIDE UNBUNDLED COMBINATION PBX TRUNK - BUSINESS LINE SIDE UNBUNDLED COMBINATION PBX TRUNK - BUSINESS TN 2-WAY CALLING PLAN PBX TRUNK - BUSINESS TN 2-WAY CALLING PLAN PBX TRUNK - BUSINESS TN 0-WARD CALLING PLAN PBX TRUNK - BUSINESS 2-WIRE VOICE UNBUNDLED 2-WAY COMBINATION PBX ALABAMA 2-WIRE VOICE UNBUNDLED 2-WAY COMBINATION PBX ALABAMA 2-WIRE VOICE UNBUNDLED 2-WAY COMBINATION PBX TENNESSEE 2-WIRE VOICE UNBUNDLED 2-WAY COMBINATION PBX TENNESSEE 2-WIRE VOICE UNBUNDLED 1-WAY OUTGOING PBX TENNESSEE 2-WIRE VOICE UNBUNDLED 1-WAY COMBINATION PBX TENNESSEE 2-WIRE VOICE UNBUNDLED 1-WAY COMBINATION PBX TENNESSEE 2-WIRE VOICE UNBUNDLED 1-WAY OUTGOING PBX TENNESSEE | UEPEX SOMAN SOMAN SOMAN UEPEX UEPEX UEPEX UEPEX SOMAN SOMAN UEPPD UEPPC UEPPO UEPPO UEPP1 UEPT0 UEPT2 UEPT0 UEPT2 UEPT2 UEPT2 UEPT2 UEPT2 | \$51.19 \$54.75 \$54.75 \$11.53 \$11.53 NA NA NA NA NA S2.07 \$2.07 | NA S2.00 \$2.00 \$2.00 \$2.00 \$2.00 \$2.00 \$2.00 \$2.00 \$2.00 \$2.00 \$2.00 \$2.00 \$2.00 NA NA NA | NA \$37.88 \$37.88 NA NA NA NA NA NA NA S1.85 \$1.85 | NA NA NA NA \$275.48 \$181.27 \$116.42 NA NA \$2.61 | \$27.11 \$33.18 \$33.18 \$7.73 NA NA NA NA NA \$2.20 | \$53.32 \$51.03 \$51.03 \$8.51 NA NA NA NA NA S2.11 \$2.11 | NA NA NA NA NA NA NA NA NA S2.00 \$2. | NA \$65.48 \$65.48 NA \$251.00 \$311.73 \$311.73 \$65.48 \$65.48 \$65.48 \$2.35 | NA S1.90 \$1.90 \$1.90 \$1.90 \$1.90 \$1.90 \$1.90 \$1.90 \$1.90 \$1.90 \$1.90 \$1.90 \$1.90 \$1.90 |



_. .

.

| 2-WIRE VOICE UNBUNDLED PBX LD TERMINAL SWITCHBOARD PORT | UEPXD | \$2.07 | \$2.00 | \$1.85 | \$2.61 | \$2.20 | \$2.11 | \$2.00 | \$2.35 | \$1.90 |
|---|-------|---------|---------|---------------|---------------------------------------|--------------------|---------------|----------|---------------|----------|
| 2-WIRE VOICE UNBUNDLED PBX LD TERMINAL SWITCHBOARD IDD | UEPXE | \$2.07 | \$2.00 | \$1.85 | \$2.61 | \$2.20 | \$2.11 | \$2.00 | \$2.35 | \$1.90 |
| 2-WIRE VOICE UNBUNDLED 2-WAY PBX KENTUCKY ROOM AREA | | | | | · · · · · · · · · · · · · · · · · · · | | | | | |
| CALLING PORT WITHOUT LUD | UEPXF | NA | NA | NA | \$2.61 | NA | NA | NA | NA | NA |
| 2-WIRE VOICE UNBUNDLED PBX KENTUCKY LUD AREA CALLING PORT | UEPXG | NA | NA | NA | \$2.61 | NA | NA | NA | NA | NA |
| 2-WIRE VOICE UNBUNDLED PBX KENTUCKY PREMIUM CALLING PORT | UEPXH | NA | NA | NA | \$2.61 | NA | NA | NA | NA | NA |
| 2-WIRE VOICE UNBUNDLED 2-WAY KENTUCKY AREA CALLING PORT WITHOUT LUD | UEPXJ | NA | NA | NA | \$2.61 | NA | NA | NA | NA | NA |
| 2-WIRE VOICE UNBUNDLED 2-WAY PBX LOUISIANA LOCAL OPTIONAL CALLING PORT | UEPXK | NA | NA | NA | NA | \$2.20 | NA | NA | NA | NA |
| 2-WIRE VOICE UNBUNDLED 2-WAY PBX HOTEL/HOSPITAL ECONOMY | | | | <u></u> | | <u> </u> | | 110 | | |
| ADMINISTRATIVE CALLING PORT 2-WIRE VOICE UNBUNDLED 2-WAY PBX HOTEL/HOSPITAL ECONOMY | UEPXL | \$2.07 | \$2.00 | \$1.85 | \$2.61 | \$2.20 | \$2.11 | \$2.00 | \$2.35 | \$1.90 |
| ROOM CALLING PORT | URPXM | \$2.07 | \$2.00 | \$1.85 | \$2.61 | \$2.20 | \$2.11 | \$2.00 | \$2.35 | \$1.90 |
| 2-WIRE VOICE UNBUNDLED 1-WAY OUTGOING PBX HOTEL/HOSPITAL ECONOMY ADMINIATRATIVE CALLING PORTTENNESSEE CALLING PORT | UEPXN | NA | NA | NA | NA | NA | NA | NA | NA | \$1.90 |
| 2-WIRE VOICE UNBUNDLED 1-WAY OUTGOING PBX HOTEL/HOSPITAL DIACOUNT ROOM CALLING PORT | UEPXO | \$2.07 | \$2,00 | \$1.85 | \$2.61 | \$2.20 | \$2,11 | \$2.00 | \$2.35 | \$1.90 |
| 2-WIRE VOICE UNBUNDLED 1-WAY OUTGOING PBX LOUISIANA LOCAL DISCOUNT CALLING PORT | UEPXP | NA | NA | NA | NA | \$2.20 | NA | NA | NA | NA |
| 2-WIRE VOICE UNBUNDLED 2-WAY PBX MISSISSIPPI LOCAL ECONOMY CALLING PORT | UEPXQ | NA | NA | NA | NA | 92.20 NA | \$2.11 | NA | NA | NA |
| 2-WIRE VOICE UNBUNDLED 2-WAY PBX MISSISSIPPI LOCAL OPTIONAL CALLING PORT | UEPXR | NA | NA | NA | NA | NA | \$2.11 | NA | NA | NA |
| 2-WIRE VOICE UNBUNDLED 1-WAY OUTGOING PBXMEASURED PORT | UEPXS | \$2.07 | \$2.00 | \$1.85 | \$2.61 | \$2.20 | \$2.11 | \$2.00 | \$2.35 | \$1,90 |
| 2-WIRE VOICE UNBUNDLED 2-WAY PBX SOUTH CAROLINA AREA PLUS CALLING PORT | UEPXT | NA | NA | NA | NA | NA | NA | NA | \$2.35 | NA |
| 2-WIRE VOICE UNBUNDLED PBX COLLIERVILLE & MEMPHIS CALLING PORT | UEPXU | NA | NA | NA | NA | NA | NA | NA | NA | \$1.90 |
| 2-WIRE VOICE UNBUNDLED 2-WAY PBX TENNESSEE REGIONSERV | | | | <u> </u> | | | | | | 91.00 |
| CALLING PORT | UEPXV | NA | NA | NA | NA | NA | NA | NA | NA | \$1.90 |
| UNBUNDLED LOOP BILLING USOC (REQUIRES ONE PER PORT) | UEPLX | | | <u> </u> | | | | <u> </u> | | |
| | | | | | | | | | | |
| LOCAL NUMBER PORTABILITY (REQUIRES ONE PER PORT) | LNPCP | | | | | | | | | |
| NRC - 1st | UEPPC | \$21.93 | \$38.00 | \$17.16 | \$36.47 | \$16.43 | \$22.98 | \$24.04 | \$24.36 | NA |
| 2 WIRE VOICE UNBUNDLED COMBINATION 2-WAY PBX TRUNK - Residence | UEPRD | \$21.93 | \$38.00 | \$17.16 | \$36.47 | \$16.43 | \$22.98 | \$24.04 | \$24.36 | NA |
| LINE SIDE UNBUNDLED COMBINATION 2-WAY PSX TRUNK - BUSINESS | UEPPC | \$21.93 | \$38.00 | \$17.16 | \$36.47 | \$16.43 | \$22.98 | \$24.04 | \$24,36 | NA |
| LINE SIDE UNBUNDLED OUTWARD PBX TRUNK - BUSINESS | UEPPO | \$21.93 | \$38.00 | \$17.16 | \$36.47 | \$16.43 | \$22.98 | \$24.04 | \$24.36 | NA |
| LINE SIDE UNBUNDLED INCOMING PBX TRUNK - BUSINESS | UÉPP1 | \$21.93 | \$38.00 | \$17.16 | \$36.47 | \$16.43 | \$22.98 | \$24.04 | \$24.36 | NA |
| LONG DISTANCE TERMINAL PBX TRUNK-BUSINESS | UEPLD | \$21,93 | \$38.00 | \$17.16 | \$36.47 | \$16.43 | \$22.98 | \$24.04 | \$24.36 | NA |
| TN 2-WAY CALLING PLAN PBX TRUNK - BUSINESS | UEPT2 | \$21.93 | \$38.00 | \$17.16 | \$36.47 | \$16.43 | \$22.98 | \$24.04 | \$24.36 | NA |
| TN OUTWARD CALLING PLAN PBX TRUNK - BUSINESS | UEPTO | \$21.93 | \$38.00 | \$17.16 | \$36.47 | \$16.43 | \$22.98 | \$24.04 | \$24.36 | NA |
| 2-WIRE VOICE UNBUNDLED 2-WAY COMBINATION PBX ALABAMA CALLING PORT | UEPA2 | \$21.93 | NA | NA | NA | NA | NA | NA | NA | NA |
| 2-WIRE VOICE UNBUNDLED 2-WAY COMBINATION PBX LOUISIANA ICALLING PORT | UEPL2 | NA | NA | NA | NA | \$16.43 | NA | NA | NA | NA |
| 2-WIRE VOICE UNBUNDLED PBX LD TERMINAL PORTS 2-WIRE VOICE UNBUNDLED 2-WAY COMBINATION PBX TENNESSEE | UEPLD | \$21.93 | \$38.00 | \$17.16 NA | \$36.47 NA | \$16.43 \$16.43 | \$22.98 NA | \$24.04 | \$24.36 NA | NA NA |
| 2-WIRE VOICE UNBUNDLED 1-WAY OUTGOING PBX TENNESSEE | UEF12 | INA | NA | | | N/A | - NA | INA | | |
| | | | | 1 | | | | 1 | 1 | 1 |

| | | | | | | | | | | | | | | | | | | | | | | | | | | | | |
|---|-------|---|-----|---|-------|-----|------|----|---|-----|------|----------|---|---|---|-----|-------|---|-----|-------|---|---|---|----|---|---|-----|---|
| | | | ΤТ | | | - T | - T- | - | 1 | Г | | 1 | | | | - I | 1 | | - I | T | | | | | 1 | | | |
| | | | ++ | _ | - | -+- | | -+ | + | | | <u> </u> | + | + | + | | + | + | - | + | ÷ | + | + | -+ | | 1 | +-+ | - |
| | 1 | 1 | 1 | | | - I | | | 1 | 1 1 | | | | | 1 | | | | | | | | | | 1 | | | |
| 1 | 1 | | 1 1 | | | - 1 | - I | | | 4 1 | ļ | | | | 1 | | | | | | | | | | 1 | | | |
| | | | | | | | | | | | | | | | | | | | | | | | | | | | | |

·

___ `

Attachment 2 Exhibit C Rates - Page 18

| 12 WIDE VOICE LINDUNDIED DRY TOLL TERMINAL HOTEL DODTS | | | | | | | | | | |
|---|-------|-----------|-----------|---------|---------|---|---------------------------------------|----------|-----------|----------|
| 2-WIRE VOICE UNBUNDLED PBX TOLL TERMINAL HOTEL PORTS | UEPXB | \$21.93 | \$38.00 | \$17.16 | \$36.47 | \$16.43 | \$22.98 | \$24.04 | \$24.36 | N |
| 2-WIRE VOICE UNBUNDLED PBX LD DDD TERMINALS PORT | UEPXC | \$21.93 | \$38.00 | \$17.16 | \$36.47 | \$16.43 | \$22.98 | \$24.04 | \$24.36 | N |
| 2-WIRE VOICE UNBUNDLED PBX LD TERMINAL SWITCHBOARD PORT | UEPXD | \$21.93 | \$38.00 | \$17.16 | \$36,47 | \$16.43 | \$22.98 | \$24.04 | \$24.36 | N |
| 2-WIRE VOICE UNBUNDLED PBX LD TERMINAL SWITCHBOARD IDD | | ψε | 000.00 | | 400.11 | • 10.40 | +22.00 | | • <u></u> | |
| CAPABLE PORT | UEPXE | \$21.93 | \$38.00 | \$17.16 | \$36.47 | \$16.43 | \$22,98 | \$24.04 | \$24.36 | N. |
| 2-WIRE VOICE UNBUNDLED 2-WAY PBX KENTUCKY ROOM AREA | | 42 1.00 | | | | • | | | | <u>_</u> |
| CALLING PORT WITHOUT LUD | UEPXF | NA | NA | NA | \$36.47 | NA | NA | NA | NA | N |
| | | | | | | | | | | |
| 2-WIRE VOICE UNBUNDLED PBX KENTUCKY LUD AREA CALLING PORT | UEPXG | NA | NA | NA | \$36.47 | NA | NA | NA | NA | N |
| 2-WIRE VOICE UNBUNDLED PBX KENTUCKY PREMIUM CALLING PORT | UEPXH | NA | NA | NA | \$36.47 | NA | NA | NA | NA | N |
| 2-WIRE VOICE UNBUNDLED 2-WAY KENTUCKY AREA CALLING PORT | | | | 1 | | | · · · · · · · · · · · · · · · · · · · | | | |
| WITHOUT LUD | UEPXJ | NA | NA | NA | \$36.47 | NA | NA | NA | NA | N/ |
| 2-WIRE VOICE UNBUNDLED 2-WAY PBX LOUISIANA LOCAL OPTIONAL | | | | | | | | 1 | | |
| CALLING PORT | UEPXK | NA | NA | NA | NA | \$16.43 | NA | NA | NA | N/ |
| 2-WIRE VOICE UNBUNDLED 2-WAY PBX HOTEL/HOSPITAL ECONOMY | | | | | | | | | | |
| ADMINISTRATIVE CALLING PORT | UEPXL | \$21.93 | \$38.00 | \$17.16 | \$36.47 | \$16.43 | \$22.98 | \$24.04 | \$24.36 | N/ |
| 2-WIRE VOICE UNBUNDLED 2-WAY PBX HOTEL/HOSPITAL ECONOMY | | 1 | | | | | | 1 | | |
| ROOM CALLING PORT | URPXM | \$21.93 | \$38.00 | \$17.16 | \$36.47 | \$16.43 | \$22.98 | \$24.04 | \$24.36 | N/ |
| 2-WIRE VOICE UNBUNDLED 1-WAY OUTGOING PBX HOTEL/HOSPITAL | | í | ſ | í | Ì | l | 1 | | 1 1 | 1 |
| ECONOMY ADMINIATRATIVE CALLING PORTTENNESSEE CALLING PORT | UEPXN | NA | NA | NA | NA | NA | NA | NA | NA | N |
| 2-WIRE VOICE UNBUNDLED 1-WAY OUTGOING PBX HOTEL/HOSPITAL | UEPAN | | <u>NA</u> | INA | - INA | NA | NA | | <u> </u> | - 14 |
| DIACOUNT ROOM CALLING PORT | UEPXO | \$21.93 | \$38.00 | \$17.16 | \$36.47 | \$16.43 | \$22.98 | \$24.04 | \$24.36 | N/ |
| 2-WIRE VOICE UNBUNDLED 1-WAY OUTGOING PBX LOUISIANA LOCAL | | | | | | | | | | |
| DISCOUNT CALLING PORT | UEPXP | NA | NA | NA | NA | \$16.43 | NA | NA | NA | N/ |
| 2-WIRE VOICE UNBUNDLED 2-WAY PBX MISSISSIPPI LOCAL ECONOMY | | | | | | | | | | |
| CALLING PORT | UEPXQ | NA | NA | NA | NA | NA | \$22.98 | NA | NA | N/ |
| 2-WIRE VOICE UNBUNDLED 2-WAY PBX MISSISSIPPI LOCAL OPTIONAL | | | | | | | _ | | | |
| CALLING PORT | UEPXR | <u>NA</u> | NA | NA NA | NA . | NA | \$22.98 | NA | NA | N/ |
| | | | | | | | £ 00.00 | | | N |
| 2-WIRE VOICE UNBUNDLED 1-WAY OUTGOING PBXMEASURED PORT 2-WIRE VOICE UNBUNDLED 2-WAY PBX SOUTH CAROLINA AREA PLUS | UEPXS | \$21.93 | \$38.00 | \$17.16 | \$36.47 | \$16.43 | \$22.98 | \$24.04 | \$24.36 | N/ |
| CALLING PORT | UEPXT | NA | NA | NA | NA | NA | NA | NA | \$24.36 | N |
| 2-WIRE VOICE UNBUNDLED PBX COLLIERVILLE & MEMPHIS CALLING | UEPAI | <u>NA</u> | | NA | | | | | 324.30 | |
| PORT | UEPXU | NA | NA | NA | NA | NA | NA | NA | NA | N/ |
| 2-WIRE VOICE UNBUNDLED 2-WAY PBX TENNESSEE REGIONSERV | | | - III | | | | | <u> </u> | | |
| CALLING PORT | UEPXV | NA | NA | NA | NA | NA | NA | NA | NA | N/ |
| | | | | | | | | 1. | | |
| NRC - Add'l | | | | | | | | | | |
| 2 WIRE VOICE UNBUNDLED COMBINATION 2-WAY PBX TRUNK - Residence | UEPRD | \$21.93 | \$15.00 | \$17.16 | \$36.47 | \$16.43 | \$22.98 | \$9.05 | \$24.36 | N/ |
| LINE SIDE UNBUNDLED COMBINATION 2-WAY PBX TRUNK - BUSINESS | UEPPC | \$21.93 | \$15.00 | \$17.16 | \$36.47 | \$16.43 | \$22.98 | \$9.05 | \$24.36 | N/ |
| LINE SIDE UNBUNDLED OUTWARD PBX TRUNK - BUSINESS | UEPPO | \$21.93 | \$15.00 | \$17.16 | \$36.47 | \$16.43 | \$22.98 | \$9.05 | \$24,36 | N. |
| LINE SIDE UNBUNDLED INCOMING PBX TRUNK - BUSINESS | UEPP1 | \$21.93 | \$15.00 | \$17.16 | \$36.47 | \$16.43 | \$22.98 | \$9.05 | \$24.36 | N/ |
| LONG DISTANCE TERMINAL PBX TRUNK-BUSINESS | UEPLD | \$21.93 | \$15.00 | \$17.16 | \$36.47 | \$16.43 | \$22.98 | \$9.05 | \$24.36 | N/ |
| TN 2-WAY CALLING PLAN PBX TRUNK - BUSINESS | UEPT2 | \$21.93 | \$15.00 | \$17.16 | \$36.47 | \$16.43 | \$22.98 | \$9.05 | \$24.36 | N/ |
| TN OUTWARD CALLING PLAN PBX TRUNK - BUSINESS | UEPTO | \$21.93 | \$15.00 | \$17.16 | \$36,47 | \$16.43 | \$22.98 | \$9.05 | \$24.36 | N/ |
| 2-WIRE VOICE UNBUNDLED 2-WAY COMBINATION PBX ALABAMA | | | | | | | | | | |
| CALLING PORT | UEPA2 | \$21.93 | NA | NA | NA | NA | NA | NA | NA | N/ |
| 2-WIRE VOICE UNBUNDLED 2-WAY COMBINATION PBX LOUISIANA | | | | | 1 | | | | | 1 |
| CALLING PORT | UEPL2 | NA | NA | NA | NA | \$16.43 | NA | NA | NA | N/ |
| | | | | | | | | | | |
| 2-WIRE VOICE UNBUNDLED PBX LD TERMINAL PORTS 2-WIRE VOICE UNBUNDLED 2-WAY COMBINATION PBX TENNESSEE | UEPLD | \$21.93 | \$15.00 | \$17.16 | \$36.47 | \$16.43 | \$22.98 | \$9.05 | \$24.36 | N/ |

| | | | _ | | | | | | | | | | | | _ | | | | | | | _ |
|-----|--|---|-------|---|------|---|---|----|-----|------|---|---|------|------|---|---|---|---|------|------|------|---|
| - I | | _ | | | -1 | 1 | | -1 | - 1 | | | | | | | | T | - | | | | |
| - 1 | | | | _ | | - | - | -1 | -1 | | | + | | | - | ÷ | | | | | | |
| | | | | | 1 | | | | | | | | | 1 | | | 1 | | | | | |
| | | | | | | | | | | | , | | | | | | | | | | 1 | |

___ ·

| 2-WIRE VOICE UNBUNDLED 1-WAY OUTGOING PBX TENNESSEE CALLING PORT | UEPTO | NA | NA | NA | NA | NA | NA | NA | NA | |
|--|--------|---------|---------|---------|---------|---------|-----------|----------|---------|--------------|
| 2-WIRE VOICE UNBUNDLED 2-WAY COMBINATION PBX USAGE PORT | UEPXA | \$21.93 | \$15.00 | \$17.16 | \$36,47 | \$16.43 | \$22.98 | \$9.05 | \$24.36 | |
| 2-WIRE VOICE UNBUNDLED PBX TOLL TERMINAL HOTEL PORTS | UEPXB | \$21.93 | \$15.00 | \$17.16 | \$36.47 | \$16.43 | \$22.98 | \$9.05 | \$24.36 | 1 |
| 2-WIRE VOICE UNBUNDLED PBX LD DDD TERMINALS PORT | UEPXC | \$21.93 | \$15.00 | \$17.16 | \$36.47 | \$16.43 | \$22.98 | \$9.05 | \$24.36 | + |
| -WIRE VOICE UNBUNDLED PBX LD TERMINAL SWITCHBOARD PORT | UEPXD | \$21.93 | \$15.00 | \$17.16 | \$36.47 | \$16.43 | \$22.98 | \$9.05 | \$24.36 | |
| 2-WIRE VOICE UNBUNDLED PBX LD TERMINAL SWITCHBOARD IDD | UEPXE | \$21.93 | \$15.00 | \$17,16 | \$36.47 | \$16.43 | \$22.98 | \$9.05 | \$24.36 | |
| 2-WIRE VOICE UNBUNDLED 2-WAY PBX KENTUCKY ROOM AREA | 001742 | | | | 000.11 | | 422.00 | | | |
| CALLING PORT WITHOUT LUD | UEPXF | NA | NA | NA . | \$36.47 | NA | NA | NA | NA | + |
| 2-WIRE VOICE UNBUNDLED PBX KENTUCKY LUD AREA CALLING PORT | UEPXG | NA | NA | NA | \$37.47 | NA | NA | NA | NA | |
| 2-WIRE VOICE UNBUNDLED PBX KENTUCKY PREMIUM CALLING PORT | UEPXH | NA | NA | NA | \$38.47 | NA | NA | NA | NA | |
| 2-WIRE VOICE UNBUNDLED 2-WAY KENTUCKY AREA CALLING PORT | | 1 | | | | | | | | 1 |
| WITHOUT LUD 2-WIRE VOICE UNBUNDLED 2-WAY PBX LOUISIANA LOCAL OPTIONAL | UEPXJ | NA | NA | NA | \$39,47 | NA | <u>NA</u> | NA | NA | <u> </u> |
| CALLING PORT | UEPXK | NA | NA | NA | NA | \$16.43 | NA | NA | NA | |
| 2-WIRE VOICE UNBUNDLED 2-WAY PBX HOTEL/HOSPITAL ECONOMY ADMINISTRATIVE CALLING PORT | UEPXL | \$21.93 | \$15.00 | \$17.16 | \$36.47 | \$16.43 | \$22.98 | \$9.05 | \$24.36 | |
| 2-WIRE VOICE UNBUNDLED 2-WAY PBX HOTEL/HOSPITAL ECONOMY ROOM CALLING PORT | URPXM | \$21.93 | \$15.00 | \$17,16 | \$36.47 | \$16.43 | \$22.98 | \$9.05 | \$24.36 | |
| | | | | | | | | | | t |
| 2-WIRE VOICE UNBUNDLED 1-WAY OUTGOING PBX HOTEL/HOSPITAL | UEPXN | NA | NA | NA | NA | NA | NA | NA | NA | |
| 2-WIRE VOICE UNBUNDLED 1-WAY OUTGOING PBX HOTEL/HOSPITAL DIACOUNT ROOM CALLING PORT | VEPXO | \$21.93 | \$15.00 | \$17.16 | \$36.47 | \$16.43 | \$22.98 | \$9.05 | \$24.36 | |
| 2-WIRE VOICE UNBUNDLED 1-WAY OUTGOING PBX LOUISIANA LOCAL DISCOUNT CALLING PORT | UEPXP | NA | NA | NA | NA | \$16.43 | NA | NA | NA | \square |
| 2-WIRE VOICE UNBUNDLED 2-WAY PBX MISSISSIPPI LOCAL ECONOMY | | 1 | | | | | | | | \mathbf{T} |
| CALLING PORT 2-WIRE VOICE UNBUNDLED 2-WAY PBX MISSISSIPPI LOCAL OPTIONAL | UEPXQ | NA | NA | NA | NA | NA | \$22.98 | NA | NA | _ |
| CALLING PORT | UEPXR | NA | NA | NA | NA | NA | \$22.98 | NA | NA | |
| | UEPXS | \$21.93 | \$15.00 | \$17.16 | \$36.47 | \$16.43 | \$22.98 | \$9.05 | \$24.36 | |
| 2-WIRE VOICE UNBUNDLED 2-WAY PBX SOUTH CAROLINA AREA PLUS | | | | | | | | | | |
| CALLING PORT 2-WIRE VOICE UNBUNDLED PBX COLLIERVILLE & MEMPHIS CALLING | UEPXT | NA | NA | NA | NA | NA | NA | NA | \$24.36 | - |
| PORT | UEPXU | NA | NA | NA | NA | NA | NA | NA | NA | |
| 2-WIRE VOICE UNBUNDLED 2-WAY PBX TENNESSEE REGIONSERV | UEPXV | NA | NA | NA | NA | NA | NA | ·. NA | NA | |
| | | | | | | | | 1.00 | | 1 |
| NRC - Disconnect Charge - 1st | | | | | | | | | | |
| 2 WIRE VOICE UNBUNDLED COMBINATION 2-WAY PBX TRUNK - Residence | | \$6.21 | NĂ | NA | NA | \$3.77 | \$6.56 | NA | NA | |
| INE SIDE UNBUNDLED COMBINATION 2-WAY PBX TRUNK - BUSINESS | | \$6.21 | NA | NA | NA | \$3.77 | \$6.56 | NA | NÁ | I |
| INE SIDE UNBUNDLED OUTWARD PBX TRUNK - BUSINESS | | \$6.21 | NA | NA | NA | \$3.77 | \$6.56 | NA | NA | |
| INE SIDE UNBUNDLED INCOMING PBX TRUNK - BUSINESS | | \$6.21 | NA | NA | NA | \$3.77 | \$6.56 | NA | NA | |
| ONG DISTANCE TERMINAL PBX TRUNK-BUSINESS | | \$6.21 | NA | NA | NA | \$3.77 | \$6.56 | NA | NA | |
| N 2-WAY CALLING PLAN PBX TRUNK - BUSINESS | | \$6.21 | NA | NÁ | NA | \$3,77 | \$6.56 | NÄ | NA | |
| N OUTWARD CALLING PLAN PBX TRUNK - BUSINESS | | \$6.21 | NA | NA | NA | \$3.77 | \$6.56 | NA | NA | |
| WIRE VOICE UNBUNDLED 2-WAY COMBINATION PBX ALABAMA | | | | | 1 | | | | | |
| CALLING PORT | | \$6.21 | NA | NA | NA | NA | NA | NA | NA | |
| CALLING PORT | | NA | NA | NA | NA | \$3.77 | NA | NA | NA | |
| -WIRE VOICE UNBUNDLED PBX LD TERMINAL PORTS | | \$6.21 | NA | NA | NA | \$3.77 | \$6.56 | NA | NA | 1 |

-

| _ | | | | | | | | | | | | | | | | | | | | | | | _ | | | | | | | <u> </u> |
|------------|---|---|-------|-------|-----|-----|-----|-----|-----|-----|------|---|-------|---|---|---|--------------|---|-----|------|----------|---|-----|--------------|-------|---|----|---------|---------------|----------|
| . Г | - | | | Г · Т | | | - r | - T | Т | | | | | T | 1 | _ | | | Т | | | | - T | | | | | | ~ [| |
| - | _ | _ | + | h | | -+ | | _ | -+ | | - | | + | | + | | <u> </u> | + | -+- | | <u> </u> | + | -+- | <u> </u> | + | - | -+ | -++ | \rightarrow | |
| - 1 | | | 1 | | | | - 6 | | - 4 | - 1 | | | | | 1 | | | | | | | | - L | | | | | | | |
| | | | 1 | I I | - 1 | - 1 | | | - 4 | - 1 | - I. | 1 | | | 1 | | | | | | | | | | | | | 1 | | |
| | | | | | | | | | | | | | | | | | | | | | | | | | | | | | | |

| | 2-WIRE VOICE UNBUNDLED 2-WAY COMBINATION PBX TENNESSEE | | | 1 | | | 1 |] | 1 | 1 |
|--------------|---|------------------|----------|----------|---------------|------------------|------------------|----------|----------|----------|
| | CALLING PORT | NA | NA | NA | NA | NA | NA | NA | NA | NA NA |
| | CALLING PORT | NA | NA | NA | NA | NA | NA | NA | NA | NA |
| H | 2-WIRE VOICE UNBUNDLED 2-WAY COMBINATION PBX USAGE PORT | \$6.21 | NA | NA | NÁ | \$3.77 | \$6,56 | NA | NĂ | NA |
| | 2-WIRE VOICE UNBUNDLED PBX TOLL TERMINAL HOTEL PORTS | \$6.21 | NA | NA | NA | \$3.77 | \$6.56 | NA | NA | NA |
| | 2-WIRE VOICE UNBUNDLED PBX LD DDD TERMINALS PORT | \$6.21 | NA | NA | NA | \$3.77 | \$6.56 | NA | NA | NA |
| | | | | 1 | | | | İ | | 1 |
| | 2-WIRE VOICE UNBUNDLED PBX LD TERMINAL SWITCHBOARD PORT | \$6.21 | NÁ | NA | NA | \$3.77 | \$6.56 | NA | NA | NA |
| | 2-WIRE VOICE UNBUNDLED PBX LD TERMINAL SWITCHBOARD IDD | | | | T | | | | | |
| | CAPABLE PORT | \$6,21 | NA | NA | NA | \$3.77 | \$6.56 | NA | NA | NA |
| | 2-WIRE VOICE UNBUNDLED 2-WAY PBX KENTUCKY ROOM AREA | | | | | | | | | |
| | CALLING PORT WITHOUT LUD | NA | NA | NA | NA NA | NA | NA | NA | NA | NA |
| | 2-WIRE VOICE UNBUNDLED PBX KENTUCKY LUD AREA CALLING PORT | NA | NA | NA | NA | NA | NA | NA | NA | NA |
| | 2-WIRE VOICE UNBUNDLED PBX RENTOCKT LUD AREA CALLING PORT | | <u> </u> | NA I | | IN/A | | NA. | 100 | |
| | 2-WIRE VOICE UNBUNDLED PBX KENTUCKY PREMIUM CALLING PORT | NA | NA | NA | NA | NA | NA | NA | NA | NA |
| | 2-WIRE VOICE UNBUNDLED 2-WAY KENTUCKY AREA CALLING PORT | , | | | | | | | | |
| | WITHOUT LUD | NA | NA | NA | NA | NA | NA | NA | NA | NA |
| | 2-WIRE VOICE UNBUNDLED 2-WAY PBX LOUISIANA LOCAL OPTIONAL | | Î. | 1 | | | | | | |
| | CALLING PORT | NA | NA | NA | NA | \$3.77 | NA | NA | NA | NA |
| Π | 2-WIRE VOICE UNBUNDLED 2-WAY PBX HOTEL/HOSPITAL ECONOMY | | | | | | | Ì | | 1 |
| | ADMINISTRATIVE CALLING PORT | \$6.21 | NA | NA | NA NA | \$3.77 | \$6.56 | NA | NA | NA |
| | 2-WIRE VOICE UNBUNDLED 2-WAY PBX HOTEL/HOSPITAL ECONOMY | | | | | | | | | 1 |
| | ROOM CALLING PORT | \$6.21 | NA | NA | NA | \$3.77 | \$6.56 | NA | NA | NA |
| | 2-WIRE VOICE UNBUNDLED 1-WAY OUTGOING PBX HOTEL/HOSPITAL | | | | | | | : | | |
| | ECONOMY ADMINIATRATIVE CALLING PORTTENNESSEE CALLING PORT | NA | NA | NA | NA | NA | NA | NA | NA | NA |
| | 2-WIRE VOICE UNBUNDLED 1-WAY OUTGOING PBX HOTEL/HOSPITAL | | | | 110 | | 100 | | | |
| 11 | DIACOUNT ROOM CALLING PORT | \$6.21 | NA | NA | NA | \$3.77 | \$6.56 | NA | NA | NA |
| | 2-WIRE VOICE UNBUNDLED 1-WAY OUTGOING PBX LOUISIANA LOCAL | | | 1 | | | 1 | | 1 | 1 |
| | DISCOUNT CALLING PORT | \$6.21 | NA | NA | NA NA | \$3.77 | \$6.56 | NA | NA | NA |
| | 2-WIRE VOICE UNBUNDLED 2-WAY PBX MISSISSIPPI LOCAL ECONOMY | | | | | | | | | |
| \square | CALLING PORT | NA | NA | NA | NA | NA | \$6.56 | NA | NA | NA |
| | 2-WIRE VOICE UNBUNDLED 2-WAY PBX MISSISSIPPI LOCAL OPTIONAL | |] | | | | | - | | |
| +-+ | CALLING PORT | NA | NA | NA | NA | NA | \$6.56 | NA | NA | NA |
| | | 85 04 | | | | 63 77 | \$6.56 | NA | NA | NA |
| + | 2-WIRE VOICE UNBUNDLED 1-WAY OUTGOING PBXMEASURED PORT 2-WIRE VOICE UNBUNDLED 2-WAY PBX SOUTH CAROLINA AREA PLUS | \$6.21 | NA | NA | NA | \$3.77 | \$0.30 | | NA NA | |
| | CALLING PORT | NA | NA | NA | NA | NA | NA | NA | NA | NA |
| ++ | 2-WIRE VOICE UNBUNDLED PBX COLLIERVILLE & MEMPHIS CALLING | | | | | | | 1 | | |
| | PORT | NA | NA | NA | NA | NA | NA | NA | NA | NA |
| + | 2-WIRE VOICE UNBUNDLED 2-WAY PBX TENNESSEE REGIONSERV | | | | | | 1 | | | |
| | CALLING PORT | NA | NA | NA | NA | NA | NA | NA | NA | NA |
| | | | | | | | | | | |
| | NRC - Disconnect Charge - Add'l | | | | | | | 1 | | |
| | 2 WIRE VOICE UNBUNDLED COMBINATION 2-WAY PBX TRUNK - Residence | \$6.21 | NA | NA | <u>NA</u> | \$3.77 | \$6.56 | NA | NA | NA |
| \downarrow | LINE SIDE UNBUNDLED COMBINATION 2-WAY PBX TRUNK - BUSINESS | \$6.21 | NA | NA | NA | \$3.77 | \$6.56 | NA | NA | NA |
| | LINE SIDE UNBUNDLED OUTWARD PBX TRUNK - BUSINESS | \$6.21 | NA | NA | NA | \$3.77 | \$6.56 | NA | NA | NA NA |
| + | LINE SIDE UNBUNDLED INCOMING PBX TRUNK - BUSINESS | \$6.21 \$6.21 | NA NA | NA NA | NA NA | \$3.77 \$3.77 | \$6.56 \$6.56 | NA NA | NA NA | NA NA |
| + | TN 2-WAY CALLING PLAN PBX TRUNK - BUSINESS | \$6.21 | NA NA | NA | NA NÁ | \$3.77 | \$6.56 | NA NA | NA NA | NA |
| + + | TN OUTWARD CALLING PLAN PBX TRUNK - BUSINESS | \$6.21 | NA NA | NA | NA NA | \$3.77 | \$6.56 | NA | NA | NA |
| + | 2-WIRE VOICE UNBUNDLED 2-WAY COMBINATION PBX ALABAMA | | | + | <u>+''^</u> - | | +0.00 | <u> </u> | | |
| | CALLING PORT | \$6.21 | NA | NA | NA | NA | NA | NA | NA | NA |
| | | | 1 101 | 1 | | ····· | 1 | | | |

| CALLING PORT | 1 | NA | NA | NA | NA | \$3.77 | NA | NA | NA | ł |
|--|---------|----------------|-----|------------------|-----------|-------------|----------|------|---------|----------|
| 2-WIRE VOICE UNBUNDLED PBX LD TERMINAL PORTS | | \$6.21 | NA | NA | NA | \$3.77 | \$6.56 | NA | NA | Т |
| 2-WIRE VOICE UNBUNDLED 2-WAY COMBINATION PBX TENNESSEE | | | | | | | | | | Τ |
| CALLING PORT | 1 | NA | NA | NA | NA | NA | NA | NA | NA | |
| 2-WIRE VOICE UNBUNDLED 1-WAY OUTGOING PBX TENNESSEE | | | | | | 1 | | | Ţ į | |
| CALLING PORT | | NA | NA | NA | NA | NA | NA | NA | NA | |
| 2-WIRE VOICE UNBUNDLED 2-WAY COMBINATION PBX USAGE PORT | | \$6.21 | NA | NA | NA | \$3.77 | \$6.56 | NA | NA | Ł |
| 2-WIRE VOICE UNBUNDLED PBX TOLL TERMINAL HOTEL PORTS | | \$6.21 | NA | NA | NA | \$3.77 | \$6.56 | NA | NA | + |
| 2-WIRE VOICE UNBUNDLED PBX LD DDD TERMINALS PORT | | \$6.21 | NA | NA | NA | \$3.77 | \$6.56 | NA | NA | ╞ |
| 2-WIRE VOICE UNBUNDLED PBX LD TERMINAL SWITCHBOARD PORT | I | \$6.21 | NA | NA | NA | \$3.77 | \$6.56 | NA | NA | |
| 2-WIRE VOICE UNBUNDLED PBX LD TERMINAL SWITCHBOARD IDD | <u></u> | | | + | | | | | | + |
| CAPABLE PORT | I | \$6.21 | NA | NA | NA | \$3.77 | \$6.56 | NA | NA | |
| 2-WIRE VOICE UNBUNDLED 2-WAY PBX KENTUCKY ROOM AREA | | | | 1 | | | | | 1 | T |
| CALLING PORT WITHOUT LUD | | NA | NA | NA | NA | NA | NA | NA | NA | <u> </u> |
| 2-WIRE VOICE UNBUNDLED PBX KENTUCKY LUD AREA CALLING PORT | | NA | NA | NA | NA | NA | NA | NA | NA | |
| | | NA | NA | NA | NA | NA | NA | NA | NA | |
| 2-WIRE VOICE UNBUNDLED PBX KENTUCKY PREMIUM CALLING PORT 2-WIRE VOICE UNBUNDLED 2-WAY KENTUCKY AREA CALLING PORT | | | NA | + ^{INA} | <u> </u> | + INA | | | | + |
| WITHOUT LUD | | NA | NA | NA | NA | NA | NA | NA | NA | |
| 2-WIRE VOICE UNBUNDLED 2-WAY PBX LOUISIANA LOCAL OPTIONAL | | 1 | | | | | | | NA | |
| | | NA | NA | NA | NA | \$3.77 | NA | NA | NA | + |
| 2-WIRE VOICE UNBUNDLED 2-WAY PBX HOTEL/HOSPITAL ECONOMY ADMINISTRATIVE CALLING PORT | | \$ 6.21 | NA | NA | NA | \$3.77 | \$6.56 | NA | NA | |
| 2-WIRE VOICE UNBUNDLED 2-WAY PBX HOTEL/HOSPITAL ECONOMY ROOM CALLING PORT | | \$6.21 | NA | NA | NA | \$3.77 | \$6.56 | NA | NA | |
| 2-WIRE VOICE UNBUNDLED 1-WAY OUTGOING PBX HOTEL/HOSPITAL | | | | | | | | | | |
| ECONOMY ADMINIATRATIVE CALLING PORTTENNESSEE CALLING PORT | | NA | NA | NA | NA | NA | NA | NA | NA | |
| 2-WIRE VOICE UNBUNDLED 1-WAY OUTGOING PBX HOTEL/HOSPITAL | | | 101 | | | · · · · · · | | | | +- |
| DIACOUNT ROOM CALLING PORT | | \$6.21 | NA | NA | NA | \$3.77 | \$6.56 | NA | NA | Í |
| 2-WIRE VOICE UNBUNDLED 1-WAY OUTGOING PBX LOUISIANA LOCAL | | 1 1 | | | | | | | 1 | T |
| DISCOUNT CALLING PORT | | \$6.21 | NA | NA | NA | \$3,77 | \$6.56 | NA | NA | |
| 2-WIRE VOICE UNBUNDLED 2-WAY PBX MISSISSIPPI LOCAL ECONOMY | | | | T | | | | | | Γ |
| CALLING PORT | L | NA | NA | NA | NA | NA | \$6.56 | NA | NA | |
| 2-WIRE VOICE UNBUNDLED 2-WAY PBX MISSISSIPPI LOCAL OPTIONAL | · · · · | | | | 1 | | | | | |
| CALLING PORT | | NA | NA | NA | NA | NA | \$6.56 | NA | NA | + |
| 2-WIRE VOICE UNBUNDLED 1-WAY OUTGOING PBXMEASURED PORT | | \$6.21 | NA | NA | NA | \$3.77 | \$6.56 | NA | NA | |
| 2-WIRE VOICE UNBUNDLED 2-WAY OUTSOING FBAMEASURED FORT | | | | | <u>''</u> | | + | | + | + |
| CALLING PORT | 1 | NA | NA | NA | NA | NA | NA | i NA | NA | |
| 2-WIRE VOICE UNBUNDLED PBX COLLIERVILLE & MEMPHIS CALLING | | + | | 1 | | 1 | <u> </u> | | | \top |
| PORT | | NA | NA | NA | NA | NA | NA | NA | NA | |
| 2-WIRE VOICE UNBUNDLED 2-WAY PBX TENNESSEE REGIONSERV | | | | | | | | | | T |
| CALLING PORT | | NA | NA | NA | NA | NA | NA | NA | NA | ╞ |
| NRC - Incremental Charge - Manual Service Order - 1st | SOMAN | \$27.37 | NA | \$18.94 | NA | \$18.14 | \$25.52 | NĂ | \$41.86 | + |
| NRC - Incremental Charge - Manual Service Order - Add'I | SOMAN | \$12.97 | NA | \$8.42 | NA | \$8.06 | \$11.34 | NA | \$14.46 | Γ |
| NRC - Incremental Charge - Manual Service Order - Disconnect - 1st | SOMAN | \$17.77 | NA | NA | NA | \$8.94 | \$16.06 | NA | NA | Γ |
| NRC - Incremental Charge - Manual Service Order - Disconnect - Add'I | SOMAN | \$0.48 | NA | NA | NA | NA | NA | NA | NA | 4 |
| e Analog Line Port (PBX) including all available features, per month | UEPPC | NA | NA | NA | NA | NA | NA | NA | \$8.67 | ╋ |
| e Analog I ine Port (PBX) including all available reatures, per mooth | | | | | | | | | | - |

| | | | |
|------|---------|--|--|
| | | | |
| | | <u>→┼╾╼╼╼┉┾╼───┾╼</u> ┎ <u>─┼</u> ──┉┼───┩─┉┉┉ | |
| | | | |
| | 1 1 1 1 | | |
| | | | |

| NRC - Incremental Charge - Manual Service Order - 1st | SOMAN | 1 | | 1 ALA | | | 1 14 | 515 | Ê44.96 | |
|---|-------|--------------|----------|----------|----------|----------|--------------|--|--------------|----------|
| NRC - Incremental Charge - Manual Service Order - Tst | SOMAN | NA NA | NA NA | NA | NA | NA NA | NA NA | <u>NA</u> | \$41.86 | NA NA |
| 2-Wire Analog Line Port (PBX) including three available features, per month | UEPPC | NA NA | NA | NA | NA NA | | NA NA | the second s | \$14.46 | NA NA |
| INRC - 1st | UEPPC | NA NA | NA | NA | NA NA | NA | | NA | \$5.38 | NA NA |
| INRC - Add'I | | | | NA | | NA | NA | NA | \$28.89 | |
| | UEPPC | NA | NA | NA | NA | NA | NA | NA | \$28.89 | NA |
| NRC - Incremental Charge - Manual Service Order - 1st | SOMAN | NA | NA | NA | NA | NA | NA | NA | \$41.86 | NA |
| NRC - Incremental Charge - Manual Service Order - Add'I | SOMAN | NA | NA | NA | NA | NA | NA | NA | \$14.46 | NA |
| | | | | | | | | | | |
| 2-Wire Analog Hunting, per line per month | HTGUX | See features | NA | NA | \$0.29 | NA | See features | NA | See features | NA |
| NRC - 1st | HTGUX | See features | NA | NA | \$2.14 | NA | See features | NA | See features | NA |
| NRC - Add I | HTGUX | See features | NA | NA | \$2.14 | NA | See features | NA | See features | |
| Coin Port, per month | | \$2.34 | NA | \$2.05 | \$3.04 | \$2.50 | \$2.32 | NA | \$2.77 | \$1.90 |
| | | | | | | | | | | BST GSST |
| NRC - 1st | 1 | \$21.93 | NA | \$17.16 | \$40.71 | \$16.43 | \$22.98 | NA | \$24.75 | A4.3.1 |
| | | | | | | | | | | BST GSST |
| NRC - Add'i | | \$21.93 | NA | \$17.16 | \$40.71 | \$16.43 | \$22.98 | NA | \$24.75 | A4.3.1 |
| NRC - Disconnect Charge - 1st | | \$5,21 | NA | NA | NA | \$4.15 | \$6.56 | NA | NA | NA |
| NRC - Disconnect Charge - Add'l | | \$5.21 | NA | NA | NA | \$4.15 | \$6.56 | NA | NA | NA |
| NRC - Incremental Charge - Manual Service Order - 1st | SOMAN | \$25.93 | NA | \$18.94 | NA | \$18.14 | \$25.52 | NA NA | \$43.48 | NA |
| NRC - Incremental Charge - Manual Service Order - Add' | SOMAN | \$12.97 | NA NA | \$8.42 | NA | \$8.06 | \$11.34 | NA NA | \$14.57 | NA |
| NRC - Incremental Charge - Manual Service Order - Disconnect - 1st | | \$16.33 | | | | | | | | |
| NRC - Incremental Charge - Manual Service Order - Disconnect - 1st | SOMAN | | NA | NA | NA | \$9.86 | \$16.06 | NA | NA | NA |
| Intro - Incremental Charge - Manual Service Order - Disconnect - Add r | SOMAN | \$0.48 | NA | NA | NA | NA | NA | NA | NA | NA |
| | ····· | | | | | | | | <u> </u> | |
| VERTICAL FEATURES | | | | | | | | | | |
| Local Switching Features offered with Port, Per month | N/A | NA | No add1 | NA | No add1 | \$8.28 | NÁ | NA | See above | NA |
| Three-Way Calling, per month | | \$1.12 | NA | NĂ | NA | NA | \$1.32 | NA | \$1.10 | NA |
| NRC | | \$1.03 | NA | NA | NA | NA | \$1.02 | NA | \$1.51 | NA |
| NRC - Disconnect | | \$0.55 | NA | NA | NA | NA | \$0.5466 | NA | NA | NA |
| Customer Changeable Speed Calling, per month | | \$0.08 | NA | NA | NA | NA | \$0.0755 | NA | \$0.1247 | NA |
| NRC | ····· | \$1.03 | NA | NĂ | NA | NA | \$1.02 | NA | \$1.51 | NA |
| NRC - Disconnect | | \$0.55 | NA | NA | NA | NA | \$0.5466 | NA | NA | NA |
| Call Waiting | | \$0.03 | NA | NA | NA | NA | \$0.033 | NA | \$0.0665 | NA |
| NRC | | \$1.03 | NA | NA | NA | NA | \$1.02 | NA | \$1.51 | NA |
| NRC - Disconnect | | \$0.55 | NA | NA | NA | NA | \$0.5466 | NA | NA | NA |
| Remote Activation of Call Fordwarding, per month | | \$0.18 | NA | NA | NA | NA | \$0.4859 | NA | \$0.3743 | NA |
| | | \$1.03 | NA | NA | NA | NA | \$1.02 | NA | \$1.51 | NA |
| NRC - Disconnect | | \$0.55 | NA | NA | NA | NA | \$0.5466 | NA | NA | NA |
| Cancel Call Waiting, per month | | \$0.01 | NA | NA | NA | NA | \$0.0082 | NA | \$0.0099 | NA |
| INRC | | \$1.03 | NA | NA | NA | NA | \$1.02 | NA | \$1.51 | NA |
| NRC - Disconnect | | \$0.55 | NA | NA | NA | ŇA | \$0.5466 | NÁ | NA | NA |
| Automatic Caliback, per month | | \$0.29 | NA | NA | NA | NA | \$0.9977 | NA | \$0.8015 | NA |
| NRC | | \$1.03 | NÁ | NA | NA | NA | \$1.02 | NA | \$1.51 | NA |
| NRC - Disconnect | | \$0.55 | NA | NA | NA | NA | \$0.5466 | NA | NA | NA |
| Automatic Recall, per month | | \$0.28 | NA | NA | NA | NA | \$0.3164 | I NA | \$0.3102 | NA |
| I INRC | ····· | \$1.03 | NA | NA | NA | NA | \$1.02 | NA | \$1.51 | NA |
| NRC - Disconnect | | \$0.55 | NA | NA | NA | NA | \$0.5466 | NA | NA | NA |
| Calling Number Delivery, per month | | \$0.22 | NA | NA | NA | NÁ | \$0,1817 | NA | \$0.3272 | NA |
| | | \$1.03 | NA | | NA | NA | \$1.02 | NA | \$1.51 | NA |
| NRC - Disconnect | | \$0.55 | NA | NA | NA | NA | \$0.5466 | NA | NA NA | NA - |
| Calling Number Delivery Blocking, per month | | \$1.17 | NA NA | NA | NA | NÁ | \$0.9913 | NA | \$0.3684 | NA |
| I INRC | | \$1.03 | NA NA | NA | NA | NA NA | \$1.02 | NA NA | \$1.51 | NA |
| NRC - Disconnect | | \$0.55 | NA | NA NA | NA NA | NA NA | | NA NA | \$1.51 NA | NA NA |
| Customer Originated Trace, per month | | \$0.55 | NA NA | NA NA | NA NÁ | | \$0.5466 | | | |
| INRC | | \$1.03 | | | | NA | \$0.1918 | NA | \$0.1402 | NA |
| NRC - Disconnect | | | NA | NA | NA | NA | \$1.02 | NA | \$1.51 | NA |
| | | \$0.55 | NA | NA | NA | NĂ | \$0.5466 | NA | NA | NA |
| Selective Call Rejection, per month | | \$0.13 | NA | NA | NA | NA | \$0.1721 | NA | \$0.1528 | NA |
| NRĆ | | \$1.03 | NA | NA | NA | NA | \$1.02 | NA | \$1.51 | NA |

| NRC - Disconnect | \$0.55 | NA | NA | NA | NA | \$0.5466 | NA | | NA |
|--|---------------|----------|----------|----------|----------|--------------------|----------|---------------------|----------|
| Selective Call Forwarding, per month | \$0.05 | NA | NA | NA | NA | \$0.1050 | NA | \$0,1287 | NA |
| NRC | \$1.03 | NA | NA | NA | NA | \$1.02 | NA | \$1.51 | NA |
| NRC - Disconnect | \$0.55 | NA | NA | NA | NA | 50.5466 | NA | NA | NA |
| Selective Call Acceptance, per month | \$0.29 | NA | NA | NA | NA | \$0.4010 | NA | \$0.3283 | NA |
| Selective Call Acceptance, per monun | \$1.03 | NA | NA | NA | NA | \$1.02 | NA | \$1.51 | NA |
| INRC - Disconnect | \$0.55 | NA | NA | NA | NA | \$0.5466 | NA | NA | NA |
| | 3 0.33 | INA | INA | INM. | | 30.3400 | | | |
| Multiline Hunt Service (Rotary) | \$0.11 | NA | NA | NA | NA | \$0.1271 | NA | \$0,1301 | NA |
| Service per line, (in addition to port), per month | | NA | NA | NA | NA | \$1.02 | NA | \$1.51 | NA |
| NRC NRC | \$1.03 | | | NA | NA | \$0.5466 | NA | NA NA | NA |
| NRC - Disconnect | \$0.55 | NA | NA | | | | NA | \$0.0768 | NA NA |
| Call Forwarding Variable, per month | \$0.05 | NA | NA NA | NA NA | NA NÁ | \$0.0474 \$1.02 | NA NA | \$1.51 | NA NA |
| NRČ | \$1.03 | NA | | NA | NA NA | | NA | \$1.51 NA | NA |
| NRC - Disconnect | \$0.55 | NA | NA | | | \$0.5466 | | \$0.0603 | NA NA |
| Call Forwarding Busy Line, per month | \$0.03 | NA | NA | NA | NA | \$0.0279 | NA | | NA NA |
| NRC | \$1.03 | NÁ | NA | NA | NA | \$1.02 | NA | \$1.51 | |
| NRC - Disconnect | \$0.55 | NA | NA | NA | NA | \$0.5466 | NA | NA | NA |
| Call Forwarding Don't Answer All Calls, per month | \$0.03 | NA | NA | NÁ | NA | \$0.0308 | NA | \$0.0655 | NA |
| NRC | \$1.03 | NA | NA | NA | NA | \$1.02 | NA | \$1.51 | NA |
| NRC - Disconnect | \$0.55 | NA | NA | NA | NA | \$0.5466 | NA | NA | NA |
| Remote Call Forwarding, per month | \$1.36 | NA | NA | NA | NA | \$1.47 | NA | \$1.41 | NA |
| NRC | \$1.03 | NA | NA | NA | NA | \$1.02 | NA | \$1.51 | NA |
| NRC - Disconnect | \$0.55 | NA | NA | NA | NA | \$0.5466 | NA | NA | NA |
| Call Transfer, per month | \$0.12 | NA | NA | NA | NA | \$0.1404 | NA | \$0.1392 | NA |
| I NRC | \$1.03 | NĀ | NA | NA | NA | \$1.02 | NA | \$1.51 | NA |
| NRC - Disconnect | \$0.55 | NA | NA | NA | NA | \$0.5466 | NA | NA | NA |
| Call Hold, per month | \$0.03 | NA | NA | NA | NA | \$0.0190 | NA | \$0.0677 | NA |
| NRC NRC | \$1.03 | NA | NA | NA | NA | \$1.02 | NA | \$1.51 | NA |
| NRC - Disconnect | \$0.55 | NA | NA | NÁ | NA | \$0.5466 | NA | NA | NA |
| Toll Restricted Service, per month | \$0.04 | NA | NÁ | NA | NA | \$0.0387 | NA | \$0.0743 | NA |
| INRC | \$1.03 | NA | NA | NA | NA | \$1.02 | NÁ | \$1.51 | NA |
| NRC - Disconnect | \$0.55 | NA | NA | NA | NA | \$0.5466 | NA | NA | NA |
| Message Waiting Indicator – Stutter Dial Tone, per month | \$0.03 | NA | NA | NA | NA | \$0.0356 | NA | \$0.0318 | NA |
| NRC NRC | \$1.03 | NA | NA | NA | NA | \$1.02 | NÁ | \$1.51 | NA |
| NRC - Disconnect | \$0.55 | NA | NA | NA | NA | \$0.5466 | NA | NA | NA |
| Anonymous Call Rejection, per month | \$0.93 | NA | NA | NA | NA | \$0.9519 | NA | \$1.13 | NA |
| I I NRC | \$1.03 | NA | NA | NA | NA | \$1.02 | NA | \$1.51 | NA |
| NRC - Disconnect | \$0.55 | NA | NA | NA | NA | \$0.5466 | NA | NA | NA |
| Shared Call Appearances of a DN, per month | \$0.41 | NA | NA | NA | NA | \$0.5015 | NA | \$0.3513 | NĂ |
| | \$1.03 | NA | NA | NA | NA | \$1.02 | NA | \$1.47 | NA |
| NRC - Disconnect | \$0.55 | NA | NA | NA | NA | \$0.5466 | NA | NA | NA |
| Multiple Call Appearances, per month | \$0.09 | NA | NA | NA | NA | \$0.0932 | , NA | \$0.0891 | NA |
| | \$1.03 | NA | NA | NA | NA | \$1.02 | NA | \$1,47 | NA |
| NRC - Disconnect | \$0.55 | NA | NA | NA | NA | \$0.5466 | NA | NA | NA |
| ISDN Bridged Call Exclusion, per month | \$0.00 | NA | NA | NA | NA | \$0.0013 | NA | \$0.0013 | NA |
| | \$1.03 | NA | NA | NA | NA | \$1.02 | NA | \$1.47 | NA NA |
| NRC - Disconnect | \$0.55 | NA | NA | NA | NA | \$0.5466 | NA | NA | NA |
| Call by Call Access, per month | \$28.29 | NA NA | NA | NA NA | NA NA | \$50.89 | NA | \$0.3621 | NA |
| I Call by Call Access, per month | \$28.29 | NA NA | NA NA | NA | NA | \$28.61 | NA | \$0.3621 \$33.36 | NA NA |
| | | | NA NA | | NA NA | | | \$33.30 NA | NA NA |
| NRC - Disconnect | \$5.22 | NA | | NA | | \$5.16 | NA | | |
| Privacy Release, per month | \$0.01 | NĂ | NA | NA | NA | \$0.0030 | NA | \$0.0116 | NA |
| NRC | \$1.03 | NA | NÁ | NA | NA | \$1.02 | NA | \$1.51 | NA |
| NRC - Disconnect | \$0.55 | NA | NA | NA | NA | \$0.5466 | NA | NA | NA |
| Multi Appearance Directory Number Cails, per month | \$0.10 | NA | NA | NA | NA | \$0.1115 | NA | \$0.1048 | NA |
| NRC | \$1.03 | NA | NA | NA | NA | \$1.02 | NA | \$1.51 | NA |
| NRC - Disconnect | \$0.55 | NA | NA | NA | NA | \$0.5466 | NA | NA | NĀ |
| Make Set Busy, per month | \$0.01 | NA | NĂ | NA | NA | \$0.0013 | NA | \$0.0101 | NA |

| BELLSOUTH/GNAPS RATES NETWORK ELEMENTS |
|--|
| AND OTHER SERVICES |
| PORTS |

Attachment 2 Exhibit C Rates - Page 24

| | | - | | | - | | T 64.00 | | | |
|---|----------------|------------------|------------|------------|----------|------------|----------------------|------------|--------------|------------|
| NRC - Disconnect | | \$1.03 \$0.55 | NA NA | NA NA | NA NA | NA NA | \$1.02 \$0.5466 | NA NA | \$1.51 NA | NA NA |
| Teen Service (Res. Dist. Alerting Service), per month | | 50.55 | NA NA | NA NA | NA NA | NA NA | \$0.5466 \$0.1071 | NA | \$0.2149 | NA NA |
| I INRC | -{ | \$1.03 | NA | NA NA | NA NA | NA NA | \$1.02 | NA. | \$1.51 | NA |
| NRC - Disconnect | | \$0.55 | NA | NA | NA | NA | \$0.5466 | NA | NA NA | NA |
| Code Restriction and Diversion, per month | | \$0.04 | NA NA | NA | NA | NA | \$0.0464 | NA NA | \$0,0708 | NA NA |
| | | \$1.03 | NA | NA | NA NA | | \$1.02 | NA | \$1.51 | NA |
| NRC - Disconnect | | \$0.55 | NA | NA | NA | NA | \$0.5466 | NA | NA | NA |
| Call Park, per month | | \$0.04 | NA | NA NA | NA NA | NA | \$0.0443 | NA | \$0.0694 | NA |
| | | \$1.03 | NA | NA | NA NA | NA | \$1.02 | NA | \$1.51 | NA |
| NRC - Disconnect | + | \$0.55 | NA | NA | NA | NA | \$0.5466 | NA | NA | NA |
| Automatic Line, per month | | \$0.09 | NA | NA | NA | NA | \$0.1111 | NA | \$0,1179 | NÁ |
| | | \$1.03 | NA | NA | NA | NA | \$1.02 | NA | \$1.51 | NA |
| NRC - Disconnect | 1 | \$0.55 | NA | NA | NA | NA | \$0.5466 | NA | NA | NA |
| | | | | | | | | | | |
| 2-WIRE ISDN BRI FEATURES | | - | | | | | · · · · · | | | |
| Shared Primary Number-First Appr On Each Add'I Terminal | DS1FJ | TBD | TBD | TBD | TBD | TBD | 087 | TBD | TBD | TBD |
| Secondary Only Dn (Shared/Non-Shared) First Appearance | LLDSF | TBD | TBD | TBD | TBD | TBD | TBD | TBD | TBD | TBD |
| Shared Secondary Only Dn-First Appr On Each Add'I Term | DS1F1 | TBD | TBD | TBD | TBD | TBD | TBD | TBD | TBD | 78D |
| Shared Non-ISDN DN | DOE | TBD | TBD | TBD | TBD | TBD | TBD | TBD | TBD | TBD |
| Privacy Release | DS1FU | TBD | TBD | TBD | TBD | TBD | TBD | TBD | TBD | TBD |
| Manual Exclusion | DS1FM | TBD | TBD | TBD | TBD | TBD | TBD | TBD | TBD | TBD |
| Call Forwarding Variable-Voice Or Voice/Data | LLNCV | TBD | TBD | TBD | TBD | TBD | TBD | TBD | TBD | TBD |
| Call Forwarding Variable – Data | LLOCD | TBO | TBD | TBD | TBD | TBD | TBD | TBD | TBD | TBD |
| Call Forwarding Variable - Feature Button - Voice | GJXCF | TBD | TBD | TBD | TBD | TBD | TBD | TBD | TBD | TBD |
| Call Forwarding Variable - Feature Button - Data | LLPCD | TBD | TBD | TBO | TBD | TBD | TBD | TBD | TBD | TBD |
| Call Forwarding Busy Line – Voice Or Voice/Data | LLQCV | TBD | TBD | TBD | TBD | TBD | TBD | TBD | TBD | TBD |
| Call Forwarding Busy Line – Data | LLRCD | TBD | TBD | TBD | TBD | TBD | TBD | TBD | TBD | TBD |
| Call Frwdng Busy Line-Prgrmmbl-Voice Or Voice/Data | M6AVA | TBD | TBD | TBD | TBD | TBD | TBD | TBD | TBD | TBD |
| Call Forwarding Busy Line - Programmable - Data | M6ADF | TBD | TBD | TBD | TBD . | TBD | TBD | TBD | TBD | TBD |
| Call Forwarding Don't Answer - Voice Or Voice/Data | LLSCV | TBD | TBD | TBD | TBD | TBD | TBD | TBD | TBD | TBD |
| Call Forwarding Don't Answer – Data | LLUCD | TBD | TBD | TBO | TBD | TBD | TBD | TBD | твр | TBD |
| Call Forwang Don't Answer-Prommble Voice Or Voice/Data Call Forwarding Don't Answer – Programmable - Data | M68VA | TBD | TBD TBD | TBD | TBD | TBD | TBD | | TBD | 180 |
| Call Forwarding Don't Answer – Programmable - Data | M6BDF | TBD | | TBD | TBD | TBD | TBD | TBD | TBD | TBD |
| Call Frwdng Multiple Simultaneous Voice Or Voice/Data Call Forwarding Multiple Simultaneous Data | M6CV5 | TBD TBD | TBD TBD | | TBD | TBD TBD | TBD | TBD TBD | TBD | TBD TBD |
| Conference, Drop, Hold And Transfer | M6CD5 DS1FN | TBD | TBD | TBD TBD | TBD | TBD | TBD TBD | TBD | TBD TBD | TBD |
| Six-Way Conference, Drop, Hold And Transfer | LLY6P | TBD | TBD | TBD | TBD | TBD | TBD | TBD | TBD | TBD |
| Multi-Line Hunt Group - Voice Or Voice/Data | HTG | TBD | TBD | TBD | TBD | TBD | TBD | TBD | TBD | TBD |
| Multi-Line Hunt Group - Data | HTGSD | TBD | TBD | TBD | 180 | TBD | TBD | TBD | | TBD |
| Speed Calling | LLZSU | TBD | TBD | TBD | 180 | TBD | TBD | TBD | TBD | TBD |
| Visual Message Waiting Indicator | LLAVP | TBD | TBD | ТВО | TBD | TBD | TBD | TBD | ТВО | TBD |
| Audible Message Waiting Indicator | MWW | TBD | TBD | TBD | TBD | TBD | TBD | TBD | TBD | TBD |
| Additional Call Appearance, PDN Or DN | DS1FG | TBD | TBD | ТВО | TBD | TBD | TBD | TBD | TBD | TBD |
| Call Tracing | NST | TBD | TBD | TBD | TBD | TBD | TBD | TBD | TBD | TBD |
| Call Return | NSS | TBD | TBD | TBD | TBD | TBD | TBD | TBD | TBD | TBD |
| Preferred Call Forwarding | NCE | твр | TBD | TBD | TBD | TBD | TBD | TBD | ТВО | TBD |
| Call Block | NSY | TBD | TBD | DET | TBD | TBD | тво | TBD | TBD | TBD |
| Repeat Dialing | NSQ | TBD | TBD | TBD | TBD | TBD | TBD | TBD | TBD | TBD |
| Per Line Blocking For Agencies/Law Enforcement | NOB | ТВО | TBD | TBD | TBD | TBD | TED | TBD | TBD | TBD |
| Per Line Blocking For Non-Pub Customers | NOBNN | TBD | TBD | TBD | TBD | TBD | TBD | TBD | TBD | TBD |
| Per Line Blocking For General Public | NOBPC | TBD | TBD | TBD | TBD | TBD | TBD | TBD | TBD | TBD |
| Per Line Blocking For Non-Pub, And Non-Listed Customer | NOBPP | TBD | TBD | TBD | TBD | TBD | TBD | TBD | TBD | TBD |
| Per Line Blocking For Non-Pub Customers | NOBNP | TBD | TBD | TBD | TBD | TBD | TBD | TBD | TBD | TBD |
| Per Line Blocking For Non-Pub Customers | NOBNR | TBD | TBD | TBD | TBD | TBD | TBD | TBD | TBD | TBD |
| Call Return Denial Of, Per Activation | BCR | TBD | TBD | TBD | TBD | TBD | TBD | TBD | TBD | TBD |
| Repeat Dialing, Denial Of, Per Activation | BRD | TBD | TBD | TBD | TBD | TBD | TBD | TBD | TBD | TBD |

BELLSOUTH/GNAPS RATES NETWORK ELEMENTS AND OTHER SERVICES PORTS

| Automatic Line/Direct Connect | M6GN9 | TBD | TBD | TBD | TBD | TBD | TBD | TBD | TBD | TBD |
|---|----------|------------|-----------|-------------|------------|----------|-------------|----------|-------------|------------|
| Make Set Busy | M6MPD | TBD | TBD | TBD | TBD | TBD | TBD | TBD | TBD | TBD |
| Selective Call Acceptance | M6K16 | TBD | TBD | TBD | TBD | TBD | TBD | TBD | TBD | TBD |
| Call Park/Call Retneve | M6HP6 | TBD | TBD | | TBD | TBD | TBD | TBD | TBD | тво |
| Call Transfer System Exception | MGQTD | TBD | TBD | TBD | TBD | TBD | TBD | TBD | TBD | TBD |
| Make Set Busy – Intragroup | M6MGD | 180 TBD | TBD | TBD | TBD | TBD | TBD | TBD | TBD | TBD |
| All Customized Code Restrictions | CREX+ | TBD | TBD | TBD | TBD | TBD | TBD | | | TBD |
| Additional Listings | CLT | TBD | TBD | TBD | TBD | TBD | TBD | TBD | TBD | TBD |
| Additional Listings | FLT | TBD | TBD | TBD | TBD | TBD | TBD | TBD | TBD | твр |
| Cross Reference Listing | | TBD | TBD | TBD | TBD | TBD | TBD | TBD | TBD | TBD |
| Non-Pub Listing No Rate | NP3 | TBD | TBD | TBD | TBD | TBD | TBD | TBD | TBD | TBD |
| Non-List Listing | NLT | TBD | TBD | TBD | TBD | TBD | TBD | TBD | TBD | TBD |
| Non-List Listing No Rate | | TBD | TBD | | TBD | TBD | TBD | TBD | TBD | TBD |
| Alternate Call Listing | FNA | | TBD | TBD | TBD | TBD | TBD | TBD | TBD | TBD |
| Manual Service Order Charge | SOMAN | TBD | TBD | TBD | TBD | TBD | | TBD | TBD | TBD |
| | | | TBD | TBD | TBD | TBD | TBD | | TBD | TBD |
| All Selective Class Of Call Screening | SRG++ | TBD | 160 | | | | | | | |
| ISDN Message Waiting Indication-Lamp, per month | | \$0.01 | NA | NA | NA | NA | \$0.0105 | NA | \$0.0138 | NA |
| I NRC | | \$1.03 | NA | NA | NA | NA | \$1.02 | NA | \$1.47 | NA |
| NRC - Disconnect | | \$0.55 | NA | NA | NĂ | NA | \$0.5466 | NA | NA | NA |
| ISDN Feature Function Buttons | ··• ···· | NA | NA | NA NA | NA | NA | NA | NA | | |
| | | \$1.03 | NA | NA | NA | NA | \$1.02 | NA | \$1.51 | NA |
| NRC - Disconnect | | \$0.55 | NA | NA | NA | NA | \$0.5466 | NA | NA | NA |
| Subsequent Ordering Charge – (per order, per line) | | NA | NA | NA | NA | NA | NA | NA | | |
| NRC - Electronic - 1st | | \$2.88 | NA | NA | NA | NA | \$2.84 | NA | \$1.36 | NA |
| NRC - Electronic - Add' | | \$0.96 | NA | NA | NA | NA | \$0.95 | NA | \$0.71 | NA |
| NRC - Manual - 1st | | \$4.80 | NA | NA | NA | NA | \$4.73 | NA | \$7.35 | NA |
| NRC - Manual - Add'l | | \$0.96 | NA | NA | NA | NA | \$0.95 | NA | \$0.95 | NA |
| NRC - Disconnect | | \$2.88 | NA | NA | NA | NA | \$2.84 | NA | NA | NÁ |
| | | | | | | | | | | |
| End Office Switching (Port Usage) | | | | | | | | | | |
| End Office Switching Function, per mou | N/A | \$0.0018 | \$0.0175 | \$0.0016333 | \$0.002562 | \$0.0021 | \$0.0023771 | \$0.004 | \$0.0019295 | \$0.0019 |
| End Office Switching Function, add'I mou (5) | N/A | NA | \$0.005 | NA | NA | NA | NA | NA | NA | NA |
| End Office Interoffice Trunk Port-Shared, per mou | N/A | \$0.0002 | NA | \$0.0001564 | NA | \$0.0002 | \$0.0001927 | NA | \$0.0002581 | NA |
| | | | | | | | | | | |
| Tandem Switching (Port Usage) (Local or Access Tandem) | | | | | | | | | | |
| Tandem Switching Function per mou | N/A | \$0.00063 | \$0.00029 | \$0.0006757 | \$0.001096 | \$0.0008 | \$0.0007834 | \$0.0015 | \$0.0006843 | \$0.000676 |
| Tandem Interoffice Trunk Port - Shared per mou | | | NA | \$0.0002126 | NA | \$0.0003 | \$0.0002834 | NA NA | \$0.0004034 | NA |
| | | | | | | | | _ | | |
| NOTES: | | | | | | | | | | |
| 1 Port rate includes all available features. | | | | | | | | | | |
| 2 Transmission/usage charges associated with POTS circuit switched usage will | | | | | | | | | | |
| also apply to circuit switched voice and/or circuit switched data transmission by B- | ļ |] | | 1 | | | 1 1 | | 1 | |
| Channels associated with 2-wire ISDN ports. | | | | | | | | | I | |
| 3 Access to 8 Channel or D Channel Packet capabilities will be avail- able only | | | | | | | | | | |
| through BFR/New Business Request Process. Rates for the packet capabilities | | | | | | | | | | |
| | | | | | | | | | | |
| will be determined via the Bona Fide Request/New Business Request Process. | | | | | | | | | 1 | |
| 4 This rate element is for those states which have a specific rate for User Profile per | | | | | | | | | | |
| B Channel. | | | | | | | | | | |
| 5 This rate element is for use in those states with a different rate for additional | | 1 | | | | | | _ | | |

BELLSOUTH/GNAPS RATES NETWORK ELEMENTS AND OTHER SERVICES PORTS

| Automatic Line/Direct Connect | M6GN9 | TBD | TBD | TBD | TBD | TBD | TBO | TBD | TBD | TBD |
|---|-------|-----------|-----------|-------------|------------|----------|-------------|------------|-------------|----------|
| Make Set Busy | M6MPD | TBD | TBD | TBD | TBD | TBD | TBD | TBD | TBD | TBD |
| Selective Call Acceptance | M6K16 | TBD | TBD | TBD | TBD | TBD | TBD | TBD | TBD | TBD |
| Call Park/Call Retrieve | M6HP6 | TBD | TBD | TBD | TBD | TBD | TED | TBD | | |
| Call Transfer System Exception | M6QTD | TBD | TBD | TBD | TBD | TBD | TBD | | TBD | TBD |
| Make Set Busy - Intragroup | M6MGD | TBD | TBD | TBD | TBD | TBD | TBD | TBD | TBD | TBD |
| All Customized Code Restrictions | CREX+ | TBD | TBD | TBD | TBD | TBD | TBD | TBD | TBD | TBD |
| Additional Listings | CREAT | TBD | TBD | TBD | TBD | TBD | TBD | TBD | TBD | TBD |
| Additional Listing No Rate | | TBD | TBD | TBD | TBD | TBD | TBD | TBD | TBD | TBD |
| Cross Reference Listing | | TBD | TBD | 180 | TBD | 180 | TBD | TBD | TBD | TBD |
| Non-Pub Listing No Rate | NP3 | TBD | TBD | TBD | TBD | TBD | TBD | TBD | TBD | TBD |
| Non-List Listing | NLT | TBD | TBD | TBD | TBD | TBD | TBD | TBD | TBD | TBD |
| Non-List Listing No Rate | NLE | TBD | TBD | | TBD | | TBD | TBD | TBD | TBD |
| Alternate Call Listing | FNA | TBD | TBD | TBD | TBD | 180 | TBD | TBD | TBD | TBD |
| Manual Service Order Charge | | TBD | TBD | TBD | TBD | TBD | TBD | <u>180</u> | TBD | TBD |
| | SOMAN | | TBD | | TBD | | TBD | TBD | TBD | TBD |
| All Selective Class Of Call Screening | SRG++ | TBD | | TED | - 49 | TBD | | | | |
| ISDN Message Waiting Indication-Lamp, per month | | \$0.01 | NA | NA | NA | NA | \$0.0105 | NA | \$0.0138 | NA |
| | | \$1.03 | NA | NA | NA | NA | \$1.02 | NA | \$1.47 | NA |
| NRC - Disconnect | | \$0.55 | NA | NA | NA | NA | \$0.5456 | NA | NA | NA |
| ISDN Feature Function Buttons | | NA | NA | NA | NA | NA | NA | NA | | |
| | | \$1.03 | NA | NA | NA | NA | \$1.02 | NA | \$1.51 | NA |
| NRC - Disconnect | | \$0.55 | NA | NA | NA | NA | \$0.5466 | NA | NA | NA |
| Subsequent Ordering Charge – (per order, per line) | | NA | NA | NA | NA | NA | NA | NA | | |
| INRC - Electronic - 1st | | \$2.88 | NA | NA | NA | NA | \$2.84 | NA | \$1.36 | NA |
| NRC - Electronic - Add'l | | \$0.96 | NA | NA | NA | NA | \$0.95 | NA | \$0.71 | NA |
| NRC - Manual - 1st | | \$4.80 | NA | NA | NA | NA | \$4.73 | NA | \$7.35 | NA |
| NRC - Manual - Add'I | | \$0.96 | NA | NA | NA | NA | \$0.95 | NA | \$0.95 | NA |
| NRC - Disconnect | | \$2.88 | NA | NA | NA | NA | \$2.84 | NA | NA | NA |
| | | | | | | | | | | |
| End Office Switching (Port Usage) | | | | | | ·- · | | | | |
| End Office Switching Function, per mou | N/A | \$0.0018 | \$0.0175 | \$0.0016333 | \$0.002562 | \$0.0021 | \$0.0023771 | \$0.004 | \$0.0019295 | \$0.0019 |
| End Office Switching Function, add'l mou (5) | N/A | NA | \$0.005 | NA | NA | NA | NA | NA | NA | NA |
| End Office Interoffice Trunk Port-Shared, per mou | N/A | \$0.0002 | NA | \$0.0001564 | NA | \$0.0002 | \$0.0001927 | NA | \$0.0002581 | NA |
| | | | | | | | | | | |
| Tandem Switching (Port Usage) (Local or Access Tandem) | | | | | | | | | | |
| Tandem Switching Function per mou | N/A | \$0.00063 | \$0.00029 | \$0.0006757 | \$0.001096 | \$0.0008 | \$0.0007834 | \$0.0015 | \$0.0006843 | |
| Tandem Interoffice Trunk Port - Shared per mou | | | NA | \$0.0002126 | NA | \$0.0003 | \$0.0002834 | NA | \$0.0004034 | NA |
| | | | | | | | | | | 1 |
| NOTES: | | | | | | | | | | |
| 1 Port rate includes all available features. | | | | | | | | | | |
| 2 Transmission/usage charges associated with POTS circuit switched usage will | | | | | | | | | 1 | |
| also apply to circuit switched voice and/or circuit switched data transmission by B- | | í | 1 | 1 | 1 1 | | | | 1 | i 1 |
| Channels associated with 2-wire ISDN ports. | | | | | | | | 4 | | |
| 3 Access to B Channel or D Channel Packet capabilities will be avail- able only | | | | | | | | | | i |
| through BFR/New Business Request Process. Rates for the packet capabilities | | | | | | | | | | i l |
| will be determined via the Bona Fide Request/New Business Request Process. | | | | | | | | | | i l |
| | | | | | | | | | | i |
| 4 This rate element is for those states which have a specific rate for User Profile per | | | | | | | | | | |
| B Channel. | | | | <u> </u> | | | | | l | <u> </u> |
| 5 This rate element is for use in those states with a different rate for additional | | | | | | | | | | L I |

BELLSOUTH/GNAPS RATES NETWORK ELEMENTS AND OTHER SERVICES TRANSPORT

| DESCRIPTION | USOC | AL | FL | GA | KY | LA | MS | NC | SC | TN |
|--|-------|-----------|---------------------------------------|--------------------|-------------|----------------|-------------|-----------|---------------------|---------------|
| NTEROFFICE TRANSPORT | | 1 | | | | | | | | |
| Common (Shared) Transport | | | 1 | | | | | | | |
| Common (Shared) Transport per mile per mou | N/A | \$0.00001 | \$0.000012 | \$0.000008 | \$0.0000049 | \$0.0000083 | \$0.0000091 | \$0.00004 | \$0.0000121 | \$0.00004 |
| Common (Shared) Transport Facilities Termination per mou | N/A | \$0.00045 | \$0.0005 | \$0.0004152 | | \$0.00047 | \$0.0004281 | \$0,00036 | \$0.0004672 | \$0.00036 |
| Interoffice Channel - Dedicated Transport - VG | | | , , , , , , , , , , , , , , , , , , , | | | | | | | |
| Interoffice Channel - Dedicated Transport - 2-Wire VG - per mile | 1L5XX | \$0.03390 | NA | \$0.0222 | \$0.03 | \$0.0384 | \$0.0323 | \$0.03 | \$0.0373 | \$0.0173 |
| Interoffice Channel - Dedicated Transport - 2-Wire VG - facility termination per | | | | | | | | | | |
| month | U1TV2 | \$18,49 | NA | \$17.07 | \$27.66 | \$19.10 | \$21.33 | \$18.01 | \$21.42 | \$18.33 |
| NRC - 1st | U1TV2 | \$144.27 | NA | \$79.61 | \$142.31 | \$104.23 | \$144.77 | \$138.19 | \$136.44 | \$83.35 |
| NRC - Add'i | U1TV2 | \$54.15 | NA | \$36.08 | \$56.21 | \$39.91 | \$56.06 | \$52.85 | \$51.37 | \$20.88 |
| NRC - Add 1 NRC - Incremental Charge - Manual Service Order - 1st | SOMAC | \$40.34 | NA | \$18.94 | \$37.21 | \$26.20 | \$36.86 | \$176.31 | \$39.63 | \$30.15 |
| | SOMAC | \$40.54 | NA NA | \$18.94 | \$37,21 | \$26.20 | \$36.86 | \$90.97 | \$39.63 | \$31.63 |
| NRC - Incremental Charge - Manual Service Order - Add'l | 30040 | 3+0.34 | | 010.04 | | VL U.LU | | | | |
| Interoffice Channel - Dedicated Transport - DS0 - 56/64 KBPS | 1L5XX | \$0.0339 | \$0.0252 | \$0.0222 | \$0.03 | \$0.0384 | \$0.0323 | \$0.03 | \$0.0373 | \$0.17 |
| | U1TD6 | \$17.81 | \$21.33 | \$16.45 | \$26.95 | \$18.37 | \$20.64 | \$17.40 | \$20.71 | \$17.74 |
| Interoffice Channel - Dedicated Transport - DS0 - facility termination per month | | | \$137.15 | \$79.61 | \$142.31 | \$104.23 | \$144.77 | \$138,19 | \$136.44 | \$83.35 |
| NRC - 1sl | | \$144.27 | | | \$142.31 | \$39.91 | \$56.06 | \$52.85 | \$51.37 | \$20.88 |
| NRC - Add | U1TD6 | \$54.15 | \$64.45 | \$36.08 \$18.94 | \$37.21 | \$26.20 | \$36.86 | \$176.31 | \$39.63 | \$30.15 |
| NRC - Incremental Charge - Manual Service Order - 1st | SOMAC | \$40.34 | NA | | | | | \$90.97 | \$39.63 | \$31.63 |
| NRC - Incremental Charge - Manual Service Order - Add1 | SOMAC | \$40.34 | NA | \$18.94 | \$37.21 | \$26.20 | \$36.86 | 330.37 | | |
| Interoffice Channel - Dedicated Transport - DS1 | | | 1 | - | | 60 7004 | 50.0500 | 10 F750 | \$0.7598 | \$0.3525 |
| Interoffice Channel - Dedicated Transport - DS1- per mile per month | 1L5XX | \$0.69 | \$0.6013 | \$0.4523 | \$0.45 | \$0.7831 | \$0.6598 | \$0.5759 | \$0.7598 \$94.98 | \$75.83 |
| Interoffice Channel - Dedicated Transport - DS1 facility termination per month | U1TF1 | \$79.69 | \$99.79 | \$78.47 | \$55.05 | \$93.40 | \$74.40 | \$71.32 | | \$166.53 |
| NRC - 1st | U1TF1 | \$223.59 | \$45.91 | \$147.07 | \$298.18 | \$160.49 | \$222.81 | \$218.28 | \$216.27 | \$100.53 |
| NRC - Add'l | U1TF1 | \$168.60 | \$44.18 | \$111.75 | \$231.23 | \$123.03 | \$158.92 | \$164.55 | \$162.70 | |
| NRC - Incremental Charge - Manual Service Order - 1st | SOMAC | \$40.34 | NA | \$18.94 | NA | \$26.20 | \$36.83 | \$38.12 | \$39.63 | \$30.15 |
| NRC - Incremental Charge - Manual Service Order - Add'1 | SOMAC | \$40.34 | NA | \$18.94 | NA | \$26.20 | \$36.86 | \$38.12 | \$39.63 | \$31.63 |
| Interoffice Channel - Dedicated Transport - DS3 | | | | | | | | | | |
| Interoffice Channel - Dedicated Transport - DS3 - per mile per month | 1L5XX | \$11.93 | \$10.25 | \$7.07 | \$12.06 | \$16.15 | \$15.02 | \$11.62 | \$19.14 | \$6.88 |
| Interoffice Channel - Dedicated Transport - DS3 - facility termination per month | U1TF3 | \$736.60 | \$994.83 | \$743.41 | \$1,112.02 | \$1,131.09 | \$744.38 | \$815.01 | \$904.49 | \$840.61 |
| NRC - 1st | U1TF3 | \$877.36 | \$884.71 | \$878.95 | \$858.75 | \$883.62 | \$812.30 | \$854.47 | \$856.96 | \$877.70 |
| NRC - Add'I | U1TF3 | \$540.46 | \$552.81 | \$542.61 | \$524.95 | \$545.50 | \$596.55 | \$521.23 | \$522.20 | \$540.32 |
| NRC - Incremental Charge - Manual Service Order - 1st | SOMAC | \$101.69 | NA | \$98.49 | \$94.57 | \$99.02 | \$92.05 | \$97.23 | \$99.09 | \$102.75 |
| NRC - Incremental Charge - Manual Service Order - Add'l | SOMAC | \$101.69 | NA | \$98.49 | \$94.57 | \$101.69 | \$92.05 | \$97.23 | \$99.09 | \$102.75 |
| Interoffice Channel - Dedicated Transport - STS-1 | | | | | | | | | | |
| Interoffice Channel - Dedicated Transport - STS-1 - per mile per month | 1L5XX | \$11.93 | \$10.25 | \$7.07 | \$12.06 | \$16.15 | \$13.48 | \$11.62 | \$19.14 | \$6.88 |
| Interoffice Channel - Dedicated Transport - STS-1 - facility termination per month | UITES | \$733.93 | \$966.49 | \$733.72 | \$1,088.67 | \$1,114.68 | \$692.52 | \$814.72 | \$944.40 | \$838.65 |
| INRC - 1st | UITES | \$858.02 | \$868.23 | \$856.62 | \$858.75 | \$861.17 | \$858.15 | \$857.29 | \$861.20 | \$858.26 |
| NRC - Add'l | UITES | \$524.50 | \$530.74 | \$523.64 | \$524.94 | \$526.42 | \$524.58 | \$524.05 | \$526.44 | \$525.25 |
| NRC - Incremental Charge - Manual Service Order - 1st | SOMAC | \$94.49 | \$95.61 | \$94.34 | \$94.57 | \$94.84 | \$94.50 | \$94.41 | \$94.84 | \$94.63 |
| NRC - Incremental Charge - Manual Service Order - Add'l | SOMAC | \$94.49 | \$95.61 | \$94.34 | \$94.57 | \$94.84 | \$94.50 | \$94.41 | \$94.84 | \$94.63 |
| Local Channel - Dedicated Transport | | | 1 | | | | 1 | · · | | |
| Local Channel - Dedicated Transport - 2-Wire VG | | | | | | | 1 | 1 | | |
| Monthly Recurring | ULDV2 | \$14.61 | \$18.02 | \$13.91 | \$22.26 | \$14.94 | \$17.83 | \$14.83 | \$16.83 | \$19.02 |
| NRC • 1st | ULDV2 | \$572.46 | \$477.33 | \$382.95 | \$597.14 | \$401.17 | \$565.31 | \$556.57 | \$554.00 | \$254.14 |
| NRC - Add'l | ULDV2 | \$92.07 | \$124.32 | \$62.40 | \$110.52 | \$66.35 | \$93.30 | \$90.19 | \$88.58 | \$28.96 |
| | SOMAC | \$45,12 | NA | \$18.94 | \$41.46 | \$29.54 | \$41.57 | \$598.80 | \$43.75 | \$33.65 |
| NRC - Incremental Charge - Manual Service Order - 1st | SOMAC | \$18.73 | NA NA | \$8.42 | NA | \$19.46 | \$27.39 | \$102.94 | \$13.55 | \$23.84 |
| NRC - Incremental Charge - Manual Service Order - Add1 | SOMAG | \$10.75 | | 40.72 | | 010.40 | | | | |
| Local Channel - Dedicated Transport - 4-Wire VG | ULDD6 | \$15.77 | \$19.01 | \$14.99 | \$23.38 | \$16.21 | \$19.03 | \$15.88 | \$18.05 | \$20.14 |
| Monthly Recurring | ULDD6 | \$15.77 | \$77.33 | \$368.44 | \$585.15 | \$407.11 | \$573.83 | \$565.05 | \$562.46 | \$257.05 |
| NRC - 1st | | | \$124.32 | \$308.44 | \$98.53 | \$68.61 | \$96.40 | \$93.16 | \$91.57 | \$30.34 |
| NRC - Add'l | ULDD6 | \$95.21 | | | | | \$90.40 | \$607.28 | \$43.64 | \$33.65 |
| NRC - Incremental Charge - Manual Service Order - 1st | SOMAC | \$45.12 | NA | \$18.94 | \$98.53 | \$29.54 | | | \$13.55 | \$23.84 |
| NRC - Incremental Charge - Manual Service Order - Add'l | SOMAC | \$18.73 | NA | \$8.42 | \$11.99 | \$19.46 | \$27.39 | \$105.94 | \$13.33 | <u>₽23.04</u> |
| Local Channel - Dedicated Transport - DS1 | | | | | - | | 600.04 | 805 CO | \$37.20 | \$40.27 |
| Monthly Recurring | TMECS | \$35.52 | \$44.35 | \$38.36 | \$43.80 | \$43.80 | \$38.91 | \$35.69 | | |
| NRC - 1st | TMECS | \$549.85 | \$246.50 | \$356.15 | \$538.95 | \$396.86 | \$588.53 | \$537.66 | \$534.81 | \$343.71 |

• •

BELLSOUTH/GNAPS RATES NETWORK ELEMENTS AND OTHER SERVICES TRANSPORT

| INRC - Add'l | TMECS | \$475.02 | \$230.49 | \$312.89 | \$464.94 | \$342.92 | \$501.32 | \$465.45 | \$462.81 | \$277.86 |
|--|-------|---------------|-----------------------|------------------------|-------------------|-------------------|--------------------|-------------------|-------------|----------------------------|
| NRC - Incremental Charge - Manual Service Order - 1st | SOMAC | \$91.22 | NA | \$44.22 | \$87.71 | \$61.82 | \$81.30 | \$623.92 | \$87.99 | \$23.51 |
| NRC - Incremental Charge - Manual Service Order - Add1 | SOMAC | NA | NA | NA | NA | NA | NA | \$467.22 | \$3.11 | \$21.75 |
| Local Channel - Dedicated Transport – DS3 | | | | | | | | | | |
| DS3 - per mile per month | 1L5NC | \$34.21 | \$30.65 | \$23.06 | \$34.00 | \$30.34 | NA | NA | \$44.13 | \$23.76 |
| DS3 - Facility Termination per month | ULDF3 | \$536.23 | \$598.84 | \$531.90 | \$635.09 | \$669.01 | NA | NA | \$582.93 | \$607.28 |
| NRC - 1st | ULDF3 | \$877.36 | \$884.71 | \$878.95 | \$858.75 | \$883.62 | \$858.15 | \$854.47 | \$856.96 | \$877.70 |
| NRC - Add'l | ULDF3 | \$540.46 | \$552.81 | \$542.61 | \$524.95 | \$545.50 | \$524.58 | \$521.23 | \$522.20 | \$540.32 |
| NRC - Incremental Charge - Manual Service Order - 1st | SOMAC | \$101.69 | NA | \$98.49 | NA | \$99.02 | NÄ | NA | NA | \$102.75 |
| NRC - Incremental Charge - Manual Service Order - Add'l | SOMAC | \$101.69 | NA | \$98.49 | NA | \$99.02 | NA | NA | NA | \$102.75 |
| Local Channel - Dedicated Transport STS-1 | | | | | | | | | | |
| STS-1 - per mile per month | 1L5NC | \$24.82 | \$27.61 | \$19.93 | \$30.04 | \$29.89 | \$38.98 | \$24.39 | \$29.97 | \$25.11 |
| STS-1 - Facility Termination per month | ULDFS | \$502.62 | \$681.61 | \$516.91 | \$610.64 | \$693.02 | \$531,39 | \$555.92 | \$556.66 | \$615.65 |
| NRC - 1st | ULDES | \$1,084.17 | \$1,097.06 | \$1,082.37 | \$1,085.09 | \$1,088.15 | \$1,084.33 | \$1,083.24 | \$1,088.19 | \$1,085.73 |
| NRC - Add'i | ULDFS | \$682.02 | \$690.14 | \$680.91 | \$682.61 | \$684.53 | \$682.13 | \$681.44 | \$684.56 | \$683.01 |
| NRC - Incremental Charge - Manual Service Order - 1st | SOMAC | \$96.08 | \$97.23 | \$95.93 | \$96.17 | \$96.44 | \$96.10 | \$96.00 | \$96.44 | \$96.22 |
| NRC - Incremental Charge - Manual Service Order - Add'I | SOMAC | \$96.08 | \$97.23 | \$95.93 | \$96.17 | \$96.44 | \$96.10 | \$96.00 | \$96.44 | \$96.22 |
| | | | | | | | | | | |
| DS3 Channelization (DS3 to DS1) | · | | | | | | | | | |
| per Channelized System per month | MQ3 | \$210.87 | \$213.22 | \$173.51 | \$236.32 | \$245.84 | \$229.30 | \$226.81 | \$204.07 | \$225.59 |
| NRC - 1st | MQ3 | \$355.25 | \$280.12 | \$284.43 | \$425.41 | \$259.76 | \$356.80 | \$351.95 | \$423.77 | \$265.08 |
| NRC - Add'l | MQ3 | \$245.86 | \$196.07 | \$199.98 | \$303.33 | \$182.64 | \$247.40 | \$243.76 | \$295.21 | \$185.94 |
| NRC -1sr - Disconnect | MQ3 | \$78.43 | \$64.06 | \$66.76 | NA | \$60.96 | \$79.94 | \$77.90 | NA | \$61.09 |
| NRC -Add1 - Disconnect | MQ3 | \$63.70 | \$52.60 | \$55.25 | NA | \$50.46 | \$65.20 | \$63.32 | NA | \$50.31 |
| NRC - Channel System - Incremental Cost - Manual Svc. Order -1st | SOMAC | \$28.44 | NA | \$21.61 | \$41.47 | \$19.74 | \$26.95 | \$28.13 | \$43.41 | \$21.71 |
| NRC - Channel System - Incremental Cost - Manual Svc. Order - Add'l | SOMAC | \$13.47 | NA | \$9.61 | NA | \$8.77 | \$11.98 | \$13.33 | \$15.36 | \$10.46 |
| NRC - Channel System - Incremenati Cost - Manual Svc. Order - Disconnect - 1st | SOMAC | \$18,46 | NA | \$13.61 | NA | \$12.43 | \$16.97 | \$18.26 | NA | \$14,21 |
| NRC - Channel System - Incremenati Cost - Manual Svc. Order - Disconnect - Add | SOMAC | \$1.50 | NA | NA | NA | NA | NA | \$1.48 | NA | \$1.46 |
| per Interface per month | 1PQE1 | \$4.53 | \$6.31 | \$7.13 | \$8.52 | \$7.55 | \$5.58 | \$4.61 | \$9.69 | \$3.91 |
| NRC - 1st | 1PQE1 | \$15.85 | \$13.39 | \$13.45 | \$15.86 | \$12.29 | \$15.85 | \$15.76 | \$15.54 | \$12.61 |
| NRC - Add1 | 1PQE1 | \$11,35 | \$9.59 | \$9.63 | \$11.36 | \$8.80 | \$11.35 | \$11.28 | \$11.13 | \$9.03 |
| DS1 Channelization (DS1 to DS0) | | | | | | | | | | |
| per Channelized System per month | MQ1 | \$139.58 | \$163.88 | \$137.97 | \$200.01 | \$209.87 | \$146.87 | \$177.72 | \$179.81 | \$165.21 |
| NRC - 1st | MQ1 | \$269.98 | \$208.64 | \$212.01 | \$302.82 | \$193.63 | \$271.52 | \$267.19 | \$304.00 | \$197.21 |
| NRC - Add'l | MQ1 | \$163.04 | \$126.61 | \$129.60 | \$184.20 | \$118.37 | \$164,56 | \$161.43 | \$178.92 | \$119.99 |
| NRC -1sr - Disconnect | MQ1 | \$34.88 | \$26.42 | \$28.95 | NA | \$26.44 | \$36.38 | \$34.55 | NA | \$25.66 |
| NRC -Add1 - Disconnect | MQ1 | \$21.32 | \$15.95 | \$18.43 | NA | \$16.83 | \$22.82 | \$21.14 | NA | \$15.81 |
| NRC - Channel System - Incremental Cost - Manual Svc, Order -1st | SOMAC | \$28.44 | NA | \$21.61 | \$41.47 | \$19.74 | \$26.95 | \$28.13 | \$43.41 | \$21.71 |
| NRC - Channel System - Incremental Cost - Manual Svc. Order -Add' | SOMAC | \$13.47 | NA | \$9.61 | \$11.99 | \$8.77 | \$11.98 | \$13.33 | \$15.36 | \$10.4 <u>6</u> \$14.21 |
| NRC - Channel System - Incremental Cost - Manual Svc. Order - Disconnect -1st | SOMAC | \$18.46 | NA | \$13.61 | NA | \$12.43 | \$16.97 | \$18.26 \$1.48 | NA NA | \$14.21 \$1.46 |
| NRC - Channel System - Incremental Cost - Manual Svc. Order - Disconnect -Add | SOMAC | \$1.50 | NA | NA | NA | NA | NA | \$1.40 | INA | 31.40 |
| DS1 Channization Interfaces | | *0 0 1 | 60.40 | £0.65 | £0.04 | 62.40 | 62.00 | 62.60 | \$3.36 | \$2.46 |
| per OCU-DP(data) card per month(2.4-64kbps) | 1D1DD | \$2.61 | \$3.13 | \$2.65 | \$2.94 \$15.86 | \$3.12 \$12.29 | \$2.86 \$15.85 | \$2.88 \$15.76 | \$15.54 | \$ <u>2.40</u> \$12.61 |
| NRC - 1st | 1D1DD | \$15.85 | \$13.39 | \$13.45 | | \$12.29 | \$15.65 \$11.35 | \$11.28 | \$15.54 | \$9.03 |
| NRC - Add'i | 1D1DD | \$11.35 | \$9.59 | \$9.63 | \$11.36 | | \$11.35 | \$1.64 | \$1.13 | \$1.25 |
| per VG card per month | 1D1VG | \$1.26 | \$1.78 | \$1.48 | \$1.40 | \$1.62 \$12.29 | \$15.85 | \$1.64 | \$15.54 | \$12.61 |
| NRC - 1st | 1D1VG | \$15.85 | \$13.39 | \$13.45 | \$15.86 | \$12.29 | \$15.85 | \$15.76 | \$15.54 | \$9.03 |
| NRC - Add1 | 1D1VG | \$11.35 | \$9.59 | \$9.63 | \$11.36 | 90.00 | + ə [[.35 | | 911.13 | 44.00 |
| | | + | <u> </u> | | | | <u> </u> | + | | t |
| DARK FIBER | 1L5DF | \$59.84 | \$55.35 | \$44.22 | \$64.64 | \$65.29 | \$70.35 | \$49.88 | \$72.45 | \$52.67 |
| Per four fiber strands, per route mile or fraction thereof, per month | | \$59.84 | \$55.35 \$1,715.61 | \$1.355.29 | \$2,304.00 | \$1,685,19 | \$2,389.99 | \$2,277.00 | \$2,406.00 | \$1,672.44 |
| NRC - Per each four-fiber dark fiber arrangement - 1st | 1LSDF | | \$622.68 | \$1,355.29 \$273.69 | \$740.93 | \$580.11 | \$804.32 | \$733.08 | \$765.30 | \$509.09 |
| NRC - Per each four-fiber dark fiber arrangement - Add'l | 1L5DF | \$835.08 | \$022.00 | \$213.09 | 1 9140.93 | 4300.11 | 1.004.32 | 1 4133.00 | 1. 01.00.00 | 0000.00 |

| DESCRIPTION | USOC | AL | FL | GA | KY | LA | MS | NC | SC | TN |
|--|-------|-------------|--------------|---------------|---------------------------------------|---------------|--------------|-------------|----------|----------|
| UNBUNDLED LOOP COMBINATIONS | | | | 1 | | | | | | |
| | | | | | | | | | | |
| Unbundled Loop/Port Combinations (Notes 4 & 5) | | | | 1 | | | | | | |
| | | | | 1 | | | | | | |
| UNBUNDLED LOOP BILLING USOC (REQUIRES ONE PER PORT) | UEPLX | This USOC t | o be used fo | r Unbundled L | oop when orc | tering Loop/P | ort Combinat | ion | | |
| | | | 1 | T | | | | | | |
| LOCAL NUMBER PORTABILITY (REQUIRES ONE PER PORT) | LNPCX | This USOC I | o he used fo | r Local Numbe | r Portability y | when ordering | Loop/Port C | ombinations | | |
| LOCAL NONBER FORTABILITY REQUIRES ONE FER FORT | | 1112 2000 | | | | | | | | |
| Zone 1 / Top 8 MSAs in BellSouth Region | | | | · | | | | | | |
| | | 1 | | | | | | | | |
| Currently Combined | | | | <u> </u> | | | | | | |
| Customers with less than 4 DS0 Equivalent | | | | | | | | | ••• | |
| 2-Wire Voice Grade Loop with 2-Wire Line Port | TBO | NA | NA | \$14.34 | NA | NA | NA | NA | NA | NA |
| RC - 2-Wire Voice Grade Loop with 2-Wire Line Port, Statewide | TBD | NA | NA | \$12.59 | NA | NA | NA | NA | NA | NA |
| RC - 2-Wire Voice Grade Loop with 2-Wire Line Port, Zone 1 (Note 6) | TBD | NA NA | NA | \$14.26 | NA | NA | NA | NA | NA | NA |
| RC - 2-Wire Voice Grade Loop with 2-Wire Line Port, Zone 2 (Note 6) | TBD | NA NA | NA NA | \$21.62 | NA | NA | NA | NA | NA | NA |
| RC - 2-Wire Voice Grade Loop with 2-Wire Line Port, Zone 3 (Note 6) | TBD | NA NA | NA | NA NA | NA | NA | NA | NA | NA | NA |
| RC - 2-Wire Voice Grade Loop with 2-Wire Line Port, Zone 4 (Note 6) | | | | NA | Note 1 | Note 1 | Note 1 | Note 1 | Note 1 | Note 1 |
| RC - 2- Wire Voice Grade Loop | UEPLX | Note 1 | Note 1 | NA NA | Note 1 | Note 1 | Note 1 | Note 1 | Note 1 | Note 1 |
| RC - Exchange Port - 2-Wire Line Port | TBD | Note 1 | Note 1 | | | \$10.00 | \$10.00 | \$10.00 | \$10.00 | \$10.00 |
| NRC - 2-Wire Voice Grade Loop/Line Port Combination - 1st, with change | USACC | \$10.00 | \$10.00 | \$2.01 | \$10.00 | \$10.00 | \$10.00 | \$10.00 | \$10.00 | \$10.00 |
| | | | | | A10.00 | \$10.00 | \$10.00 | \$10.00 | \$10.00 | \$10.00 |
| NRC - 2-Wire Voice Grade Loop/Line Port Combination - Add'l, with change | USACC | \$10.00 | \$10.00 | \$0.3108000 | \$10.00 | | | \$10.00 | \$10.00 | \$10.00 |
| NRC - 2-Wire Voice Grade Loop/Line Port Combination - 1st, no change | USAC2 | \$10.00 | \$10.00 | \$2.01 | \$10.00 | \$10.00 | \$10.00 | \$10.00 | \$10.00 | \$10.00 |
| NRC - 2-Wire Voice Grade Loop/Line Port Combination - Add'l, no change | USAC2 | \$10.00 | \$10.00 | \$0,3108000 | \$10.00 | \$10.00 | \$10.00 | \$10.00 | \$10.00 | \$10.00 |
| NRC - 2-Wire Voice Grade Loop/Line Port Combination - Subsequent | USASC | \$10.00 | \$10.00 | \$10.00 | \$10.00 | \$10.00 | \$10.00 | \$10.00 | \$10.00 | 310.00 |
| NRC - 2-Wire Voice Grade Loop/Line Port Combination - OSS LSR Charge, | | | l | | | | | | | |
| Electronic, per LSR received from the CLEC by one of the OSS interactive | | | | | | | | \$3.50 | \$3.50 | \$3.50 |
| Interfaces | SOMEC | \$3.50 | \$3.50 | \$3.50 | \$3.50 | \$3.50 | \$3.50 | \$3.50 | \$3.50 | \$3.50 |
| NRC - 2-Wire Voice Grade Loop/Line Port Combination - Incremental Cost - | | | | | | · · | | NA | NA | NA |
| Manual Svc.Order vs. Electronic - 1st | TBD | NA | NA | \$33.67 | NA | NA | NA | NA | NA | |
| NRC - 2-Wire Voice Grade Loop/Line Port Combination - Incremental Cost - | | | | | | | | | | NA |
| Manual Svc,Order vs. Electronic - Add1 | TBD | NA | NA | \$7.88 | NA | NA | NA | NA | NA | NA |
| NRC - 2-Wire Voice Grade Loop/Line Port Combination - Incremental Cost - | | | | 1 | | | | | | **** |
| Manual Svc.Order vs. Electronic | SOMAN | \$19.99 | \$19.99 | NA | \$19.99 | \$19.99 | \$19.99 | \$19.99 | \$19.99 | \$19.99 |
| | | | <u> </u> | | | | | | | |
| 2-Wire ISDN Digital Grade Loop with 2-wire ISDN Digital Port | | | | | | | | | | |
| RC - 2-Wire ISDN Digital Grade Loop | USL2X | \$19.08 | \$19.08 | \$19.08 | \$19.08 | \$19.08 | \$19.08 | \$19.08 | \$19.08 | \$18.32 |
| RC - Exchange Port - 2-Wire ISDN Line Side Port | UEPP8 | \$24.37 | \$24.37 | \$24.37 | \$24.37 | \$24.37 | \$24.37 | \$24.37 | \$24.37 | \$15.72 |
| NRC - 2-Wire ISDN Digital Grade Loop/2-wire ISDN Digital Port - 1st | | | | | | | | | | |
| conversion | USACB | \$174.35 | \$174.35 | \$174.35 | \$174.35 | \$174.35 | \$174.35 | \$174.35 | \$174.35 | \$117.23 |
| NRC - 2-Wire ISDN Digital Grade Loop/2-wire ISDN Digital Port - Add'i | | | | | | | | | | |
| conversion | USACB | \$174.35 | \$174.35 | \$174.35 | \$174.35 | \$174.35 | \$174.35 | \$174.35 | \$174.35 | \$117.23 |
| NRC - 2-Wire ISDN Digital Grade Loop/2-wire ISDN Digital Port - Non | | | 1 | 1. | | | | | _ مأمه ا | |
| Feature Subsequent Activity | USASB | \$286.15 | \$286.15 | \$286.15 | \$286.15 | \$286.15 | \$286.15 | \$286.15 | \$286.15 | \$212.88 |
| | | | i | | | | 1 | | | 1 |
| 4-Wire ISDN Digital Grade Loop with 2-wire ISDN Digital Port | | | | | | | | | | |
| RC - 4-Wire ISDN Digital Grade Loop | USL4P | \$62.71 | \$62.71 | \$62.71 | \$62.71 | \$62.71 | \$62.71 | \$62.71 | \$62,71 | \$61.74 |
| RC - Exchange Port - 4-Wire ISDN Digital Trunk Port | UEPPP | \$179.01 | \$179.01 | \$179.01 | \$179.01 | \$179.01 | \$179.01 | \$179.01 | \$179.01 | \$73.62 |
| NRC - 4-Wire ISDN Digital Grade Loop/2-wire ISDN Digital Trunk Port | | | | | | | 1 | | | |
| Combination - 1st conversion | USACP | \$481.51 | \$481.51 | \$481.51 | \$481.51 | \$481.51 | \$481.51 | \$481.51 | \$481.51 | \$328.53 |
| NRC - 4-Wire ISDN Digital Grade Loop/2-wire ISDN Digital Trunk Port | | | T | | | | | | | |
| Combination - Add1 conversion | USACP | \$481.51 | \$481.51 | \$481.51 | \$481.51 | \$481.51 | \$481.51 | \$481.51 | \$481.51 | \$328.53 |
| NRC - 4-Wire ISDN Digital Grade Loop/4-wire ISDN Digital Trunk Port | USASP | \$36.92 | \$36.92 | \$36.92 | \$36.92 | \$36.92 | \$36.92 | \$36.92 | \$36.92 | \$28.39 |
| NRC - 4-Wire ISDN Digital Grade Loop/4-wire ISDN Digital Trunk Port | | | 1 | 1 | · · · · · · · · · · · · · · · · · · · | | 1 | 1 | | |
| and the second sec | PR7TG | \$1.17 | \$1.17 | \$1.17 | \$1.17 | \$1.17 | \$1.17 | \$1.17 | \$1.17 | \$0.94 |

Attachment 2 Exhibit C Rates - Page 28

| NRC - 4-Wire ISDN Digital Grade Loop/4-wire ISDN Di | atel Trunk Port | | τ | 1 | · · | | | r · · | <u> </u> | |
|---|----------------------------|---------------------------------------|----------|-------------|----------|----------|---------------------------------------|----------|----------|----------|
| Combination - Subsequent Outward Telephone number | | \$28.17 | \$28.17 | \$28.17 | \$28.17 | \$28.17 | \$28.17 | \$28,17 | \$28.17 | \$22.36 |
| NRC - 4-Wire ISDN Digital Grade Loop/4-wire ISDN Di | | #20.17 | | #20.17 | 320.17 | 920.11 | 420.17 | +LU.11 | | 422.00 |
| Combination - Subsequent Inward Telephone Numbers | | \$56.33 | \$56.33 | \$56.33 | \$56.33 | \$56.33 | \$56.33 | \$56.33 | \$56.33 | \$44.71 |
| NRC - 4-Wire ISDN Digital Grade Loop/4-wire ISDN Di | | 400.00 | 400.00 | 400.00 | 400.00 | | | | | |
| Combination - Subsequent Service Order Per Order | USASP | \$255.25 | \$255.25 | \$255.25 | \$255.25 | \$255.25 | \$255.25 | \$255.25 | \$255.25 | \$189.76 |
| | 00/13/ | | \$200.20 | 4200.20 | | 4200.20 | 200.20 | ¥200.20 | | |
| All Other Loop/Port Combinations | TBD | TBN | TBN | Note 2 | TBN | TBN | TBN | TBN | TBN | TBN |
| | | | 1 | | | | | | | |
| Customers with 4 or more DS0 Equivalent | | | 1 | | | | | | 1 | |
| 2-Wire Voice Grade Loop with 2-Wire Line Port | TBD | Note 3 | Note 3 | Note 3 | Note 3 | Note 3 | Note 3 | Note 3 | Note 3 | Note 3 |
| | | | | | | | | 1 | | |
| All Other Loop/Port Combinations | твр | TBN | TBN | TBN | TBN | TBN | TBN | TBN | TBN | TBN |
| | | | 1 | | | | | | | |
| Not Currently Combined | | | 1 | | | | | | · | |
| Customers with less than 4 DS0 Equivalent | | | 1 | | · | | | | | |
| 2-Wire Voice Grade Loop with 2-Wire Line Port | | · · · · · · · · · · · · · · · · · · · | | 1 | | | | | | 1 |
| RC - 2-Wire Voice Grade Loop with 2-Wire Line Port, S | tatewide TBD | NA | NA | \$14.34 | NA | NA | NA | NA | NA | NA |
| RC - 2-Wire Voice Grade Loop with 2-Wire Line Port, Z | | NA | NA | \$12.59 | NA | NA | NA | NA | NA | NA |
| RC - 2-Wire Voice Grade Loop with 2-Wire Line Port, Z | | NA | NA | \$14.26 | NA | NA | NA | NA | NA | NA |
| RC - 2-Wire Voice Grade Loop with 2-Wire Line Port, Z | | NA | NA | \$21.62 | NA | NA | NA | NA | NA | NA |
| RC - 2-Wire Voice Grade Loop with 2-Wire Line Port, Z | | NA | NA | NA | NA | NA | NA | NA | NA | NA |
| RC - 2- Wire Voice Grade Loop | UEPLX | Note 3 | Note 3 | NA | Note 3 | Note 3 | Note 3 | Note 3 | Note 3 | Note 3 |
| RC - Exchange Port - 2-Wire Line Port | TBD | Note 3 | Note 3 | NA | Note 3 | Note 3 | Note 3 | Note 3 | Note 3 | Note 3 |
| NRC - 2-Wire Voice Grade Loop/Line Port Combination | - 1st, with change USACC | Note 3 | Note 3 | \$2.01 | Note 3 | Note 3 | Note 3 | Note 3 | Note 3 | Note 3 |
| | | _ | 1 | | | | · · · · · · · · · · · · · · · · · · · | | | |
| NRC - 2-Wire Voice Grade Loop/Line Port Combination | - Add'l, with change USACC | Note 3 | Note 3 | \$0.3108000 | Note 3 | Note 3 | Note 3 | Note 3 | Note 3 | Note 3 |
| NRC - 2-Wire Voice Grade Loop/Line Port Combination | - 1st, no change USAC2 | Note 3 | Note 3 | \$2.01 | Note 3 | Note 3 | Note 3 | Note 3 | Note 3 | Note 3 |
| NRC - 2-Wire Voice Grade Loop/Line Port Combination | - Add'l, no change USAC2 | Note 3 | Note 3 | \$0.3108000 | Note 3 | Note 3 | Note 3 | Note 3 | Note 3 | Note 3 |
| NRC - 2-Wire Voice Grade Loop/Line Port Combination | - Subsequent USASC | \$10.00 | \$10.00 | \$10.00 | \$10.00 | \$10.00 | \$10.00 | \$10.00 | \$10.00 | \$10.00 |
| NRC - 2-Wire Voice Grade Loop/Line Port Combination | - Incremental Cost - | | 1 | | | | | | | |
| Manual Svc.Order vs. Electronic - 1st | TBD | Note 3 | Note 3 | \$33.67 | Note 3 | Note 3 | Note 3 | Note 3 | Note 3 | Note 3 |
| NRC - 2-Wire Voice Grade Loop/Line Port Combination | - Incremental Cost - | | | | | | | | | |
| Manual Svc.Order vs. Electronic - Add'i | TBD | Note 3 | Note 3 | \$7.88 | Note 3 | Note 3 | Note 3 | Note 3 | Note 3 | Note 3 |
| | | | | | | | | | | |
| 2-Wire ISDN Digital Grade Loop with 2-wire ISDN D | gital Port | | | | | | | | | |
| RC - 2-Wire ISDN Digital Grade Loop | USL2X | \$19,08 | \$19.08 | \$19.08 | \$19.08 | \$19.08 | \$19.08 | \$19.08 | \$19.08 | \$18.32 |
| RC - Exchange Port - 2-Wire ISDN Line Side Port | UEPPB | \$24.37 | \$24.37 | \$24.37 | \$24.37 | \$24.37 | \$24.37 | \$24.37 | \$24.37 | \$15.72 |
| NRC - 2-Wire ISDN Digital Grade Loop/2-wire ISDN Di | ntal Port - 1st | | | | | | | | | |
| conversion | USACB | \$174.35 | \$174.35 | \$174.35 | \$174.35 | \$174.35 | \$174.35 | \$174.35 | \$174.35 | \$117.23 |
| NRC - 2-Wire ISDN Digital Grade Loop/2-wire ISDN Di | | | | | | | | | | |
| conversion | USACB | \$174.35 | \$174.35 | \$174.35 | \$174.35 | \$174.35 | \$174.35 | \$174.35 | \$174.35 | \$117.23 |
| NRC - 2-Wire ISDN Digital Grade Loop/2-wire ISDN Di | | | | | | | | | · | |
| Feature Subsequent Activity | USASB | \$286.15 | \$286,15 | \$286.15 | \$286.15 | \$286.15 | \$286.15 | \$286.15 | \$286.15 | \$212.88 |
| | | | | | | | | | | |
| 4-Wire ISDN Digital Grade Loop with 2-wire ISDN D | | | | | | | | | | |
| RC - 4-Wire ISDN Digital Grade Loop | USL4P | \$62.71 | \$62.71 | \$62.71 | \$62,71 | \$62.71 | \$62.71 | \$62.71 | \$62.71 | \$61.74 |
| RC - Exchange Port - 4-Wire ISDN Digital Trunk Port | UEPPP | \$179.01 | \$179.01 | \$179.01 | \$179.01 | \$179.01 | \$179.01 | \$179.01 | \$179.01 | \$73.62 |
| NRC - 4-Wire ISON Digital Grade Loop/2-wire ISON Di | r I | | | | | | | | | |
| Combination - 1st conversion | USACP | \$481.51 | \$481.51 | \$481.51 | \$481.51 | \$481.51 | \$481.51 | \$481.51 | \$481.51 | \$328.53 |
| NRC - 4-Wire ISDN Digital Grade Loop/2-wire ISDN Dig | | | | | | | | | | |
| Combination - Add1 conversion | USACP | \$481.51 | \$481.51 | \$481.51 | \$481.51 | \$481.51 | \$481.51 | \$481.51 | \$481.51 | \$328.53 |
| NRC - 4-Wire ISDN Digital Grade Loop/4-wire ISDN Di | | \$36.92 | \$36.92 | \$36.92 | \$36.92 | \$36.92 | \$36.92 | \$36.92 | \$36.92 | \$28.39 |
| NRC - 4-Wire ISDN Digital Grade Loop/4-wire ISDN Di | | | | | | | | | | |
| Combination - Subsequent Inward/2-way Telephone Nu | mbers PR7TG | \$1.17 | \$1.17 | \$1.17 | \$1.17 | \$1.17 | \$1.17 | \$1.17 | \$1.17 | \$0.94 |

| | · · · · · · · · · · · · · · · · · · · | | | | - | | | | | | r — |
|-----------|---|-------|---------------------------------------|--------------------|-----------------------|--------------------|--------------------|--------------------|--------------------|----------|----------------|
| ΠT | NRC - 4-Wire ISDN Digital Grade Loop/4-wire ISDN Digital Trunk Port | | | | | Ann 17 | ton 47 | #00.47 | # 20.47 | 600 47 | \$77.9F |
| | Combination - Subsequent Outward Telephone numbers | PR7TP | \$28.17 | \$28.17 | \$28.17 | \$28.17 | \$28.17 | \$28,17 | \$28,17 | \$28.17 | \$22.36 |
| IT I | NRC - 4-Wire ISDN Digital Grade Loop/4-wire ISDN Digital Trunk Port | | | | | Aca ao | | * 55 00 | #50 33 | \$56.33 | \$44.71 |
| | Combination - Subsequent Inward Telephone Numbers | PR7ZT | \$56,33 | \$56.33 | \$56.33 | \$56.33 | \$56.33 | \$56,33 | \$56.33 | 300.33 | 344./1 |
| | NRC - 4-Wire ISDN Digital Grade Loop/4-wire ISDN Digital Trunk Port | | | 1055 of | | | \$255.25 | \$255.25 | \$255.25 | \$255.25 | \$189.76 |
| Ш | Combination - Subsequent Service Order Per Order | USASP | \$255.25 | \$255.25 | \$255.25 | \$255.25 | \$255.25 | \$200.20 | \$255.25 | \$200.20 | \$105.70 |
| \square | | TRO | TBN | TBN | Note 2 | TBN | TBN | TBN | TBN | TBN | TBN |
| ┝┼╌╇ | All Other Loop/Port Combinations | TBD | IBN | IBN | Note 2 | IDIN | I DN | | | 1011 | |
| | | | | | | | | | | | |
| ++ | Customers with 4 or more DS0 Equivalent 2-Wire Voice Grade Loop with 2-Wire Line Port | TBD | Note 3 | Note 3 | Note 3 | Note 3 | Note 3 | Note 3 | Note 3 | Note 3 | Note 3 |
| + + | 2-wire voice Grade Loop with 2-wire Line Port | IBU | THOLE 5 | Note 5 | 11018 5 | 14010 0 | | 11010 0 | | | |
| ┟┼┯╋ | All Other Loop/Port Combinations | TBD | TBN | TBN | TBN | TBN | TBN | TBN | TBN | TBN | TBN |
| HH | An onler Loop Fort Combinations | 100 | 1011 | | | | | | | | |
| 111 11 | her MSAs in BellSouth Region | | · · · · · · · · · · · · · · · · · · · | | 1 | | | | | | |
| | rently Combined | | 1 | 1 | | | | | | | |
| H T | 2-Wire Voice Grade Loop with 2-Wire Line Port | | | | | | | | | | |
| H^{+} | RC - 2-Wire Voice Grade Loop with 2-Wire Line Port, Statewide | TBD | NA | NA | \$14.34 | NA | NA | NA | NA | NA | NA |
| | RC - 2-Wire Voice Grade Loop with 2-Wire Line Port, Zone 1 (Note 6) | TBD | NĂ | NA | \$12.59 | NA | NA | NA | NA | NA | NA |
| | RC - 2-Wire Voice Grade Loop with 2-Wire Line Port, Zone 2 (Note 6) | TBD | NA | ŇA | \$14.26 | NA | NA | NA | NA | NA | NA |
| | RC - 2-Wire Voice Grade Loop with 2-Wire Line Port, Zone 3 (Note 6) | TBD | NA | NA | \$21.62 | NA | NA | NA | NA | NA | NA |
| | RC - 2-Wire Voice Grade Loop with 2-Wire Line Port, Zone 4 (Note 6) | TBD | NA | NA | NA | NA | NA | NA | NĂ | NA | NA |
| TT | RC - 2- Wire Voice Grade Loop | UEPLX | Note 1 | Note 1 | NA | Note 1 | Note 1 | Note 1 | Note 1 | Note 1 | Note 1 |
| \square | RC - Exchange Port - 2-Wire Line Port | TBD | Note 1 | Note 1 | NA | Note 1 | Note 1 | Note 1 | Note 1 | Note 1 | Note 1 |
| | NRC - 2-Wire Voice Grade Loop/Line Port Combination - 1st, with change | USACC | \$10.00 | \$10.00 | \$2.01 | \$10.00 | \$10.00 | \$10.00 | \$10.00 | \$10.00 | \$10.00 |
| | | | | | | | | | **** | \$10.00 | \$10.00 |
| | NRC - 2-Wire Voice Grade Loop/Line Port Combination - Add'l, with change | USACC | \$10.00 | \$10.00 | \$0.3108000 | | \$10.00 \$10.00 | \$10.00 \$10.00 | \$10.00 \$10.00 | \$10.00 | \$10.00 |
| ╷╷╷╸┡ | NRC - 2-Wire Voice Grade Loop/Line Port Combination - 1st, no change | USAC2 | \$10.00 | \$10.00 | \$2.01 \$0.3108000 | \$10,00 \$10.00 | \$10.00 | \$10.00 | \$10.00 | \$10.00 | \$10.00 |
| 44 | NRC - 2-Wire Voice Grade Loop/Line Port Combination - Add'l, no change | USAC2 | \$10.00 | \$10.00 \$10.00 | \$10.00 | \$10.00 | \$10.00 | \$10.00 | \$10.00 | \$10.00 | \$10.00 |
| ┝┿╾╋ | NRC - 2-Wire Voice Grade Loop/Line Port Combination - Subsequent NRC - 2-Wire Voice Grade Loop/Line Port Combination - OSS LSR Charge, | USASC | \$10,00 | \$10.00 | \$10.00 | \$10.00 | 310,00 | #10.00 | \$10.00 | \$10.00 | \$10.00 |
| | Electronic, per LSR received from the CLEC by one of the OSS interactive | | | | | | | | | 1 | |
| | interfaces | SOMEC | \$3.50 | \$3.50 | \$3.50 | \$3.50 | \$3.50 | \$3.50 | \$3,50 | \$3.50 | \$3.50 |
| ┝┿╍╂ | NRC - 2-Wire Voice Grade Loop/Line Port Combination - Incremental Cost - | JOWEO | \$3.55 | | 40.00 | | 40.00 | | **!=* | | |
| | Manual Syc.Order vs. Electronic - 1st | TBD | NA | NA | \$33.67 | NA | NA | NA | NA | NA | NA |
| H | NRC - 2-Wire Voice Grade Loop/Line Port Combination - Incremental Cost - | 100 | | | | | 1 | | | | 1 |
| | Manual Syc.Order vs. Electronic - Add1 | TBD | NA | NA NA | \$7.88 | NA | NA | NA | NA | NA | NA |
| ┝┼╾┾ | INRC - 2-Wire Voice Grade Loop/Line Port Combination - Incremental Cost - | | 1 | | | | | | | | 1 |
| | Manual Svc.Order vs. Electronic | SOMAN | \$19.99 | \$19.99 | NA | \$19.99 | \$19.99 | \$19.99 | \$19.99 | \$19.99 | \$19.99 |
| H | | | | 1 | 1 | | | | | | |
| H | All Other Loop/Port Combinations | TBD | TBN | TBN | Note 2 | TBN | TBN | TBN | TBN | TBN | TBN |
| H | | | | | | | | | | L | |
| Not | Currently Combined | | | | | | | | | | |
| HΤ | 2-Wire Voice Grade Loop with 2-Wire Line Port | | | | | | | | | L | ļ |
| | RC - 2-Wire Voice Grade Loop with 2-Wire Line Port, Statewide | TBD | NA | NA | \$14.34 | NA | NA | NA | NA | I NA | NA |
| | RC - 2-Wire Voice Grade Loop with 2-Wire Line Port, Zone 1 (Note 6) | TBD | NA | NA | \$12.59 | NA | NA | NA | NA | NA | NA |
| | RC - 2-Wire Voice Grade Loop with 2-Wire Line Port, Zone 2 (Note 6) | TBD | NA | NA | \$14.26 | NA | NA | NA | NA | NA | NA |
| Π | RC - 2-Wire Voice Grade Loop with 2-Wire Line Port, Zone 3 (Note 6) | TBD | NA | NA | \$21.62 | NA | NA | NA | NA | NA | NA |
| \square | RC - 2-Wire Voice Grade Loop with 2-Wire Line Port, Zone 4 (Note 6) | TBD | NA | NA | NA | NA | NA | NA | NA | NA | NA |
| | RC - 2- Wire Voice Grade Loop | UEPLX | Note 3 | Note 3 | NA | Note 3 | Note 3 | Note 3 | Note 3 | Note 3 | Note 3 |
| | RC - Exchange Port - 2-Wire Line Port | TBD | Note 3 | Note 3 | NA NA | Note 3 | Note 3 | Note 3 | Note 3 | Note 3 | Note 3 |

USACC

USACC

USAC2

USAC2

USASC

Note 3

Note 3

Note 3 Note 3

\$10.00

Note 3

Note 3

Note 3

Note 3

\$10.00

\$2.01

\$0.3108000

\$2.01

\$0.3108000

\$10.00

Attachment 2 Exhibit C Rates - Page 30

Note 3

Note 3

Note 3

Note 3

\$10.00

Note 3

Note 3

Note 3

Note 3

\$10.00

Note 3

Note 3

Note 3

Note 3

\$10.00

Note 3

Note 3

Note 3

Note 3

\$10.00

Note 3

Note 3

Note 3

Note 3

\$10.00

Note 3

Note 3

Note 3

Note 3

\$10.00

RC - Exchange Port - 2-Wire Line Port

NRC - 2-Wire Voice Grade Loop/Line Port Combination - 1st, with change

NRC - 2-Wire Voice Grade Loop/Line Port Combination - Add'l. with change

NRC - 2-Wire Voice Grade Loop/Line Port Combination - 1st, no change

NRC - 2-Wire Voice Grade Loop/Line Port Combination - Subsequent

NRC - 2-Wire Voice Grade Loop/Line Port Combination - Add'l, no change

| BELLSOUTH/GNAPS RATES NETWORK ELEMENTS AND OTHER SERVICES LOOP/PORT COMBINATIONS | | | | | | | | | | | Attachment 2 Exhibit C Rates - Page 31 |
|--|-----|--------|--------|---------|--------|--------|--------|--------|--------|--------|--|
| NRC - 2-Wire Voke Grade Loop/Line Port Combination - Incremental Cost - Manual Svc.Order vs. Electronic - 1st | TBD | Note 3 | Note 3 | \$33.67 | Note 3 | |

i

.

| | RC - 2-Wire Voice Grade Loop/Line Port Combination - Incremental Cost - | | 1 | | 1 | 1 | T | | I | 1 | 1 |
|---------|--|-------|---------|---------|---------|---------------------------------------|----------|---------|---------|---------|--------|
| | anual Syc.Order vs. Electronic - Add'i | TBD | Note 3 | Note 3 | \$7.88 | Note 3 | Note 3 | Note 3 | Note 3 | Note 3 | Note 3 |
| | | | | 1 | | 1 | 1 | | | 1 | 1 |
| A | Other Loop/Port Combinations | TBD | TBN | TBN | Note 2 | TBN | TBN | TBN | ŤBN | TBN | TBN |
| | | | | | | | I | | | | |
| | | | | | Ι | | | | | | |
| ARKET | RATES (INCLUDING ALL VERTICAL FEATURES) | | | I | | | | | | | |
| Current | ly Combined | | | | | | } | 1 | | 1 | 1 |
| 2- | Wire Analog Line Port (Res., Bus.), per month | TBD | \$14.00 | \$14.00 | \$14.00 | \$14.00 | \$14.00 | \$14.00 | \$14.00 | \$14.00 | \$14.0 |
| 2- | Wire Analog Loop, per month | UEPLX | Note 3 | Note 3 | Note 3 | Note 3 | Note 3 | Note 3 | Note 3 | Note 3 | Note |
| N | RC Street | TBD | \$41.50 | \$41.50 | \$41.50 | \$41.50 | \$41.50 | \$41.50 | \$41.50 | \$41.50 | \$41.5 |
| | RC - 2-Wire Voice Grade Loop/Line Port Combination - Subsequent | USASC | \$10.00 | \$10.00 | \$10.00 | \$10.00 | \$10.00 | \$10.00 | \$10.00 | \$10.00 | \$10.0 |
| | RC - 2-Wire Voice Grade Loop/Line Port Combination - OSS LSR Charge, | | | 1 | | | | | 1 | | |
| | ectronic, per LSR received from the CLEC by one of the OSS interactive | | | | | 1 | | | | | |
| | erfac es | SOMEC | \$3.50 | \$3.50 | \$3.50 | \$3.50 | \$3.50 | \$3.50 | \$3.50 | \$3.50 | \$3.5 |
| | RC - Incremental Manual Service Order | SOMAN | \$19.99 | \$19,99 | \$19.99 | \$19.99 | \$19.99 | \$19.99 | \$19.99 | \$19.99 | \$19.9 |
| NI NI | RC - Incremental Manual Service Order Disconnect | TBD | \$20.00 | \$20.00 | \$20.00 | \$20.00 | \$20.00 | \$20.00 | \$20.00 | \$20.00 | \$20.0 |
| | | | | | | L | | | | | |
| | rently Combined | | | | | - | | | | | |
| | Wire Analog Line Port (Res., Bus.), per month | TBD | \$14.00 | \$14.00 | \$14.00 | \$14.00 | \$14.00 | \$14.00 | \$14.00 | \$14.00 | \$14.0 |
| | Wire Analog Loop, per month | UEPLX | Note 3 | Note 3 | Note 3 | Note 3 | Note 3 | Note 3 | Note 3 | Note 3 | Note |
| | RC | TBD | \$90.00 | \$90.00 | \$90.00 | \$90.00 | \$90.00 | \$90.00 | \$90.00 | \$90.00 | \$90.0 |
| | RC - 2-Wire Voice Grade Loop/Line Port Combination - Subsequent | USASC | \$10.00 | \$10.00 | \$10.00 | \$10.00 | \$10.00 | \$10.00 | \$10.00 | \$10.00 | \$10.0 |
| | RC - 2-Wire Voice Grade Loop/Line Port Combination • OSS LSR Charge | | 1 | 1 | 1 | 1 | 1 | 1 | 1 | 1 | í |
| | ectronic, per LSR received from the CLEC by one of the OSS interactive | | | | 1. | | | | | | |
| | erfaces | SOMEC | \$3.50 | \$3.50 | \$3.50 | \$3.50 | \$3.50 | \$3.50 | \$3.50 | \$3.50 | \$3.5 |
| | RC - Incremental Manual Service Order | SOMAN | \$19.99 | \$19.99 | \$19.99 | \$19.99 | \$19.99 | \$19.99 | \$19.99 | \$19.99 | \$19.9 |
| | RC - Incremental Manual Service Order Disconnect | TBD | \$20.00 | \$20.00 | \$20.00 | \$20.00 | \$20.00 | \$20.00 | \$20.00 | \$20,00 | \$20.0 |
| NOTES: | | | | l | | · · · · · · · · · · · · · · · · · · · | 1 | L | l | 1 | 1 |
| | the absence of ordered rates by a State Commission, the rates for | | 1 | | 1 | 1 | | | | | |
| | mently Combined combinations of loop and port network elements will be | | | | | 1 | 1 | ł | | | |
| | e sum of the stand alone recurring rates of the UNEs which make up the | | 1 | | | | 1 | | | | |
| co | mbinations. | | | | | 1 | | L | | ļ | |
| | | | | | L | | <u> </u> | | | L | Ļ |
| | r Georgia, on an interim basis, for those currently combined porvicop | | | | ł | | 1 | 1 | | | |
| | mbinate os defined by the Georgia Public Service Commission as not | | | | | | - | | | | |
| | rrently combined, the non-recurring and recurring rates for such UNE | | | | | | ł | | | | |
| | mbinations shall be the sum of the stand-alone non-recurring and | | | | | | | | | | |
| re | curring rates of the UNEs which make up the combinations. | | | | L | | <u> </u> | | | | |
| | here BellSouth is not required to provide combinations of loop/port network | | | | | ļ | 1 | | | ļ | L |
| 3 | ements, the rates for the 2-wire voice grade loop with 2-wire line port | |] | J | 1 |] | |] | | 1 | |
| | | | | | | | | | | | |
| | mbination will be as follows: the recurring charges will be the sum of the | | | | | | | | | 1. | |
| 1 | and-alone UNE loop rates and the Market Rates for the port as set forth in | | 1 | | | | | | | 1. | |
| | s Exhibit. The non-recurring charges associated with these combinations | | | | 1 | | | | | l t | } |
| an | e those non-recurring charges as set forth in this Exhibit under Market | | 1 | | | | - | | | | |
| R | ites. | | | L | | | <u> </u> | | | | |
| | | | 1 | | | | | | | L | L |
| | age and Common Transport rates associated with the stand-alone UNE | | 1 | | | | | 1 | | 1 | 1 |
| | rt elements will apply to all combinations of loop/port network elements. | | | | | |] | | | | |
| | | | | | | | 1 | } | | 1 | |
| 5 Th | e Extended Area Calling Plans set forth in the stand-alone UNE Port rates | | 1 | | | | 1 |] | | 1 |] |
| se | ction will apply to combinations of the loop/port network elements. | | | | | | | | | | |
| | | | | 1 | | | | | | | |
| 6 De | averaged rates by zone will be available, where indicated, effective May 1, | 2000. | 1 | 1 | 1 | | | | | | |
| | | | 1 | T | 1 | 1 | | | | 1 | } |

| DESCRIPTION | USOC | AL | FL | GA | KY | LA | MS | NC | sc | TN |
|--|-------|-----------------|----------|---------------|----------|----------|--------------|--------------|-----------|----------|
| Unbundled Loop / Transport Combinations | | | | | | | | | | |
| | | | | | | | | | | |
| Enhanced Extended Link ("EEL") | | | | | | | | | | |
| DEDICATED TRANSPORT - ALREADY COMBINED | | | | | | | | | | |
| Local Loop - 2-wire VG - per month | | | | | | | | | | |
| Statewide | UEAL2 | \$22.43 | \$17.00 | \$17.89 | \$23.35 | \$22.84 | \$25.05 | NA | \$26.25 | \$26.02 |
| Zone 1 (Note 1) | TBD | <u>NA</u> | NA | \$15.40 | NA | NA | NA | NA | NA | NA |
| Zone 2 (Note 1) | TBD | NA | NA | \$17.78 | NA | NA | NA | NA | NA | NA |
| Zone 3 (Note 1) | TBD | NA | NA | \$28.26 | NA | NA | NA | NA | NA | NA |
| Zone 4 (Note 1) | TBD | NA | NA | NA | NA | NA | NA | NA | NA | NA |
| Local Loop - 4-wire VG - per month | | + | | | | | | | | |
| Statewide | UEAL4 | \$30.00 | \$30,00 | \$26.58 | NA | \$31.52 | \$30.55 | \$27.20 | \$35.86 | \$18.00 |
| Zone 1 (Note 1) | TBD | NA | NA | \$22.88 | NA | | 330.55 NA | 321.20 NA | NA | NA |
| Zone 2 (Note 1) | 180 | NA | NA | \$26.42 | NA | NA | NA | NA | NA | NA |
| Zone 3 (Note 1) | TBD | NA | NA | \$41.99 | NA | NA | NÁ | NA | NA | NA NA |
| Zone 4 (Note 1) | TBD | NA | NA | NA | NA | NA | NA | NA | NA | NA |
| | | 1 | ····· | | | 1 | | | | 1 |
| Local Loop - 56kbps - per month | | | | | r | 1 | | | | |
| Statewide | UDL56 | \$34.15 | \$48.33 | \$29.92 | NA | \$35.58 | \$34.95 | \$40.12 | \$41.70 | \$42.23 |
| Zone 1 (Note 1) | TBD | NA | NA | \$26.44 | NA | NA | NA | NA | NA | NA |
| Zone 2 (Note 1) | TBD | NA | NA | \$30.53 | NA | NA | NA | NA | NA | NA |
| Zone 3 (Note 1) | TBD | NA | NA | \$48.53 | NA | NA | NA | NA | NA | NA |
| Zone 4 (Note 1) | TBD | NA | NA | NA | NA | NA | NA | NA | NA | NA |
| | | | | | | | | | | ļ |
| Local Loop - 64 kbps - per month | | | | | | | | | | |
| Statewide | UDL64 | \$34.15 | \$48.33 | \$29.22 | . NA | \$35.58 | \$34.95 | \$40.12 | \$41.70 | \$42.23 |
| Zone 1 (Note 1) | TBD | NA | NA | \$26.44 | NA | NA | NA | NA | NA | NA |
| Zone 2 (Note 1) | TBD | NA | NA | \$30.53 | NA · | NA | NA | NA NA | NA | NA NA |
| Zone 3 (Note 1) | TBD | NA NA | NA NA | \$48.53 NA | NA | NA | NA NA | NA | NA NA | NA NA |
| Zone 4 (Note 1) | TBD | NA | NA_ | NA | NA | NA . | NA | | <u>NA</u> | |
| Local Loop - DS1 - per month | | | | | | | | | | <u> </u> |
| Statewide | USLXX | \$64.65 | \$80.00 | \$60.88 | \$67.96 | \$72.86 | \$69.59 | \$151.50 | \$72.55 | TBO |
| Zone 1 (Note 1) | TBD | NA | NA | \$52.40 | NA | NA | NA | NA | NA | NA |
| Zone 2 (Note 1) | TBD | NA | NA | \$60.51 | NA | NA | NA | NA | NA | NA |
| Zone 3 (Note 1) | TBD | NA | NA | \$96.18 | NA | NA | NA | NA | NA_ | NA |
| Zone 4 (Note 1) | TBD | NA | NA | NA | NA | NA | NA | NA | NA | NA |
| | | | | | | | | | | |
| | | | | | | | | | | |
| Local Loop - DS3 - per Mile | 1L5ND | \$43.96 | \$40.01 | \$29.96 | \$43.69 | \$38,98 | \$54.39 | \$32.53 | \$56.71 | \$30.53 |
| Local Loop - DS3 - per Facility Termination | UE3PX | \$456.18 | \$470.83 | \$392.61 | \$436.95 | \$497.08 | \$427.81 | \$387.01 | \$510.30 | \$400.21 |
| | | | | | | | | | | |
| Local Loop - STS-1 - per Mile | 1L5ND | \$43.96 | \$40.01 | \$29.96 | \$43.69 | \$38.98 | \$54.39 | \$32.53 | \$56.71 | \$30.53 |
| Local Loop - STS-1 - per Facility Termination | UDLS1 | \$456.18 | \$470.83 | \$392.61 | \$436.95 | \$497.08 | \$427.81 | \$387.01 | \$510.30 | \$400.21 |
| | | | | | | | | | | |
| Local Channel - Dedicated - 2-Wire VG per month | ULDV2 | \$14.61 | \$18.02 | \$16.28 | \$22.26 | \$14.94 | \$17,83 | \$14.83 | \$16.83 | \$19.02 |
| | | | | | 100 00 | | A40.00 | | | |
| Local Channel - Dedicated - 4-Wire VG per month | ULDV4 | \$15.77 | \$19.01 | \$17.18 | \$23.38 | \$16.21 | \$19.03 | \$15.88 | 18.05 | \$20.14 |
| Local Channel - Dedicated - DS1 per month | TMECS | \$35.52 | \$44.35 | \$38.57 | \$43.80 | £42.90 | \$38.91 | \$35.69 | | |
| Locar Citarinet - Dedicated - DST per month | IMEGS | \$33.5 <u>2</u> | 344,30 | 330.31 | 343.8V | \$43.80 | \$30.91 | \$33.68 | | I |
| Local Channel - Dedicated - DS3 - per mile per month | 1L5NC | \$34.21 | \$30.65 | \$23.06 | \$34.00 | \$30.34 | NA | NA | \$44.13 | \$23.76 |
| Local Channel - Dedicated - US3 - per mile per month | ULDF3 | \$536.23 | \$598.84 | \$531.90 | \$635.09 | \$669.01 | \$526.67 | \$499.09 | \$582.93 | \$607.28 |
| | 02010 | | | 9001.00 | 40.55.03 | 4003.01 | 9920.01 | 9133.03 | | |
| Local Channel - Dedicated - STS-1 - per mile per month | 1L5NC | \$24.82 | \$27.61 | \$19,93 | \$30.04 | \$29.89 | \$38.98 | \$24.39 | \$29.97 | \$25.11 |
| | | | | | | | | | | |

| Attachment 2 |
|-----------------|
| Exhibit C |
| Rates - Page 34 |

| | | | | | | | | Aca4 00 | | A.C.C. 00 | COLE DE |
|-----------------|---|-------|----------------|---------------------|----------------------|-----------------------|--------------------|-------------------|-----------------------|-----------------|----------------------|
| IL. | Local Channel - Dedicated - STS-1 - Facility Termination per month | ULDS1 | \$502.62 | \$681.61 | \$516.91 | \$610.64 | \$693.02 | \$531.39 | \$555.92 | \$556.66 | \$615.65 |
| | | | | | | | | * ** | | \$0.04 | \$0.02 |
| | Interoffice Channel - Dedicated - 2-Wire VG - per mile per month | 1L5XX | \$0.03 | NA | \$0.02 \$17.07 | \$0.03 \$27.66 | \$0.04 \$19.10 | \$0.03 \$21.33 | \$0.03 \$18.01 | \$0.04 | 5 18.33 |
| μ_ | Interoffice Channel - Dedicated - 2-Wire VG - Facility Termination per month | 01172 | \$18.49 | NA | \$17.U/ | <u>⇒∠1.00</u> | \$19.10 | φ21.00 | | φ <u></u> 21.72 | 9 10.35 |
| H | Interoffice Channel - Dedicated - DS0 - 56kbps - per mile per month | 1L5XX | \$0.04 | \$0.03 | \$0.02 | \$0.03 | \$0.04 | \$0.03 | \$0.03 | \$0.04 | \$0.17 |
| ⊬⊢ | Interoffice Channel - Dedicated - DS0 - 56 kbps - per mar per month | U1TD5 | \$17.81 | 21.33 | \$16.45 | \$26.95 | \$18.37 | \$20.64 | \$17.40 | 20.71 | \$17.74 |
| H- | Interoffice Channel - Dedicated - DSU - 56 kops - Pacifity Termination per month | 01105 | 317.01 | 21.33 | \$10.45 | 920.00 | \$10.01 | | | 20.7 1 | |
| H- | | 1L5XX | \$0.04 | \$0.03 | \$0.02 | \$0.03 | \$0.04 | \$0.03 | \$0.03 | \$0.04 | \$0.17 |
| $H \rightarrow$ | Interoffice Channel - Dedicated - DS0 - 64kbps - per mile per month Interoffice Channel - Dedicated - DS0 - 64 kbps - Facility Termination per month | U1TD6 | \$17.81 | 21.33 | \$16.45 | \$26.95 | \$18.37 | \$20.64 | \$17.40 | 20.71 | \$17.74 |
| ⊢ | Interomice Channel - Dedicated - DSU - 64 kbps - Pacially Termination per month | 01100 | 3,7.01 | | \$10.45 | \$20.55 | 910.97 | | - | | |
| -+ | | 1L5XX | \$0.69 | \$0.60 | \$0.31 | \$0.45 | \$0.78 | \$0.66 | \$0.58 | \$0.76 | \$0.35 |
| ⊢ | Interoffice Channel - Dedicated - DS1 - per mile per month Interoffice Channel - Dedicated - DS1 - Facility Termination per month | U1TF1 | \$79.69 | \$99.79 | \$63.39 | \$55.05 | \$93.40 | \$74.40 | \$71.32 | \$94,98 | \$75.83 |
| H | Interonice Channel - Debicated - DST - Facility remination per month | 01111 | 313.05 | | 400.00 | 400.00 | 000.70 | | | | |
| -+ | | 1L5XX | \$11.93 | \$10.25 | \$6.46 | \$12.06 | \$16.15 | \$13.48 | \$11.62 | \$19,14 | \$6.88 |
| H | Interoffice Channel - Dedicated - DS3 - per mile per month | U1TF3 | 736.6 | 994.83 | \$717.60 | \$1,112.02 | \$1,131.09 | \$686.84 | \$815.01 | \$904.49 | \$840.61 |
| \square | Interoffice Channel - Dedicated - DS3 - Facility Termination per month | OTIF3 | 130.0 | 334.03 | 3/1/.00 | JI, (12.02 | | 0000.01 | | | |
| H- | | | | | | | | | | | |
| | | | 644 0 2 | E40.05 | 87 07 | 642.06 | \$16,15 | \$13.48 | \$11.62 | \$19,14 | \$6.88 |
| \vdash | Interoffice Channel - Dedicated - STS-1 - per mile per month | 1L5XX | \$11.93 | \$10.25 \$966.49 | \$7.07 \$733.72 | \$12.06 \$1.088.67 | \$1,114.68 | \$692.52 | \$814.72 | \$944.40 | \$838.65 |
| ЦĻ | Interoffice Channel - Dedicated - STS-1 - Facility Termination per month | UITES | \$733.93 | 5966.49 | \$133.1Z | \$1,088.67 | 31,114.00 | 3032.32 | - 30 14.72 | 3944.40 | |
| Ц | | | | 6949.99 | 0000.01 | \$236.32 | \$245.84 | \$229,30 | \$226.81 | \$204.07 | \$225.59 |
| μ_ | DS3 Channelized System per month | MQ3 | \$210.87 | \$213.22 | \$202.91 \$0.67 | \$8.52 | \$245.84 \$7.55 | \$5.58 | \$4.61 | \$9.69 | \$3.91 |
| 4 | DS3 Interface per month (DS1 COCI) | 1PQE1 | \$4.53 | \$6.31 | 30.07 | 36.32 | \$1.00 | 30.00 | 34.01 | \$9.05 | |
| 4- | | | | 6 460.00 | \$137.97 | \$200.01 | \$209.87 | \$146.87 | \$177.72 | \$179.81 | \$165.21 |
| 4- | DS1 Channelized System per month | MQ1 | \$139.58 | \$163.88 | | \$2.94 | \$3.12 | \$2.86 | \$2.88 | \$3.36 | \$2.46 |
| H- | OCU-DP(data) interface card per month (2.4-64kbs) | 1D1DD | \$2.61 | \$3.13 \$1.78 | \$1.06 \$2.20 | \$2.94 | \$1.62 | \$1.45 | \$1.64 | \$1.93 | \$1,25 |
| | VG interface card per month (DS0) | 1D1VG | \$1.26 | | \$2.20 | \$1.4U | | 31.40 | 31.04 | \$1.55 | <u> </u> |
| Н_ | | | | | | | | | | | |
| Ц | NRC - All Existing UNE Combination "Switch As Is" Conversion Charge | | 654.00 | fco 70 | 674.04 | \$54.00 | \$54,23 | \$54.09 | \$114.00 | \$54,26 | \$54.13 |
| Ц_ | NRC - "Switch As Is" Conversion Charge - 1st | UNCCC | \$54.03 | \$63.73 | \$71.04 | \$54.09 | | \$32.16 | \$32.10 | \$32.25 | \$32.17 |
| ЦL | NRC - "Switch As is" Conversion Charge - Add1 | UNCCC | \$32.11 | \$33.10 | \$39.60 | \$32.16 | \$32.24 | <u></u> | - 32. 10 | \$32.20 | 332.11 |
| 4 | (NRC rates above, if not ordered, are subject to true-up.) | | | | | | | | | | |
| Ш | Febrerari Sciendri (1861) | | | L | | | | | | · · · | + |
| Ш | 2-wire VG Loop/DS1 Interoffice Channel - Dedicated Transport EEL | | | | . | | | | | | F00 07 |
| Ш | 2-wire VG Loop per month, statewide | MQ3 | \$22.43 | \$17.00 | \$17.89 | \$23.35 | \$22.84 | \$25.05 | \$19.57 | \$26.25 | \$26.02 |
| Ш | 2-wire VG Loop per month, Zone 1 (Note 1) | TBD | NA | NA | \$15.40 | NA | NA | NA | NA | NA NA | NA NA |
| Ш | 2-wire VG Loop per month, Zone 2 (Note 1) | TBD | NA | NA | \$17.78 | NA | NA | NA | NA | | NA NA |
| L | 2-wire VG Loop per month, Zone 3 (Note 1) | TBD | NA | NA | \$28.26 | NA | NA | NA | NA | NA | NA NA |
| ЦĻ | 2-wire VG Loop per month, Zone 4 (Note 1) | TBD | NA | NA | NA | NA | NA | NA | NA | NA | NA |
| 11 | | | | | | | | | | | |
| | DS1 Interoffice Channel - Dedicated Transport EEL - Per Mile per month | 1L5XX | \$0.69 | \$0.60 | \$0.31 | \$0.45 | \$0.78 | \$0.66 | \$0.58 | \$0.76 | \$0.35 |
| | DS1 Interoffice Channel - Dedicated Transport EEL - Facility Termination per mont | U1TF1 | \$79.69 | \$99.79 | \$63.39 | \$55.05 | \$93.40 | \$74.40 | \$71.32 | \$94.98 | \$75.83 |
| | DS1 Channelization System per system per month | MQ1 | \$139.58 | \$163.88 | \$137.97 | \$200.01 | \$209.87 | \$146.87 | \$177.72 | \$179.81 | \$165.21 |
| L | DS1 Channelization Interface -VG per month | 1PQE1 | \$4.53 | \$6.31 | \$2.20 | \$8.52 | \$7.55 | \$5.58 | \$4.61 | \$9.69 | \$3.91 |
| I | NRC - Switch As Is - EEL- 1st | UNCCC | \$14.37 | \$16.86 | \$12.97 | \$16.86 | \$12.70 | \$15.41 | \$16.86 | \$28.87 | \$16.86 |
| | NRC - Switch As Is - EEL - Add'i | UNCCC | \$13.33 | \$15.48 | \$11.27 | \$15.48 | \$11.10 | \$13.33 | \$15.48 | \$28.35 | \$15.48 |
| L | NRC - Switch As is - EEL - Disconnect - 1st | UNCCC | \$15.21 | \$13.92 | \$12.61 | \$13.92 | \$12.66 | \$15.21 | \$13.92 | TBA | \$13.92 |
| | NRC - Switch As Is - EEL - Disconnect - Add1 | UNCCC | \$15.21 | \$13.92 | \$12.61 | \$13.92 | \$12.66 | \$15.21 | \$13.92 | TBA | \$13.92 |
| Π | NRC - Switch As Is - EEL - Manual vs. Elect - 1st | SOMAC | \$56.43 | \$51.31 | \$45.46 | \$51.31 | \$42.70 | \$55.41 | \$51.31 | \$56.54 | \$51.31 |
| | NRC - Switch As Is - EEL- Manual vs. Elect - Add' | SOMAC | \$19.15 | \$17.56 | \$15.72 | \$17.56 | \$14.77 | \$19,16 | \$17.56 | \$19.02 | \$17.56 |
| | | | | Orlando, | | | l I | | Greensboro | | |
| E L | | | | Miami, Ft | | | New | | Charlotte | | |
| | | | | | | 1 | Orleans LA | | NC | | NashvilleTN |
| | INTERIM NRCs FOR NEW EEL SUBJECT TO TRUE-UP: | | | Laud FL | | | Unleans DA | | | | |
| | INTERIM NRCs FOR NEW EEL SUBJECT TO TRUE-UP: | SOMAC | NA | \$195.00 | \$157.33 | NA | \$190.74 | NA | NA | NA | \$247.97 |
| | NRC - 2-wre VG Loop - 1st | SOMAC | NA NA | | \$157.33 \$120.74 | NA NA | | NA | NA NA | NA | \$247.97 \$195.72 |
| | | | | \$195.00 | | | \$190.74 | | NA | | \$247.97 |

| | RC - DS1 Channelization System - 1st | SOMAC | NA | \$235.06 | \$240.96 | NA | \$220.07 | NA | \$301.74 | NA | \$222.87 |
|--------------|--|---|---|---|--|--|--|--|---|--|---|
| +++- | RC - DS1 Channelization System - Add'i | SOMAC | NA | \$142.56 | \$148.03 | NA | \$135.20 | NA NA | \$182.57 | NA | \$135.80 |
| ++- | RC - DS1 Channelization System - VG Interface - 1st | SOMAC | NA | \$13.39 | \$13.45 | NA | \$135.20 | NA NA | | NA | |
| ++ | RC - DS1 Channelization System - VG Interface - Add'l | SOMAC | NA | \$9.59 | \$9.63 | NA NA | | | \$15.76 \$11.28 | NA NA | \$12.61 |
| | re VG Loop/DS1 Interoffice Channel - Dedicated Transport EEL | SOMAC | NA NA | \$9.59 | \$9.03 | NA | \$8.80 | NA | 311.28 | NA | \$9.03 |
| | | | | | | | | | | | |
| ++- | wire VG Loop, per month, statewide | UEAL4 | \$30.00 | \$30.00 | \$26.58 | NA | \$31.52 | \$30.55 | \$27.20 | \$35.86 | \$18.00 |
| | i i i i i i i i i i i i i i i i i i i | | | | | | | | | | |
| | wire VG Loop, per month, Zone 1 (Note 1) | TBD | NA | NA | \$22.88 | NA | NA | NA | NA | NA | NA |
| | wre VG Loop, per month, Zone 2 (Note 1) | TBD | NA | NA | \$26.42 | NA | NA | NA | NA | NA | NA |
| 11. | wire VG Loop, per month, Zone 3 (Note 1) | TBD | NA | NA | \$41,99 | NA | NA | NA | NA | NA | NA |
| | wre VG Loop, per month, Zone 4 (Note 1) | TBD | NA | NA | NA | NA | NA | NA | NA | NA | NA |
| | S1 Interoffice Channel - Dedicated Transport EEL - Per Mile per month | 1L5XX | \$0.69 | \$0.60 | \$0.31 | \$0.45 | \$0.78 | \$0.66 | \$0.58 | \$0.76 | \$0.35 |
| | S1 Interoffice Channel - Dedicated Transport EEL - Facility Termination per mon | U1TF1 | \$79.69 | \$99,79 | \$63.39 | \$55.05 | \$93.40 | \$74.40 | \$71.32 | \$94.98 | \$75.83 |
| | \$1 Channelization System per system per month | MQ1 | \$139.58 | \$163.88 | \$137.97 | \$200.01 | \$209.87 | \$146.87 | \$177.72 | \$179.81 | \$165,21 |
| | S1 Channelization Interface -VG per month | 1D1VG | \$1.26 | \$1.78 | \$2.20 | \$1.40 | \$1.62 | \$1.45 | \$1.64 | \$1.93 | \$1.25 |
| | RC - Switch As Is - EEL- 1st | UNCCC | \$14.37 | \$16.86 | \$12.97 | \$16.86 | \$12.70 | \$15.41 | \$16.86 | \$28.87 | \$16.86 |
| | RC - Switch As Is - EEL - Add'I | UNCCC | \$13.33 | \$15.48 | \$11.27 | \$15.48 | \$11.10 | \$13,33 | \$15.48 | \$28.35 | \$15.48 |
| | RC - Switch As is - EEL - Disconnect - 1st | UNCCC | \$15.21 | \$13.92 | \$12.61 | \$13.92 | \$12.66 | \$15.21 | \$13.92 | TBA | \$13.92 |
| ++ | RC - Switch As Is - EEL - Disconnect - Add1 | UNCCC | \$15.21 | \$13.92 | \$12.61 | \$13.92 | \$12.66 | \$15.21 | \$13.92 | TBA | \$13.92 |
| | RC - Switch As Is - EEL - Manual vs. Elect - 1st | SOMAC | \$56.43 | \$51.31 | \$45.46 | \$51.31 | \$42.70 | \$55.41 | \$51.31 | \$56.54 | \$51.31 |
| ++ | RC - Switch As Is - EEL- Manual vs. Elect - Add'I | SOMAC | \$19.15 | \$17.56 | \$15.72 | \$17.56 | \$14.77 | \$19.16 | \$17,56 | \$19.02 | \$17.56 |
| ++ | | JONAG | | Orlando, | 313.72 | 911.00 | | \$13.10 | Greensboro | \$15.02 | \$17.50 |
| | | | | Miami, Ft | | | New | | Chariotte | | |
| | ITERIM NRCs FOR NEW EEL SUBJECT TO TRUE-UP; | | | | | | | | | | |
| ++ | RC 4-wreVG Loop - 1st | SOMAC | NA | Laud FL \$141.00 | | | Orleans LA | | NC | | NashvilleTN |
| + + | | | | | \$260.11 | NA | \$334.69 | NA | \$141.50 | NA | \$113,50 |
| +-+- | RC 4-wreVG Loop - Add'l | SOMAC | NA | \$43.00 | \$213.21 | NA | \$243.53 | NA | \$82.80 | NA | \$86.00 |
| +-+- | RC - DS1 - Interoffice Channel - Facility Termination - 1st | SOMAC | NA | \$45.91 | \$166.01 | NA | \$186.69 | NA | \$256.40 | NA | \$195.68 |
| +-+ | RC - DS1 - Interoffice Channel - Facility Termination - Add'i | SOMAC | NA | \$44.18 | \$130.69 | NA | \$149.23 | NA | \$202.67 | NA | \$156.47 |
| -{}- | RC - DS1 Channelization System - 1st | SOMAC | NA | \$235.06 | \$240.96 | NA | <u>NA</u> | NA | \$301.74 | NA | \$222.87 |
| ++ | RC - DS1 Charmelization System - Add'l | SOMAC | NA | \$142.56 | \$148.03 | NA | NA | NA | \$182.57 | NA | \$135.80 |
| + | RC - DS1 Channelization System - Interface VG - 1st | SOMAC | NA | \$13,39 | \$13.45 | NA | \$12.29 | NA | \$15.76 | NA | \$12.61 |
| | | | 1 | [| | | 1 1 | | 1 1 | | 1 |
| | RC - DS1 Channelization System - Interface VG - Add1 | SÓMAC | NA | \$9.59 | \$9.63 | NA | \$8.80 | NA | \$11.28 | NA | \$9.03 |
| 4 | e 56 kbps Loop/DS1 Interoffice Channel - Dedicated Transport EEL | | 1 | | | | | | | | |
| | wre 56 kbps Loop, per month, statewide | UNCD5 | \$34.15 | \$48.33 | \$30.72 | NA | \$35.58 | \$34.95 | \$40.12 | \$41,70 | \$42.23 |
| | wre 56 kbps Loop, per month, Zone 1 (Note 1) | TBD | NA | NA | \$26.44 | NA | NA | NA | NA | NA | NA |
| | wre 56 kbps Loop, per month, Zone 2 (Note 1) | TBD | NA | NA | \$30.53 | NA | NA | NA | NÁ | NA | NA |
| | wre 56 kbps Loop, per month, Zone 3 (Note 1) | TBD | NA | NA | \$48.53 | NA | NA | NA | NA | NA | NA |
| | wre 56 kbps Loop, per month, Zone 4 (Note 1) | TBD | NA | NA | NA | NA | NA | NA | NA | NA | NA |
| | S1 Interoffice Channel - Dedicated Transport EEL - Per Mile per month | 1L5XX | \$0.69 | \$0.60 | \$0.31 | \$0.45 | \$0,78 | \$0.65 | \$0.58 | \$0.76 | \$0.35 |
| TT | S1 Interoffice Channel - Dedicated Transport EEL - Facility Termination per mon | UNCB1 | \$79.69 | \$99.79 | \$63.39 | \$55.05 | \$93.40 | \$74.40 | \$71.32 | \$94.98 | \$75.83 |
| | S1 Channelization System per system per month | UNCN1 | \$139.58 | \$163.88 | \$137.97 | \$200.01 | \$209.87 | \$146.87 | \$177.72 | \$179.81 | \$165.21 |
| | S1 Channelization Interface - OCU-DP per month | UNC1D | \$4.53 | \$6.31 | \$2.20 | \$8.52 | \$7.55 | \$5.58 | \$4.61 | \$9.69 | \$3.91 |
| | RC - Switch As Is - EEL- 1st | UNCCC | \$14.37 | \$16.86 | \$12.97 | \$16.86 | \$12.70 | \$15.41 | \$16.86 | \$28.87 | \$16.86 |
| 1 1 | | | | | | | | | | \$28.35 | \$15.48 |
| <u>+-</u> +- | RC - Switch As Is - EEL - Add'l | | | \$15.48 | \$11.27 | \$15.48 | 1 311 10 1 | \$13.33 | 1 \$1548 | | |
| | RC - Switch As Is - EEL - Add'I | UNCCC | \$13.33 | \$15.48 \$13.92 | \$11.27 \$12.61 | \$15.48 \$13.92 | \$11.10 \$12.66 | \$13.33 | \$15.48 | | |
| | RC - Switch As Is - EEL - Add'l RC - Switch As Is - EEL - Disconnect - 1st | | \$13.33 \$15.21 | \$13.92 | \$12.61 | \$13.92 | \$12.66 | \$15.21 | \$13.92 | TBA | \$13.92 |
| | RC - Switch As Is - EEL - Add'l RC - Switch As Is - EEL - Disconnect - 1st RC - Switch As Is - EEL - Disconnect - Add1 | | \$13.33 \$15.21 \$15.21 | \$13.92 \$13.92 | \$12.61 \$12,61 | \$13.92 \$13.92 | \$12.66 \$12.66 | \$15.21 \$15.21 | \$13.92 \$13.92 | TBA TBA | \$13.92 \$13.92 |
| | RC - Switch As Is - EEL - Add'I RC - Switch As Is - EEL - Disconnect - 1st RC - Switch As Is - EEL - Disconnect - Add1 RC - Switch As Is - EEL - Disconnect - Add1 | UNCCC UNCCC UNCCC SOMAC | \$13.33 \$15.21 \$15.21 \$556.43 | \$13.92 \$13.92 \$51.31 | \$12.61 \$12.61 \$45.46 | \$13.92 \$13.92 \$51.31 | \$12.66 \$12.66 \$42.70 | \$15.21 \$15.21 \$55.41 | \$13.92 \$13.92 \$51.31 | TBA TBA \$56.54 | \$13.92 \$13.92 \$51.31 |
| | RC - Switch As Is - EEL - Add'l RC - Switch As Is - EEL - Disconnect - 1st RC - Switch As Is - EEL - Disconnect - Add1 | | \$13.33 \$15.21 \$15.21 | \$13.92 \$13.92 \$51.31 \$17.56 | \$12.61 \$12,61 | \$13.92 \$13.92 | \$12.66 \$12.66 | \$15.21 \$15.21 | \$13.92 \$13.92 \$51.31 \$17.56 | TBA TBA | \$13.92 \$13.92 |
| | RC - Switch As Is - EEL - Add'I RC - Switch As Is - EEL - Disconnect - 1st RC - Switch As Is - EEL - Disconnect - Add1 RC - Switch As Is - EEL - Disconnect - Add1 | UNCCC UNCCC UNCCC SOMAC | \$13.33 \$15.21 \$15.21 \$556.43 | \$13.92 \$13.92 \$51.31 \$17.56 Orlando, | \$12.61 \$12.61 \$45.46 | \$13.92 \$13.92 \$51.31 | \$12.66 \$12.66 \$42.70 \$14.77 | \$15.21 \$15.21 \$55.41 | \$13.92 \$13.92 \$51.31 \$17.56 Greensboro | TBA TBA \$56.54 | \$13.92 \$13.92 \$51.31 |
| | RC - Switch As Is - EEL - Add'I RC - Switch As Is - EEL - Disconnect - 1st RC - Switch As Is - EEL - Disconnect - Add1 RC - Switch As Is - EEL - Manual vs. Elect - 1st RC - Switch As Is - EEL - Manual vs. Elect - Add'I | UNCCC UNCCC UNCCC SOMAC | \$13.33 \$15.21 \$15.21 \$55.43 | \$13.92 \$13.92 \$51.31 \$17.56 Orlando, Miami, Ft | \$12.61 \$12.61 \$45.46 | \$13.92 \$13.92 \$51.31 | \$12.66 \$12.66 \$42.70 \$14.77 New | \$15.21 \$15.21 \$55.41 | \$13.92 \$13.92 \$51.31 \$17.56 Greensboro Charlotte | TBA TBA \$56.54 | \$13.92 \$13.92 \$51.31 \$17.56 |
| | RC - Switch As Is - EEL - Add'I RC - Switch As Is - EEL - Disconnect - 1st RC - Switch As Is - EEL - Disconnect - Add'I RC - Switch As Is - EEL - Manual vs. Elect - 1st RC - Switch As Is - EEL - Manual vs. Elect - Add'I ITERIM NRCs FOR NEW EEL SUBJECT TO TRUE-UP; | UNCCC UNCCC UNCCC SOMAC SOMAC | \$13.33 \$15.21 \$15.21 \$56.43 \$19.15 | \$13.92 \$13.92 \$51.31 \$17.56 Orlando, Miami, Ft Laud FL | \$12.61 \$12.61 \$45.46 \$15.72 | \$13.92 \$13.92 \$51.31 \$17.56 | \$12.66 \$12.66 \$42.70 \$14.77 New Orleans LA | \$15.21 \$15.21 \$55.41 \$19.16 | \$13.92 \$13.92 \$51.31 \$17.56 Greensboro Charlotte NC | TBA TBA \$56.54 \$19.02 | \$13.92 \$13.92 \$51.31 \$17.56 NashvilleTN |
| | RC - Switch As Is - EEL - Add'l RC - Switch As Is - EEL - Disconnect - 1st RC - Switch As Is - EEL - Disconnect - Add'l RC - Switch As Is - EEL - Manual vs. Elect - 1st RC - Switch As Is - EEL - Manual vs. Elect - Add'l ITERIM NRCs FOR NEW EEL SUBJECT TO TRUE-UP; RC - 4-wire 56 kbps Loop - 1st | UNCCC UNCCC SOMAC SOMAC SOMAC | \$13.33 \$15.21 \$15.21 \$56.43 \$19.15 | \$13.92 \$13.92 \$51.31 \$17.56 Orlando, Miami, Ft Laud FL \$709.72 | \$12.61 \$12.61 \$45.46 \$15.72 \$401.71 | \$13.92 \$13.92 \$51.31 \$17.56 | \$12.66 \$12.66 \$42.70 \$14.77 New Orleans LA \$483.59 | \$15.21 \$15.21 \$55.41 \$19.16 | \$13.92 \$13.92 \$51.31 \$17.56 Greensboro Charlotte NC \$697.74 | TBA TBA \$56.54 \$19.02 NA | \$13.92 \$13.92 \$51.31 \$17.56 NashvilleTN \$698.42 |
| | RC - Switch As Is - EEL - Add'I RC - Switch As Is - EEL - Disconnect - 1st RC - Switch As Is - EEL - Disconnect - Add'I RC - Switch As Is - EEL - Manual vs. Elect - 1st RC - Switch As Is - EEL - Manual vs. Elect - Add'I ITERIM NRCs FOR NEW EEL SUBJECT TO TRUE-UP: RC - 4-wire 56 kbps Loop - 1st RC - 4-wire 56 kbps Loop - Add'I | UNCCC UNCCC SOMAC SOMAC SOMAC | \$13.33 \$15.21 \$15.21 \$56.43 \$19.15 NA NA | \$13.92 \$13.92 \$51.31 \$17.56 Orlando, Miami, Ft Laud FL \$709.72 \$483.45 | \$12.61 \$12.61 \$45.46 \$15.72 \$401.71 \$283.84 | \$13.92 \$13.92 \$51.31 \$17.56 NA NA | \$12.66 \$12.66 \$42.70 \$14.77 New Orleans LA \$483.59 \$315.57 | \$15.21 \$15.21 \$55.41 \$19.16 NA NA | \$13.92 \$13.92 \$51.31 \$17.56 Greensboro Charlotte NC \$697.74 \$476.02 | TBA TBA \$56.54 \$19.02 NA NA | \$13.92 \$13.92 \$51.31 \$17.56 NashvilleTN \$698.42 NA |
| | RC - Switch As Is - EEL - Add'l RC - Switch As Is - EEL - Disconnect - 1st RC - Switch As Is - EEL - Disconnect - Add'l RC - Switch As Is - EEL - Manual vs. Elect - 1st RC - Switch As Is - EEL - Manual vs. Elect - Add'l ITERIM NRCs FOR NEW EEL SUBJECT TO TRUE-UP; RC - 4-wire 56 kbps Loop - 1st | UNCCC UNCCC SOMAC SOMAC SOMAC | \$13.33 \$15.21 \$15.21 \$56.43 \$19.15 | \$13.92 \$13.92 \$51.31 \$17.56 Orlando, Miami, Ft Laud FL \$709.72 | \$12.61 \$12.61 \$45.46 \$15.72 \$401.71 | \$13.92 \$13.92 \$51.31 \$17.56 | \$12.66 \$12.66 \$42.70 \$14.77 New Orleans LA \$483.59 | \$15.21 \$15.21 \$55.41 \$19.16 | \$13.92 \$13.92 \$51.31 \$17.56 Greensboro Charlotte NC \$697.74 | TBA TBA \$56.54 \$19.02 NA | \$13.92 \$13.92 \$51.31 \$17.56 NashvilleTN \$698.42 |
| | RC - Switch As Is - EEL - Add'I RC - Switch As Is - EEL - Disconnect - 1st RC - Switch As Is - EEL - Disconnect - Add1 RC - Switch As Is - EEL - Manual vs. Elect - 1st RC - Switch As Is - EEL - Manual vs. Elect - Add'I ITERIM NRCs FOR NEW EEL SUBJECT TO TRUE-UP; RC - 4-wire 56 kbps Loop - 1st RC - 4-wire 56 kbps Loop - Add1 RC - DS-1 Interoffice Channel - Facility Termination - 1st | UNCCC UNCCC SOMAC SOMAC SOMAC SOMAC SOMAC | \$13.33 \$15.21 \$15.21 \$56.43 \$19.15 NA NA | \$13.92 \$13.92 \$51.31 \$17.56 Orlando, Miami, Ft Laud FL \$709.72 \$483.45 \$45.91 | \$12.61 \$12.61 \$45.46 \$15.72 \$401.71 \$283.84 \$166.01 | \$13.92 \$13.92 \$51.31 \$17.56 NA NA NA | \$12.66 \$12.66 \$42.70 \$14.77 New Orleans LA \$483.59 \$315.57 \$186.69 | \$15.21 \$15.21 \$55.41 \$19.16 NA NA NA | \$13.92 \$13.92 \$51.31 \$17.56 Greensboro Charlotte NC \$697.74 \$476.02 \$256.40 | TBA TBA \$56.54 \$19.02 NA NA NA | \$13.92 \$13.92 \$51.31 \$17.56 NashvilleTN \$698.42 NA \$195.68 |
| | RC - Switch As Is - EEL - Add'I RC - Switch As Is - EEL - Disconnect - 1st RC - Switch As Is - EEL - Disconnect - Add'I RC - Switch As Is - EEL - Manual vs. Elect - 1st RC - Switch As Is - EEL - Manual vs. Elect - Add'I ITERIM NRCs FOR NEW EEL SUBJECT TO TRUE-UP: RC - 4-wire 56 kbps Loop - 1st RC - 4-wire 56 kbps Loop - Add'I | UNCCC UNCCC SOMAC SOMAC SOMAC | \$13.33 \$15.21 \$15.21 \$56.43 \$19.15 NA | \$13.92 \$13.92 \$51.31 \$17.56 Orlando, Miami, Ft Laud FL \$709.72 \$483.45 | \$12.61 \$12.61 \$45.46 \$15.72 \$401.71 \$283.84 | \$13.92 \$13.92 \$51.31 \$17.56 NA NA | \$12.66 \$12.66 \$42.70 \$14.77 New Orleans LA \$483.59 \$315.57 | \$15.21 \$15.21 \$55.41 \$19.16 NA NA | \$13.92 \$13.92 \$51.31 \$17.56 Greensboro Charlotte NC \$697.74 \$476.02 | TBA TBA \$56.54 \$19.02 NA NA | \$13.92 \$13.92 \$51.31 \$17.56 NashvilleTN \$698.42 NA |

| Attachment 2 |
|-----------------|
| Exhibit C |
| Rates - Page 36 |

| INC: D51 Chamateutor System: 14 SOAAC NA \$252,85 NA \$252,35 NA \$333,55 NA \$332,55 NA | | | | 1 | _ · · · · · · · · · · · · · · · · · · · | | - | 1 | | T F | | |
|--|------------|---|---|--|--|--|--|--|--|--|--|--|
| Image: Dist Dist <thdist< th=""> Dist Dist <t< td=""><td>++</td><td>NRC- New - DS1 Channelization System</td><td></td><td>· · · · · ·</td><td>6000 40</td><td>£202.02</td><td></td><td>1 100 7 OF</td><td>ALA.</td><td>\$239.55</td><td>NA</td><td>\$222.87</td></t<></thdist<> | ++ | NRC- New - DS1 Channelization System | | · · · · · · | 6000 40 | £202.02 | | 1 100 7 OF | ALA. | \$239.55 | NA | \$222.87 |
| Image: Dist: Dist: <thdist:< th=""> <th< td=""><td>++</td><td></td><td></td><td></td><td></td><td></td><td></td><td></td><td></td><td></td><td></td><td>\$135.80</td></th<></thdist:<> | ++ | | | | | | | | | | | \$135.80 |
| Image: Dist: Dist: <t< td=""><td>++-</td><td></td><td></td><td></td><td></td><td></td><td></td><td></td><td></td><td></td><td></td><td>\$12.61</td></t<> | ++- | | | | | | | | | | | \$12.61 |
| Leave 34 (Exp. Log.pc)1 (Heroffice Chanaper EEL Const. Filt Const. Filt | | | | | | | | | | | | |
| Image: Hear St Npc Loop, per month, statewide UDL64 S34,15 S46,25 S40,12 S41,25 S40,25 S40,12 S41,20 S42,25 S40,12 S41,20 S42,25 S40,12 S41,20 S42,25 S40,12 S41,20 S42,25 S40,12 S41,20 | ++ | | SUMAC | <u>NA</u> | \$9.39 | \$9.05 | | \$0.00 | | 311,20 | | \$3.03 |
| Lewing 64 bips Loop, per month. Zons 1 (Note 1) TED NA < | | | LIDL 64 | 624 1E | \$49.22 | \$20.72 | NA | \$25.59 | \$34.05 | \$40.12 | \$41.70 | \$42.23 |
| Lewis 64 blob loop, per north, Zone 2 (Note 1) TED NA A NA <th< td=""><td>+</td><td></td><td></td><td></td><td></td><td></td><td></td><td></td><td></td><td></td><td></td><td></td></th<> | + | | | | | | | | | | | |
| Image 54 bigs Loop, enroum, Zona 3, Noba 11 TBD NA NA SA SA SA SA SA SA NA N | ∔-⊢- | | | | | | | | | | | |
| Image 54 type Loop, per month. TED NA | ++- | | | | | | | | | | | |
| D051 Interaffee Channel Deckater Tramport ELL - Per Ma per month 115XX \$0.69 \$0.31 \$0.45 \$0.76 \$0.06 \$0.374 \$0.78 \$0.66 \$0.578 \$0.578 \$0.50 \$0.31 \$0.45 \$0.778 \$0.06 \$0.744 \$0.71.22 \$0.468 \$57.57 D51 Interritied Channel Deckater Tramport ELL - Per Ma per month MO1 \$13.95.6 \$12.97 \$10.66 \$22.48 \$13.16 \$22.88 \$3.36 \$52.68 \$53.86 \$52.7 \$10.68 \$12.77 \$16.48 \$11.41 \$12.48 \$13.83 \$15.44 \$11.48 \$12.48 \$13.14 \$12.48 \$13.33 \$15.44 \$31.35 \$12.44 \$13.35 \$12.41 \$13.92 \$12.46 \$13.12 \$13.24 \$13.2 | ╇ | | | | | | | | | | | |
| Dis Interfite Changel Declared Transport EL, Facily Tempinition per modi. U11111 \$78-98 \$98.79 \$93.30 \$57.50 \$93.40 \$77.42 \$94.48 \$77.72 \$94.48 \$77.72 \$17.91 \$30.40 \$77.42 \$17.94 \$15.51 DS1 Channelization System per system per morth 1010D \$2.61 \$31.37 \$31.66 \$32.70 \$15.44 \$51.77.72 \$17.94 \$15.84 \$51.77.72 \$17.94 \$15.84 \$51.77.72 \$17.94 \$15.84 \$51.10 \$15.84 \$51.10 \$15.84 \$51.10 \$15.84 \$51.27 \$15.48 \$51.27 \$15.84 \$51.27 \$15.84 \$51.21 \$15.28 \$15.21 \$15.28 \$15.21 | ++ | | | | | | | | | | | \$0.35 |
| Dist Channelization System per month Wolf \$139.56 \$137.57 \$200.01 \$209.87 \$146.97 \$177.72 \$177.73 \$176.80 \$172.77 \$177.72 \$177.83 \$168.81 \$177.772 \$176.80 \$172.77 \$177.72 \$176.80 \$172.75 \$177.72 \$16.84 \$133.33 \$15.48 \$133.33 \$15.48 \$133.22 \$177.80 \$11.27 \$17.68 \$13.21 \$133.22 \$17.80 \$133.22 \$11.87 \$13.64 \$23.33 \$13.48 \$13.21 \$13.32 \$12.41 \$13.32 \$12.41 \$13.32 \$12.41 \$13.32 \$12.41 \$13.32 \$12.41 \$13.33 \$13.41 \$47.71 \$17.76 \$11.77 \$12.61 \$13.33 \$13.41 \$ | -+ | | | | | | | | | | | |
| Dist Champletednotednets - OCUOP per month 1010D \$221 \$31:3 \$1:0.6 \$2:04 \$31:2 \$2:86 \$2:88 \$3:8 \$2:87 \$1:6.8 \$1:27 \$1:6.8 \$1:27 \$1:6.8 \$1:27 \$1:6.8 \$1:27 \$1:6.8 \$1:27 \$1:6.8 \$1:27 \$1:6.8 \$1:27 \$1:6.8 \$1:27 \$1:6.8 \$1:27 \$1:6.8 \$1:27 \$1:6.8 \$1:27 \$1:6.8 \$1:27 \$1:6.8 \$1:27 \$1:6.8 \$1:27 \$1:6.8 \$1:27 \$1:6.8 \$1:10 \$1:332 \$1:6.8 \$1:32 \$1:32 \$1:32 \$1:32 \$1:32 \$1:32 \$1:32 \$1:32 \$1:32 \$1:33 | ┶┶ | | | | | | | | | | | |
| INICC Switch As IN EEL Tat UNCCC S18.26 S10.29 S10.86 S12.27 S10.84 S10.27 S10.84 S10.32 S10.84 S10.37 S10.84 S10.37 S10.85 S10.37 S10.84 S10.37 | ┿┽ | | | | | | | • = - · · · | | | | |
| INRC - Switch Asts - EEL - Addri UNCCC \$13.32 \$15.48 \$11.27 \$15.48 \$11.27 \$15.48 \$11.21 \$13.32 \$15.48 \$15.21 \$13.32 \$12.64 \$15.21 \$13.32 \$13.41 \$16.37 \$13.41 \$16.37 \$13.41 \$16.37 \$13.41 \$16.37 \$13.41 \$16.37 \$13.41 | ┥┥ | | | | | | | | | | | |
| INRC: Switch As Is EEL Desconed - 1dt UNCCC S13.92 S12.61 S13.92 S12.64 S13.92 TIDA S13.92 INRC: Switch As Is EEL Desconed - Addi UNCCC S15.91 S13.92 S12.66 S15.21 S13.92 TIDA S13.92 INRC: Switch As Is EEL Manual vs. Eled - Addi SOMAC S16.42 S13.92 S12.61 S13.92 S12.64 S13.92 | _ _ | | | | | | | | | | | |
| NRC - Switch As is - EEL - Disconnet - Add1 UNCCC \$15,21 \$13,32 \$12,61 \$13,32 \$13,62 \$14,77 \$13,62 \$11,62 \$13,62 \$11,62 | + | | | | 1 . | | | | | | | |
| ING String String <td>++</td> <td></td> | ++ | | | | | | | | | | | |
| NRC - Switch As is - EEL- Manual vs. Elect - AddT SOMAC \$19.15 \$17.56 \$17.56 \$17.72 \$17.66 \$12.72 \$17.75 \$17.56 \$17.72 \$17.56 \$17.72 \$17.56 \$17.72 \$17.56 \$17.72 \$17.56 \$17.72 \$17.72 \$17.56 \$17.72 \$17.56 \$17.57 \$17.56 \$17.57 \$17.56 \$17.57 \$17.56 \$17.57 \$17.56 \$17.57 \$17.56 \$17.57 \$17.56 \$17.57 \$17.56 \$17.57 \$17.56 \$17.57 | ++ | NRC - Switch As Is - EEL - Disconnect - Add1 | | \$15.21 | \$13.92 | \$12.61 | \$13.92 | \$12.66 | 315.21 | 513.92 | IBA | \$13.92 |
| NRC - Switch As is - EEL Manual vs. Elect - Add1 SOMAC \$19.15 \$17.56 \$11.72 \$17.56 \$17.75 \$17.75 \$17.75 \$17.56 \$17.75 \$17.56 \$17.75 \$17.56 \$17.72 \$17.56 \$17.72 \$17.56 \$17.72 \$17.75 \$17.56 \$17.72 \$17.56 \$17.57 \$17.56 \$17.57 \$17.56 \$17.57 \$17.56 \$17.57 \$17.56 \$17.72 \$17.76 \$17.56 \$17.57 \$17.56 \$17.57 \$17.56 \$17.57 \$17.56 \$17.57 \$17.57 \$17.56 \$17.57 \$17.56 \$17.57 \$17.56 \$17.57 | 11 | | | · | | | 1 | | | | | |
| Inflig Optimize Diffe Optimize Diffe Optimize Diffe Optimize Diffe Name Optimize Diffe Name Status Name | | | | | | | | | | | | |
| INTERIM NRCe FOR NEW EEL SUBJECT TO TRUE-UP: Main, Ft New Charlotte INRC - 4-wre 64 kbps Loop - 1dl SOMAC NA \$709.72 \$401.71 NA \$493.55 NA \$507.74 NA \$509.72 NRC - 4-wre 64 kbps Loop - 1dl SOMAC NA \$493.45 \$283.84 NA \$315.57 NA \$507.74 NA \$509.72 NRC - 4-wre 64 kbps Loop - 1dl SOMAC NA \$483.45 \$283.84 NA \$315.57 NA \$507.62 NA NM NRC - DS1 - Interdice Channel - Facilty Termination - 1st SOMAC NA \$44.18 \$100.99 NA \$129.27 NA \$220.63 NA \$220.63 NA \$220.97 NA \$222.97 NA \$222.97 NA \$220.97 NA \$222.97 NA \$220.97 NA \$222.97 NA | | NRC - Switch As Is - EEL- Manual vs. Elect - Add'l | SOMAC | \$19.15 | | \$15.72 | \$17.56 | \$14.77 | \$19,16 | | \$19.02 | \$17.56 |
| Internit NRc Por New Eel Subject 10 TRUE-UP: und FL Oriena LA NC Nash NRC 4xme 64 kbps Loop - 1dt SOMAC NA \$799,72 \$401,71 NA \$599,87 NRC 051 Interofice Channel - Facilty Termination - 1st SOMAC NA \$433,45 \$202,87 NA \$597,4 NA \$599,87 NRC 051 Interofice Channel - Facilty Termination - 1st SOMAC NA \$543,91 \$186,01 NA \$538,57 NA \$529,26 NA \$528,60 NA \$189,23 NA \$202,67 NA \$539,57 NA \$529,26 NA \$529,06 NA \$517,20 NA \$520,26 NA \$529,26 NA \$520,26 NA \$520,26 NA \$520,26 NA \$520,26 NA \$520,26 NA \$520,26 \$14,94 \$17,83 \$14,94 \$17,83 | | | | 1 | | | | | | | | |
| INFC 4-wre 64 tops Log - 1st SOMAC NA \$709.72 \$401.71 NA \$483.59 NA \$697.74 NA \$698 INFC 4-wre 64 tops Log - Add1 SOMAC NA \$434.53 \$308.84 NA \$598.84 NA \$598.84 NA \$598.60 NA \$266.40 NA \$195 INFC - DS1-Interofice Channel - Facilty Termination - 1st SOMAC NA \$44.16 \$100.60 NA \$228.63 \$331.77 NA \$227.67 NA \$238.55 NA \$222.67 NA \$238.55 NA \$222.67 NA \$238.55 NA \$222.67 NA \$238.55 NA \$222.67 NA \$238.55 NA \$238.55 NA \$222.67 NA \$13.50 NA \$248.53 \$331.77 VA \$247.52 NA \$13.50 NA \$13.50 NA \$13.50 NA \$222.67 NA \$13.5 NA \$202.63 NA \$12.90 NA \$12.00 NA \$13.50 \$10.45 | | | | | | | | | | | | |
| INRC - 4-wrre 64 tops Loop - Add1 SOMAC NA \$483.45 \$283.84 NA \$315.57 NA \$476.02 NA \$198.60 NRC - DS1 Interofice Channel - Facilty Termination - 4dd1 SOMAC NA \$545.91 \$166.01 NA \$138.56 NA \$226.67 NA \$155 NRC - DS1 Interofice Channel - Facilty Termination - 4dd1 SOMAC NA \$238.43 \$331.77 NA \$227.56 NA \$238.55 NA \$222.67 NA \$135.57 NRC - DS1 Channelization Sys, Interface OCU/DP card per month/2.4-64kbpg) - I SOMAC NA \$145.55 \$202.63 NA \$131.57 NA \$237.56 NA \$157.68 NA \$212.26 NA \$157.68 NA \$222.63 NA \$157.68 NA \$517.68 \$22.06 NA \$157.68 NA \$512.29 NA \$517.68 \$22.06 NA \$512.29 NA \$517.68 \$208.06 \$0.50 \$53.340 NA \$517.68 \$22.68 \$14.98 \$17.62 \$16.85 \$17. | | | | ļ | | | | | | | | NashvilleTN |
| NRC DS1 Interofice Channel - Facilty Termination - 1st SOMAC NA \$155.66.01 NA \$126.60 NA \$128.60 \$12.7 \$128.60 <t< td=""><td>$\perp$</td><td></td><td></td><td></td><td></td><td></td><td></td><td></td><td></td><td></td><td></td><td>\$698.42</td></t<> | \perp | | | | | | | | | | | \$698.42 |
| NRC DS1 Interofice Channel - Facility Termination - Add1 SOMAC NA \$44.18 \$130.69 NA \$149.23 NA \$202.67 NA \$151 NRC DS1 Channelization System - 1st SOMAC NA \$223.43 \$331.77 NA \$227.96 NA \$239.55 NA \$239.55 NA \$222.67 NA \$211.39 NA \$220.67 NA \$222.67 NA \$113.59 NA \$229.06 NA \$223.55 NA \$113.59 NA \$220.67 NA \$122.57 NA \$12.57 NA \$229.53 NA \$12.57 NA \$12.52 NA \$12.55 \$13.48 \$13.57 NA \$12.57 \$13.48 \$13.57 NA \$15.76 NA \$12.57 | 44- | | | | | | | | | | | |
| Interface Number Corr State Na S238.43 \$331,77 NA \$227.95 NA \$338.56 NA \$222 NRC DS1 Channelization System - Add1 SOMAC NA \$145.55 \$202.63 NA \$131.39 NA \$239.26 NA \$12.29 NA \$157.6 NA \$12.29 NA \$15.76 NA \$12.29 NA \$15.76 NA \$12.29 NA \$15.76 NA \$12.29 NA \$15.76 NA \$12.69 \$ | 1 1 | NRC DS1 Interation Channel - Facility Termination - 1st | | | | | | | | | | |
| NRC DS1 Channelization System - Add1 SOMAC NA \$145.55 \$202.63 NA \$181.39 NA \$200.06 NA \$133 NRC DS1 Channelization Sys. Interface OCU-DP card per month(2.4.64kbps) - I SOMAC NA \$13.33 \$13.45 NA \$12.29 NA \$15.76 NA \$12.29 INRC DS1 Channelization Sys. Interface OCU-DP card per month(2.4.64kbps) - I SOMAC NA \$12.8 \$12 | +++ | | | | | | | | | | | |
| NRC - DS1 Channelization Sys. Interface DCU-DP card per month(2.4-64kbps) - 1 SOMAC NA \$13.39 \$13.45 NA \$12.29 NA \$15.76 NA \$12.20 INRC - DS1 Channelization Sys. Interface OCU-DP card per month(2.4-64kbps) - A SOMAC NA \$9.59 \$9.63 NA \$8.80 NA \$11.28 NA \$9.50 2-wire VG Local Channel/DS1 Interoffice Channel - Dedicated Transport EEL ULDV2 \$14.61 \$18.02 \$16.28 \$22.26 \$14.94 \$17.83 \$14.83 \$16.38 \$19.45 \$0.76 \$0.76 \$0.76 \$0.76 \$0.76 \$0.76 \$0.76 \$0.76 \$0.76 \$0.76 \$0.76 \$0.76 \$0.76 \$0.76 \$0.76 \$0.76 \$0.76 \$0.77 \$2 \$94.98 \$75.92 \$99.79 \$63.39 \$55.05 \$93.40 \$74.40 \$71.32 \$94.98 \$75.92 \$0.66 \$0.31 \$0.46 \$12.70 \$15.41 \$10.66 \$12.70 \$15.41 \$13.83 \$11.27 \$13.83 \$14.67 \$17.72 \$17.81 \$10.81 | | NRC - DS1- Interoffice Channel - Facility Termination - Add'l | SOMAC | NA | \$44.18 | \$130.69 | NA | \$149.23 | NA | \$202.67 | NA | \$156.47 |
| INRC - DS1 Channel/zation Sys. Interface OCU-DP card per month (2.4-64kbps) - A SOMAC NA \$8.80 NA \$11.28 NA \$9.5 2wwire VG Local Channel - Dedicated Transport EL ULDV2 \$14.61 \$18.02 \$16.28 \$22.26 \$14.94 \$17.83 \$14.83 \$16.83 \$19.2 DS1 Interoffice Channel - Dedicated Transport EL - Per Mile per month ULDV2 \$14.61 \$18.02 \$0.60 \$0.31 \$0.45 \$0.76 \$0.56 \$0.78 \$0.56 \$0.78 \$0.56 \$0.78 \$0.56 \$0.78 \$0.56 \$0.76 \$0.78 \$0.76 \$0.57 \$0.56 \$0.78 \$0.78 \$0.76 \$0.78 \$0.76 \$0.78 \$0.76 \$0.78 \$0.76 \$0.78 \$0.76 \$0.78 \$0.76 \$0.78 \$0.76 \$0.76 \$0.76 \$0.76 \$0.76 \$0.78 \$0.76 \$0.78 \$16.86 \$12.7 \$16.46 \$19.37 \$16.26 \$14.37 \$16.86 \$12.97 \$16.86 \$12.7 \$15.48 \$11.27 \$15.48 \$22.838 \$15.7 <td></td> <td>NRC - DS1- Interoffice Channel - Facility Termination - Add'l NRC - DS1 Channelization System - 1st</td> <td>SOMAC SOMAC</td> <td>NA NA</td> <td>\$44.18 \$238.43</td> <td>\$130.69 \$331.77</td> <td>NA NA</td> <td>\$149.23 \$297.96</td> <td>NA NA</td> <td>\$202.67 \$338.55</td> <td>NA NA</td> <td>\$156.47 \$222.87</td> | | NRC - DS1- Interoffice Channel - Facility Termination - Add'l NRC - DS1 Channelization System - 1st | SOMAC SOMAC | NA NA | \$44.18 \$238.43 | \$130.69 \$331.77 | NA NA | \$149.23 \$297.96 | NA NA | \$202.67 \$338.55 | NA NA | \$156.47 \$222.87 |
| 2-wire VG Local Channel/DS1 Interoffice Channel - Dedicated Transport EEL ULDV2 \$14.61 \$18.02 \$16.28 \$22.26 \$14.94 \$17.83 \$14.83 \$10.78 \$10.83 \$10.78 \$10.83 \$10.78 \$10.83 \$10.78 \$10.83 \$10.72 \$17.72 \$17.83 \$11.83 \$11.45 \$11.45 \$11.83 \$11.45 \$11.45 \$11.83 \$11.45 \$11.45 \$11.83 \$11.45 \$12.66 \$12.77 \$15.84 \$11.93 \$11.84 \$11.93 \$11.85 \$11.64 \$13.33 \$15.48 \$11.10 \$13.33 \$15.48 \$11.27 \$15.84 \$21.261 \$13.92 \$12.66 \$15.21 \$13.92 | | NRC - DS1- Interoffice Channel - Facility Termination - Add'l NRC - DS1 Channelization System - 1st NRC - DS1 Channelization System - Add'l | SOMAC SOMAC SOMAC | NA NA | \$44.18 \$238.43 \$145.55 | \$130.69 \$331.77 \$202.63 | NA NA NA | \$149.23 \$297.96 \$181,39 | NA NA NA | \$202.67 \$338.55 \$200.06 | NA NA NA | \$156.47 \$222.87 \$135.80 |
| 2-wire VG Local Channel per month ULDV2 \$14.61 \$18.02 \$16.28 \$22.26 \$14.94 \$17.83 \$14.83 \$16.83 \$19.9 D51 Interoffice Channel - Dedicated Transport EEL - Per Mile per month 1.5XX \$0.69 \$0.60 \$0.31 \$0.45 \$0.78 \$0.66 \$0.78 \$0.66 \$0.78 \$0.66 \$0.78 \$0.66 \$0.78 \$0.67 \$0.78 \$0.67 \$0.78 \$0.67 \$0.78 \$0.67 \$0.78 \$0.67 \$0.78 \$0.67 \$0.78 \$0.78 \$0.78 \$0.78 \$0.78 \$0.78 \$0.78 \$0.78 \$0.78 \$0.78 \$0.78 \$0.78 \$0.78 \$0.78 \$0.78 \$0.77 \$0.78 \$0.88 \$17.72 \$17.98 \$10.97 \$10.86 \$12.97 \$16.86 \$12.70 \$16.86 \$28.87 \$16.78 \$16.86 \$12.87 \$16.86 \$12.87 \$16.86 \$12.87 \$16.86 \$12.97 \$16.86 \$12.87 \$16.86 \$12.87 \$16.86 \$12.87 \$16.86 \$12.87 \$13.33 | | NRC - DS1- Interoffice Channel - Facility Termination - Add'l NRC - DS1 Channelization System - 1st NRC - DS1 Channelization System - Add'l NRC - DS1 Channelization Sys. Interface OCU-DP card per month(2.4-64kbps) - 1 | SOMAC SOMAC SOMAC SOMAC | NA NA NA NA | \$44.18 \$238.43 \$145.55 \$13.39 | \$130.69 \$331.77 \$202.63 \$13.45 | NA NA NA | \$149.23 \$297.96 \$181.39 \$12.29 | NA NA NA | \$202.67 \$338.55 \$200.06 \$15.76 | NA NA NA NA | \$156.47 \$222.87 \$135.80 \$12.61 |
| Dist Disco Solido Solidi Solidi Solidi <td></td> <td>NRC - DS1- Interoffice Channel - Facility Termination - Add'l NRC - DS1 Channelization System - 1st NRC - DS1 Channelization System - Add'l NRC - DS1 Channelization Sys. Interface OCU-DP card per month(2.4-64kbps) - 1 NRC - DS1 Channelization Sys. Interface OCU-DP card per month(2.4-64kbps) - Add'l</td> <td>SOMAC SOMAC SOMAC SOMAC</td> <td>NA NA NA NA</td> <td>\$44.18 \$238.43 \$145.55 \$13.39</td> <td>\$130.69 \$331.77 \$202.63 \$13.45</td> <td>NA NA NA</td> <td>\$149.23 \$297.96 \$181.39 \$12.29</td> <td>NA NA NA</td> <td>\$202.67 \$338.55 \$200.06 \$15.76</td> <td>NA NA NA NA</td> <td>\$156.47 \$222.87 \$135.80</td> | | NRC - DS1- Interoffice Channel - Facility Termination - Add'l NRC - DS1 Channelization System - 1st NRC - DS1 Channelization System - Add'l NRC - DS1 Channelization Sys. Interface OCU-DP card per month(2.4-64kbps) - 1 NRC - DS1 Channelization Sys. Interface OCU-DP card per month(2.4-64kbps) - Add'l | SOMAC SOMAC SOMAC SOMAC | NA NA NA NA | \$44.18 \$238.43 \$145.55 \$13.39 | \$130.69 \$331.77 \$202.63 \$13.45 | NA NA NA | \$149.23 \$297.96 \$181.39 \$12.29 | NA NA NA | \$202.67 \$338.55 \$200.06 \$15.76 | NA NA NA NA | \$156.47 \$222.87 \$135.80 |
| DS1 Interoffice Channel: Dedicated Transport EEL - Facility Termination per mon U1TF1 \$79.69 \$99.79 \$63.39 \$\$5.05 \$93.40 \$74.40 \$71.32 \$94.98 \$75. DS1 Interoffice Channel: zation System per yostem per month MQ1 \$139.58 \$167.81 \$209.67 \$146.87 \$177.72 \$179.81 \$162 DS1 Channelization System per yostem per month 1D1VG \$1,26 \$1,178 \$22.00 \$1.40 \$1.62 \$1.45 \$1.64 \$1.93 \$1.12 NRC - Switch As is - EEL - 1st UNCCC \$14.37 \$16.86 \$12.97 \$15.86 \$12.70 \$15.41 \$16.86 \$28.87 \$16. NRC - Switch As is - EEL - Add1 UNCCC \$13.33 \$15.48 \$11.27 \$15.48 \$11.10 \$13.33 \$15.48 \$11.27 \$15.48 \$11.92 TBA \$13. NRC - Switch As is - EEL - Disconnect - 1st UNCCC \$15.21 \$13.92 \$12.66 \$15.21 \$13.92 TBA \$13. NRC - Switch As is - EEL - Manual vs. Elect - 1st SOMA | 2. | NRC - DS1- Interoffice Channel - Facility Termination - Add'l NRC - DS1 Channelization System - 1st NRC - DS1 Channelization System - Add'l NRC - DS1 Channelization System - Add'l NRC - DS1 Channelization System - Courter and the system - Add'l NRC - DS1 Channelization System - Add'l NRC - DS1 Channelization System - Courter and the system - Courter and the system - Name and the system - Add'l NRC - DS1 Channelization Sys. Interface OCU-DP card per month(2.4-64kbps) - 1 NRC - DS1 Channelization Sys. Interface OCU-DP card per month(2.4-64kbps) - Adwire VG Local Channel/DS1 Interoffice Channel - Dedicated Transport EEL | SOMAC SOMAC SOMAC SOMAC SOMAC | NA NA NA NA | \$44.18 \$238.43 \$145.55 \$13.39 \$9.59 | \$130.69 \$331.77 \$202.63 \$13.45 \$9.63 | NA NA NA NA NA | \$149.23 \$297.96 \$181.39 \$12.29 \$8.80 | NA NA NA NA | \$202.67 \$338.55 \$200.06 \$15.76 \$11.28 | NA NA NA NA | \$156.47 \$222.87 \$135.30 \$12.61 \$9.03 |
| Dot Dist Dist <thdist< th=""> Dist Dist D</thdist<> | 2- | NRC - DS1- Interoffice Channel - Facility Termination - Add'l NRC - DS1 Channelization System - 1st NRC - DS1 Channelization System - Add'l NRC - DS1 Channelization System - Add'l NRC - DS1 Channelization Sys. Interface OCU-DP card per month(2.4-64kbps) - 1 NRC - DS1 Channelization Sys. Interface OCU-DP card per month(2.4-64kbps) - 1 NRC - DS1 Channelization Sys. Interface OCU-DP card per month(2.4-64kbps) - 4 wire VG Local Channel/DS1 Interoffice Channel - Dedicated Transport EEL 2-wire VG Local Channel per month | SOMAC SOMAC SOMAC SOMAC SOMAC | NA NA NA NA S14.61 | \$44.18 \$238.43 \$145.55 \$13.39 \$9.59 \$18.02 | \$130.69 \$331.77 \$202.63 \$13.45 \$9.63 \$16.28 | NA NA NA NA \$22.26 | \$149.23 \$297.96 \$181.39 \$12.29 \$8.80 \$14.94 | NA NA NA NA \$17.83 | \$202.67 \$338.55 \$200.06 \$15.76 \$11.28 \$14.83 | NA NA NA NA \$16.83 | \$156.47 \$222.87 \$135.80 \$12.61 \$9.03 \$19.02 |
| DS1 Channelization Interface -VG per month 1D1VG \$1.26 \$1.78 \$2.20 \$1.40 \$1.62 \$1.45 \$1.64 \$1.93 \$1.7 NRC - Switch As is - EEL - 1st UNCCC \$14.37 \$16.86 \$12.97 \$16.86 \$12.70 \$15.41 \$16.86 \$28.87 \$16.90 NRC - Switch As is - EEL - Add1 UNCCC \$13.33 \$15.48 \$11.27 \$15.48 \$11.27 \$15.48 \$28.87 \$16.90 NRC - Switch As is - EEL - Disconnect - 1st UNCCC \$15.21 \$13.92 \$12.66 \$15.21 \$13.92 TBA \$13.92 NRC - Switch As is - EEL - Disconnect - Add1 UNCCC \$15.21 \$13.92 \$12.66 \$15.21 \$13.92 TBA \$13.92 NRC - Switch As is - EEL - Manual vs. Elect - 1st UNCCC \$15.21 \$13.92 \$12.66 \$15.21 \$13.92 TBA \$13.92 NRC - Switch As is - EEL - Manual vs. Elect - Add1 UNCCC \$15.13 \$26.54 \$51.31 \$26.54 \$51.31 \$26.54 \$51.31 NRC - Switch As is - EEL - Manual vs. | | NRC - DS1- Interoffice Channel - Facility Termination - Add'l NRC - DS1 Channelization System - Add'l NRC - DS1 Channelization System - Add'l NRC - DS1 Channelization System - Add'l NRC - DS1 Channelization Sys. Interface OCU-DP card per month(2.4-64kbps) - 1 NRC - DS1 Channelization Sys. Interface OCU-DP card per month(2.4-64kbps) - 2 wire VG Local Channel/DS1 Interoffice Channel - Dedicated Transport EEL 2-wire VG Local Channel per month DS1 Interoffice Channel - Dedicated Transport EEL | SOMAC SOMAC SOMAC SOMAC SOMAC ULDV2 1L5XX | NA NA NA NA \$14.61 \$0.69 | \$44.18 \$238.43 \$145.55 \$13.39 \$9.59 \$18.02 \$0.60 | \$130.69 \$331.77 \$202.63 \$13.45 \$9.63 \$16.28 \$0.31 | NA NA NA NA \$22.26 \$0.45 | \$149.23 \$297.96 \$181.39 \$12.29 \$8.80 \$14.94 \$0.78 | NA NA NA NA \$17.83 \$0.66 | \$202.67 \$338.55 \$200.06 \$15.76 \$11.28 \$14.83 \$0.58 | NA NA NA NA \$16.83 \$0.76 | \$156.47 \$222.87 \$135.30 \$12.61 \$9.03 \$19.02 \$0.35 |
| NRC - Switch As is - EEL - 1st UNCCC \$14.37 \$16.86 \$12.70 \$15.41 \$16.86 \$28.87 \$16. NRC - Switch As is - EEL - Add'i UNCCC \$13.33 \$15.48 \$11.10 \$13.33 \$15.48 \$11.10 \$13.33 \$15.48 \$28.87 \$16. NRC - Switch As is - EEL - Disconnect - 1st UNCCC \$13.33 \$15.48 \$11.10 \$13.33 \$15.48 \$28.87 \$15.41 NRC - Switch As is - EEL - Disconnect - Add'i UNCCC \$15.21 \$13.92 \$12.66 \$15.21 \$13.92 TBA \$13.92 NRC - Switch As is - EEL - Manual vs. Elect - 1st UNCCC \$15.21 \$13.92 \$12.66 \$15.21 \$13.92 TBA \$13.92 NRC - Switch As is - EEL - Manual vs. Elect - Add'i UNCCC \$15.21 \$13.92 \$12.66 \$15.21 \$13.92 TBA \$13.92 NRC - Switch As is - EEL - Manual vs. Elect - Add'i UNCCC \$15.17 \$13.92 \$17.56 \$14.77 \$19.16 \$17.56 \$14.77 \$19.16 \$17.56 \$14.77 \$19.16 | 2- | NRC - DS1- Interoffice Channel - Facility Termination - Add'l NRC - DS1 Channelization System - 1st NRC - DS1 Channelization System - Add'l NRC - DS1 Channelization System - Add'l NRC - DS1 Channelization Sys. Interface OCU-DP card per month(2.4-64kbps) - 1 NRC - DS1 Channelization Sys. Interface OCU-DP card per month(2.4-64kbps) - 4 wire VG Local Channel/DS1 Interoffice Channel - Dedicated Transport EEL 2-wire VG Local Channel per month DS1 Interoffice Channel - Dedicated Transport EEL - Per Mile per month DS1 Interoffice Channel - Dedicated Transport EEL - Facility Termination per month | SOMAC SOMAC SOMAC SOMAC SOMAC SOMAC ULDV2 1L5XX U1TF1 | NA NA NA NA \$14.61 \$0.69 \$79.69 | \$44.18 \$238.43 \$145.55 \$13.39 \$9.59 \$18.02 \$0.60 \$99.79 | \$130.69 \$331.77 \$202.63 \$13.45 \$9.63 \$16.28 \$0.31 \$63.39 | NA NA NA NA \$22.26 \$0.45 \$55.05 | \$149.23 \$297.96 \$181.39 \$12.29 \$8.80 \$14.94 \$0.78 \$93.40 | NA NA NA NA \$17.83 \$0.66 \$74.40 | \$202.67 \$338.55 \$200.06 \$15.76 \$11.28 \$14.83 \$0.58 \$71.32 | NA NA NA NA \$16.83 \$0.76 \$94.98 | \$156.47 \$222.87 \$135.30 \$12.61 \$9.03 \$19.02 \$0.35 \$75.83 |
| Internet UNCCC \$13.33 \$15.48 \$11.10 \$13.33 \$15.48 \$28.35 \$15.48 NRC - Switch As is - EEL - Disconnect - 1st UNCCC \$13.33 \$15.48 \$11.27 \$15.48 \$11.10 \$13.33 \$15.48 \$28.35 \$15.48 NRC - Switch As is - EEL - Disconnect - 1st UNCCC \$15.21 \$13.92 \$12.66 \$15.21 \$13.92 TBA \$13.33 NRC - Switch As is - EEL - Disconnect - Add1 UNCCC \$15.21 \$13.92 \$12.66 \$15.21 \$13.92 TBA \$13.33 NRC - Switch As is - EEL - Manual vs. Elect - Add1 UNCCC \$15.71 \$13.92 \$12.66 \$15.21 \$13.92 TBA \$13.33 NRC - Switch As is - EEL - Manual vs. Elect - Add1 UNCCC \$15.72 \$17.56 \$14.77 \$19.16 \$17.56 \$19.02 \$17. NRC - Switch As is - EEL - Manual vs. Elect - Add1 SOMAC NA \$419.73 \$401.65 NA \$42.70 \$55.41 \$51.31 \$56.54 \$51.31 NRC - Switch As is - EEL - Manual vs. Elect - Add1 | | NRC - DS1- Interoffice Channel - Facility Termination - Add'l NRC - DS1 Channelization System - 1st NRC - DS1 Channelization System - Add'l NRC - DS1 Channelization Sys. Interface OCU-DP card per month(2.4-64kbps) - 1 NRC - DS1 Channelization Sys. Interface OCU-DP card per month(2.4-64kbps) - A wire VG Local Channel/DS1 Interoffice Channel - Dedicated Transport EEL 2-wire VG Local Channel per month DS1 Interoffice Channel - Dedicated Transport EEL - Per Mile per month DS1 Interoffice Channel - Dedicated Transport EEL - Facility Termination per month DS1 Interoffice Channel - Dedicated Transport EEL - Facility Termination per month | SOMAC SOMAC SOMAC SOMAC SOMAC ULDV2 1L5XX U1TF1 MQ1 | NA NA NA NA \$14.61 \$0.69 \$79.69 \$139.58 | \$44.18 \$238.43 \$145.55 \$13.39 \$9.59 \$18.02 \$0.60 \$99.79 \$163.88 | \$130.69 \$331.77 \$202.63 \$13.45 \$9.63 \$16.28 \$0.31 \$63.39 \$137.97 | NA NA NA NA \$22.26 \$0.45 \$55.05 \$200.01 | \$149.23 \$297.96 \$181.39 \$12.29 \$8.80 \$14.94 \$0.78 \$93.40 \$209.87 | NA NA NA NA \$17.83 \$0.66 \$74.40 \$146.87 | \$202.67 \$338.55 \$200.06 \$15.76 \$11.28 \$14.83 \$0.58 \$71.32 \$177.72 | NA NA NA NA \$16.83 \$0.76 \$94.98 \$179.81 | \$156.47 \$222.87 \$135.80 \$12.61 \$9.03 \$19.02 \$0.35 \$75.83 \$165.21 |
| NRC - Switch As Is - EEL - Disconnect - 1st UNCCC \$15.21 \$13.92 \$12.61 \$13.92 \$12.66 \$15.21 \$13.92 TBA \$13.92 NRC - Switch As Is - EEL - Disconnect - Add1 UNCCC \$15.21 \$13.92 \$12.61 \$13.92 \$12.66 \$15.21 \$13.92 TBA \$13.92 NRC - Switch As Is - EEL - Manual vs. Elect - Add1 UNCCC \$15.21 \$13.92 \$12.66 \$15.21 \$13.92 TBA \$13.92 NRC - Switch As Is - EEL - Manual vs. Elect - Add1 UNCCC \$15.71 \$12.66 \$15.21 \$13.92 TBA \$13.92 NRC - Switch As Is - EEL - Manual vs. Elect - Add1 SOMAC \$56.43 \$51.31 \$45.46 \$51.31 \$42.70 \$55.41 \$51.31 \$56.54 \$51.71 \$19.15 \$17.56 \$14.77 \$19.16 \$17.56 \$19.15 \$17.56 \$14.77 \$19.16 \$17.56 \$19.15 \$17.56 \$14.77 \$19.16 \$17.56 \$19.02 \$17. INTERIM NRCs FOR NEW EEL SUBJECT TO TRUE-UP: Laud FL New NC NC </td <td></td> <td>NRC - DS1- Interoffice Channel - Facility Termination - Add'l NRC - DS1 Channelization System - 1st NRC - DS1 Channelization System - Add'l NRC - DS1 Channelization System - Add'l NRC - DS1 Channelization System - Add'l NRC - DS1 Channelization System - COLU-DP card per month(2.4-64kbps) - 1 NRC - DS1 Channelization Sys. Interface OCU-DP card per month(2.4-64kbps) - 1 NRC - DS1 Channel/DS1 Interoffice Channel - Dedicated Transport EEL 2-wire VG Local Channel per month DS1 Interoffice Channel - Dedicated Transport EEL - Per Mile per month DS1 Interoffice Channel - Dedicated Transport EEL - Facility Termination per mont DS1 Channelization System per month DS1 Channelization Interface - VG per month</td> <td>SOMAC SOMAC SOMAC SOMAC SOMAC ULDV2 1L5XX ULTF1 MQ1 1D1VG</td> <td>NA NA NA NA \$14.61 \$0.69 \$79.69 \$139.58 \$1.26</td> <td>\$44.18 \$238.43 \$145.55 \$13.39 \$9.59 \$18.02 \$0.60 \$99.79 \$163.88 \$1.78</td> <td>\$130.69 \$331.77 \$202.63 \$13.45 \$9.63 \$16.28 \$0.31 \$63.39 \$137.97 \$2.20</td> <td>NA NA NA NA \$22.26 \$0.45 \$55.05 \$200.01 \$1.40</td> <td>\$149.23 \$297.96 \$181.39 \$12.29 \$8.80 \$14.94 \$0.78 \$93.40 \$209.87 \$1.62</td> <td>NA NA NA NA \$17.83 \$0.66 \$74.40 \$146.87 \$1.45</td> <td>\$202.67 \$338.55 \$200.06 \$15.76 \$11.28 \$14.83 \$0.58 \$71.32 \$177.72 \$1.64</td> <td>NA NA NA NA \$16.83 \$0.76 \$94.98 \$179.81 \$1.93</td> <td>\$156.47 \$222.87 \$135.80 \$12.61 \$9.03 \$19.02 \$0.35 \$75.83 \$165.21 \$1.25</td> | | NRC - DS1- Interoffice Channel - Facility Termination - Add'l NRC - DS1 Channelization System - 1st NRC - DS1 Channelization System - Add'l NRC - DS1 Channelization System - Add'l NRC - DS1 Channelization System - Add'l NRC - DS1 Channelization System - COLU-DP card per month(2.4-64kbps) - 1 NRC - DS1 Channelization Sys. Interface OCU-DP card per month(2.4-64kbps) - 1 NRC - DS1 Channel/DS1 Interoffice Channel - Dedicated Transport EEL 2-wire VG Local Channel per month DS1 Interoffice Channel - Dedicated Transport EEL - Per Mile per month DS1 Interoffice Channel - Dedicated Transport EEL - Facility Termination per mont DS1 Channelization System per month DS1 Channelization Interface - VG per month | SOMAC SOMAC SOMAC SOMAC SOMAC ULDV2 1L5XX ULTF1 MQ1 1D1VG | NA NA NA NA \$14.61 \$0.69 \$79.69 \$139.58 \$1.26 | \$44.18 \$238.43 \$145.55 \$13.39 \$9.59 \$18.02 \$0.60 \$99.79 \$163.88 \$1.78 | \$130.69 \$331.77 \$202.63 \$13.45 \$9.63 \$16.28 \$0.31 \$63.39 \$137.97 \$2.20 | NA NA NA NA \$22.26 \$0.45 \$55.05 \$200.01 \$1.40 | \$149.23 \$297.96 \$181.39 \$12.29 \$8.80 \$14.94 \$0.78 \$93.40 \$209.87 \$1.62 | NA NA NA NA \$17.83 \$0.66 \$74.40 \$146.87 \$1.45 | \$202.67 \$338.55 \$200.06 \$15.76 \$11.28 \$14.83 \$0.58 \$71.32 \$177.72 \$1.64 | NA NA NA NA \$16.83 \$0.76 \$94.98 \$179.81 \$1.93 | \$156.47 \$222.87 \$135.80 \$12.61 \$9.03 \$19.02 \$0.35 \$75.83 \$165.21 \$1.25 |
| NRC - Switch As is - EEL - Disconnect - Add1 UNCCC \$15.21 \$13.92 \$12.61 | 2 | NRC - DS1- Interoffice Channel - Facility Termination - Add'l NRC - DS1 Channelization System - 1st NRC - DS1 Channelization System - Add'l NRC - DS1 Channelization Sys. Interface OCU-DP card per month(2.4-64kbps) - 1 NRC - DS1 Channelization Sys. Interface OCU-DP card per month(2.4-64kbps) - A wire VG Local Channel/DS1 Interoffice Channel - Dedicated Transport EEL 2-wire VG Local Channel - per month DS1 Interoffice Channel - Dedicated Transport EEL - Per Mile per month DS1 Interoffice Channel - Dedicated Transport EEL - Facility Termination per mont DS1 Channelization System per system per month DS1 Channelization Interface -VG per month DS1 Channelization Interface -VG per month NRC - Switch As is - EEL 1st | SOMAC SOMAC SOMAC SOMAC SOMAC ULDV2 1L5XX U1TF1 MQ1 1D1VG UNCCC | NA NA NA \$14.61 \$0.69 \$79.69 \$139.58 \$1.26 \$14.37 | \$44.18 \$238.43 \$145.55 \$13.39 \$9.59 \$18.02 \$0.60 \$99.79 \$16.388 \$1.78 \$16.86 | \$130.69 \$331.77 \$202.63 \$13.45 \$9.63 \$16.28 \$0.31 \$63.39 \$137.97 \$2.20 \$12.97 | NA NA NA NA \$22.26 \$0.45 \$55.05 \$200.01 \$1.40 \$16.86 | \$149.23 \$297.96 \$181.39 \$12.29 \$8.80 \$14.94 \$0.78 \$93.40 \$209.87 \$1.62 \$12.70 | NA NA NA NA \$17.83 \$0.66 \$74.40 \$146.87 \$1.45 \$15.41 | \$202.67 \$338.55 \$200.06 \$15.76 \$11.28 \$14.83 \$0.58 \$71.32 \$177.72 \$1.64 \$16.86 | NA NA NA NA \$16.83 \$0.76 \$94.98 \$179.81 \$1.93 \$28.87 | \$156.47 \$222.87 \$135.80 \$12.61 \$9.03 \$19.02 \$0.35 \$75.83 \$165.21 \$1.25 \$16.86 |
| NRC - Switch As is - EEL - Disconnect - Add1 UNCCC \$15.21 \$13.92 \$12.61 | 2. | NRC - DS1- Interoffice Channel - Facility Termination - Add'l NRC - DS1 Channelization System - 1st NRC - DS1 Channelization System - Add'l NRC - DS1 Channelization Sys. Interface OCU-DP card per month(2.4-64kbps) - 1 NRC - DS1 Channelization Sys. Interface OCU-DP card per month(2.4-64kbps) - A wire VG Local Channel/DS1 Interoffice Channel - Dedicated Transport EEL 2-wire VG Local Channel - per month DS1 Interoffice Channel - Dedicated Transport EEL - Per Mile per month DS1 Interoffice Channel - Dedicated Transport EEL - Facility Termination per mont DS1 Channelization System per system per month DS1 Channelization Interface -VG per month DS1 Channelization Interface -VG per month NRC - Switch As is - EEL 1st | SOMAC SOMAC SOMAC SOMAC SOMAC ULDV2 1L5XX U1TF1 MQ1 1D1VG UNCCC | NA NA NA \$14.61 \$0.69 \$79.69 \$139.58 \$1.26 \$14.37 | \$44.18 \$238.43 \$145.55 \$13.39 \$9.59 \$18.02 \$0.60 \$99.79 \$16.388 \$1.78 \$16.86 | \$130.69 \$331.77 \$202.63 \$13.45 \$9.63 \$16.28 \$0.31 \$63.39 \$137.97 \$2.20 \$12.97 | NA NA NA NA \$22.26 \$0.45 \$55.05 \$200.01 \$1.40 \$16.86 | \$149.23 \$297.96 \$181.39 \$12.29 \$8.80 \$14.94 \$0.78 \$93.40 \$209.87 \$1.62 \$12.70 | NA NA NA NA \$17.83 \$0.66 \$74.40 \$146.87 \$1.45 \$15.41 | \$202.67 \$338.55 \$200.06 \$15.76 \$11.28 \$14.83 \$0.58 \$71.32 \$177.72 \$1.64 \$16.86 | NA NA NA NA \$16.83 \$0.76 \$94.98 \$179.81 \$1.93 \$28.87 | \$156.47 \$222.87 \$135.80 \$12.61 \$9.03 \$19.02 \$0.35 \$75.83 \$165.21 \$1.25 |
| NRC - Swrtch As is - EEL - Manual vs. Elect - 1st SOMAC \$56.43 \$51.31 \$45.46 \$51.31 \$42.70 \$55.41 \$51.31 \$56.54 \$51. NRC - Swrtch As is - EEL - Manual vs. Elect - Add'I SOMAC \$19.15 \$17.56 \$15.72 \$17.56 \$14.77 \$19.16 \$17.56 \$19.02 \$17. INTERIM NRCs FOR NEW EEL SUBJECT TO TRUE-UP: Oriando, Miami, Ft New Orianabult New Charlotte New New New Nashvit NRC - 2-wire VG - Local Channel - 1st SOMAC NA \$477.33 \$401.65 NA \$430.71 NA \$1,156.37 NA \$287 NRC - 2-wire VG - Local Channel - 1st SOMAC NA \$124.32 \$70.82 NA \$14.11 NA \$193.13 NA \$39. NRC - DS1 - Facility Termination - 1st SOMAC NA \$447.83 \$166.01 NA \$1492.33 NA \$220.67 NA \$195 NRC - DS1 - Facility Termination - Add'I SOMAC NA \$242.096 NA \$220.07 NA | | NRC - DS1- Interoffice Channel - Facility Termination - Add'l NRC - DS1 Channelization System - 1st NRC - DS1 Channelization System - Add'l NRC - DS1 Channelization System - Add'l NRC - DS1 Channelization Sys. Interface OCU-DP card per month(2.4-64kbps) - 1 NRC - DS1 Channelization Sys. Interface OCU-DP card per month(2.4-64kbps) - A wire VG Local Channel/DS1 Interoffice Channel - Dedicated Transport EEL 2-wire VG Local Channel per month DS1 Interoffice Channel - Dedicated Transport EEL - Per Mile per month DS1 Interoffice Channel - Dedicated Transport EEL - Facility Termination per month DS1 Channelization System per system per month DS1 Channelization Interface - VG per month DS1 Channelization Interface - VG per month NRC - Switch As is - EEL - 1st NRC - Switch As is - EEL - Add'l | SOMAC SOMAC SOMAC SOMAC SOMAC ULDV2 1L5XX U1TF1 MQ1 1D1VG UNCCC UNCCC | NA NA NA NA S14.61 \$0.69 \$79.69 \$139.58 \$126 \$14.37 \$13.33 | \$44.18 \$238.43 \$145.55 \$13.39 \$9.59 \$18.02 \$0.60 \$99.79 \$163.88 \$1.78 \$16.86 \$15.48 | \$130.69 \$331.77 \$202.63 \$13.45 \$9.63 \$16.28 \$0.31 \$63.39 \$137.97 \$2.20 \$12.97 \$11.27 | NA NA NA NA \$22.26 \$0.45 \$55.05 \$200.01 \$1.40 \$16.86 \$15.48 | \$149.23 \$297.96 \$181.39 \$12.29 \$8.80 \$14.94 \$0.78 \$93.40 \$209.87 \$1.62 \$12.70 \$11.10 | NA NA NA NA \$17.83 \$0.66 \$74.40 \$146.87 \$1.45 \$15.41 \$13.33 | \$202.67 \$338.55 \$200.06 \$15.76 \$11.28 \$14.83 \$0.58 \$71.32 \$177.72 \$1.64 \$16.86 \$15.48 | NA NA NA NA S16.83 \$0.76 \$94.98 \$179.81 \$1.93 \$28.87 \$28.35 | \$156.47 \$222.87 \$135.30 \$12.61 \$9.03 \$19.02 \$0.35 \$75.83 \$165.21 \$1.25 \$16.86 \$15.48 |
| NRC - Switch As is - EEL- Manual vs. Elect - Add1 SOMAC \$19,15 \$17.56 \$14.77 \$19,16 \$17.56 \$19.02 \$17. INRC - Switch As is - EEL- Manual vs. Elect - Add1 SOMAC \$19,15 \$17.56 \$15.72 \$17.56 \$14.77 \$19,16 \$17.56 \$19.02 \$17. INRC - Switch As is - EEL- Manual vs. Elect - Add1 SOMAC Name Orlando, Miami, Ft Laud FL New Greensboro Charlotte Charlotte New Charlotte Nashrift NRC - 2-wire VG - Local Channel - 1st SOMAC NA \$124.32 \$70.82 NA \$133.13 NA \$39. NRC - DS1 - Facility Termination - 1st SOMAC NA \$447.33 \$166.01 NA \$186.69 NA \$226.40 NA \$195 NRC - DS1 - Facility Termination - Add1 SOMAC NA \$44.18 \$130.69 NA \$226.70 NA \$222.07 NRC - DS1 - Facility Termination - Add1 SOMAC NA \$14.256 \$148.03 NA \$132.20 NA \$222.07 NA \$222.07 | | NRC - DS1- Interoffice Channel - Facility Termination - Add'l NRC - DS1 Channelization System - 1st NRC - DS1 Channelization System - Add'l NRC - DS1 Channelization System - Add'l NRC - DS1 Channelization System - Add'l NRC - DS1 Channelization System - COLU-DP card per month(2.4-64kbps) - 1 NRC - DS1 Channelization Sys. Interface OCU-DP card per month(2.4-64kbps) - 1 NRC - DS1 Channelization Sys. Interface OCU-DP card per month(2.4-64kbps) - A wire VG Local Channel per month DS1 Interoffice Channel - Dedicated Transport EEL 2-wire VG Local Channel - Dedicated Transport EEL - Per Mile per month DS1 Interoffice Channel - Dedicated Transport EEL - Facility Termination per month DS1 Channelization System per system per month DS1 Channelization System per system per month DS1 Channelization System per system per month DS1 Channelization Interface -VG per month NRC - Switch As is - EEL - 1st NRC - Switch As is - EEL - Add'l NRC - Switch As is - EEL - Disconnect - 1st | SOMAC SOMAC SOMAC SOMAC SOMAC ULDV2 1L5XX U1TF1 MQ1 1D1VG UNCCC UNCCC | NA NA NA NA \$14.61 \$0.69 \$79.69 \$139.58 \$1.26 \$14.37 \$13.33 \$15.21 | \$44.18 \$238.43 \$145.55 \$13.39 \$9.59 \$18.02 \$0.60 \$99.79 \$163.88 \$1.78 \$16.86 \$15.48 \$13.92 | \$130.69 \$331.77 \$202.63 \$13.45 \$9.63 \$16.28 \$0.31 \$63.39 \$137.97 \$2.20 \$12.97 \$11.27 \$12.61 | NA NA NA NA \$22.26 \$0.45 \$55.05 \$200.01 \$1.40 \$16.86 \$15.48 \$15.48 | \$149.23 \$297.96 \$181.39 \$12.29 \$8.80 \$14.94 \$0.78 \$93.40 \$209.87 \$1.62 \$12.70 \$11.10 \$12.66 | NA NA NA NA \$17.83 \$0.66 \$74.40 \$146.87 \$1.45 \$15.41 \$13.33 \$15.21 | \$202.67 \$338.55 \$200.06 \$15.76 \$11.28 \$14.83 \$0.58 \$71.32 \$177.72 \$1.64 \$16.86 \$15.48 \$15.48 | NA NA NA NA S16.83 \$0.76 \$94.98 \$179.81 \$1.93 \$28.87 \$28.35 TBA | \$156.47 \$222.87 \$135.30 \$12.61 \$19.02 \$0.35 \$75.83 \$165.21 \$1.25 \$16.86 \$15.48 \$13.92 |
| Oriando, Miami, Ft Laud FL Oriando, Miami, Ft Laud FL New Orieans LA Greensboro Chariotte NC Nathrift NRC - 2-wire VG - Local Channel - 1st SOMAC NA \$477.33 \$401.69 NA \$430.71 NA \$1,156.37 NA \$287 NRC - 2-wire VG - Local Channel - 1st SOMAC NA \$124.32 \$70.82 NA \$1430.71 NA \$135.37 NA \$287 NRC - 2-wire VG - Local Channel - Add1 SOMAC NA \$124.32 \$70.82 NA \$74.41 NA \$193.13 NA \$39. NRC - DS1 - Facility Termination - 1st SOMAC NA \$441.18 \$130.69 NA \$226.40 NA \$192.13 NA \$195 NRC - DS1 - Facility Termination - Add1 SOMAC NA \$240.96 NA \$126.01 NA \$220.07 NA \$202.67 NA \$222.67 NA \$222.67 <td< td=""><td></td><td>NRC - DS1- Interoffice Channel - Facility Termination - Add'l NRC - DS1 Channelization System - 1st NRC - DS1 Channelization System - Add'l NRC - DS1 Channelization System - Add'l NRC - DS1 Channelization System - Add'l NRC - DS1 Channelization System - COLU-DP card per month(2.4-64kbps) - 1 NRC - DS1 Channelization Sys. Interface OCU-DP card per month(2.4-64kbps) - A wire VG Local Channel per month DS1 Interoffice Channel - Dedicated Transport EEL 2-wire VG Local Channel - Dedicated Transport EEL - Per Mile per month DS1 Interoffice Channel - Dedicated Transport EEL - Per Mile per month DS1 Interoffice Channel - Dedicated Transport EEL - Facility Termination per month DS1 Channelization System per system per month DS1 Channelization Interface -VG per month NRC - Switch As is - EEL - 1st NRC - Switch As is - EEL - Disconnect - 1st NRC - Switch As is - EEL - Disconnect - Add'l</td><td>SOMAC SOMAC SOMAC SOMAC SOMAC ULDV2 1L5XX U1TF1 MQ1 1D1VG UNCCC UNCCC UNCCC</td><td>NA NA NA NA \$14.61 \$0.69 \$79.69 \$139.58 \$1.26 \$14.37 \$13.33 \$15.21 \$15.21</td><td>\$44.18 \$238.43 \$145.55 \$13.39 \$9.59 \$18.02 \$0.60 \$99.79 \$16.88 \$1.78 \$16.86 \$15.48 \$15.48 \$13.92 \$13.92</td><td>\$130.69 \$331.77 \$202.63 \$13.45 \$9.63 \$16.28 \$0.31 \$63.39 \$13.97 \$2.20 \$12.97 \$1.27 \$12.61 \$12.61</td><td>NA NA NA NA \$22.26 \$0.45 \$55.05 \$200.01 \$1.40 \$16.86 \$15.48 \$15.48 \$13.92 \$13.92</td><td>\$149.23 \$297.96 \$181.39 \$12.29 \$8.80 \$14.94 \$0.78 \$93.40 \$209.87 \$1.62 \$12.70 \$11.10 \$12.66 \$12.66 \$12.66</td><td>NA NA NA NA S17.83 \$0.66 \$74.40 \$146.87 \$1.45 \$145.87 \$1.45 \$15.41 \$13.33 \$15.21 \$15.21</td><td>\$202.67 \$338.55 \$200.06 \$15.76 \$11.28 \$14.83 \$0.58 \$71.32 \$17.72 \$1.64 \$16.86 \$15.48 \$15.48 \$15.48 \$15.48</td><td>NA NA NA NA \$16.83 \$0.76 \$94.98 \$179.81 \$1.93 \$28.87 \$28.87 \$28.35 TBA TBA</td><td>\$156,47 \$222.87 \$135.80 \$12.61 \$9.03 \$19.02 \$0.35 \$75.83 \$165.21 \$1.25 \$16.86 \$15.48 \$13.92 \$13.92</td></td<> | | NRC - DS1- Interoffice Channel - Facility Termination - Add'l NRC - DS1 Channelization System - 1st NRC - DS1 Channelization System - Add'l NRC - DS1 Channelization System - Add'l NRC - DS1 Channelization System - Add'l NRC - DS1 Channelization System - COLU-DP card per month(2.4-64kbps) - 1 NRC - DS1 Channelization Sys. Interface OCU-DP card per month(2.4-64kbps) - A wire VG Local Channel per month DS1 Interoffice Channel - Dedicated Transport EEL 2-wire VG Local Channel - Dedicated Transport EEL - Per Mile per month DS1 Interoffice Channel - Dedicated Transport EEL - Per Mile per month DS1 Interoffice Channel - Dedicated Transport EEL - Facility Termination per month DS1 Channelization System per system per month DS1 Channelization Interface -VG per month NRC - Switch As is - EEL - 1st NRC - Switch As is - EEL - Disconnect - 1st NRC - Switch As is - EEL - Disconnect - Add'l | SOMAC SOMAC SOMAC SOMAC SOMAC ULDV2 1L5XX U1TF1 MQ1 1D1VG UNCCC UNCCC UNCCC | NA NA NA NA \$14.61 \$0.69 \$79.69 \$139.58 \$1.26 \$14.37 \$13.33 \$15.21 \$15.21 | \$44.18 \$238.43 \$145.55 \$13.39 \$9.59 \$18.02 \$0.60 \$99.79 \$16.88 \$1.78 \$16.86 \$15.48 \$15.48 \$13.92 \$13.92 | \$130.69 \$331.77 \$202.63 \$13.45 \$9.63 \$16.28 \$0.31 \$63.39 \$13.97 \$2.20 \$12.97 \$1.27 \$12.61 \$12.61 | NA NA NA NA \$22.26 \$0.45 \$55.05 \$200.01 \$1.40 \$16.86 \$15.48 \$15.48 \$13.92 \$13.92 | \$149.23 \$297.96 \$181.39 \$12.29 \$8.80 \$14.94 \$0.78 \$93.40 \$209.87 \$1.62 \$12.70 \$11.10 \$12.66 \$12.66 \$12.66 | NA NA NA NA S17.83 \$0.66 \$74.40 \$146.87 \$1.45 \$145.87 \$1.45 \$15.41 \$13.33 \$15.21 \$15.21 | \$202.67 \$338.55 \$200.06 \$15.76 \$11.28 \$14.83 \$0.58 \$71.32 \$17.72 \$1.64 \$16.86 \$15.48 \$15.48 \$15.48 \$15.48 | NA NA NA NA \$16.83 \$0.76 \$94.98 \$179.81 \$1.93 \$28.87 \$28.87 \$28.35 TBA TBA | \$156,47 \$222.87 \$135.80 \$12.61 \$9.03 \$19.02 \$0.35 \$75.83 \$165.21 \$1.25 \$16.86 \$15.48 \$13.92 \$13.92 |
| Miami, Ft Laud FL New Charlotte Charlotte Na hvit NRC - 2-wire VG - Local Channel - 1st SOMAC NA \$477.33 \$401.69 NA \$430.71 NA \$1,156.37 NA \$287 NRC - 2-wire VG - Local Channel - 1st SOMAC NA \$477.33 \$401.69 NA \$430.71 NA \$1,156.37 NA \$287 NRC - 2-wire VG - Local Channel - Add1 SOMAC NA \$124.32 \$70.82 NA \$74.41 NA \$193.13 NA \$39. NRC - DS1 - Facility Termination - 1st SOMAC NA \$441.18 \$130.69 NA \$264.00 NA \$195 NRC - DS1 - Facility Termination - Add1 SOMAC NA \$240.96 NA \$220.07 NA \$202.67 NA \$222 NRC - DS1 Channelization System - 1st SOMAC NA \$142.56 \$148.03 NA \$135.20 NA \$132.57 NA \$132 NRC - DS1 Channelization System - Add1 SOMAC NA \$142.56 \$148.03 NA | | NRC - DS1- Interoffice Channel - Facility Termination - Add'l NRC - DS1 Channelization System - 1st NRC - DS1 Channelization System - Add'l NRC - DS1 Channelization Sys. Interface OCU-DP card per month(2.4-64kbps) - 1 NRC - DS1 Channelization Sys. Interface OCU-DP card per month(2.4-64kbps) - A wire VG Local Channel per month DS1 Interoffice Channel - Dedicated Transport EEL - Per Mile per month DS1 Interoffice Channel - Dedicated Transport EEL - Facility Termination per mont DS1 Channelization System per system per month DS1 Channelization Interface -VG per month NRC - Switch As is - EEL - 1st NRC - Switch As is - EEL - Disconnect - 1st NRC - Switch As is - EEL - Disconnect - 1st NRC - Switch As is - EEL - Disconnect - 1st NRC - Switch As is - EEL - Disconnect - 1st NRC - Switch As is - EEL - Disconnect - 1st | SOMAC SOMAC SOMAC SOMAC SOMAC ULDV2 1L5XX ULDV2 1L5XX ULDV2 1L5XX ULDV2 | NA NA NA NA \$14.61 \$0.69 \$139.58 \$1.26 \$14.37 \$13.33 \$15.21 \$15.21 \$56.43 | \$44.18 \$238.43 \$145.55 \$13.39 \$9.59 \$18.02 \$0.60 \$99.79 \$163.88 \$1.78 \$16.86 \$15.48 \$15.48 \$13.92 \$13.92 \$51.31 | \$130.69 \$331.77 \$202.63 \$13.45 \$9.63 \$16.28 \$0.31 \$63.39 \$137.97 \$2.20 \$12.97 \$11.27 \$12.61 \$12.61 \$45.46 | NA NA NA NA S22.26 \$0.45 \$55.05 \$200.01 \$1.40 \$16.86 \$15.48 \$15.48 \$13.92 \$13.92 \$51.31 | \$149.23 \$297.96 \$181.39 \$12.29 \$8.80 \$14.94 \$0.78 \$93.40 \$209.87 \$1.62 \$12.70 \$11.10 \$12.66 \$12.66 \$12.66 \$42.70 | NA NA NA NA S17.83 \$0.66 \$74.40 \$146.87 \$1.45 \$146.87 \$1.45 \$15.41 \$13.33 \$15.21 \$15.21 \$15.21 \$55.41 | \$202.67 \$338.55 \$200.06 \$15.76 \$11.28 \$14.83 \$0.58 \$71.32 \$177.72 \$1.64 \$16.86 \$15.48 \$13.92 \$13.92 \$51.31 | NA NA NA NA \$16.83 \$0.76 \$94.98 \$179.81 \$1.93 \$28.87 \$28.35 TBA TBA TBA | \$156.47 \$222.87 \$135.30 \$12.61 \$9.03 \$19.02 \$0.35 \$75.83 \$165.21 \$1.25 \$16.86 \$15.48 \$15.48 \$13.92 \$13.92 \$13.92 \$51.31 |
| INTERIM NRCs FOR NEW EEL SUBJECT TO TRUE-UP: Laud FL Orleans LA NC Nashvill NRC - 2-wire VG - Local Channel - 1st SOMAC NA \$477.33 \$401.69 NA \$430.71 NA \$1,156.37 NA \$287 NRC - 2-wire VG - Local Channel - Add1 SOMAC NA \$124.32 \$70.82 NA \$74.41 NA \$193.13 NA \$39. NRC - DS1 - Facility Termination - 1st SOMAC NA \$45.91 \$166.01 NA \$186.99 NA \$256.40 NA \$195 NRC - DS1 - Facility Termination - Add1 SOMAC NA \$44.18 \$130.69 NA \$220.67 NA \$195 NRC - DS1 - Facility Termination - Add1 SOMAC NA \$243.06 \$144.08 \$149.23 NA \$202.67 NA \$195 NRC - DS1 Channelization System - 1st SOMAC NA \$236.06 \$240.96 NA \$220.07 NA \$301.74 NA \$222 NRC - DS1 Channelization System - Add1 SOMAC NA \$142.56 <td></td> <td>NRC - DS1- Interoffice Channel - Facility Termination - Add'l NRC - DS1 Channelization System - 1st NRC - DS1 Channelization System - Add'l NRC - DS1 Channelization Sys. Interface OCU-DP card per month(2.4-64kbps) - 1 NRC - DS1 Channelization Sys. Interface OCU-DP card per month(2.4-64kbps) - A wire VG Local Channel per month DS1 Interoffice Channel - Dedicated Transport EEL - Per Mile per month DS1 Interoffice Channel - Dedicated Transport EEL - Facility Termination per mont DS1 Channelization System per system per month DS1 Channelization Interface -VG per month NRC - Switch As is - EEL - 1st NRC - Switch As is - EEL - Disconnect - 1st NRC - Switch As is - EEL - Disconnect - 1st NRC - Switch As is - EEL - Disconnect - 1st NRC - Switch As is - EEL - Disconnect - 1st NRC - Switch As is - EEL - Disconnect - 1st</td> <td>SOMAC SOMAC SOMAC SOMAC SOMAC ULDV2 1L5XX ULDV2 1L5XX ULDV2 1L5XX ULDV2</td> <td>NA NA NA NA \$14.61 \$0.69 \$139.58 \$1.26 \$14.37 \$13.33 \$13.33 \$15.21 \$15.21 \$56.43</td> <td>\$44.18 \$238.43 \$145.55 \$13.39 \$9.59 \$18.02 \$0.60 \$99.79 \$163.88 \$1.78 \$16.86 \$15.48 \$13.92 \$13.92 \$13.92 \$51.31 \$17.56</td> <td>\$130.69 \$331.77 \$202.63 \$13.45 \$9.63 \$16.28 \$0.31 \$63.39 \$137.97 \$2.20 \$12.97 \$11.27 \$12.61 \$12.61 \$45.46</td> <td>NA NA NA NA S22.26 \$0.45 \$55.05 \$200.01 \$1.40 \$16.86 \$15.48 \$15.48 \$13.92 \$13.92 \$51.31</td> <td>\$149.23 \$297.96 \$181.39 \$12.29 \$8.80 \$14.94 \$0.78 \$93.40 \$209.87 \$1.62 \$12.70 \$11.10 \$12.66 \$12.66 \$12.66 \$42.70</td> <td>NA NA NA NA S17.83 \$0.66 \$74.40 \$146.87 \$1.45 \$146.87 \$1.45 \$15.41 \$13.33 \$15.21 \$15.21 \$15.21 \$55.41</td> <td>\$202.67 \$338.55 \$200.06 \$15.76 \$11.28 \$14.83 \$0.58 \$71.32 \$177.72 \$1.64 \$16.86 \$15.48 \$15.48 \$13.92 \$13.92 \$13.92 \$13.92 \$13.92 \$13.92</td> <td>NA NA NA NA \$16.83 \$0.76 \$94.98 \$179.81 \$1.93 \$28.87 \$28.35 TBA TBA TBA</td> <td>\$156.47 \$222.87 \$135.30 \$12.61 \$19.02 \$0.35 \$75.83 \$165.21 \$1.25 \$16.86 \$15.48 \$15.48 \$13.92 \$13.92</td> | | NRC - DS1- Interoffice Channel - Facility Termination - Add'l NRC - DS1 Channelization System - 1st NRC - DS1 Channelization System - Add'l NRC - DS1 Channelization Sys. Interface OCU-DP card per month(2.4-64kbps) - 1 NRC - DS1 Channelization Sys. Interface OCU-DP card per month(2.4-64kbps) - A wire VG Local Channel per month DS1 Interoffice Channel - Dedicated Transport EEL - Per Mile per month DS1 Interoffice Channel - Dedicated Transport EEL - Facility Termination per mont DS1 Channelization System per system per month DS1 Channelization Interface -VG per month NRC - Switch As is - EEL - 1st NRC - Switch As is - EEL - Disconnect - 1st NRC - Switch As is - EEL - Disconnect - 1st NRC - Switch As is - EEL - Disconnect - 1st NRC - Switch As is - EEL - Disconnect - 1st NRC - Switch As is - EEL - Disconnect - 1st | SOMAC SOMAC SOMAC SOMAC SOMAC ULDV2 1L5XX ULDV2 1L5XX ULDV2 1L5XX ULDV2 | NA NA NA NA \$14.61 \$0.69 \$139.58 \$1.26 \$14.37 \$13.33 \$13.33 \$15.21 \$15.21 \$56.43 | \$44.18 \$238.43 \$145.55 \$13.39 \$9.59 \$18.02 \$0.60 \$99.79 \$163.88 \$1.78 \$16.86 \$15.48 \$13.92 \$13.92 \$13.92 \$51.31 \$17.56 | \$130.69 \$331.77 \$202.63 \$13.45 \$9.63 \$16.28 \$0.31 \$63.39 \$137.97 \$2.20 \$12.97 \$11.27 \$12.61 \$12.61 \$45.46 | NA NA NA NA S22.26 \$0.45 \$55.05 \$200.01 \$1.40 \$16.86 \$15.48 \$15.48 \$13.92 \$13.92 \$51.31 | \$149.23 \$297.96 \$181.39 \$12.29 \$8.80 \$14.94 \$0.78 \$93.40 \$209.87 \$1.62 \$12.70 \$11.10 \$12.66 \$12.66 \$12.66 \$42.70 | NA NA NA NA S17.83 \$0.66 \$74.40 \$146.87 \$1.45 \$146.87 \$1.45 \$15.41 \$13.33 \$15.21 \$15.21 \$15.21 \$55.41 | \$202.67 \$338.55 \$200.06 \$15.76 \$11.28 \$14.83 \$0.58 \$71.32 \$177.72 \$1.64 \$16.86 \$15.48 \$15.48 \$13.92 \$13.92 \$13.92 \$13.92 \$13.92 \$13.92 | NA NA NA NA \$16.83 \$0.76 \$94.98 \$179.81 \$1.93 \$28.87 \$28.35 TBA TBA TBA | \$156.47 \$222.87 \$135.30 \$12.61 \$19.02 \$0.35 \$75.83 \$165.21 \$1.25 \$16.86 \$15.48 \$15.48 \$13.92 \$13.92 |
| NRC - 2-wire VG - Local Channel - 1st SOMAC NA \$477.33 \$401.65 NA \$430.71 NA \$1,156.37 NA \$287 NRC - 2-wire VG - Local Channel - Add'I SOMAC NA \$124.32 \$70.82 NA \$74.41 NA \$193.13 NA \$39. NRC - DS1 - Facility Termination - 1st SOMAC NA \$45.91 \$166.01 NA \$186.69 NA \$256.40 NA \$195 NRC - DS1 - Facility Termination - Add'I SOMAC NA \$44.18 \$130.69 NA \$220.67 NA \$195 NRC - DS1 - Facility Termination - Add'I SOMAC NA \$24.18 \$130.69 NA \$120.27 NA \$220.67 NA \$122 NRC - DS1 - Channelization System - 1st SOMAC NA \$24.18 \$130.69 NA \$120.27 NA \$202.67 NA \$220.07 NA \$202.67 NA \$222.07 NA \$202.67 NA \$222.07 NA \$202.67 NA \$222.07 NA | | NRC - DS1- Interoffice Channel - Facility Termination - Add'l NRC - DS1 Channelization System - 1st NRC - DS1 Channelization System - Add'l NRC - DS1 Channelization Sys. Interface OCU-DP card per month(2.4-64kbps) - 1 NRC - DS1 Channelization Sys. Interface OCU-DP card per month(2.4-64kbps) - A wire VG Local Channel per month DS1 Interoffice Channel - Dedicated Transport EEL - Per Mile per month DS1 Interoffice Channel - Dedicated Transport EEL - Facility Termination per mont DS1 Channelization System per system per month DS1 Channelization Interface -VG per month NRC - Switch As is - EEL - 1st NRC - Switch As is - EEL - Disconnect - 1st NRC - Switch As is - EEL - Disconnect - 1st NRC - Switch As is - EEL - Disconnect - 1st NRC - Switch As is - EEL - Disconnect - 1st NRC - Switch As is - EEL - Disconnect - 1st | SOMAC SOMAC SOMAC SOMAC SOMAC ULDV2 1L5XX ULDV2 1L5XX ULDV2 1L5XX ULDV2 | NA NA NA NA \$14.61 \$0.69 \$139.58 \$1.26 \$14.37 \$13.33 \$13.33 \$15.21 \$15.21 \$56.43 | \$44.18 \$238.43 \$145.55 \$13.39 \$9.59 \$18.02 \$0.60 \$99.79 \$163.88 \$1.78 \$16.86 \$15.48 \$13.92 \$13.92 \$13.92 \$1.31 \$1.756 Ortando, | \$130.69 \$331.77 \$202.63 \$13.45 \$9.63 \$16.28 \$0.31 \$63.39 \$137.97 \$2.20 \$12.97 \$11.27 \$12.61 \$12.61 \$45.46 | NA NA NA NA S22.26 \$0.45 \$55.05 \$200.01 \$1.40 \$16.86 \$15.48 \$15.48 \$13.92 \$13.92 \$51.31 | \$149.23 \$297.96 \$181.39 \$12.29 \$8.80 \$0.78 \$93.40 \$209.87 \$1.62 \$12.70 \$11.10 \$12.66 \$12.66 \$42.70 \$14.77 | NA NA NA NA S17.83 \$0.66 \$74.40 \$146.87 \$1.45 \$146.87 \$1.45 \$15.41 \$13.33 \$15.21 \$15.21 \$15.21 \$55.41 | \$202.67 \$338.55 \$200.06 \$15.76 \$11.28 \$14.83 \$0.58 \$71.32 \$177.72 \$1.64 \$16.86 \$15.48 \$15.48 \$13.92 \$13.92 \$13.92 \$13.92 \$13.92 \$13.756 Greensboro | NA NA NA NA \$16.83 \$0.76 \$94.98 \$179.81 \$1.93 \$28.87 \$28.35 TBA TBA TBA | \$156.47 \$222.87 \$135.30 \$12.61 \$9.03 \$19.02 \$0.35 \$75.83 \$165.21 \$1.25 \$16.86 \$15.48 \$15.48 \$13.92 \$13.92 \$13.92 \$51.31 |
| NRC - 2-wre VG - Local Channel - Add1 SOMAC NA \$124.32 \$70.82 NA \$74.41 NA \$193.13 NA \$39. NRC - DS1 - Facility Termination - 1st SOMAC NA \$45.91 \$166.01 NA \$256.40 NA \$195 NRC - DS1 - Facility Termination - Add1 SOMAC NA \$44.18 \$130.69 NA \$226.70 NA \$195 NRC - DS1 - Facility Termination - Add1 SOMAC NA \$44.18 \$130.69 NA \$220.67 NA \$126 NRC - DS1 Channelization System - 1st SOMAC NA \$235.06 \$240.96 NA \$220.07 NA \$301.74 NA \$222 NRC - DS1 Channelization System - Add1 SOMAC NA \$142.56 \$148.03 NA \$135.20 NA \$182.57 NA \$135 | | NRC - DS1- Interoffice Channel - Facility Termination - Add'l NRC - DS1 Channelization System - 1st NRC - DS1 Channelization System - Add'l NRC - DS1 Channelization Sys. Interface OCU-DP card per month(2.4-64kbps) - 1 NRC - DS1 Channelization Sys. Interface OCU-DP card per month(2.4-64kbps) - A wire VG Local Channel per month DS1 Interoffice Channel - Dedicated Transport EEL 2-wire VG Local Channel per month DS1 Interoffice Channel - Dedicated Transport EEL - Facility Termination per month DS1 Interoffice Channel - Dedicated Transport EEL - Facility Termination per month DS1 Channelization System per system per month DS1 Channelization System per system per month DS1 Channelization Interface -VG per month NRC - Switch As is - EEL - 1st NRC - Switch As is - EEL - Add'l NRC - Switch As is - EEL - Disconnect - 1st NRC - Switch As is - EEL - Manual vs. Elect - 1st NRC - Switch As is - EEL - Manual vs. Elect - Add'l | SOMAC SOMAC SOMAC SOMAC SOMAC ULDV2 1L5XX ULDV2 1L5XX ULDV2 1L5XX ULDV2 | NA NA NA NA \$14.61 \$0.69 \$139.58 \$1.26 \$14.37 \$13.33 \$13.33 \$15.21 \$15.21 \$56.43 | \$44.18 \$238.43 \$145.55 \$13.39 \$9.59 \$18.02 \$0.60 \$99.79 \$163.88 \$1.78 \$16.86 \$15.48 \$13.92 | \$130.69 \$331.77 \$202.63 \$13.45 \$9.63 \$16.28 \$0.31 \$63.39 \$137.97 \$2.20 \$12.97 \$11.27 \$12.61 \$12.61 \$45.46 | NA NA NA NA S22.26 \$0.45 \$55.05 \$200.01 \$1.40 \$16.86 \$15.48 \$15.48 \$13.92 \$13.92 \$51.31 | \$149.23 \$297.96 \$181.39 \$12.29 \$8.80 \$14.94 \$0.78 \$93.40 \$209.87 \$1.62 \$12.70 \$11.10 \$12.66 \$12.66 \$42.70 \$14.77 New | NA NA NA NA S17.83 \$0.66 \$74.40 \$146.87 \$1.45 \$146.87 \$1.45 \$15.41 \$13.33 \$15.21 \$15.21 \$15.21 \$55.41 | \$202.67 \$338.55 \$200.06 \$15.76 \$11.28 \$14.83 \$0.58 \$71.32 \$177.72 \$1.64 \$16.86 \$15.48 \$15.48 \$13.92 \$13. | NA NA NA NA \$16.83 \$0.76 \$94.98 \$179.81 \$1.93 \$28.87 \$28.35 TBA TBA TBA | \$156,47 \$222.87 \$135.80 \$12.61 \$19.02 \$0.35 \$15.83 \$165.21 \$1.25 \$16.86 \$15.48 \$13.92 \$13.92 \$13.92 \$1.31 \$17.56 |
| NRC - DS1 - Facility Termination - 1st SOMAC NA \$45.91 \$166.01 NA \$186.69 NA \$256.40 NA \$195 NRC - DS1 - Facility Termination - Add'I SOMAC NA \$44.18 \$130.69 NA \$1256.40 NA \$195 NRC - DS1 - Facility Termination - Add'I SOMAC NA \$44.18 \$130.69 NA \$129.23 NA \$202.67 NA \$156 NRC - DS1 Channelization System - 1st SOMAC NA \$235.06 \$240.96 NA \$220.07 NA \$301.74 NA \$222 NRC - DS1 Channelization System - Add'I SOMAC NA \$142.56 \$148.03 NA \$135.20 NA \$182.57 NA \$135 | | NRC - DS1- Interoffice Channel - Facility Termination - Add'l NRC - DS1 Channelization System - 1st NRC - DS1 Channelization System - Add'l NRC - DS1 Channelization Sys. Interface OCU-DP card per month(2.4-64kbps) - 1 NRC - DS1 Channelization Sys. Interface OCU-DP card per month(2.4-64kbps) - A wire VG Local Channel per month DS1 Interoffice Channel - Dedicated Transport EEL 2-wire VG Local Channel - Dedicated Transport EEL - Per Mile per month DS1 Interoffice Channel - Dedicated Transport EEL - Facility Termination per month DS1 Channelization System per system per month DS1 Channelization Interface -VG per month DS1 Channelization Interface -VG per month NRC - Switch As is - EEL - 1st NRC - Switch As is - EEL - Disconnect - 1st NRC - Switch As is - EEL - Disconnect - 1st NRC - Switch As is - EEL - Manual vs. Elect - 1st NRC - Switch As is - EEL - Manual vs. Elect - 1st NRC - Switch As is - EEL - Manual vs. Elect - Add'l INTERIM NRCs FOR NEW EEL SUBJECT TO TRUE-UP: | SOMAC SOMAC SOMAC SOMAC SOMAC ULDV2 1L5XX U1TF1 MQ1 1D1VG UNCCC UNCCC UNCCC UNCCC UNCCC SOMAC | NA NA NA NA \$14.61 \$0.69 \$79.69 \$139.58 \$1.26 \$14.37 \$133.33 \$15.21 \$15.21 \$15.21 \$56.43 \$19.15 | \$44.18 \$238.43 \$145.55 \$13.39 \$9.59 \$18.02 \$0.60 \$99.79 \$163.88 \$1.78 \$16.86 \$15.48 \$15.48 \$13.92 \$15.92 | \$130.69 \$331.77 \$202.63 \$13.45 \$9.63 \$16.28 \$0.31 \$63.39 \$137.97 \$2.20 \$12.97 \$11.27 \$12.61 \$12.61 \$45.46 \$15.72 | NA NA NA NA \$22.26 \$0.45 \$55.05 \$200.01 \$1.40 \$16.86 \$15.48 \$15.48 \$13.92 \$13.92 \$13.92 \$13.92 \$13.92 | \$149.23 \$297.96 \$181.39 \$12.29 \$8.80 \$14.94 \$0.78 \$93.40 \$209.87 \$1.62 \$12.70 \$11.10 \$12.66 \$12.66 \$12.66 \$42.70 \$14.77 New Orteans LA | NA NA NA NA S17.83 \$0.66 \$74.40 \$146.87 \$1.45 \$15.41 \$13.33 \$15.21 \$15.21 \$15.21 \$15.21 \$15.21 \$15.21 | \$202.67 \$338.55 \$200.06 \$15.76 \$11.28 \$11.29 \$51.31 \$17.56 \$17 | NA NA NA NA S16.83 \$0.76 \$94.98 \$179.81 \$1.93 \$28.87 \$28.35 TBA TBA TBA \$56.54 \$19.02 | \$156,47 \$222.87 \$135.80 \$12.61 \$9.03 \$19.02 \$0.35 \$75.83 \$165.21 \$1.25 \$16.86 \$15.48 \$13.92 \$15.93 \$15.9 |
| NRC - DS1 - Facility Termination - Add'l SOMAC NA \$44.18 \$130.69 NA \$149.23 NA \$202.67 NA \$156 NRC - DS1 Channelization System - 1st SOMAC NA \$235.06 \$240.96 NA \$220.07 NA \$301.74 NA \$222 NRC - DS1 Channelization System - Add'l SOMAC NA \$142.56 \$148.03 NA \$135.20 NA \$132.57 NA \$135 | | NRC - DS1- Interoffice Channel - Facility Termination - Add'l NRC - DS1 Channelization System - 1st NRC - DS1 Channelization System - Add'l NRC - DS1 Channelization Sys. Interface OCU-DP card per month(2.4-64kbps) - 1 NRC - DS1 Channelization Sys. Interface OCU-DP card per month(2.4-64kbps) - A wire VG Local Channel/DS1 Interoffice Channel - Dedicated Transport EEL 2-wire VG Local Channel per month DS1 Interoffice Channel - Dedicated Transport EEL - Per Mile per month DS1 Interoffice Channel - Dedicated Transport EEL - Facility Termination per month DS1 Interoffice Channel - Dedicated Transport EEL - Facility Termination per month DS1 Channelization System per system per month DS1 Channelization Interface -VG per month NRC - Switch As is - EEL - 1st NRC - Switch As is - EEL - Disconnect - 1st NRC - Switch As is - EEL - Manual vs. Elect - 1st NRC - Switch As is - EEL - Manual vs. Elect - 1st NRC - Switch As is - EEL - Manual vs. Elect - 1st NRC - Switch As is - EEL - Manual vs. Elect - 1st NRC - Switch As is - EEL - Manual vs. Elect - 1st NRC - Switch As is - EEL - Manual vs. Elect - 1st NRC - Switch As is - EEL - Manual vs. Elect - 1st NRC - Switch As is - EEL - Manual vs. Elect - 1st NRC - Switch As is - EEL - Manual vs. Elect - 1st <td>SOMAC SOMAC SOMAC SOMAC SOMAC ULDV2 1L5XX U1TF1 MQ1 1D1VG UNCCC UNCCC UNCCC UNCCC SOMAC SOMAC</td> <td>NA NA NA NA NA \$14.61 \$0.69 \$79.69 \$139.58 \$1.26 \$14.37 \$15.21 \$15.21 \$15.21 \$15.21 \$15.21 \$19.15 \$19.15</td> <td>\$44.18 \$238.43 \$145.55 \$13.39 \$9.59 \$18.02 \$0.60 \$99.79 \$163.88 \$1.78 \$16.86 \$15.48 \$15.48 \$13.92 \$14.02 \$15.31 \$17.66 Criando, Miami, Ft \$47.33</td> <td>\$130.69 \$331.77 \$202.63 \$13.45 \$9.63 \$16.28 \$0.31 \$63.39 \$137.97 \$2.20 \$137.97 \$12.61 \$12.61 \$12.61 \$45.46 \$15.72 \$4401.69</td> <td>NA NA NA NA S22.26 \$0.45 \$55.05 \$200.01 \$140 \$16.86 \$15.48 \$13.92 \$13.92 \$13.92 \$13.92 \$13.92 \$13.92 \$17.56</td> <td>\$149.23 \$297.96 \$181.39 \$12.29 \$8.80 \$14.94 \$0.78 \$93.40 \$209.87 \$1.62 \$1.62 \$1.62 \$1.62 \$1.66 \$12.66 \$12.66 \$12.66 \$12.66 \$12.66 \$42.70 \$11.10 \$12.66 \$12.66 \$42.70 \$14.94 \$12.66 \$12.66 \$42.70 \$14.94 \$12.66 \$12.66 \$42.70 \$14.94 \$12.66 \$12.66 \$42.70 \$14.94 \$12.66 \$12.66 \$42.70 \$14.94 \$12.66 \$12.66 \$42.70 \$14.94 \$14.94 \$12.66 \$12.70 \$1.77 \$1.77 \$1.77 \$1.77 \$1.77 \$1.77 \$1.77 \$1.67 \$1.67 \$1.67 \$1.67 \$1.67 \$1.67 \$1.67 \$1.67 \$1.66 \$12.66 \$12.66 \$12.66 \$12.66 \$12.66 \$12.66 \$12.70 \$1.67 \$1.67 \$1.67 \$1.67 \$1.67 \$1.67 \$1.67 \$1.67 \$1.67 \$1.67 \$1.67 \$1.67 \$1.66 \$1.66 \$1.67 \$1.67 \$1.67 \$1.67 \$1.67 \$1.67 \$1.67 \$1.67 \$1.77 \$1.77 \$1.77 \$1.67 \$1.77</td> <td>NA NA NA NA S17.83 \$0.66 \$74.40 \$146.87 \$145 \$145.41 \$13.33 \$15.21 \$15.21 \$15.21 \$15.21 \$15.21 \$15.21 \$15.21 \$15.21 \$15.21 \$15.21 \$15.21 \$15.21</td> <td>\$202.67 \$338.55 \$200.06 \$15.76 \$11.28 \$14.83 \$0.58 \$71.32 \$17.72 \$1.64 \$16.86 \$15.48 \$13.92 \$13.92 \$13.92 \$13.92 \$13.92 \$13.92 \$13.92 \$13.92 \$1.31 \$17.56 Greensboro Charlotte NC \$1,156.37</td> <td>NA NA NA NA S16.83 \$0.76 \$94.98 \$179.81 \$1.93 \$28.87 \$28.87 \$28.35 TBA TBA \$56.54 \$19.02 NA</td> <td>\$156.47 \$222.87 \$135.30 \$12.61 \$9.03 \$19.02 \$0.35 \$75.83 \$165.21 \$1.25 \$16.86 \$15.48 \$13.92 \$13.92 \$13.92 \$51.31 \$17.56 NashvfileTN \$287.79</td> | SOMAC SOMAC SOMAC SOMAC SOMAC ULDV2 1L5XX U1TF1 MQ1 1D1VG UNCCC UNCCC UNCCC UNCCC SOMAC SOMAC | NA NA NA NA NA \$14.61 \$0.69 \$79.69 \$139.58 \$1.26 \$14.37 \$15.21 \$15.21 \$15.21 \$15.21 \$15.21 \$19.15 \$19.15 | \$44.18 \$238.43 \$145.55 \$13.39 \$9.59 \$18.02 \$0.60 \$99.79 \$163.88 \$1.78 \$16.86 \$15.48 \$15.48 \$13.92 \$14.02 \$15.31 \$17.66 Criando, Miami, Ft \$47.33 | \$130.69 \$331.77 \$202.63 \$13.45 \$9.63 \$16.28 \$0.31 \$63.39 \$137.97 \$2.20 \$137.97 \$12.61 \$12.61 \$12.61 \$45.46 \$15.72 \$4401.69 | NA NA NA NA S22.26 \$0.45 \$55.05 \$200.01 \$140 \$16.86 \$15.48 \$13.92 \$13.92 \$13.92 \$13.92 \$13.92 \$13.92 \$17.56 | \$149.23 \$297.96 \$181.39 \$12.29 \$8.80 \$14.94 \$0.78 \$93.40 \$209.87 \$1.62 \$1.62 \$1.62 \$1.62 \$1.66 \$12.66 \$12.66 \$12.66 \$12.66 \$12.66 \$42.70 \$11.10 \$12.66 \$12.66 \$42.70 \$14.94 \$12.66 \$12.66 \$42.70 \$14.94 \$12.66 \$12.66 \$42.70 \$14.94 \$12.66 \$12.66 \$42.70 \$14.94 \$12.66 \$12.66 \$42.70 \$14.94 \$12.66 \$12.66 \$42.70 \$14.94 \$14.94 \$12.66 \$12.70 \$1.77 \$1.77 \$1.77 \$1.77 \$1.77 \$1.77 \$1.77 \$1.67 \$1.67 \$1.67 \$1.67 \$1.67 \$1.67 \$1.67 \$1.67 \$1.66 \$12.66 \$12.66 \$12.66 \$12.66 \$12.66 \$12.66 \$12.70 \$1.67 \$1.67 \$1.67 \$1.67 \$1.67 \$1.67 \$1.67 \$1.67 \$1.67 \$1.67 \$1.67 \$1.67 \$1.66 \$1.66 \$1.67 \$1.67 \$1.67 \$1.67 \$1.67 \$1.67 \$1.67 \$1.67 \$1.77 \$1.77 \$1.77 \$1.67 \$1.77 | NA NA NA NA S17.83 \$0.66 \$74.40 \$146.87 \$145 \$145.41 \$13.33 \$15.21 \$15.21 \$15.21 \$15.21 \$15.21 \$15.21 \$15.21 \$15.21 \$15.21 \$15.21 \$15.21 \$15.21 | \$202.67 \$338.55 \$200.06 \$15.76 \$11.28 \$14.83 \$0.58 \$71.32 \$17.72 \$1.64 \$16.86 \$15.48 \$13.92 \$13.92 \$13.92 \$13.92 \$13.92 \$13.92 \$13.92 \$13.92 \$1.31 \$17.56 Greensboro Charlotte NC \$1,156.37 | NA NA NA NA S16.83 \$0.76 \$94.98 \$179.81 \$1.93 \$28.87 \$28.87 \$28.35 TBA TBA \$56.54 \$19.02 NA | \$156.47 \$222.87 \$135.30 \$12.61 \$9.03 \$19.02 \$0.35 \$75.83 \$165.21 \$1.25 \$16.86 \$15.48 \$13.92 \$13.92 \$13.92 \$51.31 \$17.56 NashvfileTN \$287.79 |
| NRC - DS1 Channelization System - 1st SOMAC NA \$230.06 \$240.96 NA \$220.07 NA \$301.74 NA \$222 NRC - DS1 Channelization System - Add'I SOMAC NA \$142.56 \$148.03 NA \$135.20 NA \$182.57 NA \$135 | | NRC - DS1- Interoffice Channel - Facility Termination - Add'l NRC - DS1 Channelization System - 1st NRC - DS1 Channelization System - Add'l NRC - DS1 Channelization Sys. Interface OCU-DP card per month(2.4-64kbps) - 1 NRC - DS1 Channelization Sys. Interface OCU-DP card per month(2.4-64kbps) - 1 NRC - DS1 Channelization Sys. Interface OCU-DP card per month(2.4-64kbps) - A wire VG Local Channel per month DS1 Interoffice Channel - Dedicated Transport EEL 2-wire VG Local Channel per month DS1 Interoffice Channel - Dedicated Transport EEL - Per Mile per month DS1 Interoffice Channel - Dedicated Transport EEL - Facility Termination per month DS1 Channelization System per system per month DS1 Channelization Interface -VG per month NRC - Switch As is - EEL - 1st NRC - Switch As is - EEL - Disconnect - 1st NRC - Switch As is - EEL - Manual vs. Elect - 1st NRC - Switch As is - EEL - Manual vs. Elect - Add'l NRC - Switch As is - EEL - Manual vs. Elect - Add'l NRC - Switch As is - EEL - Manual vs. Elect - Add'l NRC - Switch As is - EEL - Manual vs. Elect - Add'l NRC - Switch As is - EEL - Manual vs. Elect - Add'l NRC - Switch As is - EEL - Manual vs. Elect - Add'l NRC - Switch As is - EEL - Manual vs. Elect - Add'l NRC - Swit | SOMAC SOMAC SOMAC SOMAC SOMAC ULDV2 1L5XX U1TF1 MQ1 1D1VG UNCCC UNCCC UNCCC UNCCC UNCCC SOMAC SOMAC | NA NA NA NA NA S14.61 \$0.69 \$79.69 \$139.58 \$126 \$14.37 \$13.33 \$15.21 \$15.21 \$56.43 \$19.15 \$19.15 \$19.15 \$19.15 | \$44.18 \$238.43 \$145.55 \$13.39 \$9.59 \$18.02 \$0.60 \$99.79 \$163.88 \$1.78 \$16.86 \$15.48 \$13.92 \$13.92 \$13.92 \$13.92 \$13.39 \$13.92 \$13.92 \$13.13 \$17.56 Orlando, Miami, Ft Laud FL \$477.33 \$124.32 | \$130.69 \$331.77 \$202.63 \$13.45 \$9.63 \$16.28 \$0.31 \$63.39 \$137.97 \$2.20 \$12.97 \$11.27 \$12.61 \$12.61 \$45.46 \$15.72 \$401.69 \$70.82 | NA NA NA NA S22.26 \$0.45 \$55.05 \$200.01 \$1.40 \$16.86 \$15.48 \$13.92 \$13.92 \$51.31 \$17.56 NA NA | \$149.23 \$297.96 \$181.39 \$12.29 \$8.80 \$14.94 \$0.78 \$93.40 \$209.87 \$1.62 \$12.66 \$12.66 \$42.70 \$14.77 New Orleans LA \$430.71 \$74.41 | NA NA NA NA S17.83 \$0.66 \$74.40 \$146.87 \$1.45 \$15.41 \$13.33 \$15.21 \$15.21 \$15.21 \$15.21 \$15.21 \$15.21 \$15.21 \$19.16 \$19.16 | \$202.67 \$338.55 \$200.06 \$15.76 \$11.28 \$14.83 \$0.58 \$71.32 \$177.72 \$1.64 \$16.86 \$15.48 \$13.92 \$13.92 \$13.92 \$51.31 \$17.56 Greensboro Charlotte NC \$1,156.37 \$193.13 | NA NA NA NA NA S16.83 \$0.76 \$94.98 \$179.81 \$1.93 \$28.87 \$28.35 TBA TBA TBA TBA TBA TBA A NA NA | \$156.47 \$222.87 \$135.30 \$19.02 \$0.35 \$75.83 \$19.521 \$1.25 \$16.86 \$15.48 \$13.92 \$13.92 \$1.392 \$51.31 \$17.56 NashvilleTN \$287.79 \$39.50 |
| NRC - DS1 Channelization System - Add'I SOMAC NA \$142.56 \$148.03 NA \$135.20 NA \$182.57 NA \$135 | | NRC - DS1- Interoffice Channel - Facility Termination - Add'l NRC - DS1 Channelization System - 1st NRC - DS1 Channelization System - Add'l NRC - DS1 Channelization Sys. Interface OCU-DP card per month(2.4-64kbps) - 1 NRC - DS1 Channelization Sys. Interface OCU-DP card per month(2.4-64kbps) - A wire VG Local Channel per month DS1 Interoffice Channel - Dedicated Transport EEL - Per Mile per month DS1 Interoffice Channel - Dedicated Transport EEL - Facility Termination per month DS1 Channelization System per system per month DS1 Channelization System per system per month DS1 Channelization Interface -VG per month NRC - Switch As is - EEL - 1st NRC - Switch As is - EEL - Disconnect - 1st NRC - Switch As is - EEL - Disconnect - Add'l NRC - Switch As is - EEL - Manual vs. Elect - 1st NRC - Switch As is - EEL - Manual vs. Elect - 1st NRC - Switch As is - EEL - Manual vs. Elect - Add'l INTERIM NRCs FOR NEW EEL SUBJECT TO TRUE-UP: NRC - 2-wire VG - Local Channel - 1st NRC - 2-wire VG - Local Channel - 1st NRC - 2-wire VG - Local Channel - 1st NRC - DS1 - Facility Termina | SOMAC SOMAC SOMAC SOMAC SOMAC ULDV2 11.5XX U1TF1 MQ1 1D1VG UNCCC UNCCC UNCCC UNCCC UNCCC UNCCC SOMAC SOMAC SOMAC | NA NA NA NA S14.61 \$0.69 \$79.69 \$139.58 \$1.26 \$14.37 \$139.58 \$1.26 \$14.37 \$13.33 \$15.21 \$15.2 | \$44.18 \$238.43 \$145.55 \$13.39 \$9.59 \$18.02 \$0.60 \$99.79 \$163.88 \$1.78 \$16.86 \$15.48 \$13.92 \$13.92 \$13.92 \$13.92 \$13.92 \$13.13 \$17.56 Orlando, Miami, Ft Laud FL \$47.733 \$124.32 \$45.91 | \$130.69 \$331.77 \$202.63 \$13.45 \$9.63 \$16.28 \$0.31 \$63.39 \$137.97 \$2.20 \$12.97 \$11.27 \$11.27 \$12.61 \$12.61 \$12.51 \$45.46 \$15.72 \$401.69 \$70.82 \$16.28 | NA NA NA NA S22.26 \$0.45 \$55.05 \$200.01 \$1.40 \$16.86 \$15.48 \$13.92 \$13.92 \$13.92 \$13.92 \$1.31 \$17.56 NA NA | \$149.23 \$297.96 \$181.39 \$12.29 \$8.80 \$14.94 \$0.78 \$93.40 \$209.87 \$1.62 \$12.70 \$11.10 \$12.66 \$12.66 \$42.70 \$14.77 New Orieans LA \$430.71 \$74.41 \$186.69 | NA NA NA NA S17.83 \$0.66 \$74.40 \$146.87 \$1.45 \$15.41 \$13.33 \$15.21 \$15.2 | \$202.67 \$338.55 \$200.06 \$15.76 \$11.28 \$14.83 \$0.58 \$71.32 \$177.72 \$1.64 \$16.86 \$15.48 \$13.92 \$13.92 \$13.92 \$1.31 \$17.56 Greensboro Charlotte NC \$1,156.37 \$193.13 \$256.40 | NA NA NA NA NA S16.83 \$0.76 \$94.98 \$179.81 \$1.93 \$28.87 \$28.35 TBA TBA TBA TBA TBA TBA NA NA NA | \$156.47 \$222.87 \$135.80 \$12.61 \$9.03 \$19.02 \$0.35 \$75.83 \$165.21 \$1.25 \$16.86 \$15.48 \$13.92 \$13.92 \$1.392 \$1.31.92 \$1.392 \$1.31.92 \$1.31.92 \$1.31.92 \$1.392 \$1.31.92 \$1.395 \$1.395 \$1.568 \$1. |
| | | NRC - DS1- Interoffice Channel - Facility Termination - Add'l NRC - DS1 Channelization System - 1st NRC - DS1 Channelization System - Add'l NRC - DS1 Channelization Sys. Interface OCU-DP card per month(2.4-64kbps) - 1 NRC - DS1 Channelization Sys. Interface OCU-DP card per month(2.4-64kbps) - A wire VG Local Channel per month DS1 Interoffice Channel - Dedicated Transport EEL - Per Mile per month DS1 Interoffice Channel - Dedicated Transport EEL - Facility Termination per month DS1 Channelization System per system per month DS1 Channelization System per system per month DS1 Channelization Interface -VG per month NRC - Switch As is - EEL - 1st NRC - Switch As is - EEL - Disconnect - 1st NRC - Switch As is - EEL - Disconnect - 1st NRC - Switch As is - EEL - Manual vs. Elect - 1st NRC - Switch As is - EEL - Manual vs. Elect - 1st NRC - Switch As is - EEL - Manual vs. Elect - Add'l INTERIM NRCs FOR NEW EEL SUBJECT TO TRUE-UP: NRC - 2-wire VG - Local Channel - Add'l NRC - 2Sity Termination - 1st NRC - DS1 - Facility Termination - Add'l | SOMAC SOMAC SOMAC SOMAC SOMAC ULDV2 1L5XX U1TF1 MQ1 1D1VG UNCCC UNCCC UNCCC UNCCC UNCCC SOMAC SOMAC SOMAC SOMAC | NA NA NA NA S14.61 \$0.69 \$79.69 \$139.58 \$1.26 \$14.37 \$139.58 \$1.26 \$14.37 \$13.33 \$15.21 \$15.2 | \$44.18 \$238.43 \$145.55 \$13.39 \$9.59 \$18.02 \$0.60 \$99.79 \$163.88 \$1.78 \$16.86 \$15.48 \$1.78 \$16.86 \$15.48 \$13.92 \$14.18 \$15.48 \$15.48 \$15.48 \$15.48 \$15.48 \$15.48 \$15.48 \$15.48 | \$130.69 \$331.77 \$202.63 \$13.45 \$9.63 \$16.28 \$0.31 \$63.39 \$137.97 \$2.20 \$12.97 \$11.27 \$12.61 \$12.61 \$12.61 \$12.61 \$12.61 \$12.61 \$15.72 \$10.45 \$401.69 \$70.82 \$166.01 \$130.69 | NA NA NA NA S22.26 \$0.45 \$55.05 \$200.01 \$1.40 \$16.86 \$15.48 \$13.92 \$13.9 | \$149.23 \$297.96 \$181.39 \$12.29 \$8.80 \$14.94 \$0.78 \$93.40 \$209.87 \$1.62 \$12.70 \$11.10 \$12.66 \$12.66 \$42.70 \$14.94 \$12.66 \$42.70 \$14.77 New Orleans LA \$430.71 \$74.41 \$186.69 \$149.23 | NA NA NA NA S17.83 \$0.66 \$74.40 \$146.87 \$1.45 \$15.41 \$13.33 \$15.21 \$15.2 | \$202.67 \$338.55 \$200.06 \$15.76 \$11.28 \$14.83 \$0.58 \$71.32 \$177.72 \$1.64 \$16.86 \$15.48 \$13.92 \$256.40 \$202.67 | NA NA NA NA NA S16.83 \$0.76 \$94.98 \$179.81 \$1.93 \$28.87 \$28.87 \$28.35 TBA TBA TBA TBA \$56.54 \$19.02 NA NA NA | \$156,47 \$222.87 \$135.80 \$12.61 \$19.02 \$0.35 \$75.83 \$165.21 \$1.25 \$16.86 \$15.48 \$13.92 \$13.95 \$15.68 \$15.68 \$15.68 \$15.68 |
| NRC - DS1 Channelization VG Interface - 1st SOMAC NA \$13.39 \$13.45 NA \$12.29 NA \$15.76 NA \$12. | | NRC - DS1- Interoffice Channel - Facility Termination - Add'l NRC - DS1 Channelization System - 1st NRC - DS1 Channelization System - Add'l NRC - DS1 Channelization System - Add'l NRC - DS1 Channelization Sys. Interface OCU-DP card per month(2.4-64kbps) - 1 NRC - DS1 Channelization Sys. Interface OCU-DP card per month(2.4-64kbps) - A wire VG Local Channel/DS1 Interoffice Channel - Dedicated Transport EEL 2-wire VG Local Channel per month DS1 Interoffice Channel - Dedicated Transport EEL - Per Mile per month DS1 Interoffice Channel - Dedicated Transport EEL - Facility Termination per month DS1 Channelization System per system per month DS1 Channelization Interface -VG per month NRC - Switch As is - EEL - 1st NRC - Switch As is - EEL - Disconnect - 1st NRC - Switch As is - EEL - Manual vs. Elect - 1st NRC - Switch As is - EEL - Manual vs. Elect - 1st NRC - Switch As is - EEL - Manual vs. Elect - 1st NRC - Switch As is - EEL - Manual vs. Elect - 1st NRC - Switch As is - EEL - Manual vs. Elect - 1st NRC - Switch As is - EEL - Manual vs. Elect - 1st NRC - Switch As is - EEL - Manual vs. Elect - 1st NRC - Switch As is - EEL - Manual vs. Elect - 1st NRC - Switch As is - Local Channel - 1st NRC - Switch As is - Local Chan | SOMAC SOMAC SOMAC SOMAC SOMAC SOMAC ULDV2 1L5XX U1TF1 MQ1 1D1VG UNCCC UNCCC UNCCC UNCCC UNCCC SOMAC SOMAC SOMAC SOMAC SOMAC | NA NA NA NA NA S14.61 \$0.69 \$79.69 \$139.58 \$1.26 \$14.37 \$15.21 \$15.21 \$15.21 \$15.21 \$19.15 \$19.15 \$19.15 \$19.15 \$19.15 \$19.15 | \$44.18 \$238.43 \$145.55 \$13.39 \$9.59 \$18.02 \$0.60 \$99.79 \$163.88 \$1.78 \$16.86 \$15.48 \$13.92 \$14.18 \$17.86 Criando, Miami, Ft Laud FL \$44.18 \$23.85.06 | \$130.69 \$331.77 \$202.63 \$13.45 \$9.63 \$13.45 \$9.63 \$137.97 \$2.20 \$137.97 \$12.61 \$12.61 \$12.61 \$145.46 \$15.72 \$401.69 \$70.82 \$16.01 \$130.69 \$240.96 | NA NA NA NA S22.26 \$0.45 \$55.05 \$200.01 \$140 \$16.86 \$15.48 \$13.92 \$13.92 \$13.92 \$13.92 \$13.92 \$17.56 NA NA NA | \$149.23 \$297.96 \$181.39 \$12.29 \$8.80 \$14.94 \$0.78 \$93.40 \$209.87 \$1.62 \$12.66 \$12.66 \$12.66 \$12.66 \$12.66 \$42.70 \$11.10 \$12.66 \$430.71 \$74.41 \$186.69 \$149.23 \$220.07 | NA NA NA NA S17.83 \$0.66 \$74.40 \$146.87 \$1.45 \$15.41 \$13.33 \$15.21 | \$202.67 \$338.55 \$200.06 \$15.76 \$11.28 \$14.83 \$0.58 \$71.32 \$1.64 \$16.86 \$15.48 \$13.92 \$13.92 \$13.92 \$51.31 \$17.56 Greensboro Charlotte NC \$1,156.37 \$193.13 \$256.40 \$202.67 \$301.74 | NA NA NA NA NA S16.83 \$0.76 \$94.98 \$179.81 \$1.93 \$28.87 \$28.87 \$28.35 TBA TBA \$56.54 \$19.02 NA NA NA NA NA | \$156.47 \$222.87 \$135.80 \$12.61 \$9.03 \$19.02 \$0.35 \$75.83 \$165.21 \$1.25 \$16.86 \$15.48 \$13.92 \$13.92 \$13.92 \$13.92 \$1.31 \$17.56 NashvfilleTN \$287.79 \$39.50 \$195.68 |

| | NRC - DS1 Channelization VG Interface - Add'l | SOMAC | NA | \$9.59 | \$9.63 | NA | \$8.80 | NA | \$11.28 | NA | \$9.03 |
|--------|--|--------------|--------------------|--------------------|----------|--------------------|--------------------|----------|------------|---------------|-------------|
| | 4-wire VG Local Channel/DS1 Interoffice Channel - Dedicated Transport EEL | | | | | | | | | | |
| | 4-wire VG Local Channel per month | ULDV4 | \$15.77 | \$19.01 | \$17.18 | \$23.38 | \$16.21 | \$19.03 | \$15.88 | \$18.05 | \$20.14 |
| | DS1 Interoffice Channel - Dedicated Transport EEL - Per Mile per month | 1L5XX | \$0.69 | \$0.60 | \$0.31 | \$0.45 | \$0.78 | \$0.56 | \$0.58 | \$0.76 | \$0.35 |
| | DS1 Interoffice Channel - Dedicated Transport EEL - Facility Termination per mon | U1TF1 | \$79.69 | \$99.79 | \$63.39 | \$55.05 | \$93.40 | \$74.40 | \$71.32 | \$94.98 | \$75.83 |
| | DS1 Channelization System per system per month | MQ1 | \$139.58 | \$163.88 | \$137.97 | \$200.01 | \$209.87 | \$146.87 | \$177.72 | \$179.81 | \$165.21 |
| | | | | | | | | | | | 1 |
| | DS1 Channelization Interface -VG per month | 1D1VG | \$4.53 | \$6.31 | \$2.20 | \$8.52 | \$7.55 | \$5.58 | \$4.61 | \$9.69 | \$3.91 |
| - | NRC - Switch As is - EEL- 1st | UNCCC | \$14.37 | \$16.86 | \$12.97 | \$16.86 | \$12.70 | \$15.41 | \$16.86 | \$28.87 | \$16.86 |
| | NRC - Switch As Is - EEL - Add'i | UNCCC | \$13.33 | \$15.48 | \$11.27 | \$15.48 | \$11.10 | \$13.33 | \$15.48 | \$28.35 | \$15.48 |
| \neg | NRC - Switch As Is - EEL - Disconnect - 1st | UNCCC | \$15.21 | \$13.92 | \$12.61 | \$13.92 | \$12.66 | \$15.21 | \$13.92 | | \$13.92 |
| - | NRC - Switch As is - EEL - Disconnect - Add1 | UNCCC | \$15.21 | \$13.92 | \$12.61 | \$13.92 | \$12.66 | \$15.21 | \$13.92 | TBA | \$13.92 |
| + | NRC - Switch As is - EEL - Manual vs. Elect - 1st | SOMAC | \$56.43 | \$51.31 | \$45.46 | \$51.31 | \$42.70 | \$55.41 | \$51.31 | \$56.54 | \$51.31 |
| | NRC - Switch As Is - EEL- Manual vs. Elect - Add'l | SOMAC | \$19.15 | \$17.56 | \$15.72 | \$17.56 | \$14.77 | \$19,16 | \$17.56 | \$19.02 | \$17.56 |
| - | INCO - SWICH AS IS - ELC- Manual VS. Elect - Addi | SOMAC | 319.13 | Orlando, | \$10.12 | \$17.00 | - 314.11 | 319.10 | Greensboro | 319.0Z | 317.30 |
| | | | Í | | | l. | New | | Charlotte | | |
| | | | | Miami, Ft | | - | | | | | |
| | INTERIM NRCs FOR NEW EEL SUBJECT TO TRUE-UP: | | <u> </u> | Laud FL | <u> </u> | | Orleans LA | | NC | | NashvilleTN |
| _ | NRC - 4-wre Local Channel - VG - 1st | SOMAC | NA | \$77.33 | \$387.38 | NA | \$433.31 | NA | \$1,172.33 | NA | \$287.94 |
| _ | NRC - 4-wire Local Channel - VG - Add'l | SOMAC | NA | \$124.32 | \$72.47 | NA | \$88.07 | NA | \$199.10 | NA | \$54.18 |
| | NRC - DS1 - Facility Termination - 1st | SOMAC | NA | \$45.91 | \$166.01 | NA | \$186.69 | NA | \$256.40 | NA | \$195.68 |
| - | NRC - DS1 - Facility Termination - Add'l | SOMAC | NA | \$44.18 | \$130.69 | NA | \$149.23 | NA | \$202.67 | NA | \$156.47 |
| 4 | NRC - DS1 Channelization System - 1st | SOMAC | NA | \$235.06 | \$240.96 | NA | \$220.07 | NA | \$301.74 | NA | \$222.87 |
| _ | NRC - DS1 Channelization System - Add'I | SOMAC | NA NA | \$142.56 | \$148.03 | NA | \$135.20 | NA | \$182.57 | NA | \$135.80 |
| _ | NRC - DS1 Channelization System Interface VG - 1st | SOMAC | NA | \$13.39 | \$13.45 | NA | \$12.29 | NA | \$15.76 | NA | \$12.61 |
| | NRC - DS1 Channelization System Interface - Add'I | SOMAC | NA | \$9.59 | \$9.63 | NA | \$8.80 | NA | \$11.28 | NA | \$9.03 |
| 4 | DS1 Loop/DS1 Interoffice Channel - Dedicated Transport EEL | | | | | | | | | | |
| 4 | DS1 Loop, per month, statewide | USLXX | \$64.65 | \$80.00 | \$60,88 | \$67.96 | \$72.86 | \$69.59 | \$151.50 | \$72.55 | TBD |
| - | DS1 Loop, per month, Zone 1 (Note 1) | TBD | NA | NA | \$52.40 | NA | NA | NA | NA | <u>NA</u> | NA |
| _ | DS1 Loop, per month, Zone 2 (Note 1) | TBD | NA | NA | \$60.51 | NA | NA | NA_ | NA | NA | NA |
| _ | DS1 Loop, per month, Zone 3 (Note 1) | TBD | NA | NA | \$96.18 | NA | NA | NA | NA | NA | NA |
| - | | | | ļ | | J | j j | | 1 | | |
| | DS1 Loop, per month, Zone 4 (Note 1) | TBD | NA | NA | NA | NA | NA | NA | NA | NA | NA |
| | DS1 Interoffice Channel - Dedicated Transport EEL - Per Mile per month | 1L5XX | \$0.69 | \$0.60 | \$0.31 | \$0.45 | \$0.78 | \$0.66 | \$0.58 | \$0.76 | \$0.35 |
| | DS1 Interoffice Channel - Dedicated Transport EEL - Facility Termination per mont | U1TF1 | \$79.69 | \$99.79 | \$63,39 | \$55.05 | \$93.40 | \$74.40 | \$71.32 | \$94.98 | \$75.83 |
| | NRC - Switch As Is - EEL- 1st | UNCCC | \$14.37 | \$16.86 | \$12,97 | \$16.86 | \$12.70 | \$15.41 | \$16.86 | \$28.87 | \$16.86 |
| | NRC - Switch As Is - EEL - Add'i | UNCCC | \$13.33 | \$15,48 | \$11.27 | \$15.48 | \$11.10 | \$13.33 | \$15.48 | \$28.35 | \$15.48 |
| Τ | NRC - Switch As Is - EEL - Disconnect - 1st | UNCCC | \$15.21 | \$13.92 | \$12.61 | \$13.92 | \$12.66 | \$15.21 | \$13.92 | TBA | \$13.92 |
| | NRC - Switch As Is - EEL - Disconnect - Add1 | UNCCC | \$15.21 | \$13.92 | \$12.61 | \$13.92 | \$12.66 | \$15.21 | \$13.92 | TBA | \$13.92 |
| T | NRC - Switch As Is - EEL - Manual vs. Elect - 1st | SOMAC | \$56.43 | \$51.31 | \$45.46 | \$51.31 | \$42.70 | \$55.41 | \$51.31 | \$56.54 | \$51.31 |
| T | NRC - Switch As Is - EEL- Manual vs. Elect - Add'l | SOMAC | \$19.15 | \$17.56 | \$15.72 | \$17.56 | \$14.77 | \$19.16 | \$17.56 | \$19.02 | \$17.56 |
| T | | | | Orlando, | | | | | Greensboro | | |
| | | | | Miami, Ft | |] | New | | Charlotte | | j i |
| | INTERIM NRCs FOR NEW EEL SUBJECT TO TRUE-UP: | | | Laud FL | | | Orleans LA | | NC | | NashvilleTN |
| + | NRC - DS1 Loop - 1st | SOMAC | NA | NA | \$448.92 | NA | NA | NA | T NA | NA | NA |
| + | NRC - DS1 Loop - Add1 | SOMAC | NA | NA | \$276.60 | NA | NA | NA | NA | NA NA | NA |
| + | NRC - DS1 Interoffice Channel - Facility Termination - 1st | SOMAC | NA | \$45.91 | \$166.01 | NA | \$186.69 | NA | \$256.40 | NA | \$195.68 |
| + | NRC - DS1Interoffice Channel - Facility Termination - Add'l | SOMAC | NA | \$44.18 | \$130.69 | NA | \$149.23 | NA | \$202.67 | NA NA | \$156,47 |
| t | DS1 Loop/DS3 Interoffice Channel - Dedicated Transport EEL | SONNO | | | g130.08 | | 6,2,2,6,1,6 | 1171 | #202.01 | | |
| ť | DS1 Loop, per month, statewde | USLXX | \$64.65 | \$80.00 | \$60.88 | \$67.96 | \$72.86 | \$69.59 | \$151.50 | \$72.55 | TBD |
| + | DS1 Loop, per month, Zone 1 (Note 1) | TBD | 364,65 NA | NA | \$52.40 | 307.90 NA | 3/2.00 NA | | NA | \$72.55 NA | NA NA |
| + | DS1 Loop, per month, Zone 1 (Note 1) | TBD | NA NA | NA NA | | | | | | | |
| + | DS1 Loop, per month, Zone 2 (Note 1) DS1 Loop, per month, Zone 3 (Note 1) | TBO | NA NA | NA NA | \$60.51 | NA | NA | NA NA | NA NA | NA | NA NA |
| + | | | | | \$96.18 | NA | NA | | | NA | NA |
| + | DS1 Loop, per month, Zone 4 (Note 1) | TBD | NA | NA | NA | NA | NA | NA | NA | NA | NA |
| + | DS3 Interoffice Channel - Dedicated Transport EEL - Per Mile per month | 1L5XX | \$11.93 | \$10.25 | \$6.46 | \$12.06 | \$16.15 | \$13.48 | \$11.62 | \$19.14 | \$6.88 |
| + | DS3 Interoffice Channel - Dedicated Transport EEL - Facility Termination per mon | U1TF3 | 736.6 | 994.83 | \$717.60 | \$1,112.02 | \$1,131.09 | \$686.84 | \$815.01 | \$904.49 | \$840.61 |
| + | DS3 Channelization System per system per month DS3 Channelization Interface -DS1 per month | MQ3 1POE1 | \$210.87 \$4.53 | \$213.22 \$6.31 | \$202.91 | \$236,32 \$8,52 | \$245.84 \$7.55 | \$229.30 | \$225.81 | \$204.07 | \$225.59 |
| - 1 | IUS3 GRADBEIZARON INTERTACE -US1 DEF MONTH | 12051 | 54.53 | 5631 1 | \$0.67 | 58 52 | 1 \$7.55 | \$5.58 | \$4.61 | \$9.69 | 5391 |

\$6.31

\$0.67

\$8.52

\$7.55

\$5.58

\$4.61

\$4.53

1PQE1

\$3.91

\$9.69

Attachment 2

Exhibit C Rates - Page 37

DS3 Channelization Interface -DS1 per month

1

Atlachment 2 Exhibit C Rates - Page 38

| | NRC - Switch As Is - EEL-1st | UNCCC | \$14.37 | \$16.86 | \$12.97 | \$16.86 | \$12.70 | \$15.41 | S16.86 | \$28.87 | \$16.86 |
|-------------------------|--|---------|----------|-----------|----------|------------|------------|----------|------------|-------------------------|-------------|
| H | NRC - Switch As Is - EEL - Add'l | UNCCC | \$13.33 | \$15.48 | \$11.27 | \$15.48 | \$11.10 | \$13.33 | \$15,48 | \$28.35 | \$15.48 |
| - - - | NRC - Switch As Is - EEL - Add I NRC - Switch As Is - EEL - Disconnect - 1st | UNCCC | \$15.21 | \$13.92 | \$12.61 | \$13.92 | \$12.66 | \$15.21 | \$13.92 | TBA | \$13.92 |
| | NRC - Switch As Is - EEL - Disconnect - Add1 | UNCCC | \$15.21 | \$13.92 | \$12.61 | \$13.92 | \$12.66 | \$15.21 | \$13.92 | TBA | \$13.92 |
| ++-+ | NRC - Switch As Is - EEL - Disconned - Addi NRC - Switch As Is - EEL - Manual vs. Elect - 1st | SOMAC | \$56.43 | \$51.31 | \$45.46 | \$51.31 | \$42.70 | \$55.41 | \$51.31 | \$56.54 | \$51.31 |
| ┝┝╍┥ | NRC - Switch As Is - EEL - Manual vs. Elect - Ist | SOMAC | \$19.15 | \$17.56 | \$15.72 | \$17.56 | \$14.77 | \$19.16 | \$17.56 | \$19.02 | \$17.56 |
| H | NRC - Switch AS IS - EEL- Manual VS. Elect - Aou I | 301/140 | | Orlando, | V 10.1 2 | | | • | Greensboro | | |
| | | | | Miami, Ft | | | New | | Charlotte | | |
| | | | 1 | Laud FL | | | Orleans LA | | NC | | NashvilleTN |
| $ \rightarrow $ | INTERIM NRCs FOR NEW EEL SUBJECT TO TRUE-UP: | SOMAC | NA | NA | \$53,46 | NA | NA | NA | NA | NA | NA |
| | NRC - DS1 Loop - 1st | SOMAC | NA NA | NA | \$319.54 | NA | NA | NA | NA I | NA | NA |
| + + + | NRC - DS1 Loop - Add'l | SOMAC | NA NA | \$879.42 | \$959.44 | NA NA | \$882.49 | NA | \$621.62 | NA | \$905.50 |
| H | NRC - DS3 - Interoffice Channel - Facility Termination - 1st | SOMAC | NA NA | \$542.41 | \$623.26 | NA | \$573.28 | NA | \$587.08 | NA | \$565.25 |
| H | NRC - DS3 - Interoffice Channel - Facility Termination - Add'l | | | \$408.24 | \$453.17 | NA | \$413.85 | NA | \$428.07 | NA | \$423.18 |
| H | NRC - DS3 Channelization System - 1st | SOMAC | NA | \$301.27 | \$320.09 | | \$292.33 | NA | \$298.37 | NA | \$298.48 |
| ++ | NRC - DS3 Channelization System - Add'i | SOMAC | NA | | \$13.45 | NA NA | \$12.29 | NA | \$15.76 | NA | \$12.61 |
| \square | NRC - DS3 Channelization System DS1 Interface - 1st | SOMAC | NA | \$13.39 | \$9.63 | NA | \$8.80 | NA | \$11.28 | NA | \$9.03 |
| | NRC - DS3 Channelization System DS1 Interface - Add1 | SOMAC | NA | \$9.59 | 28/02 | INM. | 30.00 | nn, | 311.20 | 116 | |
| \square | DS-1 Local Channel/ DS-3 Interoffice Channel - Dedicated Transport EEL | | | | 100 FT | 242.00 | 640.00 | \$38.91 | \$35.69 | \$37.20 | \$40.27 |
| | DS1 Local Channel per month | TMECS | \$35.52 | \$44.35 | \$38.57 | \$43.80 | \$43.80 | \$13.48 | \$11.62 | \$19.14 | \$6.88 |
| | DS3 Interoffice Channel - Dedicated Transport EEL - Per Mile per month | 1L5XX | \$11.93 | \$10.25 | \$6.46 | \$12.06 | \$16.15 | | \$815.01 | \$904.49 | \$840.61 |
| | DS3 Interoffice Channel - Dedicated Transport EEL - Facility Termination per mont | U1TF3 | \$736.60 | \$994.83 | \$717.60 | \$1,112.02 | \$1,131.09 | \$686.84 | | \$3.36 | \$2.46 |
| | DS3 Channelization System per system per month | MQ3 | \$210.87 | \$213.22 | \$202.91 | \$2,94 | \$3.12 | \$2.86 | \$2.88 | <u>\$3.36</u> \$1.93 | \$1.25 |
| | DS3 Channelization Interface -DS1 per month | 1PQE1 | \$4.53 | \$6.31 | \$0.67 | \$1.40 | \$1.62 | \$1.45 | \$1.64 | | \$16.86 |
| | NRC - Switch As Is - EEL- 1st | UNCCC | \$14.37 | \$16.86 | \$12.97 | \$16.86 | \$12.70 | \$15.41 | \$16.86 | \$28.87 \$28.35 | \$15.48 |
| | NRC - Switch As Is - EEL - Add'l | UNCCC | \$13.33 | \$15.48 | \$11.27 | \$15.48 | \$11.10 | \$13.33 | \$15.48 | | \$13.92 |
| | NRC - Switch As Is - EEL - Disconnect - 1st | UNCCC | \$15.21 | \$13.92 | \$12.61 | \$13.92 | \$12.66 | \$15.21 | \$13.92 | TBA TBA | \$13.92 |
| | NRC - Switch As Is - EEL - Disconnect - Add1 | UNCCC | \$15.21 | \$13.92 | \$12.61 | \$13.92 | \$12.66 | \$15.21 | \$13.92 | | \$51.31 |
| | NRC - Switch As Is - EEL - Manual vs. Elect - 1st | SOMAC | \$56.43 | \$51.31 | \$45.46 | \$51.31 | \$42.70 | \$55.41 | \$51.31 | \$56.54 \$19.02 | \$17.56 |
| | NRC - Switch As Is - EEL- Manual vs. Elect - Add'l | SOMAC | \$19.15 | \$17.56 | \$15 72 | \$17.56 | \$14.77 | \$19,16 | \$17.56 | \$19.02 | \$17.50 |
| | | | | Orlando, | | | 1 | | Greensboro | | |
| | | | | Miami, Ft | | | New | | Charlotte | | |
| | INTERIM NRCs FOR NEW EEL SUBJECT TO TRUE-UP: | | | Laud FL | | | Orleans LA | | NC | | NashvilleTh |
| | NRC -DS1 Local Channel - 1st | SOMAC | NA | \$246.50 | \$400.37 | NA | \$434.53 | NA | \$1,161.58 | NA | \$377.96 |
| H | NRC -DS1 Local Channel - Add'l | SOMAC | NA | \$230.49 | \$312.89 | NA | \$341.09 | NA | \$932.67 | NA | \$277.31 |
| П | NRC- DS3 Interoffice Channel - Facility Termination - 1st | SOMAC | NA | \$884.71 | 977.44 | NA | 982.64 | NA | \$951.70 | NA | 980.45 |
| H | NRC- DS3 Interoffice Channel - Facility Termination - Add'l | SOMAC | NA | \$552.81 | 641.1 | NA | 644.52 | NA | \$618.46 | NA | 643.07 |
| | NRC - DS3 Channelization System - 1st | SOMAC | NA | \$344.18 | \$386.41 | NA | \$352.89 | NA | \$476.24 | NA | \$362.09 |
| | NRC - DS3 Channelization System - Add'l | SOMAC | NA | \$248.67 | \$264.84 | | \$241.87 | NA | \$321.89 | NA | \$248.17 |
| | NRC - DS3 Channelization System DS1 Interface - 1st | SOMAC | NA | \$13.39 | \$13.45 | NA | \$12.29 | NA | \$15.76 | NA | \$12.61 |
| | NRC - DS3 Channelization System DS1 Interface - Add1 | SOMAC | NA | \$9.59 | \$9.63 | NA | \$8.80 | NA | \$11.28 | NA | \$9.03 |
| | | | | | | | | | | | |
| | | | | | | | | | 1.5 | | |
| H | Notes: | | | | | | | | | | |
| | 1 Deaveraged zone rates will be available May 1, 2000. | | | | | | | | | | |
| | | | | | | | | | | | |

-

BELLSOUTH/GNAPS RATES NETWORK ELEMENTS AND OTHER SERVICES OSS/SWA 8XX/DATABASES

| DESCRIPTION | USOC | AL | FL | GA | KY | LA | MS | NC | SC | TN |
|--|--------|-------------|-------------|-------------|-------------|-------------|-------------|------------|-------------|------------|
| Operational Support Systems | | | | | | | | | | |
| RC - OSS OLEC Daviy Usage File: Recording, Per Message | TBD | \$0.0002 | \$0,008 | \$0.0001275 | | | \$0.0001179 | | \$0.0002862 | \$0.008 |
| RC- OSS OLEC Daily Usage File: Message Processing, Per Message | TBĎ | \$0.0033 | \$0.004 | \$0,0062548 | \$0.0032357 | | \$0.0032089 | \$0.004 | \$0.0032344 | \$0.004 |
| RC - OSS OLEC Daily Usage File: Message Distribution, Per Magnetic Tape | 1BD | \$55.19 | \$54.95 | \$28.25 | \$55.68 | \$47.3000 | \$54.62 | \$54.95 | \$54.72 | \$54.95 |
| RC - OSS OLEC Daily Usage File: Data Transmission (CONNECT:DIRECT), Per | TBD | \$0.00004 | \$0.001 | \$0.0000434 | \$0.0000365 | \$0.0000300 | \$0.0000354 | \$0.001 | \$0.0000357 | \$0.001 |
| Access Daily Usage File (ADUF) | | 1 | | | | | | | | |
| RC - ADUF, Message Processing, per message | TBD | \$0.004 | \$0.004 | \$0.0136327 | \$0.004 | \$0.004 | \$0.004 | \$0.004 | \$0.004 | \$0.004 |
| RC - ADUF, Message Distribution, per Magnetice Tape provisioned | TBD | \$54.95 | \$54.95 | \$28.85 | \$54.95 | \$54.95 | \$54,95 | \$54.95 | \$54.95 | \$54.95 |
| RC - ADUF, Data Transmision (CONNECT:DIRECT), per message | TBD | \$0.001 | \$0.001 | \$0.0000434 | \$0.001 | \$0.001 | \$0.001 | \$0.001 | \$0.001 | \$0.001 |
| Enhanced Optional Daily Usage File (EODUF) | | | | | | | | | | |
| Enhanced Optional Daily Usage File: Message Processing , Per Message | TBD | \$0.004 | \$0.004 | \$0.0034555 | \$0.004 | \$0.004 | \$0.004 | \$0.004 | \$0.004 | \$0.004 |
| Enhanced Optional Daily Usage File: Message Processing, per magnetic tape | TBD | \$47.30 | \$47.30 | \$47.30 | \$47.30 | \$47.30 | \$47.30 | \$47.30 | \$47.30 | \$47.30 |
| Enhanced Optional Daily Usage File: Data Transmision (CONNECT:DIRECT), | TBD | \$0.0000364 | \$0.0000364 | NA | \$0.0000364 | \$0.0000364 | \$0.0000364 | \$0.000364 | \$0.0000364 | \$0.000036 |
| | | | | | | | | | 1 | |
| WA \$XX Toll Free Dialing Ten Digit Screening Service (Note 1) | | 1 | TBD | | | | | | 1 | |
| 8XX Access Ten Digit Screening (all types), per call (Note 2) | N/A | \$0.0005 | NA | \$0.0004868 | NA | \$0.0005305 | \$0.0005321 | NÁ | \$0.0005227 | NA |
| 8XX Access Ten Digit Screening Svc, W/8XX No. Delivery | | | | | | | | | | |
| per query | N/A | NA | NA | NA | \$0.0010 | NA | NA | \$0.00365 | NA | \$0.004 |
| for 8XX Numbers, with Optional Complex Features, per query | N/A | NA | NA | NA | \$0.0011 | NA | NA | \$0.00431 | NA | \$0.004 |
| 8XX Access Ten Digit Screening Svc. W/POTS No. Delivery | | | | | | · | | | | |
| per query | N/A | NA | NA | NA | \$0.0010 | NA | NA | \$0.00383 | NA | \$0.004 |
| with Optional Complex Features, per query | N/A | NA | NA | NA | \$0.0011 | NA | NA | \$0.00431 | NA | \$0.004 |
| 8XX Access Ten Digit Screening Svc. W/800 No. Delivery | | | | | | | | | | |
| per message | N/A | NA NA | NA |
| for 8XX Numbers, w/Optional Complex Features, per message | N/A | NA NA | NA |
| 8XX Access Ten Digit Screening Svc. W/POTS No. Delivery | | | | | | | | | | |
| per message | N/A | NA NA | NA |
| with Optional Complex Features, per message | N/A | NA NA | NA |
| Reservation Charge per 8XX number reserved | | | | | | | | | | |
| NRC - 1st | N8R1X | \$7.13 | NA | \$6.57 | \$10.05 | \$6.29 | \$8.46 | \$27.00 | \$6.38 | \$30.00 |
| INRC - Addi'i | N8R1X | \$0.97 | NA | \$0.76 | \$1.19 | \$0.73 | \$0,96 | \$0.50 | \$0.9583 | \$0.50 |
| NRC - Incremental Charge - Manual Service Order - 1st | SOMAN | \$27.37 | NA | \$18.94 | NA | \$18.14 | \$25.52 | NA | \$27.84 | NA |
| NRC - Incremental Charge - Manual Service Order - Add1 | SOMAN | NA NA | NA |
| Per 8XX # Established w/o POTS (w/8XX No.) Translations | 001111 | | | | | | | | | |
| NRC - 1st | N/A | \$15.88 | NA | \$12.81 | \$30.59 | \$12.27 | \$17.04 | \$61.00 | \$22.63 | \$67.50 |
| NRC - Addfl | N/A | \$1.97 | NA | \$1.45 | \$3.22 | \$1.39 | \$1.93 | \$1.50 | \$2.73 | \$1.50 |
| NRC - Disconnect Charge - 1st | N/A | \$10.04 | NA | NA | 33.22 NA | \$8.30 | \$1.33 | NA NA | \$42.95 | NA |
| | | | | | | \$0.73 | | | | NA NA |
| NRC - Disconnect Charge - Add'l NRC - Incremental Charge - Manual Service Order - 1st | N/A | \$0.97 | ŇA | NA | NA | | \$0.96 | NA | NA NA | NA NA |
| NICO - Incremental Charge - Manual Service Order - 1st | SOMAN | \$27.37 | NA | \$18,94 | NA | \$18.14 | \$25.52 | NA | | |
| NRC - Incremental Charge - Manual Service Order - Add1 | SOMAN | NA NA | NA |
| NRC - Incremental Charge - Manual Service Order - Disconnect | SOMAN | \$17.75 | NA | NA | NA | \$11.40 | \$16.05 | NA | NA | NA |
| Per 8XX # Established with POTS Translations | | | | | | | | | | |
| NRC - 1st | N8FTX | \$15.88 | NA | \$12.81 | \$30.59 | \$12.27 | \$17.04 | \$61.00 | \$22.63 | \$67.50 |
| NRC - Addii | N8FTX | \$1.97 | NA | \$1.45 | \$3.22 | \$1.39 | \$1.93 | \$1.50 | \$2.73 | \$1.50 |
| NRC - Disconnect Charge - 1st | N8FTX | \$10.04 | NA | NA | NA | \$8.30 | \$11.32 | NA | \$42.95 | NA |
| NRC - Disconnect Charge - Add'i | N8FTX | \$0.97 | NA | NA | NA | \$0.73 | \$0.96 | NĀ | NA | NA |
| NRC - Incremental Charge - Manual Service Order - 1st | SOMAN | \$27.37 | NA | \$18.94 | NA | \$18.14 | \$25.52 | NA | NA | NA |
| NRC - Incremental Charge - Manual Service Order - Add1 | SOMAN | NA NA | NA |
| NRC - Incremental Charge - Manual Service Order - Disconnect | SOMAN | \$17.75 | NA | NA | NA | \$11.40 | \$16.05 | NA | NA | NA |
| Customized Area of Service per 8XX Number | | | · · · | l | | | | | | |
| NRC - 1st | N8FCX | \$5.69 | NA | \$4.46 | \$6.97 | \$4.27 | \$5.63 | \$3.00 | \$5.64 | \$3.00 |
| NRC - Addri | N8FCX | \$2.85 | NA | \$2.23 | \$3.49 | \$2.14 | \$2.81 | \$1.50 | \$2.82 | \$1.50 |
| NRC - Incremental Charge - Manual Service Order - 1st | SOMAN | NA NA | NA |
| NRC - Incremental Charge - Manual Service Order - Add1 | SOMAN | NA | NA | NA | NA NA | NA | NA | NA | NA | |
| Multiple Inter LATA Carrier Routing per Carrier Requested per 8XX # | 00000 | | | | | | | ···· | | |

BELLSOUTH/GNAPS RATES NETWORK ELEMENTS AND OTHER SERVICES OSS/SWA 8XX/DATABASES

| | - NOTARY | ***** | | 65.00 | | | | 20 FO | #C CD | \$3.50 |
|---|----------|------------|---------------------------------------|-------------|---------------|-------------|---------------------------------------|---------------------------------------|-------------|---------------|
| NRC - 1st | N8FMX | \$6.66 | NA | \$5,22 | \$8.16 | \$5.00 | \$6.59 | \$3.50 | \$6.60 | \$3.50 |
| NRC - Addit | N8FMX | \$3.81 | NA | \$2.99 | \$4.67 | \$2.86 | \$3.77 | \$2.00 | \$3.78 | 32.00 NA |
| NRC - Incremental Charge - Manual Service Order - 1st | SOMAN | NA | NA | NA | NA NA | NA | NA | NA NA | NA NA | NA |
| NRC - Incremental Charge - Manual Service Order - Add1 | SOMAN | NA | NA | NA | NA | NA | NA | NA | NA | NA |
| Change Charge per request | | | 1 | | | 07.04 | | 644 00 | 67.04 | |
| NRC - 1st | N8FAX | \$8.10 | NA | \$7.33 | \$11.24 | \$7.01 | \$9.42 | \$41.00 | \$7.34 | \$48.50 |
| NRC - Addi'i | N8FAX | \$0.97 | NA | \$0.76 | \$1.19 | \$0.73 | \$0.96 | \$0.50 | \$0.9583 | \$0.50 |
| NRC - Incremental Charge - Manual Service Order - 1st | SOMAN | \$27.37 | NA | \$18.94 | NA | \$18.14 | \$25.52 | NA | \$27.84 | NA |
| NRC - Incremental Charge - Manual Service Order - Add1 | SOMAN | NA | NA | NA | NA | NA | NA | NA | NA | NA |
| Call Handling and Destination Features | | | | | | | | | | |
| NRC - 1st | N8FDX | \$5.69 | NA | \$4.72 | \$6.97 | \$4.27 | \$5.63 | \$3.00 | \$5.64 | \$3.00 |
| NRC - Add'l | N8FDX | NA | NA | \$4.46 | \$6.97 | \$4.27 | \$5.63 | \$3.00 | \$5.64 | \$3.00 |
| LINE INFORMATION DATABASE ACCESS (LEDB) | | | | <u>↓</u> | | | | | <u>+</u> | |
| | OOT | \$0.00004 | \$0.0003 | \$0.0000338 | \$0.00006 | CO 0000440 | \$0.0000446 | \$0,0003 | \$0.0000442 | \$0.0003 |
| LIDB Common Transport per query | | | | \$0.0000336 | \$0.00938 | | \$0.0000446 | | \$0.0141003 | \$0,041003 |
| LIDB Validation per query | OQU | \$0.041003 | \$0.041003 | | | | | \$91.00 | \$61.62 | NA |
| LIDB Originating Point Code Establishment or Change - NRC | N/A | \$64.36 | NA | \$50.30 | \$107.60 | \$48.17 | \$63.63 | | | \$91.00 |
| NRC - Incremental Charge - Manual Service Order - 1st | SOMAN | \$25.93 | NA | \$18,94 | NA | \$18,14 | \$25.52 | NA NA | \$27.84 | |
| NRC - Incremental Charge - Manual Service Order - Add | SOMAN | NA | NA | NA | NA | NA | NA | | \$27.84 | NA |
| | | | | | | | ļ | | | |
| CCS7 SIGNALING TRANSPORT SERVICE | | | | | | | | | | 0.00 |
| CCS7 Signaling Connection, per link (A link) per month | | \$18,79 | \$5.00 | \$17.05 | \$15 31 | \$19.48 | \$21.58 | \$155.00 | \$21.79 | \$155.00 |
| NRC | | \$171.98 | \$400.00 | \$131.96 | \$354.95 | \$126.34 | \$169.72 | \$510.00 | \$277.07 | \$510.00 |
| NRC - Disconnect | [| \$135.70 | NA | NA | NA | \$101.10 | \$134.08 | NA | \$42.95 | NA |
| NRC - Incremental Charge - Manual Service Order | SOMAN | \$25.93 | NA | \$18.94 | NA | \$18.14 | \$25.52 | NA | NA | NA |
| NRC - Incremental Charge - Manual Service Order - Disconnect | SOMAN | \$16.31 | NA | NA | NA | \$11.40 | \$16.05 | NA | NA | NA |
| CCS7 Signaling Connection, per link (B link) (also known as D link) per month | | \$18.79 | \$5.00 | \$17.05 | \$16.31 | \$19.48 | \$21.58 | \$155.00 | \$21.79 | Not available |
| NRC | | \$171.98 | \$400.00 | \$131.96 | \$354.95 | \$126.34 | \$169.72 | \$510.00 | \$277.07 | \$510.00 |
| NRC - Disconnect | | \$135.70 | NA | NA | NA | \$101.10 | \$134.08 | NA | \$42.95 | NA |
| NRC - Incremental Charge - Manual Service Order | SOMAN | \$25.93 | NA | \$18,94 | NA | \$18.14 | \$25.52 | NA | NA | NA |
| NRC - Incremental Charge - Manual Service Order - Disconnect | SOMAN | \$16.31 | NA | NA | NA | \$11.40 | \$16.05 | NA | NA | NA |
| CCS7 Signaling Termination, per STP port per month | | \$148.72 | \$113.00 | \$133.99 | \$174.08 | \$161.99 | \$161.12 | \$355.00 | \$156.33 | \$355.00 |
| CCS7 Signaling Usage, per ISUP message | | \$0.00004 | \$0.00001 | \$0.0000354 | \$0.000037893 | 50.0000430 | \$0.0000456 | NA | \$0.0000452 | \$0.000023 |
| (applicable when measurement and billing capability exists.) | | | | | | | | | | 4 |
| CCS7 Signaling Usage, per TCAP message | | \$0.0001 | \$0.00004 | \$0.0000870 | \$0.000102042 | \$0.0001052 | \$0.0001115 | NA NA | \$0.0001108 | \$0.00005 |
| (applicable when measurement and billing capability exists.) | | | | | | | [| | í | |
| CCS7 Signating Usage Surrogate, per link per LATA per mo (9) | | \$376.12 | \$64.00 | \$340.67 | \$329.98 | \$406.71 | \$406.53 | NA | \$396.55 | \$395.00 |
| CCS7 Signaling Point Code, Establishment or Change, per STP affected | | | | | | | | | | |
| INRC | | \$62.00 | \$62.00 | \$62.00 | \$62.00 | \$62.00 | \$62.00 | \$62.00 | \$62.00 | \$62.00 |
| | | | | | | | | | ļ | |
| OPERATOR CALL PROCESSING | | <u> </u> | <u> </u> | | | | | | | |
| Operator Provided Call Handling per min - Using BST LIDB | N/A | \$1.21 | \$1.00 | \$0.9680296 | \$1.6016 | \$0.91 | \$1.19 | \$1.06 | \$1.21 | NA |
| Call Completion Access Termination Charge per call attempt | N/A | \$0.08 | NA | NA | NA | NA | NA | NA | \$0.08 | NA |
| Operator Provided Call Handling per min - Using Foreign LIDB | N/A | \$1.25 | \$1.00 | \$1.02 | \$1.6249 | \$0.96 | \$1.24 | \$1.06 | \$1.25 | NA |
| Call Completion Access Termination Charge per call attempt | N/A | \$0.08 | NA | NĂ | NA | NA | NA T | NA | \$0.08 | NĂ |
| Operator Provided Call Handling, per call | N/A | NA | NANA | NA | NA | NA | NA | NA | NA | \$0.30 |
| Fully Automated Call Handling per call - Using BST LIDB | N/A | \$0.11 | \$0.10 | \$0.0776409 | \$0.0856 | \$0.10 | \$0.1072884 | \$0.09 | \$0.1115808 | \$0.15 |
| Fully Automated Call Handling per call - Using Foreign LIDB | N/A | \$0.13 | \$0.10 | \$0.0976984 | \$0.1071 | \$0.12 | \$0.1253666 | \$0.09 | \$0,1293459 | \$0.15 |
| Professional recording of name (OCP alone) | USOD1 | \$7,000.00 | \$7,000.00 | \$7,000.00 | \$7,000.00 | \$7,000.00 | \$7,000.00 | \$7,000.00 | \$7,000.00 | \$7,000.00 |
| Professional recording of name (DA and OCP alone) | USOD1 | \$7,000.00 | \$7,000.00 | \$7,000.00 | \$7,000.00 | \$7,000.00 | \$7,000.00 | \$7,000.00 | \$7,000.00 | \$7,000.00 |
| DRAM or front-end loading, per TOPS switch | USOD2 | \$250.00 | \$250.00 | \$250.00 | \$250.00 | \$250.00 | \$250.00 | \$250.00 | \$250.00 | \$250.00 |
| AABS or back-end loading, per IVS | USOD2 | \$225.00 | \$225.00 | \$225.00 | \$225.00 | \$225.00 | \$225.00 | \$225.00 | \$225.00 | \$225.00 |
| EBAS or 0- automation loading, per NAV shelf | USOD2 | \$270.00 | \$270.00 | \$270.00 | \$270.00 | \$270.00 | \$270.00 | \$270.00 | \$270.00 | \$270.00 |
| Recording Charge per Branded Announcement – Disconnect – Initial | N/A | \$9.61 | NA | NA | NA | NA | NA | NA | NA | NA |
| Recording Charge per Branded Announcement – Disconnect – Subsequent | N/A | \$9.61 | NA | NA | NA | NA | NA | NA | NA | NA |
| | | | | | · | | | | | |
| INWARD OPERATOR SERVICES | | 1 | 1 | t | | i | · · · · · · · · · · · · · · · · · · · | | | |
| Verification, per minute | N/A | \$1.16 | NA | \$0.921083 | NA | \$0.86 | \$1,14 | NA | \$1.15 | NA |
| | | | · · · · · · · · · · · · · · · · · · · | | | | | · · · · · · · · · · · · · · · · · · · | | |

| BELLSOUTH/GNAPS RATES |
|-----------------------|
| NETWORK ELEMENTS |
| AND OTHER SERVICES |
| OSS/SWA 8XX/DATABASES |
| |

| Attachment 2 |
|-----------------|
| Exhibit C |
| Rates - Page 41 |

| Marillandian and Estargance Information and insta | N/A | \$1.16 | T NIA | 60.001000 | NA | \$0.86 | \$1.14 | NA | \$1.15 | NA |
|--|-------|-------------|-------------|-------------|------------|-------------|-------------|------------|-------------|------------|
| Verification and Emergency Interrupt, per minute | | | NA Fo Bo | \$0.921083 | | NA | | | NA | \$0.90 |
| Verification, per call | VIL | NA | \$0.80 | NA | \$1.00 | NA | NA NA | 50.54 | | |
| Verification and Emergency Interrupt, per call | N/A | NA | \$1.00 | NA | \$1.111 | NA | NA | \$0.65 | NA | \$1.95 |
| DIRECTORY ASSISTANCE SERVICES | | | | | | | 00.0405505 | AD 000 | | \$0.12 |
| Directory Assist Call Completion Access Svc (DACC), per call attempt | N/A | \$0.0598 | \$0.03 | \$0.0348712 | \$0.058 | \$0.04 | \$0.0425585 | \$0.036 | \$0.0638883 | |
| Call Completion Access Term charge per completed call | N/A | NA | NA | NA | NA | NA | NA | NA | \$0.08 | NA |
| Number Services Intercept per query | N/A | \$0.0235 | \$0.01 | \$0.0097497 | \$0.0086 | \$0.02 | \$0.0188268 | \$0.0077 | \$0.0124036 | \$0.15 |
| Number Services Intercept per Intercept Query Update | N/A | NA | NA | NA | \$0.0055 | NA | NA | NA | NA | NA |
| Directory Assistance Access Service Calls, per call | | \$0.26 | \$0.25 | \$0.2124568 | \$0.3136 | \$0.20 | \$0.2617159 | \$0.271744 | \$0.2619983 | NA |
| Professional recording of name (DA alone) | | \$3,000.00 | \$3,000.00 | \$3,000.00 | \$3,000.00 | \$3,000.00 | \$3,000.00 | \$3,000.00 | \$3,000.00 | \$3,000.00 |
| Professional recording of name (DA and OCP alone) | | \$7,000.00 | \$7,000.00 | \$7,000.00 | \$7,000.00 | \$7,000.00 | \$7,000.00 | \$7,000.00 | \$7,000.00 | \$7,000.00 |
| DRAM or front-end loading, per TOPS switch | | \$250.00 | \$250.00 | \$250.00 | \$250.00 | \$250.00 | \$250.00 | \$250.00 | \$250.00 | \$250.00 |
| AABS or back-end loading, per IVS | | \$225.00 | \$225.00 | \$225.00 | \$225.00 | \$225.00 | \$225.00 | \$225.00 | \$225.00 | \$225.00 |
| EBAS or 0- automation loading, per NAV shelf | | \$270.00 | \$270.00 | \$270.00 | \$270.00 | \$270.00 | \$270.00 | \$270.00 | \$270.00 | \$270.00 |
| Recording Charge per Branded Announcement – Disconnect – Initial | N/A | \$9.61 | NA | NA NA | NA | NA | NA | NA | NA . | NA |
| Recording Charge per Branded Announcement – Disconnect – Subsequent | N/A | \$9.61 | NA | NA | NA | NA | NA | NA | NA | NA |
| | | | | | | | | | | |
| Directory Transport | | | | | | | | | | |
| Directory Transport - Local Channel DS1, per month | N/A | \$35.52 | \$43.64 | \$38.35 | \$36.32 | \$43.83 | | BSTs FCC 1 | \$37.20 | \$133.81 |
| NRC - 1st | N/A | \$503.57 | \$242.45 | \$356.15 | \$637.46 | \$339,69 | | BSTs FCC 1 | \$534.81 | \$868.97 |
| NRC - Add'l | N/A | \$442.84 | \$226.44 | \$312.89 | \$546.94 | \$298.29 | \$435.28 | BSTs FCC 1 | \$462.81 | \$486.83 |
| NRC - Disconnect Charge - 1st | N/A | \$46.28 | NA | NA | NA | \$33.02 | \$46.85 | NA | NA | NA |
| NRC - Disconnect Charge - Add'l | N/A | \$32.18 | NA | NA | NA | \$23.32 | \$33.02 | NA | NA | NA |
| NRC - Incremental Charge-Manual Svc Order - NRC | SOMAN | \$61.99 | NA | \$44.22 | NA | \$42.34 | \$59.58 | BSTs FCC 1 | \$87.99 | NA |
| NRC - Incremental Charge-Manual Svc Order - NRC-Disconnect | SOMAN | \$29.27 | NA | NA | NA | \$19.48 | \$27.41 | NA | \$3.11 | NA |
| Directory Transport - Dedicated DS1 Level Interoffice per mile per mo | N/A | \$0.6923 | \$0.6013 | \$0.4523 | \$0.45 | \$0.78 | \$0.6598 | BSTs FCC 1 | \$0.7598 | \$23.00 |
| Directory Transport - Dedicated DS1 Level Interoffice per facility termination per n | n N/A | \$79.69 | \$99.79 | \$78.47 | \$55.05 | \$93.40 | \$74.40 | BSTs FCC 1 | \$94.98 | \$90.00 |
| NRC - 1st | N/A | \$198.15 | \$45.91 | \$147.07 | \$298.18 | \$140.49 | \$196.28 | BSTs FCC 1 | \$216.27 | \$100.49 |
| NRC - Add I | N/A | \$148.18 | \$44.18 | \$111.75 | \$231.18 | \$106.69 | \$147.31 | BSTs FCC 1 | \$162.70 | \$100.49 |
| NRC - Disconnect Charge - 1st | N/A | \$25.44 | NA | NA | NA | \$20.00 | \$26.56 | NA | NA | NA |
| NRC - Disconnect Charge - Add'l | N/A | \$20.42 | NA | NA | NA | \$16.34 | \$21.61 | NA | NA | NA |
| NRC - Incremental Charge - Manual Service Order - 1st | SOMAN | \$27.37 | NA | \$18,94 | NA | \$18.14 | \$25.52 | BSTs FCC 1 | \$39.63 | NA |
| NRC - Incremental Charge - Manual Service Order - Add'l | SOMAN | \$27.37 | NA | NA | NA | \$18.14 | \$25.52 | BSTs FCC 1 | \$39.63 | NA |
| NRC - Incremental Charge - Manual Service Order - Disconnect - 1st | SOMAN | \$12.97 | NA | NA | NA | \$8.06 | \$11.34 | NA | NA | NA |
| NRC - Incremental Charge - Manual Service Order - Disconnect - Add1 | SOMAN | \$12.97 | NA | NA | NA | \$8.06 | \$11.34 | NA | NA | NA |
| Switched Common Transport per DA Access Service per call | N/A | \$0.0003 | \$0.0003 | \$0.0002906 | \$0.000175 | \$0.0003274 | \$0.0002997 | BSTs FCC 1 | \$0.000327 | NA |
| Switched Common Transport per DA Access Service per call per mile | N/A | \$0.00003 | \$0.00001 | \$0.0000186 | \$0.000004 | | \$0.0000202 | | | NA |
| Access Tandem Switching per DA Access Service per call | N/A | \$0.0023 | \$0.00055 | \$0.0019152 | \$0.000783 | | \$0.0023713 | | | NA |
| DA Interconnection, per DA Access Service Call | N/A | \$0.00269 | NA | \$0.00269 | NA | NA | NA | BSTs FCC 1 | | NA |
| Directory Transport-Installation NRC, per trunk or signaling connection | N/A | | | | | | | | | |
| NRC - 1st | N/A | \$260.69 | \$206.06 | \$204.23 | \$501.98 | \$195.54 | \$257.73 | BSTs FCC 1 | \$407.81 | NA |
| NRC - Add'I | N/A | \$5.95 | \$4.71 | \$4.42 | \$13.32 | \$4.23 | | BSTs FCC 1 | \$11.00 | NA |
| NRC - Disconnect Charge - 1st | N/A | \$173.46 | NA | NA | NA | NA | NA | NA | NA | NA |
| NRC - Disconnect Charge - Add'l | N/A | \$5.95 | NA | NA | NA | NA | NA | NA | NA | NA |
| NRC - Incremental Charge - Manual Service Order - 1st | SOMAN | NA | NA | 544.22 | NA | \$130.05 | \$171.49 | NA | NA | NA |
| NRC - Incremental Charge - Manual Service Order - Add1 | SOMAN | NA NA | NA | NA | NA | \$4.23 | \$5.85 | NA | NA | - NA |
| | | 1173 | | | 101 | | 44.44 | | | |
| Directory Assistance Database Service (DADS) | | | | | | | | | | |
| Directory Assistance Database Service charge per listing | N/A | \$0.0446 | \$0.001 | \$0.0445 | \$0.0193 | \$0.0443 | \$0.0447 | \$0.00072 | \$0.0444 | NA |
| Directory Assistance Database Service charge per insting | DBSOF | \$128.55 | \$100.00 | \$95.50 | \$120.76 | \$90.54 | \$126.17 | \$97.39 | \$127.23 | NA - |
| Circuity rubidiance database derrice, per month | UBBUT | | \$100.00 | \$30,00 | 9120.70 | 450.34 | 4120.11 | 331.33 | C.A. 1.A. 9 | 11/4 |
| | | | | | | | | | | |
| | | | | | | | | | | |
| Direct Access to Directory Assistance Service (DADAS) | BBASA | AT ALL DE | | #E 0E4 00 | #7 00F 04 | 64.000.00 | 66 000 0C | EE 000 00 | £6 000 00 | N/4 |
| Direct Access to Directory Assistance Service, per month | DBSDS | \$7,055.00 | \$5,000.00 | \$5,254.00 | \$7,235.01 | \$4,982.00 | \$6,926.00 | \$5,000.00 | \$6,983.00 | NA |
| Direct Access to Directory Assistance Service, per query | DBSDA | \$0.0472685 | \$0.01 | \$0.0469016 | \$0.0052 | \$0.0460 | \$0.0461336 | \$0.023 | \$0.0468212 | NA |
| Direct Access to Directory Assistance Service, svc estab charge | DBSDE | | | | | | | | | |
| NRC | DBSDE | \$1,118.00 | \$820.00 | \$788.24 | \$1,185.94 | \$785.82 | \$1,097.00 | \$1,000.00 | \$1,173.00 | NĂ |

.

BELLSOUTH/GNAPS RATES NETWORK ELEMENTS AND OTHER SERVICES OSS/SWA 8XX/DATABASES

| TT T | INRC - Disconnect | DBSDE | \$81.83 | NÁ | NA 1 | NA | NA | NA I | NA | NA | NA |
|------------------|---|---------------------------------------|------------|-----------|-------------|------|------------|-------------|----|-------------|-----|
| ++-+ | NRC - Incremental Charge Manual Service Order - 1st | SOMAN | NA | NA | NA | NA | \$57.23 | \$80.52 | NA | NA | NA |
| H | INTO - Indemarkar charge mandal Service Older - 1st | 2014/14 | | | | 14/1 | | 400.02 | | | |
| AUN : C | Note-4) | | | | | | | | | 1 | TBD |
| | per message | CAM | NÀ | \$0.00004 | NA | NA | NA | NA | NA | NA | NA |
| | - BellSouth AIN SMS Access Service | CAM | | | | | | | | NA | NA |
| | Service Establishment Charge, per state, initial set-up | | | | | | | | | 1 | |
| H+ | NRC | CAMSE | \$197.49 | NA | \$90.25 | NA | \$153.31 | \$174.03 | NA | \$296.16 | NA |
| H | NRC - Disconnect | CAMSE | \$114.22 | NA | NA | NA | \$78.06 | \$135.96 | NA | NA | NA |
| H+ | Port Connection - Dial/Shared Access | | | | | | | | | 1 | |
| H | INRC | CAMDP | \$64.05 | NA | \$29.66 | NA | \$50.07 | \$53.47 | NA | \$87.29 | NA |
| | NRC - Disconnect | CAMDP | \$27.04 | NA | NA | NA | \$18.61 | \$37.70 | NA | NA | NA |
| | Port Connection - ISDN Access | | | | | | | | | 1 | |
| | NRC | CAM1P | \$64.05 | NA | \$29.66 | NA | \$50.07 | \$53.47 | NA | \$87.29 | NA |
| | INRC - Disconnect | CAM1P | \$27.04 | NA | NA | NA | \$18.61 | \$37.70 | NA | NA | NA |
| $H \rightarrow $ | User ID Codes - per User ID Code | | | 1 | | | | | | 11 | |
| | INRC | CAMAU | \$141.84 | NĂ | \$84,43 | NA | \$104.95 | \$129.83 | NA | \$202.08 | NÄ |
| H | NRC - Disconnect | CAMAU | \$70.05 | NA | NA | NA | \$48.95 | \$79.91 | NA | NA | NA |
| H | Security Card per User ID Code, initial or replacement | | - | 1 | | | 1 | | | 1 | |
| | NRC | CAMRC | \$142.13 | NA | \$35.44 | NA | \$125.33 | \$131.54 | NA | \$172.26 | NA |
| | NRC - Disconnect | CAMRC | \$35.26 | NA | NA | NA | \$24.40 | \$45.77 | NA | NA | NA |
| | Storage, per unit (100Kb) | N/A | \$0.0026 | NA | \$0.0023 | NA | \$0.0029 | \$0.0029 | NA | \$0.0028 | NA |
| 1-1-+- | Session per minute | N/A | \$0.0892 | NA | \$0.0795604 | NA | \$0.10 | \$0.0975650 | NA | \$0.0942966 | NA |
| | C0. Performed Session, per minute | 11073 | 00.0002 | <u></u> | 4010100001 | NA | \$1.97 | \$2.09 | NA | \$2.07 | NA |
| AIN | - BellSouth AlN Toolkit Service | | | [| | | | | | 1 | |
| | Service Creation Tools | CAMBP | NA | TBD | NA | NA | NA | NA | NA | NA | NA |
| | Service Establishment Charge, per state, initial set-up | | | | | | 1 | | | 11 | |
| | NRC | BAPSC | \$192.69 | NA | \$86.74 | NA | \$153.25 | \$169.31 | NA | \$291.41 | NA |
| | NRC - Disconnect | BAPSC | \$114.22 | NA | NA | NA | \$78.05 | \$135.96 | NA | NA | NA |
| Ht | Training Session, per customer | | | 1 | | | | | | | |
| | INRC | BAPVX | \$8,363.00 | NA | \$8,348.00 | NA | \$8,315.00 | \$8,379.00 | NA | \$8,333.00 | NA |
| HH | NRC - Disconnect | BAPVX | NA | NA | NA | NA | NÁ | NA | NA | NA | NA |
| | Trigger Access Charge, per trigger, per DN, Term. Attempt | | | | | | 1 | | | | |
| | INRC | BAPTT | \$49.64 | NA | \$19.13 | NA | \$41.08 | \$39.30 | NA | \$73.02 | NĂ |
| | NRC - Disconnect | BAPTT | \$27.04 | NA | NA | NA | \$18.60 | \$37.70 | NA | NA | NA |
| | Trigger Access Charge, per trigger per DN, Off-Hook Delay | | | | | | 1 | | | | |
| | INRC I | BAPTO | \$49.64 | NA | \$114.80 | NA | \$41.08 | \$39.30 | NA | \$73.02 | NA |
| | NRC - Disconnect | BAPTD | \$27.04 | NA | NA | NA | \$18.60 | \$37.70 | NA | NA | NA |
| | Trigger Access Charge, per trigger, per DN, Off-Hook Immediate | · · · · · · · · · · · · · · · · · · · | | 1 | | _ | 1 | | | | |
| 11-1- | NRČ | BAPTM | \$49.64 | NA | \$19.13 | NĂ | \$41.08 | \$39.30 | NA | \$73.02 | NA |
| | NRC - Disconnect | BAPTM | \$27.04 | NA | NA | NÁ | \$18.60 | \$37.70 | NA | NĂ | NA |
| H | Trigger Access Charge, per trigger, per DN, 10-Digit PODP | | | | | | | | | | |
| | NRČ | BAPTO | \$117.98 | NA | \$70.06 | NA | \$92.99 | \$106.90 | NA | \$150.25 | NA |
| \square | NRC - Disconnect | BAPTO | \$37.90 | NA | NA | NA | \$26.73 | \$48.44 | NA | NA | NA |
| | Trigger Access Charge, per trigger, per DN, CDP | | | I | | | | l i | | | |
| | NRC | BAPTC | \$117.98 | NA | \$70.06 | NA | \$92.99 | \$106.90 | NA | \$150.25 | NÅ |
| H | NRC - Disconnect | BAPTC | \$37.90 | NA | NA | NA | \$26.73 | \$48.44 | NA | NA | NA |
| | Trigger Access Charge, per trigger, per DN, Feature Code | | | ľ | I | | | | | | |
| | NRČ | BAPTE | \$117.98 | NA | \$70.06 | NA | \$92.99 | \$106.90 | NA | \$150.25 | NA |
| | NRC - Disconnect | BAPTE | \$37.90 | NA | NA | ŇÁ | \$26.73 | \$48.44 | NA | NA | NA |
| H^+ | Query Charge, per query | | \$0.024 | NA | \$0.0209223 | NA | \$0.03 | \$0.0256138 | NA | \$0.0250662 | NA |
| | Type 1 Node Charge, per AIN Toolkit Subscription, per node, per query | | \$0.006 | NA | \$0.0053137 | NA | \$0.0065 | \$0.0065161 | NA | \$0.0062979 | NÁ |
| | | | | 1 | 1 | | | · · | | | |
| SCP 5 | torage Charge, per SMS Access Acct, per 100 Kb | N/Ä | \$1.63 | NA | \$1.46 | NA | \$1.79 | \$1.79 | NA | \$1.73 | NA |
| | thly Report - per AIN Toolkit Service Subscription | BAPMS | \$16.00 | NA | \$15.96 | NA | \$15.89 | \$16.01 | NA | \$15.93 | NA |
| TTT I | INRC | BAPMS | \$44.56 | NA | \$22.64 | NA | \$34.61 | \$44.02 | NA | \$72.15 | NA |
| | NRC - Disconnect | BAPMS | \$31.84 | NA | NA | NA | \$21.97 | \$31.28 | NA | NA | NA |
| | | | | ···· | | | <u> </u> | | | | |

| | | BELLSOUTH/GN NETWORK EL AND OTHER S OSS/SWA 8XX/D | LEMENTS SERVICES | | | | | | R | Attachment 2 Exhibit C ales - Page 43 |
|---|----------------------|--|---------------------|----------------|----------------------|--------------------|--------------------|-----------------|--------------------|---|
| Special Study - per AIN Toolkit Service Subscription | BAPLS | \$0.10 | NA NA | \$0.0861109 | NA | \$0.08 | \$0.0810536 | NA | \$0.0872769 | NA |
| NRC | BAPLS | \$47.74 | NA | \$22.64 | NA | \$37.77 | \$47.21 | NA | \$47.35 | NA |
| NRC - Disconnect | BAPLS | \$15.90 | NA | NA | NA | NA | NÄ | NÁ | NA | NA |
| Call Event Report - per AIN Toolkit Service Subscription | BAPDS | \$15.90 | NA | \$15.87 | NA | \$15.81 | \$15.93 | NA | \$15.84 | NA |
| NRC | BAPDS | \$44.56 | NA | \$22.64 | NA | \$34.61 | \$44.02 | NA | \$72.15 | NA |
| NRC - Disconnect | BAPDS | \$31.84 | NA | NA | NA | \$21.97 | \$31.28 | NA | NA | NA |
| Call Event special Study - per AIN Toolkit Service Subscription | BAPES | \$0.003 | NA | \$0.0028704 | NA | \$0.0026 | \$0.0027018 | NA | \$0.0029092 | NA |
| NRC | BAPES | \$47.74 | NA | \$22.64 | NA | \$37.77 | \$47.21 | NA | \$47.35 | NA |
| NRC - Disconnect | BAPES | \$15.90 | NA | NA | NA | \$37.77 | NA | NA | NA | NA |
| | | | | | | | | | | |
| CALLING NAME (CNAM) QUERY SERVICE | 1 | | | \$0.016 | \$0.016 | \$0.016 | \$0.016 | \$0.016 | \$0,016 | \$0.016 |
| CNAM (Database Owner), Per Query CNAM (Non-Database Owner), Per Query * | N/A N/A | \$0.016 | \$0.016 | \$0.018 | \$0.01 | \$0.016 | \$0.016 | \$0.010 | \$0.010 | \$0.016 |
| NRC, applicable when CLEC-1 uses the Character Based User Interface (CHUI) | N/A | \$595.00 | \$595.00 | \$595.00 | \$595.00 | \$595.00 | \$595.00 | \$595.00 | \$595.00 | \$595.00 |
| Volume and term arrangements are also available. | N/A | | 3395.00 | \$393.00 | \$393.00 | 3353.00 | \$353.00 | \$095.00 | \$355.00 | \$353.00 |
| | | | ·+ | | | | <u>↓</u> ····· | | + | · |
| SELECTIVE ROUTING (Note 5) | | - | 1 | | | | - | | | |
| Per Line or PBX Trunk, each | | NA | NA | NA | \$10.00 (Interim | NA | NA | NA | NA | TBD |
| | | NA | NA | NA | NA | NA | NA | NA | NA | TBD |
| Customized routing per unique line class code, per request, per switch | | - | | | | NA | NA | NA | NA NA | NA |
| INRC | USRCR | \$230.60 | \$229.65 | \$180.62 | \$229.65 | \$229.65 | \$227.99 | \$229.65 | \$226.22 | \$229.65 |
| NRC - Incremental Charge - Manual Service Order | | \$25.93 | NA | \$18.94 | NA | NA | \$253.51 | NA | \$27.84 | NA |
| | | | | | | | | | | |
| VIRTUAL COLLOCATION | | | | | | | | | | |
| 2-wire Cross-Connect | | | | 1 | | | | | | |
| IRC | UEAC2 | \$0.28 | \$0.524 | 1 | \$0.31 | \$0.26 | \$0.3996 | \$0.30 | \$0.3648 | \$0.30 |
| NRC - 1st | UEAC2 | \$30.76 | \$11.57 | \$12.60 | \$54.21 | \$23.04 | \$30.93 | \$19.20 | \$41.50 | \$19.20 |
| NRC - Addi | UEAC2 | \$29.40 | \$11.57 | \$12.60 | \$51.07 | \$22.11 | \$29.59 | \$19.20 | \$38.94 | \$19.20 |
| NRC - Disconnect - 1st | UEAC2 | \$12.75 | NA | NA | . NA | \$9.48 | \$12.76 | NA | NA | NA |
| NRC - Disconnect - Add'l | UEAC2 | \$11.38 | NA | NA | NA · | \$8.54 | \$11.43 | NA | NA | NA |
| 4-wire Cross-Connect | | | | | | | | | | |
| RC | UEAC4 | \$0.56 | \$0.524 | \$0.50 | \$0.62 | \$0.52 | \$0.7992 | \$0.50 | \$0.7297 | \$0.50 |
| NRC - 1st | UËAC4 | \$66.71 | \$11.57 | \$12.60 | \$54.23 | \$23.23 | \$31.17 | \$19.20 | \$41.56 | \$19.20 |
| NRC - Add'i | UEAC4 | \$50.43 | \$11.57 | \$12.60 | \$50.96 | \$22.24 | \$29.77 | \$19.20 | \$38.90 | \$19.20 |
| NRC - Disconnect - 1st | UEAC4 | \$12.82 | NA | NA | NA | \$9.53 | \$12.83 | NA | NA | NA |
| NRC - Disconnect - Add1 | UEAC4 | \$11.39 | NA | NA | NA | \$8.55 | \$11.43 | NA | NA | NA |
| 2-fiber Cross-Connect | | | | | | | | | | |
| RC | CNC2F | \$12.10 | NA | \$15.64 | \$15.64 | \$19.13 | \$15.64 | \$ 15.99 | \$15.06 | \$15.64 |
| NRC - 1st | CNC2F | \$55.46 | NA | \$41.56 | \$41.56 | | | | |) |
| NRC - Add'I | CNC2F | \$39.18 | NA | \$29.82 | \$29.82 | \$29.03 | 329.02 | 340.00 | \$40.05 | #23.02 |
| NRC - Disconnect - 1st | CNC2F | \$16.83 | NA | NA | NA | \$12.84 | \$12.96 | NA | NA | NA |
| NRC - Disconnect - Add'I | CNC2F | \$13.27 | NA | NA | NA | \$10.29 | \$10.34 | NA NA | NA | NA |
| 4-fiber Cross-Connect | 01045 | 624.76 | - NA | 620.44 | 600.44 | 804.00 | 800 (4 | 600 74 | - FA3 40 | 600 14 |
| IRC NRC - 1st | CNC4F CNC4F | \$21.75 \$66.71 | NA | \$28.11 | \$28.11 | \$34.38 | \$28.11 | \$28.74 | \$27.08 | \$28.11 |
| NRC - 151 | CNC4F CNC4F | \$50.43 | NA NA | \$50.53 | \$50.53 \$38.78 | \$49.81 | \$50.53 | \$82.35 | \$84.07 \$63.68 | \$50.53 \$38.78 |
| NRC - Add I | CNC4F CNC4F | \$21.86 | NA NA | \$38.79 NA | <u>\$38.78</u> NA | \$38.37 \$16,75 | \$38.78 \$16.97 | \$63.56 | \$63.68 NA | \$38.78 NA |
| NRC - Disconnect - 1st | CNC4F | \$18.31 | NA | NA NA | NA NA | \$14.20 | \$10.97 | NA | NA NA | NA NA |
| | UNU4F | \$10.31 | | NA | <u> </u> | \$14.20 | 914.35 | NA NA | INA . | 100 |
| If no rate is identified in the contract, the rate for the specific service or function will be as | eal forth in analise | | | tiated by the | partine upon con | and hu -these | l | | <u> </u> | |
| In the rate to release on the contract, the rate for the specific service or rendform will be as | seriorur in applica | | larini oransneg | content by the | verties upon redu | est by eitner | | | | |
| 1 BellSouth and CLEC shall negotiate rates for this offening. If agreement is not | | | | 1 1 | | | 1 | | | |
| reached within sixty (60) days of the Effective Date, either party may petition the | | | | 1 I | | | 1 | | | |
| | | 1 | 1 | 1 J | | | 1 | | 1 1 | |
| Florida PSC to settle the disputed charge or charges. (FL) | | | | | | | | | | |
| Florida PSC to settle the disputed charge or charges. (FL) 2 This rate element is for those states w/o separate rates for 800 calls with 800 No. | | 1 | | | | | | | | |
| | | | | | - | | | | | |

BELLSOUTH/GNAPS RATES NETWORK ELEMENTS AND OTHER SERVICES OSS/SWA 8XX/DATABASES

Attachment 2 Exhibit C Rates - Page 44

i

| 3 This charge is only applicable where signaling usage measurement or billing | | | | | |
|--|------|------|------|------|------|
| capability does not exist. | | | | | |
| Prices for AIN to be determined upon development of mediation device. (TN) | | | | | |
| 5 Price for Line Class Codes for Selective Routing shall be determined by the TRA. | | | | | |
| | | | | | |

Attachment 3 Page 1

Attachment 3

Network Interconnection

Version 1Q00: 3/6/00

____.

TABLE OF CONTENTS

| 1. | Network Interconnection3 |
|----|---|
| 2. | Interconnection Trunking Architectures7 |
| 3. | Network Design And Management For Interconnection13 |
| 4. | Local Dialing Parity |
| 5. | Interconnection Compensation15 |
| 6. | Frame Relay Service |
| 7. | Remote Access Server (RAS) Network Interconnection |
| | Operational Support Systems (OSS) Rates23 tesExhibit A |
| Ba | sic ArchitectureExhibit B |
| Or | e-Way Trunking ArchitectureExhibit C |
| Τv | o-Way Trunking ArchitectureExhibit D |
| Su | pergroup ArchitectureExhibit E |

Version 1Q00: 3/6/00

_. ·

.

The Parties shall provide interconnection with each other's networks for the transmission and routing of telephone exchange service (local) and exchange access (intraLATA toll and switched access) on the following terms:

1. Network Interconnection

All negotiated rates, terms and conditions set forth in this Attachment pertain to the provision of network interconnection.

- 1.1 Interconnection is available to both Parties through: (1) delivery of a Party's facilities to a collocation arrangement or Fiber Meet arrangement as defined in this Agreement; or (2) interconnection via purchase of facilities from the other Party. Interconnection may be provided by the Parties at any other technically feasible point. Requests to BellSouth for interconnection at other points may be made through the Bona Fide Request/New Business Request process set out in General Terms and Conditions.
- An initial Point of Interface shall be established in each LATA in which GNAPs 1.2 originates, terminates, or exchanges local traffic or ISP-bound traffic and interconnects with BellSouth. Each Party shall be responsible for engineering and maintaining the network on its side of the Point of Interface. Responsibility for the costs of delivering traffic from a Party's network to the Point of Interface shall be in accordance with applicable laws and regulatory requirements. The Parties acknowledge that the number of Points of Interface that GNAPs can be required to establish and cost responsibility for delivering traffic to such Point(s) of Interface are presently before the Florida Public Service Commission in Docket No. 000075-TP - Phase II, and agree that they shall conform their operations on a goingforward basis to the Florida PSC's decision in that docket (without prejudice to each Party's rights to seek reconsideration or appeal of any such decision). As of the effective date hereof, the Parties are exchanging traffic in the Miami LATA by means of a single Point of Interface located at the location of Global NAPs' switch in Miami. For the Miami LATA, this Point of Interface shall be the initial Point of Interface between the Parties for the duration of this Agreement.
- 1.3 Additional Points of Interface in a particular LATA may be established by mutual agreement of the Parties. Absent mutual agreement, the Parties may bring disputes about establishing any additional Points of Interface to the Florida Public Service Commission.
- 1.4 As of the effective date of this Agreement, BellSouth will begin monitoring traffic on its network to determine whether traffic from a particular geographic area bound for GNAPs exceeds 8.9 million minutes of use for three consecutive months. Upon determination that the 8.9 million minutes of use threshold has been met, BellSouth may require an additional Point of Interface at the relevant location if the additional Point of Interface would be more than 20 miles from an existing

Point of Interface and if doing so is consistent with the Florida Public Service Commission's Order in Docket No. 000075-TP, Phase II (without prejudice to each Party's rights to seek reconsideration or appeal of any such decision).

- 1.5 Either Party may request establishment of an additional Point of Interface in any LATA. Upon written notification from the Party requesting the establishment of an additional Point of Interface, the receiving Party has 45 days to analyze, respond to, and negotiate in good faith the establishment of and location of such additional Point of Interface. If the Parties cannot agree on the establishment of an additional Point of Interface, then either Party may utilize the dispute resolution procedures set forth in the General Terms and Conditions of this Agreement and/or bring the dispute to the Florida Public Service Commission or other forum with jurisdiction.
- The location of any single Point of Interface within a LATA shall be established in 1.6 accordance with applicable laws and regulatory requirements. Furthermore, the parties shall establish trunk groups from all BellSouth access and local tandems where GNAPs NXXs are homed to the Global NAPs single Point of Interface. A "Homing" arrangement is defined by a "Final" Trunk Group between the BellSouth Tandem and GNAP's End Office Switch. A "Final" Trunk Group is the last choice telecommunications path between the Tandem and End Office switch. It is GNAPs' responsibility to enter its own NPA/NXX access and/or local tandem "homing" arrangements into the national Local Exchange Routing Guide (LERG). Cost responsibility for the physical interconnection arrangements associated with homing shall be in accordance with the decision of the Florida PSC in Docket No. 000075-TP, Phase II (without prejudice to each Party's rights to seek reconsideration or appeal of any such decision). BellSouth may send Global NAPs bills for trunks associated with homing arrangements, subject to the understanding that Global NAPs may dispute those bills without penalty pending the outcome of Docket No. 00075-TP; and the Parties will amend this Agreement consistent with the Order in Docket No. 00075-TP effective retroactively to the date of execution of this Agreement (without prejudice to each Party's rights to seek reconsideration or appeal of any such decision).
- 1.7 A Point of Presence (POP) is the physical location (a structure where the environmental, power, air conditioning, etc. specifications for a Party's terminating equipment can be met) at which a Party establishes itself for obtaining access to the other Party's network. The POP is the physical location within which the Points of Interface occur.
- 1.8 A Point of Interface is the physical telecommunications interface between BellSouth and GNAPS's interconnection functions. It establishes the technical interface and point of operational responsibility. The primary function of the Point of Interface is to serve as the terminus for the interconnection service. The Point of Interface has the following main characteristics:

- 1.8.1 It is a cross-connect point to allow connection, disconnection, transfer or restoration of service.
- 1.8.2 It is a point where BellSouth and GNAPS can verify and maintain specific performance objectives.
- 1.8.3 It is specified according to the interface offered in the tariff or local interconnection agreement (for example: for DS1 service the FCC # 1 tariff specifies that the interface meets the technical specifications detailed in Generic Requirements GR-342-CORE, Issue 1, December 1995.)
- 1.8.4 The Parties provide their own equipment (CPE) to interface with the DS0, DS1, DS3, STS1 and/or OCn circuits on the customer premises.
- 1.9 The Point of Interconnection is the point at which the originating Party delivers its originated traffic to the terminating Party's first point of switching on the terminating Party's common (shared) network for call transport and termination. Points of Interconnection are available at either Access Tandems, Local Tandems, or End Offices as described in this Agreement. GNAPS's requested Point of Interconnection will also be used for the receipt and delivery of transit traffic at BellSouth Access and Local Tandems. Points of Interconnection established at the BellSouth Local Tandem apply only to GNAPS-originated local and local originating and terminating transit traffic.
- 1.10 Interconnection via Leased Dedicated Transport Facilities
- 1.10.1 The originating Party may purchase Local Channel facilities from the terminating Party from the originating Party's specified Point of Interface to its serving wire center. The Parties agree that charges for such Local Channel facilities are as set forth in Exhibit A to this Attachment. If a nonrecurring or recurring rate is not identified in Exhibit A for a Local Channel, the rate shall be as set forth in the appropriate BellSouth intrastate or interstate tariff for switched access services.
- 1.10.2 Additionally, either Party may purchase Dedicated Interoffice Transport facilities from its designated serving wire center to the other Party's first point of switching. The Parties agree that charges for such Dedicated Transport facilities are as set forth in Exhibit A to this Attachment. If a nonrecurring or recurring rate is not identified in Exhibit A for Dedicated Transport, the rate shall be as set forth in the appropriate BellSouth intrastate or interstate tariff for switched access services.
- 1.10.3 For the purposes of this Attachment, Local Channel is defined as a switch transport facility between a Party's Point of Presence and its designated serving wire center.
- 1.10.4 For the purposes of this Attachment, Serving Wire Center is defined as the wire center owned by one Party from which the other Party would normally obtain dial tone for its Point of Presence.

Version 1Q00: 3/6/00

- 1.10.5 For the purposes of this Attachment, **Dedicated Interoffice Transport** is defined as a switch transport facility between a Party's designated serving wire center and the first point of switching on the other Party's common (shared) network.
- 1.11 Fiber Meet
- 1.11.1 Fiber Meet is an interconnection arrangement whereby the Parties physically interconnect their networks via an optical fiber interface (as opposed to an electrical interface) at which one Party's facilities, provisioning, and maintenance responsibility begins and the other Party's responsibility ends (i.e. Point of Interface).
- 1.11.2 If GNAPS elects to interconnect with BellSouth pursuant to a Fiber Meet, GNAPS and BellSouth shall jointly engineer and operate a Synchronous Optical Network ("SONET") transmission system by which they shall interconnect their transmission and routing of local traffic via a Local Channel facility at either the DS0, DS1, or DS3 level. The Parties shall work jointly to determine the specific transmission system. However, GNAPS's SONET transmission must be compatible with BellSouth's equipment in the BellSouth Interconnection Wire Center. The same vendor's equipment and software version must be used, and the Data Communications Channel (DCC) must be turned off.
- 1.11.3 BellSouth shall, wholly at its own expense, procure, install and maintain the agreed upon SONET equipment in the BellSouth Interconnection Wire Center ("BIWC").
- 1.11.4 GNAPS shall, wholly at its own expense, procure, install and maintain the agreed upon SONET equipment in the GNAPS Interconnection Wire Center ("GNAPS Wire Center").
- 1.11.5 BellSouth shall designate a Point of Interface outside the BIWC as a Fiber Meet point, and shall make all necessary preparations to receive, and to allow and enable GNAPS to deliver, fiber optic facilities into the Point of Interface with sufficient spare length to reach the fusion splice point at the Point of Interface. BellSouth shall, wholly at its own expense, procure, install, and maintain the fusion splicing point in the Point of Interface. A Common Language Location Identification ("CLLI") code will be established for each Point of Interface. The code established must be a building type code. All orders shall originate from the Point of Interface (i.e., Point of Interface to GNAPS, Point of Interface to BellSouth).
- 1.11.6 GNAPS shall deliver and maintain such strands wholly at its own expense. Upon verbal request by GNAPS, BellSouth shall allow GNAPS access to the Fiber Meet entry point for maintenance purposes as promptly as possible.
- 1.11.7 The Parties shall jointly coordinate and undertake maintenance of the SONET transmission system. Each Party shall be responsible for maintaining the components of their own SONET transmission system.

- 1.11.8 Each Party will be responsible for (i) providing its own transport facilities to the Fiber Meet, and (ii) the cost to build-out its facilities to such Fiber Meet.
- 1.11.9 Neither Party shall charge the other for its portion of the Fiber Meet facility used exclusively for non-transit local traffic (i.e. the Local Channel). Charges incurred for other services including dedicated transport facilities to the Point of Interconnection if applicable will apply. Charges for Switched and Special Access Services shall be billed in accordance with the applicable Access Service tariff (i.e. the BellSouth Interstate or Intrastate Access Services Tariff).

2. Interconnection Trunking Architectures

- 2.1 BellSouth and GNAPS shall establish interconnecting trunk groups and trunking configurations between networks including the establishment of one-way or two-way trunks in accordance with the following provisions set forth in this Agreement.
- 2.2 Any GNAPS interconnection request that deviates from the standard trunking architectures as described in this Agreement that affects traffic delivered <u>to</u> GNAPS from a BellSouth switch that requires special BellSouth switch translations and other network modifications will require GNAPS to submit a Bona Fide Request/New Business Request via the Bona Fide Request/New Business Request Process set forth in General Terms and Conditions.
- 2.3 All terms and conditions, as well as charges, both non-recurring and recurring, associated with interconnecting trunk groups between BellSouth and GNAPS not addressed in Exhibit A shall be as set forth in the appropriate BellSouth intrastate or interstate tariff for switched access services. For two-way trunking that carries the Parties' local and intraLATA toll traffic only, excluding trunking that carries Transit Traffic, the Parties shall be compensated for the nonrecurring and recurring charges for trunks and DS1 facilities at 50% of the applicable contractual or tariff rates for the services provided by each Party. GNAPS shall be responsible for ordering and paying for any two-way trunks carrying transit traffic. Furthermore, GNAPS shall be responsible for the compensation for two-way trunking that it orders for its local and intraLATA toll but utilizes unidirectionally.
- 2.4 Switched Access traffic will be delivered to and by IXCs based on GNAPS's NXX Access Tandem homing arrangement as specified by GNAPS in the national Local Exchange Routing Guide (LERG).
- 2.5 All trunk groups will be provisioned as Signaling System 7 (SS7) capable where technically feasible. If SS7 is not technically feasible multi-frequency (MF) protocol signaling shall be used.
- 2.6 In cases where GNAPS is also an IXC, the IXC's Feature Group D (FG D) trunking must remain separate from the local interconnection trunking.

- 2.7 Two-Way Trunking Requirements:
- 2.7.1 The following requirements apply to two-way trunking that carries the Parties local and intraLATA toll.
- 2.7.1.1 GNAPS will initiate two-way trunk request. The use of and quantity of two way trunking shall be mutually agreed upon and shall be jointly provisioned.
- 2.7.1.2 The Point of Interface will be located at a mutually agreed location or point designated by BellSouth. If an agreement cannot be reached on the location of the Point of Interface, each company will establish its own Point of Interface and order onc-way trunks.
- 2.7.1.3 BellSouth and GNAPS will jointly review the trunk forecast, as needed, on a periodic basis, or at least every six (6) months.
- 2.7.1.4 GNAPS will order trunks using access service request (ASR) process in place for Local Interconnection after the joint planning meeting takes place between BellSouth and GNAPS.
- 2.7.1.5 BellSouth and GNAPS must agree on traffic engineering parameters that will be used in the engineering of the trunk groups.
- 2.7.1.6 BellSouth and GNAPS must agree to meet and resolve service-affecting situations in a timely manner. This contact will normally be made through the Account Team.
- 2.7.1.7 Establishing a two-way trunk group does not preclude BellSouth or GNAPS from adding one-way trunk groups within the same Local Calling Area.
- 2.7.1.8 For technical reasons, two-way trunk groups may not be ordered to a BellSouth DMS100 Local Tandem or DMS100 End Office.
- 2.7.1.9 BellSouth will be responsible for the installation and maintenance of its trunks and facilities to the mutually agreed Point of Interface, and GNAPS will be responsible for the installation and maintenance of its trunks and facilities to the mutually agreed to Point of Interface.
- 2.8 BellSouth Access Tandem Interconnection Architectures
- 2.8.1 BellSouth Access Tandem Interconnection provides intratandem access to subtending end offices. BellSouth Multiple Tandem Access (MTA), described later in this Agreement, may be ordered using any of the following access tandem architectures.
- 2.8.2 Basic Architecture

2.8.2.1 In this architecture, GNAPS's originating Local and IntraLATA Toll and originating and terminating Transit Traffic is transported on a single two-way trunk group between GNAPS and BellSouth access tandem(s) within a LATA. This group carries intratandem Transit Traffic between GNAPS and Independent Companies. Interexchange Carriers, other CLECs and other network providers with which GNAPS desires interconnection and has the proper contractual arrangements. This group also carries GNAPS originated intertandem traffic transiting a single BellSouth access tandem destined to third party tandems such as an Independent Company tandem or other CLEC tandem. BellSouth originated Local and IntraLATA Toll traffic is transported on a single one-way trunk group terminating to GNAPS. The Two-way Trunking Requirements described in this Attachment do not apply to this architecture. Other trunk groups for operator services, directory assistance, emergency services and intercept may be established if required. The LERG should be referenced for current routing and tandem serving arrangements. The Basic Architecture is illustrated in Exhibit B.

2.8.3 <u>One-Way Trunking Architecture</u>

- 2.8.3.1 In this architecture, the Parties interconnect using two one-way trunk groups. One one-way trunk group carries GNAPS-originated local and intraLATA toll traffic destined for BellSouth end-users. The other one-way trunk group carries BellSouth-originated local and intraLATA toll traffic destined for GNAPS endusers. A third two-way trunk group is established for GNAPS's originating and terminating Transit Traffic. This group carries intratandem Transit Traffic between GNAPS and Independent Companies, Interexchange Carriers, other CLECs and other network providers with which GNAPS desires interconnection and has the proper contractual arrangements. This group also carries GNAPS originated intertandem traffic transiting a single BellSouth access tandem destined to third party tandems such as an Independent Company tandem or other CLEC tandem. Other trunk groups for operator services, directory assistance, emergency services and intercept may be established if required. The LERG should be referenced for current routing and tandem serving arrangements. The One-Way Trunking Architecture is illustrated in Exhibit C.
- 2.8.4 <u>Two-Way Trunking Architecture</u>
- 2.8.4.1 The Two-Way Trunking Architecture establishes one two-way trunk group to carry local and intraLATA toll traffic between GNAPS and BellSouth. To establish this architecture, GNAPS and BellSouth must meet the Two-way Trunking Requirements described in this Attachment. In addition, a two-way transit trunk group must be established for GNAPS's originating and terminating Transit Traffic. This group carries intratandem Transit Traffic between GNAPS and Independent Companies, Interexchange Carriers, other CLECs and other network providers with which GNAPS desires interconnection and has the proper contractual arrangements. This group also carries GNAPS originated intertandem traffic transiting a single BellSouth access tandem destined to third party tandems

such as an Independent Company tandem or other CLEC tandem. Other trunk groups for operator services, directory assistance, emergency services and intercept may be established if required. The LERG should be referenced for current routing and tandem serving arrangements. The Two-Way Trunking Architecture is illustrated in Exhibit D.

2.8.5 <u>Supergroup Architecture</u>

- 2.8.5.1 In the Supergroup Architecture, the Parties Local and IntraLATA Toll and GNAPS's Transit Traffic is exchanged on a single two-way trunk group between GNAPS and BellSouth. To establish this architecture, GNAPS and BellSouth must meet the Two-way Trunking Requirements described in this Attachment. This group carries intratandem Transit Traffic between GNAPS and Independent Companies, Interexchange Carriers, other CLECs and other network providers with which GNAPS desires interconnection and has the proper contractual arrangements. This group also carries GNAPS originated intertandem traffic transiting a single BellSouth access tandem destined to third party tandems such as an Independent Company tandem or other CLEC tandem. Other trunk groups for operator services, directory assistance, emergency services and intercept may be established if required. The LERG should be referenced for current routing and tandem serving arrangements. The Supergroup Architecture is illustrated in Exhibit E.
- 2.9 BellSouth Multiple Tandem Access (MTA) provides for LATA wide BellSouth transport and termination of GNAPS-originated intraLATA toll and local traffic, that is transported by BellSouth, by establishing a Point of Interconnection at a BellSouth access tandem with routing through multiple BellSouth access tandems as required. However, GNAPS must still establish Points of Interconnection at all BellSouth access tandems where GNAPS NXXs are "homed". If GNAPS does not have NXXs homed at a BellSouth access tandem within a LATA and elects not to establish Points of Interconnection at such BellSouth access tandem, GNAPS can order MTA in each BellSouth access tandem within the LATA where it does have a Point of Interconnection and BellSouth will terminate traffic to endusers served through those BellSouth access tandems where GNAPS does not have a Point of Interconnection. MTA shall be provisioned in accordance with BellSouth's Ordering Guidelines.
- 2.10 MTA does not include switched access traffic that transits the BellSouth network to an Interexchange Carrier (IXC). Switched Access traffic will be delivered to and by IXCs based on GNAPS's NXX Access Tandem homing arrangement as specified by GNAPS in the national Local Exchange Routing Guide (LERG).
- 2.11 For GNAPS-originated local and intraLATA toll traffic that BellSouth transports but is destined for termination by a third Party network (transit traffic), BellSouth MTA is required if multiple BellSouth access tandems are necessary to deliver the call to the third Party network.

- 2.12 The Parties agree that compensation for the BellSouth transport and/or termination of GNAPS's local and intraLATA toll traffic will be billed on a statewide basis at the applicable rates specified in Exhibit A to this Attachment for local traffic and at the BellSouth intrastate switched access tariff rates for intraLATA toll traffic.
- 2.13 To the extent GNAPS does not purchase MTA in a calling area that has multiple access tandems serving the calling area as defined by BellSouth, GNAPS must establish Points of Interconnection to every access tandem in the calling area in order to serve the entire calling area. To the extent GNAPS does not purchase MTA and provides intraLATA toll service to its customers, it may be necessary for it to establish a Point of Interconnection to additional BellSouth access tandems that serve end offices outside the local calling area. To the extent GNAPS routes its traffic in such a way that utilizes BellSouth's MTA service without properly ordering MTA service, GNAPS agrees to pay BellSouth the associated transport and termination charges.
- 2.14 BellSouth End Office Interconnection
- 2.14.1 GNAPS may establish interconnection at BellSouth end offices for the delivery of GNAPS originated local and intraLATA toll traffic destined for BellSouth end-users served by that end-office.
- 2.14.2 When end office trunking is ordered by BellSouth to deliver BellSouth originated traffic to GNAPS, BellSouth will provide overflow routing through BellSouth tandems consistent with how BellSouth overflows its traffic. The overflow will be based on the homing arrangements GNAPS displays in the LERG. Likewise, if GNAPS interconnects to a BellSouth end office for delivery of GNAPS originated traffic, GNAPS will overflow the traffic through the BellSouth tandems based on the BellSouth homing arrangements shown in the LERG.
- 2.14.3 The Parties shall utilize direct end office trunking under the following conditions:
- 2.14.3.1 Tandem Exhaust If a tandem through which the Parties are interconnected is unable to, or is forecasted to be unable to support additional traffic loads for any period of time, the Parties will mutually agree on an end office trunking plan that will alleviate the tandem capacity shortage and ensure completion of traffic between GNAPS and BellSouth's subscribers.
- 2.14.3.2 Traffic Volume –To the extent either Party has the capability to measure the amount of traffic between a GNAPS switching center and a BellSouth end office, either Party shall install and retain direct end office trunking sufficient to handle actual or reasonably forecasted traffic volumes, whichever is greater, between a GNAPS switching center and a BellSouth end office where the traffic exceeds or is forecasted to exceed a single DS1 of local traffic per month. Either Party will install additional capacity between such points when overflow traffic between GNAPS's switching center and BellSouth's end office exceeds or is forecasted to

exceed a single DS1 of local traffic per month. In the case of one way trunking, additional trunking shall only be required by the Party whose trunking has achieved the preceding usage threshold.

- 2.14.4 Mutual Agreement The Parties may install direct end office trunking upon mutual agreement in the absence of conditions (1) or (2) above and agreement will not unreasonably be withheld.
- 2.15 Local Tandem Interconnection
- 2.15.1 This interconnection arrangement allows GNAPS to establish a Point of Interconnection at BellSouth local tandems for: (1) the delivery of GNAPSoriginated local traffic transported and terminated by BellSouth to BellSouth end offices within the local calling area as defined in BellSouth's General Subscriber Services Tariff (GSST), section A3 served by those BellSouth local tandems, and (2) for local transit traffic transported by BellSouth for third party network providers who have also established Points of Interconnection at those BellSouth local tandems.
- 2.15.2 When a specified local calling area is served by more than one BellSouth local tandem, GNAPS must designate a "home" local tandem for each of its assigned NPA/NXXs and establish trunk connections to such local tandems. Additionally, GNAPS may choose to establish a Point of Interconnection at the BellSouth local tandems where it has no codes homing but is not required to do so. GNAPS may deliver local traffic to a "home" BellSouth local tandem that is destined for other BellSouth or third party network provider end offices subtending other BellSouth local tandems in the same local calling area where GNAPS does not choose to establish a Point of Interconnection. It is GNAPS's responsibility to enter its own NPA/NXX local tandem homing arrangements into the Local Exchange Routing Guide (LERG) either directly or via a vendor in order for other third party network providers to determine appropriate traffic routing to GNAPS's codes. Likewise, GNAPS shall obtain its routing information from the LERG.
- 2.15.3 Notwithstanding establishing Points of Interconnection to BellSouth's local tandems, GNAPS must also establish Points of Interconnection to BellSouth access tandems within the LATA on which GNAPS has NPA/NXXs homed for the delivery of Interexchange Carrier Switched Access (SWA) and toll traffic, and traffic to Type 2A CMRS connections located at the access tandems. BellSouth shall not switch SWA traffic through more than one BellSouth access tandem. SWA, Type 2A CMRS or toll traffic routed to the local tandem in error will not be backhauled to the BellSouth access tandem for completion. (Type 2A CMRS interconnection is defined in BellSouth's A35 General Subscriber Services Tariff.)
- 2.15.4 BellSouth's provisioning of local tandem interconnection assumes that GNAPS has executed the necessary local interconnection agreements with the other third party network providers subtending those local tandems as required by the Act.

3. Network Design And Management For Interconnection

- 3.1 <u>Network Management and Changes</u>. Both Parties will work cooperatively with each other to install and maintain the most effective and reliable interconnected telecommunications networks, including but not limited to, the exchange of tollfree maintenance contact numbers and escalation procedures. Both Parties agree to provide public notice of changes in the information necessary for the transmission and routing of services using its local exchange facilities or networks, as well as of any other changes that would affect the interoperability of those facilities and networks.
- 3.2 Interconnection Technical Standards. The interconnection of all networks will be based upon accepted industry/national guidelines for transmission standards and traffic blocking criteria. Interconnecting facilities shall conform, at a minimum, to the telecommunications industry standard of DS-1 pursuant to Bellcore Standard No. TR-NWT-00499. Signal transfer point, Signaling System 7 ("SS7") connectivity is required at each interconnection point. BellSouth will provide outof-band signaling using Common Channel Signaling Access Capability where technically and economically feasible, in accordance with the technical specifications set forth in the BellSouth Guidelines to Technical Publication, TR-TSV-000905. Facilities of each Party shall provide the necessary on-hook, offhook answer and disconnect supervision and shall hand off calling number ID (Calling Party Number) when technically feasible.
- 3.3 Quality of Interconnection. The local interconnection for the transmission and routing of telephone exchange service and exchange access that each Party provides to each other will be at least equal in quality to what it provides to itself and any subsidiary or affiliate, where technically feasible, or to any other Party to which each Party provides local interconnection.
- 3.4 <u>Network Management Controls</u>. Both Parties will work cooperatively with each other to apply sound network management principles by invoking appropriate network management controls (e.g., call gapping) to alleviate or prevent network congestion.
- 3.5 <u>Common Channel Signaling</u>. Both Parties will provide LEC-to-LEC Common Channel Signaling ("CCS") to each other, where available, in conjunction with all traffic in order to enable full interoperability of CLASS features and functions except for call return. All CCS signaling parameters will be provided, including automatic number identification ("ANI"), originating line information ("OLI") calling company category, charge number, etc. All privacy indicators will be honored, and each Party will cooperate with each other on the exchange of Transactional Capabilities Application Part ("TCAP") messages to facilitate full interoperability of CCS-based features between the respective networks. Neither Party shall alter the CCS parameters, or be a party to altering such parameters, or

knowingly pass CCS parameters that have been altered in order to circumvent appropriate interconnection charges.

- 3.6 <u>Signaling Call Information</u>. BellSouth and GNAPS will send and receive 10 digits for local traffic. Additionally, BellSouth and GNAPS will exchange the proper call information, i.e. originated call company number and destination call company number, CIC, and OZZ, including all proper translations for routing between networks and any information necessary for billing.
- 3.7 <u>Forecasting Requirements</u>. The Parties shall exchange technical descriptions and forecasts of their interconnection and traffic requirements in sufficient detail necessary to establish the interconnections required to assure traffic completion to and from all customers in their respective designated service areas. In order for the Parties to provide as accurate reciprocal trunking forecasts as possible to each other, each Party must timely inform the other Party of any known or anticipated events that may affect reciprocal trunking requirements. If either Party is unable to provide such information, The Parties shall provide reciprocal trunking forecasts based only on existing trunk group growth and annual estimated percentage of subscriber line growth.
- 3.7.1 Both Parties shall meet every six months or at otherwise mutually agreeable intervals for the purpose of exchanging non-binding forecasts of its traffic and volume requirements for the interconnection and network elements provided under this Agreement, in the form and in such detail as agreed by the Parties. The Parties agree that each forecast provided under this Section shall be deemed "Confidential Information" in the General Terms and Conditions – Part A of this Agreement.
- The trunk forecast should include trunk requirements for all of the interconnecting 3.7.2 trunk groups for the current year plus the next two future years. The forecast meeting between the two companies may be a face-to-face meeting, video conference or audio conference. It may be held regionally or geographically. Ideally, these forecast meetings should be held at least semi-annually, or more often if the forecast is no longer usable. Updates to a forecast or portions thereof should be made whenever the Party providing the forecast deems that the latest trunk requirements exceed the original quantities by 24 trunks or 10%, whichever is greater. Either Party should notify the other Party if they have measurements indicating that a trunk group is exceeding its designed call carrying capacity and is impacting other trunk groups in the network. Also, either Party should notify the other Party if they know of situations in which the traffic load is expected to increase significantly and thus affect the interconnecting trunk requirements as well as the trunk requirements within the other Party's network. The Parties agree that the forecast information provided under this Section shall be deemed "Confidential Information" as set forth in the General Terms and Conditions of this Agreement.

3.7.3 For a non-binding trunk forecast, agreement between the two Parties on the trunk quantities and the timeframe of those trunks does not imply any liability for failure to perform if the trunks are not available for use at the required time.

4. Local Dialing Parity

4.1 BellSouth and GNAPS shall provide local and toll dialing parity to each other with no unreasonable dialing delays. Dialing parity shall be provided for all originating telecommunications services that require dialing to route a call. BellSouth and GNAPS shall permit similarly situated telephone exchange service end users to dial the same number of digits to make a local telephone call notwithstanding the identity of the end user's or the called party's telecommunications service provider.

5. Interconnection Compensation

- 5.1 Compensation for Call Transportation and Termination for Local Traffic
- 5.1.1 In accordance with the Florida Public Service Commission's Order No. PSC-00-1680-FOF-TP, Local Traffic is defined as any telephone call that originates in one exchange and terminates in either the same exchange, or other local calling area associated with the originating exchange as defined and specified in Section A3 of BellSouth's General Subscriber Service Tariff.
- ISP-bound traffic is defined as calls to an Internet Service Provider ("ISP") that 5.1.2 are dialed using a local dialing pattern (7 or 10 digits). Pursuant to the Commission's Order No. PSC-00-1680-FOF-TP and to the FCC's Intercarrier Compensation for ISP -Bound Traffic, Order on Remand and Report and Order, CC Dkt. Nos. 96-98 and 99-68, FCC 01-31 (rel. April 27, 2001) ("ISP Remand Order"), BellSouth hereby elects upon the effective date of the ISP Remand Order, to take advantage of the price and rate caps contained in that Order. Consequently, and pursuant to the Order, the Parties shall compensate each other for the costs of transporting and terminating Local Traffic and ISP-bound traffic on each other's network at the rate of \$.00128 per minute of use until six months following the date upon which the ISP Remand Order takes effect, which, as of the effective date of this Agreement, the Parties estimate to be December 14, 2001. After that six-month period, the rates will be as required by the terms of the ISP Remand Order. If the ISP Remand Order for any reason ceases to be effective during the term of this Agreement, then the rates established in the Commission's Order No. PSC-00-1680-FOF-TP shall apply. As a result of BellSouth's election as noted above, the rate of \$.00128 is the only rate applicable to call transport and termination of Local Traffic and ISP-bound Traffic, provided, however, that the elemental rates set forth in Exhibit A of this Attachment shall apply for Transit Traffic as described in Sections 5.7 and 5.7.1 below. The terms and conditions contained in ISP Remand Order will apply in determining traffic eligible for such compensation. Upon the effective date of such order, either Party

may request that this Agreement be amended to implement the terms of such order.

- 5.1.3 For the purposes of this Attachment, **Common (Shared) Transport** is defined as the transport of the originating Party's traffic by the terminating Party over the terminating Party's common (shared) facilities between the terminating Party's tandem switch and end office switch and/or between the terminating Party's tandem switches.
- 5.1.4 For the purposes of this Attachment, **Tandem Switching** is defined as the function that establishes a communications path between two switching offices through a third switching office (the Tandem switch).
- 5.1.5 For the purposes of this Attachment, **End Office Switching** is defined as the function that establishes a communications path between the trunk side and line side of the End Office switch.
- 5.1.6 If GNAPS utilizes a switch outside the LATA and BellSouth chooses to purchase dedicated or common (shared) transport from GNAPS for transport and termination of BellSouth originated traffic, BellSouth will pay GNAPS no more than the airline miles between the V & H coordinates of the Point of Interface within the LATA where GNAPS receives the BellSouth-originated traffic and the V & H coordinates of the BellSouth exchange Rate Center Area that the GNAPS terminating NPA/NXX is associated in the same LATA. For these situations, BellSouth will compensate GNAPS at either dedicated or common (shared) transport rates specified in Exhibit A and based upon the functions provided by GNAPS as defined in this Attachment.
- 5.1.7 Neither Party shall represent access services traffic (e.g. Internet Protocol (IP) Telephony, FGA, FGB, etc.) as Local Traffic for purposes of payment of reciprocal compensation.
- 5.1.8 The Parties agree that the jurisdiction of a call is determined by its originating and terminating (end-to-end) points. For the purpose of delivery of BellSouth originating traffic to GNAPS, BellSouth will pay to GNAPS reciprocal compensation for Local Traffic terminating to GNAPS end users physically located in the BellSouth rate center to which the GNAPS end user's NPA/NXX is assigned. If GNAPS assigns NPA/NXXs to specific BellSouth rate centers and assigns numbers from those NPA/NXXs to GNAPS end users physically located outside of the rate center to which the NPA/NXX is assigned, BellSouth traffic originating from within the BellSouth rate center where the NPA/NXX is assigned and terminating to a GNAPS customer physically located outside of such rate center, and at a location toll to the BellSouth originating rate center, shall not be deemed Local Traffic, and no compensation from BellSouth to GNAPS shall be due therefor. Further, GNAPS agrees to identify such traffic to BellSouth and to compensate BellSouth for originating and transporting such traffic to GNAPS at

BellSouth's tariffed intrastate switched access rates. In addition, GNAPS should not use NPA/NXXs to collect BellSouth originated local or intraLATA toll traffic and for delivery to a point outside the LATA from where the originating NPA/NXX rate center resides.

- 5.1.9 If GNAPS does not identify such traffic to BellSouth, to the best of BellSouth's ability BellSouth will determine which whole GNAPS NPA/NXXs on which to charge the applicable rates for originating intrastate network access service as reflected in BellSouth's Intrastate Access Service Tariff. BellSouth shall make appropriate billing adjustments if GNAPS can provide sufficient information for BellSouth to determine whether said traffic is local or toll.
- 5.2 <u>Percent Local Use.</u> Each Party will report to the other a Percentage Local Usage ("PLU"). The application of the PLU will determine the amount of local minutes to be billed to the other Party. For purposes of developing the PLU, each Party shall consider every local call and every long distance call, excluding intermediary traffic. By the first of January, April, July and October of each year, each Party shall provide a positive report updating the PLU. Requirements associated with PLU calculation and reporting shall be as set forth in BellSouth's Percent Local Use Reporting Guidebook, as it is amended from time to time. Notwithstanding the foregoing, where the terminating Party has message recording technology that identifies the jurisdiction of traffic terminated as defined in this Agreement, such information, in lieu of the PLU factor, shall at the terminating Party's option be utilized to determine the appropriate local usage compensation to be paid.
- 5.3 <u>Percentage Interstate Usage.</u> In the case where GNAPS desires to terminate its local traffic over or co-mingled on its switched access Feature Group D trunks, GNAPS will be required to provide a projected Percentage Interstate Usage ("PIU") to BellSouth. All jurisdictional report requirements, rules and regulations for Interexchange Carriers specified in BellSouth's Intrastate Access Services Tariff will apply to GNAPS. After interstate and intrastate traffic percentages have been determined by use of PIU procedures, the PLU factor will be used for application and billing of local interconnection. Notwithstanding the foregoing, where the terminating Party has message recording technology that identifies the jurisdiction of traffic terminated as defined in this Agreement, such information, in lieu of the PIU and PLU factor, shall at the terminating Party's option be utilized to determine the appropriate local usage compensation to be paid.
- 5.4 <u>Audits</u>. On thirty (30) days written notice, each Party must provide the other the ability and opportunity to conduct an annual audit to ensure the proper billing of traffic. BellSouth and GNAPS shall retain records of call detail for a minimum of nine months from which a PLU and/or PIU can be ascertained. The audit shall be accomplished during normal business hours at an office designated by the Party being audited. Audit requests shall not be submitted more frequently than one (1) time per calendar year. Audits shall be performed by a mutually acceptable independent auditory paid for by the Party requesting the audit. The PLU and/or

PIU shall be adjusted based upon the audit results and shall apply to the usage for the quarter the audit was completed, to the usage for the quarter prior to the completion of the audit, and to the usage for the two quarters following the completion of the audit. If, as a result of an audit, either Party is found to have overstated the PLU and/or PIU by twenty percentage points (20%) or more, that Party shall reimburse the auditing Party for the cost of the audit.

- 5.5 <u>Compensation for IntraLATA Toll Traffic</u>
- 5.5.1 <u>IntraLATA Toll Traffic</u>. IntraLATA Toll Traffic is defined as any telephone call that is not local or switched access per this Agreement.
- 5.5.2 <u>Compensation for intraLATA toll traffic</u>. For terminating its intraLATA toll traffic on the other company's network, the originating Party will pay the terminating Party BellSouth's current intrastate or interstate, whichever is appropriate, terminating switched access tariff rates as set forth in BellSouth's Intrastate or Interstate Access Services Tariff. The appropriate charges will be determined by the routing of the call. If GNAPS is the BellSouth end user's presubscribed interexchange carrier or if the BellSouth end user uses GNAPS as an interexchange carrier on a 101XXXX basis, BellSouth will charge GNAPS the appropriate BellSouth tariff charges for originating switched access services.
- 5.5.3 <u>Compensation for 8XX Traffic</u>. Each Party shall compensate the other pursuant to the appropriate switched access charges, including the database query charge as set forth in the BellSouth intrastate or interstate switched access tariffs.
- 5.5.4 <u>Records for 8XX Billing</u>. Each Party will provide to the other the appropriate records necessary for billing intraLATA 8XX customers. The records provided will be in a standard EMI format for a fee of \$0.013 per record.
- 5.5.5 <u>8XX Access Screening</u>. BellSouth's provision of 8XX TFD to GNAPS requires interconnection from GNAPS to BellSouth 8XX SCP. Such interconnections shall be established pursuant to BellSouth's Common Channel Signaling Interconnection Guidelines and Bellcore's CCS Network Interface Specification document, TR-TSV-000905. GNAPS shall establish CCS7 interconnection at the BellSouth Local Signal Transfer Points serving the BellSouth 8XX SCPs that GNAPS desires to query. The terms and conditions for 8XX TFD are set out in BellSouth's Intrastate Access Services Tariff as amended.
- 5.6 <u>Mutual Provision of Switched Access Service</u>
- 5.6.1 <u>Switched Access Traffic</u>. Switched Access Traffic is as defined in the BellSouth Access Tariff. Additionally, IP Telephony traffic will be considered switched access traffic.
- 5.6.2 When GNAPS's end office switch, subtending the BellSouth Access Tandem switch for receipt or delivery of switched access traffic, provides an access service

connection to or from an interexchange carrier ("IXC") by either a direct trunk group to the IXC utilizing BellSouth facilities, or via BellSouth's tandem switch, each Party will provide its own access services to the IXC on a multi-bill, multitariff meet-point basis. Each Party will bill its own access services rates to the IXC with the exception of the interconnection charge. The interconnection charge will be billed by the Party providing the end office function. Each party will use the Multiple Exchange Carrier Access Billing (MECAB) system to establish meet point billing for all applicable traffic. Thirty (30)-day billing periods will be employed for these arrangements. The recording Party agrees to provide to the initial billing Party, at no charge, the switched access detailed usage data within no more than sixty (60) days after the recording date. The initial billing Party will provide the switched access summary usage data to all subsequent billing Parties within 10 days of rendering the initial bill to the IXC. Each Party will notify the other when it is not feasible to meet these requirements so that the customers may be notified for any necessary revenue accrual associated with the significantly delayed recording or billing. As business requirements change data reporting requirements may be modified as necessary.

- 5.6.3 Where either Party has been notified that the other Party has a Billing Guarantee Practice, each Party so notified (the Initial Billing Party or the recording Party) will be held liable for any access revenues which it has caused to be determined unbillable under the guidelines of such Billing Guarantee Practice of the other Party. Each Party will provide complete documentation to the other to substantiate any claim of unbillable access revenues. A negotiated settlement will be agreed upon between the Parties.
- 5.6.4 Each Party will retain for a minimum period of sixty (60) days, access message detail sufficient to recreate any data which is lost or damaged by their company or any third party involved in processing or transporting data.
- 5.6.5 Each Party agrees to recreate the lost or damaged data within forty-eight (48) hours of notification by the other or by an authorized third party handling the data.
- 5.6.6 Each Party also agrees to process the recreated data within forty-eight (48) hours of receipt at its data processing center.
- 5.6.7 All claims should be filed with the other Party within 120 days of the receipt of the date of the unbillable usage.
- 5.6.8 The Initial Billing Party shall keep records of its billing activities relating to jointlyprovided Intrastate and Interstate access services in sufficient detail to permit the Subsequent Billing Party to, by formal or informal review or audit, to verify the accuracy and reasonableness of the jointly-provided access billing data provided by the Initial billing Party. Each Party agrees to cooperate in such formal or informal reviews or audits and further agrees to jointly review the findings of such reviews or audits in order to resolve any differences concerning the findings thereof.

- 5.6.9 GNAPS agrees not to deliver switched access traffic to BellSouth for termination except over GNAPS ordered switched access trunks and facilities.
- Transit Traffic Service. BellSouth shall provide tandem switching and transport 5.7 services for GNAPS's transit traffic. Transit traffic is traffic originating on GNAPS's network that is switched and/or transported by BellSouth and delivered to a third party's network, or traffic originating on a third Party's network that is switched and/or transported by BellSouth and delivered to GNAPS's network . Rates for local transit traffic shall be the applicable call transport and termination charges as set forth in Exhibit A to this Attachment. Rates for intraLATA toll and Switched Access transit traffic shall be the applicable call transport and termination charges as set forth in BellSouth Interstate or Intrastate Switched Access tariffs. Switched Access transit traffic presumes that GNAPS's end office is subtending the BellSouth Access Tandem for switched access traffic to and from GNAPS's end users utilizing BellSouth facilities, either by direct trunks with the IXC, or via the BellSouth Access Tandem. Billing associated with all transit traffic shall be pursuant to Multiple Exchange Carrier Access Billing (MECAB) procedures. Wireless Type 1 traffic shall not be treated as transit traffic from a routing or billing perspective. Wireless Type 2A traffic shall not be treated as transit traffic from a routing or billing perspective until BellSouth and the Wireless carrier have the capability to properly meet-point-bill in accordance with MECAB guidelines.
- 5.7.1 The delivery of traffic which transits the BellSouth network and is transported to another carrier's network is excluded from any BellSouth billing guarantees and will be delivered at the rates stipulated in this Agreement to a terminating carrier. BellSouth agrees to deliver this traffic to the terminating carrier; provided, however, that GNAPS is solely responsible for negotiating and executing any appropriate contractual agreements with the terminating carrier for the receipt of this traffic through the BellSouth network. BellSouth will not be liable for any compensation to the terminating carrier or to GNAPS. GNAPS agrees to compensate BellSouth for any charges or costs for the delivery of transit traffic to a connecting carrier on behalf of GNAPS. Additionally, the Parties agree that any billing to a third party or other telecommunications carrier under this section shall be pursuant to MECAB procedures.

6. Frame Relay Service

6.1 In addition to the Local Interconnection services set forth above, BellSouth will offer a network to network Interconnection arrangement between BellSouth's and GNAPS's frame relay switches as set forth below. The following provisions will apply only to Frame Relay Service and Exchange Access Frame Relay Service in those states in which GNAPS is certified and providing Frame Relay Service as a Local Exchange Carrier and where traffic is being exchanged between GNAPS and BellSouth Frame Relay Switches in the same LATA.

- 6.2 The Parties agree to establish two-way Frame Relay facilities between their respective Frame Relay Switches to the mutually agreed upon Frame Relay Service point(s) of interconnection ("POI(s)") within the LATA. All POIs shall be within the same Frame Relay Network Serving Areas as defined in Section A40 of BellSouth's General Subscriber Service Tariff except as set forth in this Attachment.
- 6.3 Upon the request of either Party, such interconnection will be established where BellSouth and GNAPS have Frame Relay Switches in the same LATA. Where there are multiple Frame Relay switches in one central office, an interconnection with any one of the switches will be considered an interconnection with all of the switches at that central office for purposes of routing packet traffic.
- 6.4 The Parties agree to provision local and IntraLATA Frame Relay Service and Exchange Access Frame Relay Service (both intrastate and interstate) over Frame Relay interconnection facilities between the respective Frame Relay switches and the POIs.
- 6.5 The Parties agree to assess each other reciprocal charges for the facilities that each provides to the other according to the Percent Local Circuit Use Factor (PLCU), determined as follows:
- 6.5.1 If the data packets originate and terminate in locations in the same LATA, and consistent with the local definitions of the Agreement, the traffic is considered local. Frame Relay framed packet data is transported within Virtual Circuits (VC). For the purposes of this Agreement, if all the data packets transported within a VC remain within the LATA, then consistent with the local definitions in this Agreement, the traffic on that VC is local ("Local VC").
- 6.5.2 If the originating and terminating locations of the two way packet data traffic are not in the same LATA, the traffic on that VC is interLATA ("InterLATA VC").
- 6.5.3 The PLCU is determined by dividing the total number of Local VCs, by the total number of VCs on each Frame Relay facility. To facilitate implementation, GNAPS may determine its PLCU in aggregate, by dividing the total number of Local VCs in a given LATA by the total number VCs in that LATA. The Parties agree to renegotiate the method for determining PLCU, at BellSouth's request, and within 90 days, if BellSouth notifies GNAPS that it has found that this method does not adequately represent the PLCU.
- 6.5.4 If there are no VCs on a facility when it is billed, the PLCU will be zero.
- 6.5.5 BellSouth will provide the circuit between the Parties' respective Frame Relay Switches. The Parties will be compensated as follows: BellSouth will invoice, and GNAPS will pay, the total non-recurring and recurring charges for the circuit based upon the rates set forth in BellSouth's Interstate Access Tariff, FCC No. 1.

GNAPS will then invoice, and BellSouth will pay, an amount calculated by multiplying the BellSouth billed charges for the circuit by one-half of GNAPS's PLCU.

- 6.6 The Parties agree to compensate each other for Frame Relay network-to-network interface (NNI) ports based upon the NNI rates set forth in BellSouth's Interstate Access Tariff, FCC No. 1. Compensation for each pair of NNI ports will be calculated as follows: BellSouth will invoice, and GNAPS will pay, the total nonrecurring and recurring charges for the NNI port. GNAPS will then invoice, and BellSouth will pay, an amount calculated by multiplying the BellSouth billed nonrecurring and recurring charges for the NNI port by GNAPS's PLCU.
- 6.7 Each Party agrees that there will be no charges to the other Party for its own subscriber's Permanent Virtual Circuit (PVC) rate elements for the local PVC segment from its Frame Relay switch to its own subscriber's premises. PVC rate elements include the Data Link Connection Identifier (DLCI) and Committed Information Rate (CIR).
- 6.8 For the PVC segment between the GNAPS and BellSouth Frame Relay switches, compensation for the PVC charges is based upon the rates in BellSouth's Interstate Access Tariff, FCC No. 1.
- 6.9 Compensation for PVC rate elements will be calculated as follows:
- 6.9.1 If GNAPS orders a VC connection between a BellSouth subscriber's PVC segment and a PVC segment from the BellSouth Frame Relay switch to the GNAPS Frame Relay switch, BellSouth will invoice, and GNAPS will pay, the total non-recurring and recurring PVC charges for the PVC segment between the BellSouth and GNAPS Frame Relay switches. If the VC is a Local VC, GNAPS will then invoice and BellSouth will pay, the total nonrecurring and recurring PVC charges billed for that segment. If the VC is not local, no compensation will be paid to GNAPS for the PVC segment.
- 6.9.2 If BellSouth orders a Local VC connection between a GNAPS subscriber's PVC segment and a PVC segment from the GNAPS Frame Relay switch to the BellSouth Frame Relay switch, BellSouth will invoice, and GNAPS will pay, the total non-recurring and recurring PVC and CIR charges for the PVC segment between the BellSouth and GNAPS Frame Relay switches. If the VC is a Local VC, GNAPS will then invoice and BellSouth will pay the total non-recurring and recurring PVC and CIR charges billed for that segment. If the VC is not local, no compensation will be paid to GNAPS for the PVC segment.
- 6.9.3 The Parties agree to compensate each other for requests to change a PVC segment or PVC service order record, according to the Feature Change charge as set forth in the BellSouth access tariff BellSouth Tariff FCC No, 1.

- 6.9.4 If GNAPS requests a change, BellSouth will invoice and GNAPS will pay a Feature Change charge for each affected PVC segment.
- 6.9.5 If BellSouth requests a change to a Local VC, GNAPS will invoice and BellSouth will pay a Feature Change charge for each affected PVC segment.
- 6.9.6 The Parties agree to limit the sum of the CIR for the VCs on a DS1 NNI port to not more than three times the port speed, or not more than six times the port speed on a DS3 NNI port.
- 6.9.7 Except as expressly provided herein, this Agreement does not address or alter in any way either Party's provision of Exchange Access Frame Relay Service or interLATA Frame Relay Service. All charges by each Party to the other for carriage of Exchange Access Frame Relay Service or interLATA Frame Relay Service are included in the BellSouth access tariff BellSouth Tariff FCC No, 1.
- 6.10 GNAPS will identify and report quarterly to BellSouth the PLCU of the Frame Relay facilities it uses, per section 8.5.3 above.
- 6.11 Either Party may request a review or audit of the various service components, consistent with the provisions of section E2 of the BellSouth State Access Services tariffs or Section 2 of the BellSouth FCC No.1 Tariff.
- 6.12 If during the term of this Agreement, BellSouth obtains authority to provide interLATA Frame Relay in any State, the Parties agree to renegotiate this arrangement for the exchange of Frame Relay Service Traffic within one hundred eighty (180) days of the date BellSouth receives interLATA authority. In the event the Parties fail to renegotiate this Section 8 within the one hundred eighty day period, they will submit this matter to the appropriate State commission(s) for resolution.
- 7. Operational Support Systems (OSS) Rates
- 7.1 BellSouth has developed and made available the following mechanized systems by which GNAPS may submit LSRs electronically.
- 7.1.1 LENS Local Exchange Navigation System
- 7.1.2 EDI Electronic Data Interface
- 7.1.3 TAG Telecommunications Access Gateway
- 7.2 LSRs submitted by means of one of these interactive interfaces will incur an OSS electronic ordering charge as specified in the table below. An individual LSR will be identified for billing purposes by its Purchase Order Number (PON). LSRs submitted by means other than one of these interactive interfaces (mail, fax, courier, etc.) will incur a manual order charge as specified in the table below:

| OPERATIONAL SUPPORT SYSTEMS | AL, GA, LA, MS, SC | FL, KY, NC, TN |
|---|--------------------------------|----------------|
| OSS LSR charge, per LSR received from the CLEC by one of the OSS interactive | \$3.50 | \$3.50 |
| interfaces | SOMEC | SOMEC |
| Incremental charge per LSR received from the CLEC by means other than one of the | See applicable rate element | \$19.99 |
| OSS interactive interfaces | | SOMAN |

Note: In addition to the OSS charges, applicable discounted service order and related discounted charges apply per the tariff.

- 7.3 Denial/Restoral OSS Charge
- 7.3.1 In the event GNAPS provides a list of customers to be denied and restored, rather than an LSR, each location on the list will require a separate PON and, therefore will be billed as one LSR per location.
- 7.4 Cancellation OSS Charge
- 7.4.1 GNAPS will incur an OSS charge for an accepted LSR that is later canceled by GNAPS.
- 7.4.2 Note: Supplements or clarifications to a previously billed LSR will not incur another OSS charge.
- 7.5 Network Elements and Other Services Manual Additive
- 7.5.1 The Commissions in Alabama, Georgia, Louisiana, Mississippi and South Carolina have ordered incremental manual non-recurring charges (NRC) for Network Elements and Other Services ordered by means other than one of the interactive interfaces. These ordered Network Elements and Other Services manual additive NRCs will apply in these states, rather than the charge per LSR.
- 7.6 Threshold Billing Plan
- 7.6.1 The Parties agree that GNAPS will incur the mechanized rate for all LSRs, both mechanized and manual, if the percentage of mechanized LSRs to total LSRs **meets or** exceeds the threshold percentages shown below:

| Year | Ratio: Mechanized/Total LSRs |
|----------|------------------------------|
| 2000 | 80% |
| 2001 | 90% |

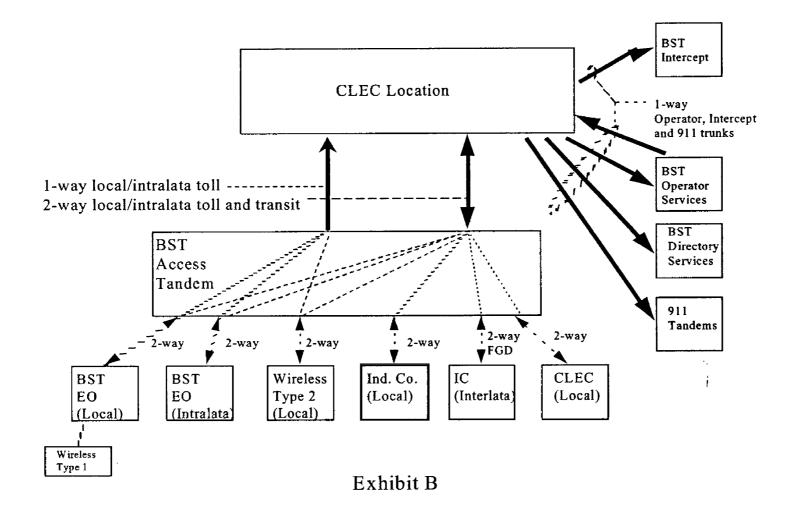
The threshold plan will be discontinued in 2002.

7.6.2 BellSouth will track the total LSR volume for each CLEC for each quarter. At the end of that time period, a Percent Electronic LSR calculation will be made for that quarter based on the LSR data tracked in the LCSC. If this percentage exceeds the threshold volume, all of that CLECs' future manual LSRs will be billed at the mechanized LSR rate. To allow time for obtaining and analyzing the data and updating the billing system, this billing change will take place on the first day of the second month following the end of the quarter (e.g. May 1 for 1Q, Aug 1 for 2Q, etc.). There will be no adjustments to the amount billed for previously billed LSRs.

Version 1Q00: 3/6/00

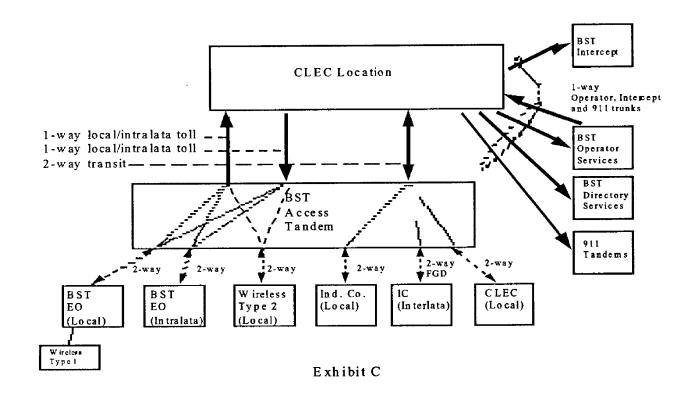
__. .

Basic Architecture

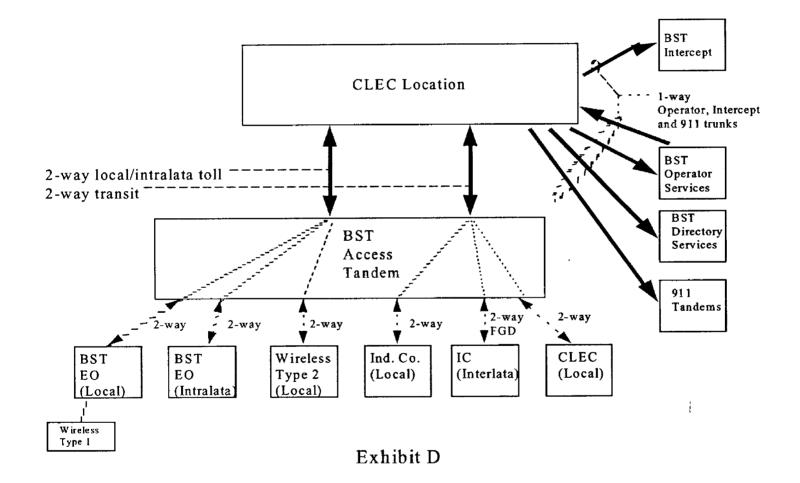


i

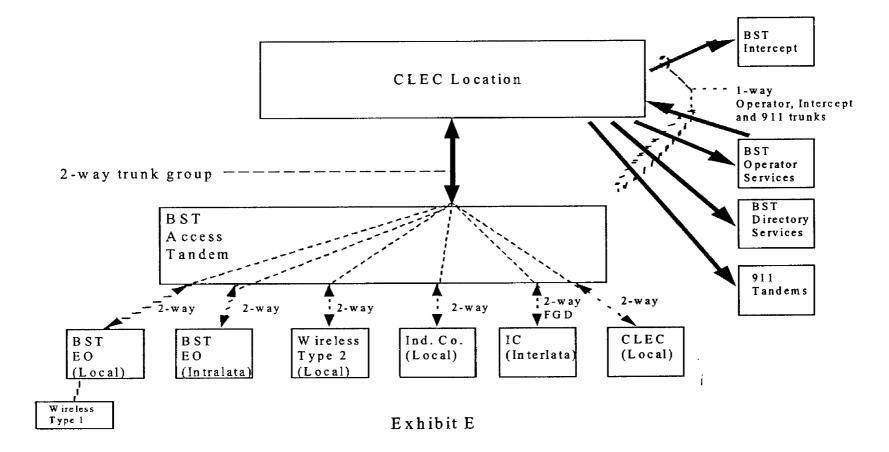
One-Way Trunking Architecture



Two-Way Trunking Architecture



SuperGroup Architecture



Altachment 3 Exhibit A Rates - Page 1

•

BELLSOUTH/GNAPS RATES

| DESCRIPTION | USOC | FL |
|--|---|---|
| CAL INTERCONNECTION (CALL TRANSPORT AND TERMINATION) | 0300 | - FG |
| End Office Switching, per mou | N/A | NA |
| Direct Local Interconnection, per mou (same as End Office Switching in FL & LA) | | \$0.002 |
| End Office Switching rate for ISP-bound traffic | | \$0.00128 |
| Tandem Switching, per mou | N/A | \$0.00029 |
| Tandem Switching (assumes 5 miles of transport per mou) | N/A | NA |
| Tandem Local Interconnection, per mou (includes end office switching element) | | \$0.00325 |
| Muttiple Tandem Switching, per mou (applies to initial tandem only), effective 10/99 | | \$0.00125 |
| Local Intermediary, per mou (applies to transit traffic only) | | \$0.00125 |
| Tandem Intermediary Charge, per mou* | N/A | NA |
| *(This charge is applicable only to transit traffic and is applied in addition to | | |
| applicable switching and/or interconnection charges.) | | |
| IRUNK PORT CHARGE | | |
| associated with interconnecting trunk groups between BellSouth and CLEC-1 | | |
| shall be as set forth in Section E.6 of the appropriate BellSouth intrastate | | |
| access tariff. At such time as BellSouth develops a cost based rate for such | | |
| interconnecting trunk groups, the Parties shall amend this agreement to | | BST State |
| include such cost based rates and shall true up such charges in accordance | | Access Tan |
| with this Attachment. | | Rates |
| NTEROFFICE TRANSPORT | | |
| Common (Shared) Transport | | |
| Common (Shared) Transport per mile per mou | N/A | \$0.000012 |
| Common (Shared) Transport Facilities Termination per mou | N/A | \$0.0005 |
| nteroffice Channel Transport - Dedicated - VG | | |
| Interoffice Transport - Dedicated - 2-Wire VG - per mile | 1L;5XF | NA |
| Interoffice Transport - Dedicated - 2-Wire VG - facilities termination per month | 1L;5XF | NA |
| NRC - 1st | 1L;5XF | NA |
| NRC - Add'l | 1L:5XF | NA |
| NRC - Incremental Charge - Manual Service Order - 1st | SOMAC | NA |
| NRC - Incremental Charge - Manual Service Order - Add'I | SOMAC | NA |
| nteroffice Channel Transport - Dedicated - VG - Kentucky & Mississippi | | |
| Interoffice Transport - Dedicated - 2-Wire VG - per mile | 1L5NF | NA |
| Interoffice Transport - Dedicated - 2-Wire VG - facilities termination per month | 1L5NF | NA |
| NRC - Facility Termination -1st | 1L5NF | NA |
| NRC - Facility Termination - Add'l | 1L5NF SOMAC | NA |
| NRC - Incremental ChargeManual Svc Order - 1st | SOMAC | NA NA |
| NRC - Incremental ChargeManual Svc Order - Add'l | | |
| | | |
| nteroffice Channel Transport - Dedicated - DS0 - 56/64 KBPS | ALEVK | \$0.0252 |
| Interoffice Transport - Dedicated - DS0 - per mile per month | 1L5XK 1L5XK | \$0.0252 |
| Interoffice Transport - Dedicated - DS0 - facility termination per month | 1L5XK | \$137.15 |
| NRC - 1st NRC - Add'l | 1L5XK | \$64.45 |
| NRC - Incremental Charge - Manual Service Order - 1st | SOMAC | NA |
| NRC - Incremental Charge - Manual Service Order - Add' | SOMAC | NA |
| Interoffice Transport - Dedicated - DS0 - 56/64 KBPS - Kentucky & Mississippi | JOINNO | |
| | 1L5NK | NA |
| | | NA |
| DS0 - per mile | 1L5NK | NA |
| DS0 - per mile DS0 - Facility Termination | 1L5NK 1L5NK | |
| DS0 - per mile DS0 - Facility Termination NRC - Facility Termination - 1st | 1L5NK 1L5NK 1L5NK | NA |
| DS0 - per mile DS0 - Facility Termination NRC - Facility Termination - 1st NRC - Facility Termination - Add'l | 1L5NK | |
| DS0 - per mile DS0 - Facility Termination NRC - Facility Termination - 1st | 1L5NK 1L5NK | NA |
| DS0 - per mile DS0 - Facility Termination NRC - Facility Termination - 1st NRC - Facility Termination - Add'I NRC - Incremental Charge-Manual Svc Order - 1st NRC - Incremental Charge-Manual Svc Order - Add'I Interoffice Channel Transport - Dedicated - DS1 | 1L5NK 1L5NK SOMAC SOMAC | NA NA NA |
| DS0 - per mile DS0 - Facility Termination NRC - Facility Termination - 1st NRC - Facility Termination - Add'l NRC - Incremental Charge—Manual Svc Order - 1st NRC - Incremental Charge—Manual Svc Order - Add'l | 1L5NK 1L5NK SOMAC SOMAC 1L5XL | NA NA NA \$0.6013 |
| DS0 - per mile DS0 - Facility Termination NRC - Facility Termination - 1st NRC - Facility Termination - Add'I NRC - Incremental Charge-Manual Svc Order - 1st NRC - Incremental Charge-Manual Svc Order - Add'I Interoffice Channel Transport - Dedicated - DS1 | 1L5NK 1L5NK SOMAC SOMAC 1L5XL 1L5XL | NA NA NA \$0.6013 \$99.79 |
| DS0 - per mile DS0 - Facility Termination NRC - Facility Termination - 1st NRC - Facility Termination - Add'I NRC - Incremental Charge-Manual Svc Order - 1st NRC - Incremental Charge-Manual Svc Order - Add'I Interoffice Channel Transport - Dedicated - DS1 Interoffice Transport - Dedicated - DS1 - per mile per month Interoffice Transport - Dedicated - DS1 - facility termination per month NRC - 1st | 1L5NK 1L5NK SOMAC SOMAC 1L5XL 1L5XL 1L5XL | NA NA NA \$0.6013 \$99.79 \$45.91 |
| DS0 - per mile DS0 - Facility Termination NRC - Facility Termination - 1st NRC - Facility Termination - Add'I NRC - Incremental Charge-Manual Svc Order - 1st NRC - Incremental Charge-Manual Svc Order - 1st Interoffice Channel Transport - Dedicated - DS1 Interoffice Transport - Dedicated - DS1 - per mile per month Interoffice Transport - Dedicated - DS1 - facility termination per month NRC - 1st NRC - 1st | 1L5NK 1L5NK SOMAC SOMAC 1L5XL 1L5XL 1L5XL 1L5XL | NA NA NA \$0.6013 \$99.79 \$45.91 \$44.18 |
| DS0 - per mile DS0 - Facility Termination NRC - Facility Termination - 1st NRC - Facility Termination - Add'I NRC - Incremental Charge—Manual Svc Order - 1st NRC - Incremental Charge—Manual Svc Order - 1st Interoffice Channel Transport - Dedicated - DS1 Interoffice Transport - Dedicated -DS1 Interoffice Transport - Dedicated -DS1 - facility termination per month NRC - 1st NRC - Incremental Charge - Manual Service Order - 1st | 1L5NK 1L5NK SOMAC SOMAC 1L5XL 1L5XL 1L5XL 1L5XL 1L5XL SOMAC | NA NA NA \$0.6013 \$99.79 \$45.91 |
| DS0 - per mile DS0 - Facility Termination NRC - Facility Termination - 1st NRC - Facility Termination - Add'I NRC - Incremental Charge-Manual Svc Order - 1st NRC - incremental Charge-Manual Svc Order - Add'I Interoffice Channel Transport - Dedicated - DS1 Interoffice Transport - Dedicated - DS1 Interoffice Transport - Dedicated - DS1 NRC - 1st NRC - Add'I NRC - Add'I NRC - Incremental Charge - Manual Service Order - 1st NRC - Incremental Charge - Manual Service Order - 1st | 1L5NK 1L5NK SOMAC SOMAC 1L5XL 1L5XL 1L5XL 1L5XL | NA NA NA \$0.6013 \$99.79 \$45.91 \$44.18 |
| DS0 - per mile DS0 - Facility Termination NRC - Facility Termination - 1st NRC - Facility Termination - Add'I NRC - Incremental Charge-Manual Svc Order - 1st NRC - incremental Charge-Manual Svc Order - Add'I Interoffice Channel Transport - Dedicated - DS1 Interoffice Transport - Dedicated - DS1 Interoffice Transport - Dedicated - DS1 NRC - 1st NRC - Add'I NRC - Add'I NRC - Incremental Charge - Manual Service Order - 1st NRC - Incremental Charge - Manual Service Order - 1st | 1L5NK 1L5NK SOMAC SOMAC 1L5XL 1L5XL 1L5XL 1L5XL 1L5XL SOMAC SOMAC | NA NA \$0.6013 \$99.79 \$45.91 \$44.18 NA NA |
| DS0 - per mile DS0 - Facility Termination NRC - Facility Termination - 1st NRC - Facility Termination - Add'I NRC - Incremental Charge-Manual Svc Order - 1st NRC - Incremental Charge-Manual Svc Order - 4dd'I Interoffice Channel Transport - Dedicated - DS1 Interoffice Transport - Dedicated - DS1 Interoffice Transport - Dedicated - DS1 - per mile per month NRC - 1st NRC - Incremental Charge - Manual Service Order - 1st NRC - Incremental Charge - Manual Service Order - 1st NRC - Incremental Charge - Manual Service Order - 1st Interoffice Channel Transport - Dedicated - DS1 - Kentucky & Mississippi | 1L5NK 1L5NK SOMAC SOMAC 1L5XL 1L5XL 1L5XL 1L5XL 1L5XL SOMAC SOMAC 1L5NL | NA NA \$0.6013 \$99.79 \$45.91 \$44.18 NA NA NA |
| DS0 - per mile DS0 - Facility Termination NRC - Facility Termination - 1st NRC - Facility Termination - Add'I NRC - Incremental Charge-Manual Svc Order - 1st NRC - Incremental Charge-Manual Svc Order - 1st NRC - Incremental Charge-Manual Svc Order - 4dd'I Interoffice Channel Transport - Dedicated - DS1 Interoffice Transport - Dedicated - DS1 Interoffice Transport - Dedicated - DS1 - facility termination per month NRC - 1st NRC - Incremental Charge - Manual Service Order - 1st NRC - Incremental Charge - Manual Service Order - 1st NRC - Incremental Charge - Manual Service Order - 1st Interoffice Channel Transport - Dedicated - DS1 - per mile per month Interoffice Transport - Dedicated - DS1 - per mile per month Interoffice Transport - Dedicated - DS1 - per mile per month Interoffice Transport - Dedicated - DS1 - per mile per month Interoffice Transport - Dedicated - DS1 - per mile per month | 1L5NK 1L5NK SOMAC SOMAC 1L5XL 1L5XL 1L5XL 1L5XL SOMAC SOMAC 1L5NL 1L5NL | NA NA S0.6013 S99.79 \$45.91 \$44.18 NA NA NA |
| DS0 - per mile DS0 - Facility Termination NRC - Facility Termination - 1st NRC - Facility Termination - Add'I NRC - Incremental Charge-Manual Svc Order - 1st NRC - Incremental Charge-Manual Svc Order - 4dd'I Interoffice Channel Transport - Dedicated - DS1 Interoffice Transport - Dedicated - DS1 Interoffice Transport - Dedicated - DS1 NRC - Ist NRC - Incremental Charge - Manual Service Order - 1st NRC - Add'I NRC - Incremental Charge - Manual Service Order - 1st NRC - Incremental Charge - Manual Service Order - 1st NRC - Incremental Charge - Manual Service Order - 4dd'I Interoffice Channel Transport - Dedicated - DS1 - Kentucky & Mississippi Interoffice Transport - Dedicated - DS1 - per mile per month Interoffice Transport - Dedicated - DS1 - per mile per month Interoffice Transport - Dedicated - DS1 - per mile per month Interoffice Transport - Dedicated - DS1 - per mile per month Interoffice Transport - Dedicated - DS1 - facilities termination per month NRC - Facility Termination - 1st | 1L5NK 1L5NK SOMAC SOMAC 1L5XL 1L5XL 1L5XL 1L5XL SOMAC SOMAC 1L5NL 1L5NL 1L5NL | NA NA S0.6013 S99.79 \$45.91 \$44.18 NA NA NA |
| DS0 - per mile DS0 - Facility Termination NRC - Facility Termination - 1st NRC - Facility Termination - Add'I NRC - Facility Termination - Add'I NRC - Incremental Charge-Manual Svc Order - 1st NRC - Incremental Charge-Manual Svc Order - 1st Interoffice Channel Transport - Dedicated - DS1 Interoffice Transport - Dedicated - DS1 Interoffice Transport - Dedicated - DS1 - per mile per month Interoffice Transport - Dedicated - DS1 - facility termination per month NRC - 1st NRC - Incremental Charge - Manual Service Order - 1st NRC - Incremental Charge - Manual Service Order - 1st Interoffice Channel Transport - Dedicated - DS1 - Facility termination per month Interoffice Transport - Dedicated - DS1 - Kentucky & Mississippi Interoffice Transport - Dedicated - DS1 - per mile per month Interoffice Transport - Dedicated - DS1 - per month Interoffice Transport - Dedicated - DS1 - per month | 1L5NK 1L5NK SOMAC SOMAC 1L5XL 1L5XL 1L5XL 1L5XL SOMAC SOMAC 1L5NL 1L5NL | NA NA S0.6013 \$99.79 \$45.91 \$44.18 NA NA NA |

Version 1Q00 6/1/00

Attachment 3 Exhibit A Rates - Page 2

BELLSOUTH/GNAPS RATES

| DESCRIPTION | USOC | FL |
|--|----------------|-------------|
| Interoffice Channel Transport - Dedicated - DS3 | | |
| Interoffice Transport - Dedicated - DS3 - per mile per month | 1L5XM | \$10.22 |
| Interoffice Transport - Dedicated - DS3 - facility termination per month | 1L5XM | \$984.55 |
| NRC - 1st | 1L5XM | \$772.93 |
| NRC - Add'i | 1L5XM | \$435.92 |
| NRC - Incremental Charge - Manual Service Order - 1st | SOMAC | NA |
| NRC - Incremental Charge - Manual Service Order - Add'l | SOMAC | NA NA |
| Interoffice Channel Transport - Dedicated - DS3 - Kentucky & Mississippi | | |
| Interoffice Channel Transport - Dedicated - DSS - Kentucky & Mississippi | | |
| Interoffice Transport - Dedicated - DS3 - facility termination per month | 1L5NM | NA |
| NRC - DS3 - Facility Termination -1st | 1L5NM | NA |
| NRC - DS3 - Facility Termination - Add'l | 1L5NM | NA |
| NRC - Incremental ChargeManual Svc Order • 1st | SOMAC | NA |
| NRC - Incremental Charge-Manual Svc Order - Add'l | SOMAC | NA |
| | ••• | <u> </u> |
| ocal Channel - Dedicated | | |
| ocal Channel - Dedicated - 2-Wire VG | | |
| | TECHO | 640.00 |
| Monthly Recurring | TEFV2 | \$18.02 |
| NRC - 1st | TEFV2 | \$477.33 |
| NRC - Add'l | TEFV2 | \$124.32 |
| NRC - Incremental Charge - Manual Service Order - 1st | SOMAC | NA |
| NRC - Incremental Charge - Manual Service Order - Add'l | SOMAC | NA |
| ocal Channel - Dedicated - 4-Wire VG | | 1 |
| Monthly Recurring | TEFV4 | \$19.01 |
| NRC - 1st | TEFV4 | \$477.33 |
| | | |
| NRC - Add' | TEFV4 | \$124 32 |
| NRC - Incremental Charge - Manual Service Order - 1st | SOMAC | NA |
| NRC - Incremental Charge - Manual Service Order - Add'l | SOMAC | NA |
| ocal Channel - Dedicated - DS1 | | |
| Monthly Recurring | TEFHG | \$44.35 |
| NRC - 1st | TEFHG | \$246.50 |
| NRC - Add'l | TEFHG | |
| | | \$230.49 |
| NRC - Incremental Charge - Manual Service Order - 1st | SOMAC | NA |
| NRC - Incremental Charge - Manual Service Order - Add'l | SOMAC | NA |
| ocal Channel - Dedicated – DS3 | | |
| Monthly Recurring | TEFHJ | \$630,65 |
| NRC - 1st | TEFHJ | \$879,42 |
| NRC - Add'l | TEFHJ | \$542.41 |
| NRC - Incremental Charge - Manual Service Order - 1st | SOMAC | NA |
| NRC - Incremental Charge - Manual Service Order - Add'l | SOMAC | NA NA |
| CHANNELIZATION | SOWAG | <u>INM</u> |
| | | |
| DS3 Channelization (DS3 to DS1) | | |
| per Channelized System per month | SATCS | \$213,22 |
| NRC - 1st | SATCS | \$280.12 |
| NRC - Add'l | SATCS | \$196.07 |
| NRC -1sr - Disconnect | SATCS | \$64.06 |
| NRC -Add'I - Disconnect | SATCS | \$52.60 |
| NRC - Channel System - Incremental Cost - Manual Svc. Order - 1st | SOMAC | NA |
| NRC - Channel System - incremental Cost - Manual Svc. Order - Add'l | SOMAC | NA |
| NRC - Channel System - Incremenati Cost - Manual Svc. Order - Disconnect - | SOMAC | NA |
| | 001110 | |
| NRC - Channel System - Incremenati Cost - Manual Svc, Order - Disconnect - A | SUMAC | NA 66.24 |
| per Interface per month | SATCO | \$6.31 |
| NRC - 1st | SATCO | \$13.39 |
| NRC - Add'l | SATCO | \$9.59 |
| DS1 Channelization (DS1 to DS0) | | |
| per Channelized System per month | SATC1 | \$163.88 |
| NRC - 1st | SATC1 | \$208.64 |
| NRC - Add'l | SATC1 | \$126,61 |
| NRC -1sr - Disconnect | SATC1 | \$26,42 |
| NRC -Add'l - Disconnect | SATC1 | \$15.95 |
| NRC - Channel System - Incremental Cost - Manual Svc. Order -1st | SOMAC | NA |
| NRC - Channel System - Incremental Cost - Manual Svc. Order -Add'l | SOMAC | NA |
| NRC - Channel System - Incremental Cost - Manual Svc. Order - Disconnect - | SOMAC | NA |
| NRC - Channel System - Incremental Cost - Manual Svc. Order - Disconnect - | | NA |
| DS1 Channization Interfaces | | |
| per OCU-DP(data) card per month(2,4-64kbps) | RATOA | 82.42 |
| | SATSA | \$3.13 |
| NRC - 1st | SATSA | \$13.39 |
| | | |
| NRC - Add'l per VG card per month | SATSA SATSA | \$9.59 |

Version 1Q00:6/1/00

Attachment 3 Exhibit A Rates - Page 3

BELLSOUTH/GNAPS RATES

| DESCRIPTION | usoc | FL |
|--|---------------------------------|--|
| NRC - 1st | SATSA | \$13.39 |
| NRC - Add' | SATSA | \$9.59 |
| Local Interconnection Mid-Span Meet | 0,110,1 | \$0.00 |
| Local Channel - Dedicated - DS1 | | |
| DS1 Monthly Recurring per month | TEFHG | \$22.18 |
| NRC - DS1 - 1st | TEFHG | \$123.25 |
| NRC - DS1 - Add'l | TEFHG | \$115.25 |
| NRC - DS1 - Disconnect Chg - 1st | TEFHG | NA |
| NRC - DS1 - Disconnect Chg - Add'l | TEFHG | NA |
| NRC - DS1 - Incremental ChargeManual Svc Order - 1st | SOMAC | NA |
| NRC - DS1 - Incremental Charge-Manual Svc Order - Add1 | SOMAC | NA |
| NRC - DS1 - Incremental ChargeManual Svc Order-Disconnect | SOMAC | NA |
| | | |
| ates For CLEC-1 Remote Access Concentrator (RAS) Interconnection | | |
| Port Termination charges apply in all cases | | |
| Per DS1 Port Termination: | | - |
| Monthly Recurring Per DS1: | TBD | \$151.6 |
| Non-recurring per DS1: | | ++= |
| Non-recurring initial DS1 | TBD | \$45.9 |
| Non-recurring per additional DS1 | TBD | \$44.1 |
| NRC - Incremental Charge - Manual Service Order - 1st | TBD | N |
| NRC - Incremental Charge - Manual Service Order - Add'I | TBD | N |
| | | |
| Per DS3 Port TermInation: | TBD | CA TEF |
| Total Monthly Recurring per DS3: | | \$4,755.4 |
| Total Non-recumng per DS3: | тор | +·· #779.0 |
| Non-recurring initial DS3 Non-recurring per additional DS3 | TBD TBD | \$772.9 |
| Non-recurring per additional DS3 NRC - Incremental Charge - Manual Service Order - 1st | TBD | 0433.8 N |
| NRC - Incremental Charge - Manual Service Order - 1st NRC - Incremental Charge - Manual Service Order - Add'i | TBD | |
| MRC - Ilicianiani Charge - Manual Service Order - Add I | 160 | <u></u> |
| See Channelization rates in this Exhibit. | | |
| | | |
| Switching and Transport: | | |
| In addition to Port Termination charges, these charges apply to BellSouth calls | | |
| originating from BellSouth rate centers that are "intraLATA toll" to the rate | | |
| center where CLEC-1's RAS is located. | | |
| Interoffice Transport - Dedicated Per DS1 | | |
| Per Mile per month | TBD | \$0.6013 |
| Facility Termination per Month | TBD | \$99.7 |
| Non-recurring initial DS1 | TBD | \$45.9 |
| Non-recurring per additional DS1 | TBD | \$44.1 |
| NRC - Incremental Charge - Manual Service Order - 1st | TBD | N |
| NRC - Incremental Charge - Manual Service Order - Add'l | TBD | N |
| | | - |
| Interoffice Transport - Dedicated Per DS3 | | |
| Per Mile per month | TBD | \$10.2 |
| Facility Termination per Month | TBD | \$984.5 |
| Non-recurring initial DS3 | TBD | \$772.9 |
| | TBD | \$435.9 |
| | TBD | N |
| Non-recurring per additional DS3 | TBD | N |
| | | |
| Non-recurring per additional DS3 NRC - Incremental Charge - Manual Service Order - 1st | | |
| Non-recurring per additional DS3 NRC - Incremental Charge - Manual Service Order - 1st | | |
| Non-recurring per additional DS3 NRC - Incremental Charge - Manual Service Order - 1st NRC - Incremental Charge - Manual Service Order - Add'I | ТВО | \$0.0000120 |
| Non-recurring per additional DS3 NRC - Incremental Charge - Manual Service Order - 1st NRC - Incremental Charge - Manual Service Order - Add'l Common Transport | | \$0.0000120 \$0.0005000 |
| Non-recurring per additional DS3 NRC - Incremental Charge - Manual Service Order - 1st NRC - Incremental Charge - Manual Service Order - Add'I Common Transport Per Mile per MOU | тво | |
| Non-recurring per additional DS3 NRC - Incremental Charge - Manual Service Order - 1st NRC - Incremental Charge - Manual Service Order - Add't Common Transport: Per Mile per MOU Facility Termination - Per MOU | тво | |
| Non-recurring per additional DS3 NRC - Incremental Charge - Manual Service Order - 1st NRC - Incremental Charge - Manual Service Order - Add'I Common Transport Per Mile per MOU | тво | |
| Non-recurring per additional DS3 NRC - Incremental Charge - Manual Service Order - 1st NRC - Incremental Charge - Manual Service Order - Add'I Common Transport Per Mile per MOU Facility Termination - Per MOU Tandem Switching: | TBD TBD | \$0.000500 \$0.000290 |
| Non-recurring per additional DS3 NRC - Incremental Charge - Manual Service Order - 1st NRC - Incremental Charge - Manual Service Order - Add'i Common Transport: Per Mile per MOU Facility Termination - Per MOU Tandem Switching: Per MOU | TBD TBD TBD | \$0.0005000 \$0.0002900 \$0.000398 |
| Non-recurring per additional DS3 NRC - Incremental Charge - Manual Service Order - 1st NRC - Incremental Charge - Manual Service Order - Add'i Common Transport: Per Mile per MOU Facility Termination - Per MOU Tandem Switching: Per MOU Shared Irunk port per port per MOU (EO side) | TBD TBD TBD TBD TBD | \$0.0005000 \$0.0002900 \$0.000398 |
| Non-recurring per additional DS3 NRC - Incremental Charge - Manual Service Order - 1st NRC - Incremental Charge - Manual Service Order - Add'i Common Transport: Per Mile per MOU Facility Termination - Per MOU Tandem Switching: Per MOU Shared Irunk port per port per MOU (EO side) | TBD TBD TBD TBD TBD | \$0.0005000 |
| Non-recurring per additional DS3 NRC - Incremental Charge - Manual Service Order - 1st NRC - Incremental Charge - Manual Service Order - Add'i Common Transport: Per Mile per MOU Facility Termination - Per MOU Tandem Switching: Per MOU Shared Irunk port per port per MOU (EO side) | TBD TBD TBD TBD TBD | \$0.0005000 \$0.0002900 \$0.000398 |
| Non-recurring per additional DS3 NRC - Incremental Charge - Manual Service Order - 1st NRC - Incremental Charge - Manual Service Order - Add't Common Transport: Per Mile per MOU Facility Termination - Per MOU Tandem Switching: Per MOU Shared Irunk port per port per MOU (EO side) Total: | TBD TBD TBD TBD TBD | \$0.0005000 \$0.0002900 \$0.000398 |

Version 1Q00:6/1/00

Attachment 3 Exhibit A Rates - Page 4

BELLSOUTH/GNAPS RATES

| DESCRIPTION | USOC | FL |
|-------------|------|----|
| | | |

Version 1Q00:8/1/00

____ *.*

.

Attachment 4 Page 1

Attachment 4

Physical Collocation

Version 1Q00:3/6/00

BELLSOUTH PHYSICAL COLLOCATION

1. Scope of Attachment

1.1 <u>Scope of Attachment.</u> The rates, terms, and conditions contained within this Attachment shall only apply when GNAPS is occupying the Collocation Space as a sole occupant or as a Host within a Premises location pursuant to Section 4.

All the negotiated rates, terms and conditions set forth in this Attachment pertain to collocation and the provisioning of Collocation Space.

- 1.2 Right to occupy. BellSouth shall offer to GNAPS collocation on rates, terms, and conditions that are just, reasonable, non-discriminatory and consistent with the rules of the Federal Communications Commission ("FCC"). Subject to Section 4 of this Attachment, BellSouth hereby grants to GNAPS a right to occupy that certain area designated by BellSouth within a BellSouth Premises, of a size which is specified by GNAPS and agreed to by BellSouth (hereinafter "Collocation Space"). BellSouth Premises include BellSouth Central Offices and Serving Wire Centers, as well as all buildings or similar structures owned or leased by BellSouth that house BellSouth Network Facilities and all structures that house facilities on public rights-of-way, including but not limited to, vaults containing loop concentrators and other similar structures. To the extent this Attachment does not include all the necessary rates. terms and conditions for BellSouth Premises other than BellSouth Central Offices, the Parties will negotiate said rates, terms, and conditions at the request for collocation at BellSouth Premises other than a Central Office. Notwithstanding the foregoing, BellSouth shall consider in its designation for cageless collocation any unused space within the BellSouth Premises. The size specified by GNAPS may contemplate a request for space sufficient to accommodate GNAPS's growth within a two year period.
- 1.2.1 <u>Space Reclamation</u>. In the event of space exhaust within a Central Office Premises, BellSouth may include in its documentation for the Petition for Waiver filing any unused space in the Central Office Premises. GNAPS will be responsible for any justification of unused space within its space, if such justification is required by the appropriate state commission.
- 1.3 <u>Use of Space</u>. GNAPS shall use the Collocation Space for the purposes of installing, maintaining and operating GNAPS's equipment (to include testing and monitoring equipment) used or useful to interconnect with BellSouth services and facilities, including access to unbundled network elements, for the provision of telecommunications services. Pursuant to Section 5 following, GNAPS may at its option, place GNAPS-owned fiber entrance facilities to the Collocation Space. In addition to, and not in lieu of, interconnection to BellSouth services and facilities, GNAPS may connect to other interconnectors within the designated BellSouth Premises (including to its other virtual or physical collocated arrangements) through

co-carrier cross connect facilities designated by GNAPS pursuant to section 5.6 following. The Collocation Space may be used for no other purposes except as specifically described herein or authorized in writing by BellSouth.

1.4 <u>Rates and charges</u>. GNAPS agrees to pay the rates and charges identified in Exhibit A attached hereto.

2. Space Notification

- 2.1 <u>Availability of Space</u>. Upon submission of an application pursuant to Section 6, BellSouth will permit GNAPS to physically collocate, pursuant to the terms of this Attachment, at any BellSouth Premises, unless BellSouth has determined that there is no space available due to space limitations or that physical collocation is not practical for technical reasons. BellSouth will respond to an application within ten (10) business days as to whether space is available or not available within a BellSouth Premises. If the amount of space requested is not available, BellSouth will notify GNAPS of the amount of space that is available.
- 2.2 <u>Reporting</u>. Upon request from GNAPS, BellSouth will provide a written report ("Space Availability Report") specifying the amount of Collocation Space available at the Premises requested, the number of collocators present at the Premises, any modifications in the use of the space since the last report on the Premises requested and the measures BellSouth is taking to make additional space available for collocation arrangements.
- 2.2.1 The request from GNAPS for a Space Availability Report must be written and must include the Premises and Common Language Location Identification ("CLLI") code of the Premises. Such information regarding Premises and CLLI code is located in the National Exchange Carriers Association (NECA) Tariff FCC No. 4.
- 2.2.2 BellSouth will respond to a request for a Space Availability Report for a particular Premises within ten (10) business days of receipt of such request. BellSouth will make best efforts to respond in ten (10) business days to such a request when the request includes from two (2) to five (5) Premises within the same state. The response time for requests of more than five (5) Premises shall be negotiated between the Parties. If BellSouth cannot meet the ten business day response time, BellSouth shall notify GNAPS and inform GNAPS of the time frame under which it can respond.
- 2.3 <u>Denial of Application</u>. After notifying GNAPS that BellSouth has no available space in the requested Premises ("Denial of Application"), BellSouth will allow GNAPS, upon request, to tour the entire Premises within ten (10) business days of such Denial of Application. In order to schedule said tour within ten (10) business days, the request for a tour of the Premises must be received by BellSouth within five (5) business days of the Denial of Application.

- 2.4 Filing of Petition for Waiver. Upon Denial of Application BellSouth will timely file a petition with the Commission pursuant to 47 U.S.C. § 251(c)(6).
- 2.5 <u>Waiting List</u>. On a first-come, first-served basis governed by the date of receipt of an application or Letter of Intent, BellSouth will maintain a waiting list of requesting carriers who have either received a Denial of Application or, where it is publicly known that the Premises is out of space, have submitted a Letter of Intent to collocate. BellSouth will notify the telecommunications carriers on the waiting list when space becomes available according to how much space becomes available and the position of telecommunications carrier on said waiting list. GNAPS must submit an updated, complete, and correct application to BellSouth within 30 business days or notify BellSouth in writing that GNAPS wants to maintain its place on the waiting list either without accepting such space or accepting an amount of space less than its original request. If GNAPS does not submit such an application or notify BellSouth in writing list and remove GNAPS from the waiting list. Upon request, BellSouth will advise GNAPS as to its position on the list.
- 2.6 <u>Public Notification</u>. BellSouth will maintain on its Interconnection Services website a notification document that will indicate all Central Offices that are without available space. BellSouth shall update such document within ten (10) business days of the Denial of Application date. BellSouth will also post a document on its Interconnection Services website that contains a general notice where space has become available in a Central Office previously on the space exhaust list. BellSouth shall allocate said available space pursuant to the waiting list referenced in Section 2.5.
- 2.7 <u>State Agency Procedures</u>. Notwithstanding the foregoing, should any state regulatory agency impose procedures or intervals different than procedures or intervals set forth in this section, whether now in effect or that become effective after execution of this Agreement, those procedures or intervals shall supersede the requirements set forth herein for all applications submitted for the first time after the effective date thereof.

3. Collocation Options

3.1 <u>Cageless</u>. In accordance and compliance with local building code, BellSouth shall allow GNAPS to collocate GNAPS's equipment and facilities without requiring the construction of a cage or similar structure and without requiring the creation of a separate entrance to the Collocation Space. BellSouth shall allow GNAPS to have direct access to its equipment and facilities but may require GNAPS to use a central entrance to the BellSouth Premises. BellSouth shall make cageless collocation available in single bay increments pursuant to Section 7. Except where GNAPS's equipment requires special technical considerations (e.g., special cable racking, isolated ground plane), BellSouth shall assign cageless Collocation Space in conventional equipment rack lineups where feasible. For equipment requiring special technical considerations, GNAPS must provide the equipment layout, including spatial dimensions for such equipment pursuant to generic requirements contained in BellCore (Telcordia) GR-63-Core and shall be responsible for constructing all special technical requirements associated with such equipment pursuant to Section 6.5 following.

- 3.2 <u>Cages and Adjacent Arrangement Enclosures</u>. At GNAPS's option and upon request, BellSouth shall construct enclosures in compliance with GNAPS's collocation request and in accordance and compliance with local building code. At GNAPS's request, BellSouth shall permit GNAPS to subcontract the construction of physical collocation arrangements with a contractor certified by BellSouth ("BellSouth Certified Contractor"), provided however, that BellSouth shall not unreasonably withhold approval of contractors.
- 3.3 When GNAPS subcontracts the construction, GNAPS must arrange with a BellSouth Certified Contractor to construct a collocation arrangement enclosure in accordance with BellSouth's guidelines and specifications and at GNAPS's sole expense. BellSouth will provide guidelines and specifications upon request. Where local building codes require enclosure specifications more stringent than BellSouth's standard enclosure specification, GNAPS and GNAPS's BellSouth Certified Contractor must comply with local building code requirements. GNAPS's BellSouth Certified Contractor shall be responsible for filing and receiving any and all necessary permits and/or licenses for such construction. BellSouth shall cooperate with GNAPS and provide, at GNAPS's expense, the documentation, including architectural drawings, necessary for GNAPS to obtain the zoning, permits and/or other licenses. BellSouth shall pass on to GNAPS the costs of providing the documentation. The BellSouth Certified Contractor shall bill GNAPS directly for all work performed for GNAPS pursuant to this Attachment and BellSouth shall have no liability for nor responsibility to pay such charges imposed by the BellSouth Certified Contractor. GNAPS must provide the local BellSouth building contact with two Access Keys used to enter the locked enclosure. Except in case of emergency, BellSouth will not access GNAPS's locked enclosure prior to notifying GNAPS.
- 3.3.1 BellSouth has the right to review GNAPS's plans and specifications prior to allowing construction to start. BellSouth has the right to inspect the enclosure after construction to make sure it is designed and constructed according to BellSouth's guidelines and specifications and to require GNAPS to remove or correct at GNAPS's cost any structure that does not meet these standards.
- 3.4 <u>Shared (Subleased) Caged Collocation</u>. GNAPS may allow other telecommunications carriers to share GNAPS's caged collocation arrangement pursuant to terms and conditions agreed to by GNAPS ("Host") and other telecommunications carriers ("Guests") and pursuant to this section in accordance and compliance with local building code, except where the BellSouth Premises is located within a leased space and BellSouth is prohibited by said lease from offering such an option. GNAPS shall notify BellSouth in writing upon execution of any agreement between the Host and its Guest within ten (10) business days of its execution and prior to any Firm Order. Further, such notice shall include the name of the Guest(s) and the term of the

agreement, and shall contain a certification by GNAPS that said agreement imposes upon the Guest(s) the same terms and conditions for Collocation Space as set forth in this Attachment between BellSouth and GNAPS.

- 3.4.1 GNAPS shall be the sole interface and responsible Party to BellSouth for the purpose of submitting applications for initial and additional equipment placements of Guest; for assessment of rates and charges contained within this Attachment; and for the purposes of ensuring that the safety and security requirements of this Attachment are fully complied with by the Guest, its employees and agents. In the event the Host and Guest jointly submit an initial Application, only one Application Fee will be assessed. A separate initial Guest application shall require the assessment of a Subsequent Application Fee, as set forth in Exhibit A, if this application is not the initial application made for the arrangement. Notwithstanding the foregoing, Guest may arrange directly with BellSouth for the provision of the interconnecting facilities between BellSouth and Guest and for the provision of the services and access to unbundled network elements.
- 3.4.2 GNAPS shall indemnify and hold harmless BellSouth from any and all claims, actions, causes of action, of whatever kind or nature arising out of the presence of GNAPS's Guests in the Collocation Space except to the extent caused by BellSouth's sole negligence, gross negligence, or willful misconduct.
- 3.5 <u>Adjacent Collocation</u>. BellSouth will provide adjacent collocation arrangements ("Adjacent Arrangement") where space within the Premises is legitimately exhausted, subject to technical feasibility, where the Adjacent Arrangement does not interfere with access to existing or planned structures or facilities on the Premises property and where permitted by zoning and other applicable state and local regulations. The Adjacent Arrangement shall be constructed or procured by GNAPS and in conformance with BellSouth's design and construction specifications. Further, GNAPS shall construct, procure, maintain and operate said Adjacent Arrangement(s) pursuant to all of the terms and conditions set forth in this Attachment. Rates shall be negotiated at the time of the request for the Adjacent Arrangement.
- 3.5.1 Should GNAPS elect such option, GNAPS must arrange with a BellSouth Certified Contractor to construct an Adjacent Arrangement structure in accordance with BellSouth's guidelines and specifications. BellSouth will provide guidelines and specifications upon request. Where local building codes require enclosure specifications more stringent than BellSouth's standard specification, GNAPS and GNAPS's BellSouth Certified Contractor must comply with local building code requirements. GNAPS's BellSouth Certified Contractor shall be responsible for filing and receiving any and all necessary zoning, permits and/or licenses for such construction. GNAPS's BellSouth Certified Contractor shall bill GNAPS directly for all work performed for GNAPS pursuant to this Attachment and BellSouth shall have no liability for nor responsibility to pay such charges imposed by the BellSouth Certified Contractor. GNAPS must provide the local BellSouth building contact with two cards, keys or other access device used to enter the locked enclosure. Except in

cases of emergency, BellSouth shall not access GNAPS's locked enclosure prior to notifying GNAPS.

- 3.5.2 BellSouth maintains the right to review GNAPS's plans and specifications prior to construction of an Adjacent Arrangement(s). BellSouth may inspect the Adjacent Arrangement(s) following construction and prior to the Commencement Date, as defined in Section 4.1 following, to ensure the design and construction comply with BellSouth's guidelines and specifications. BellSouth may require GNAPS, at GNAPS's sole cost, to correct any deviations from BellSouth's guidelines and specifications found during such inspection(s), up to and including removal of the Adjacent Arrangement, within five (5) business days of BellSouth's inspection, unless the Parties mutually agree to an alternative time frame.
- 3.5.3 GNAPS shall provide a concrete pad, the structure housing the arrangement, heating/ventilation/air conditioning ("HVAC"), lighting, and all facilities that connect the structure (i.e. racking, conduits, etc.) to the BellSouth point of interconnection. At GNAPS's option, and where the local authority having jurisdiction permits, BellSouth shall provide an AC power source and access to physical collocation services and facilities subject to the same nondiscriminatory requirements as applicable to any other physical collocation arrangement. GNAPS's BellSouth Certified Contractor shall be responsible for filing and receiving any and all necessary zoning, permits and/or licenses for such arrangement.
- 3.5.4 BellSouth shall allow Shared (Subleased) Caged Collocation within an Adjacent Arrangement pursuant to the terms and conditions set forth in Section 3.3 preceding.

4. Occupancy

- 4.1 <u>Commencement Date</u>. The "Commencement Date" shall be the day GNAPS's equipment becomes operational as described in Article 4.2, following.
- 4.2 <u>Occupancy</u>. BellSouth will notify GNAPS in writing that the Collocation Space is ready for occupancy. GNAPS must notify BellSouth in writing that collocation equipment installation is complete and is operational with BellSouth's network. BellSouth may, at its option, not accept orders for interconnected service until receipt of such notice. For purposes of this paragraph, GNAPS's telecommunications equipment will be deemed operational when cross-connected to BellSouth's network for the purpose of service provision.
- 4.3 <u>Termination</u>. Except where otherwise agreed to by the Parties, GNAPS may terminate occupancy in a particular Collocation Space upon thirty (30) business days prior written notice to BellSouth. Upon termination of such occupancy, GNAPS at its expense shall remove its equipment and other property from the Collocation Space. GNAPS shall have thirty (30) business days from the termination date to complete such removal, including the removal of all equipment and facilities of GNAPS's

Guests; provided, however, that GNAPS shall continue payment of monthly fees to BellSouth until such date as GNAPS has fully vacated the Collocation Space. Should GNAPS or GNAPS's Guest fail to vacate the Collocation Space within thirty (30) business days from the termination date, BellSouth shall have the right to remove the equipment and other property of GNAPS or GNAPS's Guest at GNAPS's expense and with no liability for damage or injury to GNAPS or GNAPS's Guest's property unless caused by the gross negligence or intentional misconduct of BellSouth. Upon expiration of this Attachment with respect to a Collocation Space, GNAPS shall surrender such Collocation Space to BellSouth in the same condition as when first occupied by the GNAPS except for ordinary wear and tear unless otherwise agreed to by the Parties. GNAPS shall be responsible for the cost of removing any enclosure, together with all support structures (e.g., racking, conduits), of an Adjacent Collocation arrangement at the termination of occupancy and restoring the grounds to their original condition.

5. Use of Collocation Space

- 5.1 Equipment Type. BellSouth permits the collocation of any type of equipment used or useful for interconnection to BellSouth's network or for access to unbundled network elements in the provision of telecommunications services. Such equipment used or useful for interconnection and access to unbundled network elements includes, but is not limited to transmission equipment including, but not limited to, optical terminating equipment and multiplexers, and digital subscriber line access multiplexers, routers, asynchronous transfer mode multiplexers, and remote switching modules. Nothing in this section requires BellSouth to permit collocation of equipment used solely to provide enhanced services; provided, however, that BellSouth may not place any limitations on the ability of requesting carriers to use all the features, functions, and capabilities of equipment collocated pursuant to this section.
- 5.1.1 Such equipment must at a minimum meet the following BellCore (Telcordia) Network Equipment Building Systems (NEBS) General Equipment Requirements: Criteria Level 1 requirements as outlined in the BellCore (Telcordia) Special Report SR-3580, Issue 1; equipment design spatial requirements per GR-63-CORE, Section 2; thermal heat dissipation per GR-063-CORE, Section 4, Criteria 77-79; acoustic noise per GR-063-CORE, Section 4, Criterion 128, and National Electric Code standards.
- 5.1.2 GNAPS shall not use the Collocation Space for marketing purposes nor shall it place any identifying signs or markings in the area surrounding the Collocation Space or on the grounds of the Premises.
- 5.1.3 GNAPS shall place a plaque or other identification affixed to GNAPS's equipment necessary to identify GNAPS's equipment, including a list of emergency contacts with telephone numbers.

- 5.2 Entrance Facilities, GNAPS may elect to place GNAPS-owned or GNAPS-leased fiber entrance facilities into the Collocation Space. BellSouth will designate the point of entrance in close proximity to the Premises building housing the Collocation Space, such as an entrance manhole or a cable vault which are physically accessible by both Parties. GNAPS will provide and place fiber cable at the point of entrance of sufficient length to be pulled through conduit and into the splice location. GNAPS will provide and install a sufficient length of fire retardant riser cable, to which the entrance cable will be spliced, which will extend from the splice location to GNAPS's equipment in the Collocation Space. In the event GNAPS utilizes a non-metallic, riser-type entrance facility, a splice will not be required. GNAPS must contact BellSouth for instructions prior to placing the entrance facility cable in the manhole. GNAPS is responsible for maintenance of the entrance facilities. At GNAPS's option BellSouth will accommodate where technically feasible a microwave entrance facility pursuant to separately negotiated terms and conditions.
- 5.2.1 <u>Dual Entrance</u>. BellSouth will provide at least two interconnection points at each Premises where there are at least two such interconnection points available and where capacity exists. Upon receipt of a request for physical collocation under this Attachment, BellSouth shall provide GNAPS with information regarding BellSouth's capacity to accommodate dual entrance facilities. If conduit in the serving manhole(s) is available and is not reserved for another purpose for utilization within 12 months of the receipt of an application for collocation, BellSouth will make the requested conduit space available for installing a second entrance facility to GNAPS's arrangement. The location of the serving manhole(s) will be determined at the sole discretion of BellSouth. Where dual entrance is not available due to lack of capacity, BellSouth will so state in the Application Response.
- 5.2.2 <u>Shared Use</u>. GNAPS may utilize spare capacity on an existing interconnector entrance facility for the purpose of providing an entrance facility to another GNAPS collocation arrangement within the same BellSouth Premises. GNAPS must arrange with BellSouth for BellSouth to splice the utilized entrance facility capacity to GNAPS-provided riser cable.
- 5.3 <u>Splicing in the Entrance Manhole</u>. Although not generally permitted, should GNAPS request a splice to occur in the entrance manhole(s), BellSouth, at its sole discretion, may grant such a request. When the request for a splice is granted to GNAPS by BellSouth, GNAPS shall ensure its employees or agents entering and/or performing work in the entrance manhole(s) are trained and comply with BellSouth procedures and OSHA requirements regarding access to manholes and that BellSouth personnel are notified and present for all entrances and work performed in the entrance manhole(s). Manhole covers shall be properly closed and secured at the conclusion of entry and/or work. Advance notification to BellSouth shall occur at a minimum of 48 hours prior to desired entry for normal work activities and at a minimum of 2 hours prior to desired entry in an out of service condition.

- 5.4 Demarcation Point. BellSouth will designate the point(s) of interconnection between GNAPS's equipment and/or network and BellSouth's network. Each Party will be responsible for maintenance and operation of all equipment/facilities on its side of the demarcation point. For 2-wire and 4-wire connections to BellSouth's network, the demarcation point shall be a common block on the BellSouth designated conventional distributing frame. GNAPS shall be responsible for providing, and a supplier certified by BellSouth ("GNAPS's BellSouth Certified Supplier") shall be responsible for installing and properly labeling/stenciling, the common block, and necessary cabling pursuant to Section 6.4. For all other terminations BellSouth shall designate a demarcation point on a per arrangement basis. GNAPS or its agent must perform all required maintenance to equipment/facilities on its side of the demarcation point, pursuant to Section 5.5, following, and may self-provision cross-connects that may be required within the Collocation Space to activate service requests. At GNAPS's option and expense, a Point of Termination ("POT") bay or frame may be placed in the Collocation Space, but will not serve as the demarcation point. GNAPS must make arrangements with a BellSouth Certified Supplier for such placement.
- 5.5 <u>GNAPS's Equipment and Facilities</u>. GNAPS, or if required by this Attachment, GNAPS's BellSouth Certified Supplier, is solely responsible for the design, engineering, installation, testing, provisioning, performance, monitoring, maintenance and repair of the equipment and facilities used by GNAPS. Such equipment and facilities may include but are not limited to cable(s); equipment; and point of termination connections.
- 5.6 <u>Co-carrier cross-connect</u>. In addition to, and not in lieu of, obtaining interconnection with, or access to, BellSouth's telecommunications services, unbundled network elements, and facilities, GNAPS may directly connect to other interconnectors within the designated BellSouth Premises (including to its other virtual or physical collocated arrangements) through facilities owned by GNAPS or through BellSouth facilities designated by GNAPS, at GNAPS's option. Such connections to other carriers may be made using either optical or electrical facilities. GNAPS may deploy such optical or electrical connections directly between its own facilities and the facilities of other interconnector(s) without being routed through BellSouth equipment.
- 5.6.1 If GNAPS requests a co-carrier cross-connect after the initial installation, GNAPS must submit an application with a Subsequent Application Fee. GNAPS must use a BellSouth Certified Supplier to place the co-carrier cross connect, except in cases where the GNAPS equipment and the equipment of the other interconnector are located within contiguous Collocation Spaces. In cases where GNAPS's equipment and the equipment of the other interconnector are located in contiguous Collocation Spaces, GNAPS will have the option to deploy the co-carrier cross connects between the sets of equipment. Where cable support structure exists for such connection, there will be a recurring charge per linear foot of support structure used. When cable support structures do not exist and must be constructed, a pro-rated non-recurring charge for the individual case will be assessed to all that benefit from that construction.

- 5.7 <u>BellSouth's Access to Collocation Space</u>. From time to time BellSouth may require access to the Collocation Space. BellSouth retains the right to access such space for the purpose of making BellSouth equipment and building modifications (e.g., running, altering or removing racking, ducts, electrical wiring, HVAC, and cables). BellSouth will give reasonable notice to GNAPS when access to the Collocation Space is required. GNAPS may elect to be present whenever BellSouth performs work in the Collocation Space. The Parties agree that GNAPS will not bear any of the expense associated with this work.
- 5.8 <u>Access</u>. Pursuant to Section 11, GNAPS shall have access to the Collocation Space twenty-four (24) hours a day, seven (7) days a week. GNAPS agrees to provide the name and social security number or date of birth or driver's license number of each employee, contractor, or agents of GNAPS or GNAPS's Guests provided with access keys or cards ("Access Keys") prior to the issuance of said Access Keys. Access Keys shall not be duplicated under any circumstances. GNAPS agrees to be responsible for all Access Keys and for the return of all said Access Keys in the possession of GNAPS employees, contractors, Guests, or agents after termination of the employment relationship, contractual obligation with GNAPS or upon the termination of this Attachment or the termination of occupancy of an individual collocation arrangement.
- 5.8.1 Lost or Stolen Access Keys. GNAPS shall notify BellSouth in writing immediately in the case of lost or stolen Access Keys. Should it become necessary for BellSouth to re-key buildings or deactivate a card as a result of a lost Access Key(s) or for failure to return an Access Key(s), GNAPS shall pay for all reasonable costs associated with the re-keying or deactivating the card.
- 5.9 Interference or Impairment. Notwithstanding any other provisions of this Attachment, equipment and facilities placed in the Collocation Space shall not interfere with or impair service provided by BellSouth or by any other interconnector located in the Premises; shall not endanger or damage the facilities of BellSouth or of any other interconnector, the Collocation Space, or the Premises; shall not compromise the privacy of any communications carried in, from, or through the Premises; and shall not create an unreasonable risk of injury or death to any individual or to the public. If BellSouth reasonably determines that any equipment or facilities of GNAPS violates the provisions of this paragraph, BellSouth shall give written notice to GNAPS, which notice shall direct GNAPS to cure the violation within forty-eight (48) hours of GNAPS's actual receipt of written notice or, at a minimum, to commence curative measures within 24 hours and to exercise reasonable diligence to complete such measures as soon as possible thereafter. After receipt of the notice, the Parties agree to consult immediately and, if necessary, to inspect the arrangement. If GNAPS fails to take curative action within 48 hours or if the violation is of a character which poses an immediate and substantial threat of damage to property, injury or death to any person, or interference/impairment of the services provided by BellSouth or any other interconnector, then and only in that event BellSouth may take such action as it deems appropriate to correct the violation, including without limitation the interruption of electrical power to GNAPS's equipment. BellSouth will endeavor, but is not required,

to provide notice to GNAPS prior to taking such action and shall have no liability to GNAPS for any damages arising from such action, except to the extent that such action by BellSouth constitutes willful misconduct.

- 5.10 <u>Personalty and its Removal</u>. Subject to requirements of this Attachment, GNAPS may place or install in or on the Collocation Space such facilities and equipment, including storage for spare equipment, as it deems desirable for the conduct of business, provided that such equipment is telecommunications equipment, does not violate floor loading requirements, nor imposes or could impose or contains or could contain environmental conditions or hazards. Personal property, facilities and equipment placed by GNAPS in the Collocation Space shall not become a part of the Collocation Space, even if nailed, screwed or otherwise fastened to the Collocation Space, but shall retain their status as personalty and may be removed by GNAPS at any time. Any damage caused to the Collocation Space by GNAPS's employees, agents or representatives during the removal of such property shall be promptly repaired by GNAPS at its expense.
- 5.11 <u>Alterations</u>. In no case shall GNAPS or any person acting on behalf of GNAPS make any rearrangement, modification, improvement, addition, repair, or other alteration which could affect in any way space, power, HVAC, and/or safety considerations to the Collocation Space or the BellSouth Premises without the written consent of BellSouth, which consent shall not be unreasonably withheld. The cost of any such specialized alterations shall be paid by GNAPS. Any material rearrangement, modification, improvement, addition, repair, or other alteration shall require a Subsequent Application and Subsequent Application Fee, pursuant to sub-section 6.2.2
- 5.12 Janitorial Service. GNAPS shall be responsible for the general upkeep and cleaning of the Caged Collocation Space and shall arrange directly with a BellSouth Certified Contractor for janitorial services. BellSouth shall provide a list of such contractors on a site-specific basis upon request.

6. Ordering and Preparation of Collocation Space

- 6.1 Should any state regulatory agency impose procedures or intervals different than procedures or intervals set forth in this section, whether now in effect or that become effective after execution of this Agreement, those procedures or intervals shall supersede the requirements set forth herein for all applications submitted for the first time after the effective date thereof.
- 6.2 <u>Application for Space</u>. GNAPS shall submit an application document when GNAPS or GNAPS's Guest(s), as defined in Section 3.3, desires to request or modify the use of the Collocation Space.
- 6.2.1 <u>Initial Application</u>. For GNAPS or GNAPS's Guest(s) initial equipment placement, GNAPS shall submit to BellSouth a Physical Expanded Interconnection Application

Document ("Application"), together with payment of the Application Fee as stated in Exhibit A. The Application is Bona Fide when it is complete and accurate, meaning that all required fields on the application are completed with the appropriate type of information. The Bona Fide Application shall contain a detailed description and schematic drawing of the equipment to be placed in GNAPS's Collocation Space(s) and an estimate of the amount of square footage required.

6.2.2 Subsequent Application Fee. In the event GNAPS or GNAPS's Guest(s) desire to modify the use of the Collocation Space, GNAPS shall complete an Application document detailing all information regarding the modification to the Collocation Space together with payment of the minimum Subsequent Application Fee as stated in Exhibit A. Said minimum Subsequent Application Fee shall be considered a partial payment of the applicable Subsequent Application Fee which shall be calculated as set forth below. BellSouth shall determine what modifications, if any, to the Premises are required to accommodate the change requested by GNAPS in the Application. Such necessary modifications to the Premises may include but are not limited to, floor loading changes, changes necessary to meet HVAC requirements, changes to power plant requirements, and equipment additions. The fee paid by GNAPS for its request to modify the use of the Collocation Space shall be dependent upon the level of assessment needed for the modification requested. Where the subsequent Application does not require assessment for provisioning or construction work by BellSouth, no Subsequent Application Fee will be required and the pre-paid fee shall be refunded to GNAPS. The fee for an Application where the modification requested has limited effect (e.g., does not require assessment related to capital expenditure by BellSouth) shall be the Subsequent Application Fee as set forth in Exhibit A. If the modification requires capital expenditure assessment, a fee ranging from the minimum Subsequent Application Fee up to the full Application Fee for the appropriate state shall apply. In the event such modifications require the assessment of a full Application Fee as set forth in Exhibit A, the outstanding balance shall be due by GNAPS within 30 calendar days following GNAPS's receipt of a bill or invoice from BellSouth.

6.3 Application Response. In addition to the notice of space availability pursuant to Section 2.1, BellSouth will respond within ten (10) business days of receipt of an Application stating whether the Application is Bona Fide, and if it is not Bona Fide, the items necessary to cause the Application to become Bona Fide. When space has been determined to be available, BellSouth will provide a comprehensive written response ("Application Response") within thirty (30) business days of receipt of a Bona Fide Application. The Application Response will include the configuration of the space, the Cable Installation Fee, and the estimated Space Preparation Fee, as described in Section 7. When multiple applications are submitted within a fifteen (15) business day window, BellSouth will respond to the Bona Fide Applications as soon as possible, but no later than the following: within thirty (30) business days for Bona Fide Applications 1-5; within thirty-six (36) business days for Bona Fide Applications 6-10; within forty-two (42) business days for Bona Fide Applications 11-15. Response intervals for multiple Bona Fide Applications submitted within the same timeframe for the same state in excess of 15 must be negotiated. All negotiations shall

consider the total volume from all requests from telecommunications companies for collocation.

- 6.4 Application Modifications. If a modification or revision is made to any information in Sections 2 through 12 or 15 of a Bona Fide Application for Physical Collocation, or Sections 2 through 10 or 13 of a Bona Fide Application for Adjacent Collocation, either at the request of GNAPS or necessitated by technical considerations, BellSouth will respond to the Bona Fide Application within thirty (30) business days after BellSouth receives such application or at such other date as the Parties agree. If, at any time, BellSouth needs to reevaluate GNAPS's Bona Fide Application as a result of changes requested by GNAPS to GNAPS's original application, then BellSouth will charge GNAPS a fee based upon the additional engineering hours required to do the reassessment. Major changes such as requesting additional space or adding additional equipment may require GNAPS to resubmit the application with an Application Fee. GNAPS may modify or revise Section 1, 13, 14, or 16 of a Bona Fide Application for Physical Collocation, or Sections 1, 11, or 12 of a Bona Fide Application for Adjacent Collocation, without incurring additional expense or a longer Application Response interval.
- 6.5 <u>Bona Fide Firm Order</u>. GNAPS shall indicate its intent to proceed with equipment installation in a BellSouth Premises by submitting a Bona Fide Firm Order to BellSouth. A Bona Fide Firm Order requires GNAPS to complete the Application/Inquiry process described in Section 6.2, preceding, and submit the Physical Expanded Interconnection Firm Order document (BSTEI-1P-F) indicating acceptance of the Application Response provided by BellSouth ("Bona Fide Firm Order") and all appropriate fees, as set forth in Section 7. The Bona Fide Firm Order must be received by BellSouth no later than thirty (30) business days after BellSouth's Application Response to GNAPS's Bona Fide Application.
- 6.5.1 BellSouth will establish a firm order date based upon the date BellSouth is in receipt of a Bona Fide Firm Order. BellSouth will acknowledge the receipt of GNAPS's Bona Fide Firm Order within seven (7) calendar days of receipt indicating that the Bona Fide Firm Order has been received. A BellSouth response to a Bona Fide Firm Order will include a Firm Order Confirmation containing the firm order date. No revisions will be made to a Bona Fide Firm Order.
- 6.5.2 BellSouth will permit one accompanied site visit to GNAPS's designated collocation arrangement location after receipt of the Bona Fide Firm Order without charge to GNAPS.
- 6.5.3 Space preparation for the Collocation Space will not begin until BellSouth receives the Bona Fide Firm Order and all applicable fees.
- 6.5.4 GNAPS must submit to BellSouth the completed Access Control Request Form (RF-2906-C) for all employees or agents requiring access to the BellSouth Premises a

minimum of 30 calendar days prior to the date GNAPS desires access to the Collocation Space.

- 6.6 Construction and Provisioning Interval. BellSouth will negotiate construction and provisioning intervals on an individual case basis. Excluding the time interval required to secure the appropriate government licenses and permits, BellSouth will use best efforts to complete construction for collocation arrangements under ordinary conditions as soon as possible and within a maximum of 120 calendar days from receipt of a Bona Fide Firm Order. Ordinary conditions are defined as space available with only minor changes to support systems required, such as but not limited to, HVAC, cabling and the power plant(s). Excluding the time interval required to secure the appropriate government licenses and permits, BellSouth will use best efforts to complete construction of all other Collocation Space ("extraordinary conditions") within 180 calendar days of the receipt of a Bona Fide Firm Order. Extraordinary conditions are defined to include but are not limited to major BellSouth equipment rearrangement or addition; power plant addition or upgrade; major mechanical addition or upgrade; major upgrade for ADA compliance; environmental hazard or hazardous materials abatement; and arrangements for which equipment shipping intervals are extraordinary in length.
- 6.6.1 <u>Joint Planning Meeting</u>. Unless otherwise agreed to by the Parties, a joint planning meeting or other method of joint planning between BellSouth and GNAPS will commence within a maximum of twenty (20) calendar days from BellSouth's receipt of a Bona Fide Firm Order and the payment of agreed upon fees. At such meeting, the Parties will agree to the preliminary design of the Collocation Space and the equipment configuration requirements as reflected in the Bona Fide Application and affirmed in the Bona Fide Firm Order. The Collocation Space completion time period will be provided to GNAPS during the joint planning meeting or as soon as possible thereafter. BellSouth will complete all design work following the joint planning meeting.
- 6.6.2 <u>Permits</u>. Each Party or its agents will diligently pursue filing for the permits required for the scope of work to be performed by that Party or its agents within ten (10) calendar days of the completion of finalized construction designs and specifications.
- 6.6.3 <u>Acceptance Walk Through</u>. GNAPS and BellSouth will complete an acceptance walk through of each Collocation Space requested from BellSouth by GNAPS. BellSouth will correct any deviations to GNAPS's original or jointly amended requirements within seven (7) calendar days after the walk through, unless the Parties jointly agree upon a different time frame.
- 6.7 <u>Use of BellSouth Certified Supplier</u>. GNAPS shall select a supplier which has been approved as a BellSouth Certified Supplier to perform all engineering and installation work required in TR 73503 in the Collocation Space. In some cases, GNAPS must select separate BellSouth Certified Suppliers for transmission equipment, switching equipment and power equipment. BellSouth shall provide GNAPS with a list of

BellSouth Certified Suppliers upon request. The BellSouth Certified Supplier(s) shall be responsible for installing GNAPS's equipment and components, installing co-carrier cross connects, extending power cabling to the BellSouth power distribution frame, performing operational tests after installation is complete, and notifying BellSouth's equipment engineers and GNAPS upon successful completion of installation. The BellSouth Certified Supplier shall bill GNAPS directly for all work performed for GNAPS pursuant to this Attachment and BellSouth shall have no liability for nor responsibility to pay such charges imposed by the BellSouth Certified Supplier. BellSouth shall consider certifying GNAPS or any supplier proposed by GNAPS.

- 6.8 <u>Alarm and Monitoring</u>. BellSouth shall place environmental alarms in the Premises for the protection of BellSouth equipment and facilities. GNAPS shall be responsible for placement, monitoring and removal of environmental and equipment alarms used to service GNAPS's Collocation Space. Upon request, BellSouth will provide GNAPS with applicable tariffed service(s) to facilitate remote monitoring of collocated equipment by GNAPS. Both Parties shall use best efforts to notify the other of any verified environmental hazard known to that Party. The Parties agree to utilize and adhere to the Environmental Hazard Guidelines identified as Exhibit B attached hereto.
- 6.9 <u>Basic Telephone Service</u>. Upon request of GNAPS, BellSouth will provide basic telephone service to the Collocation Space under the rates, terms and conditions of the current tariff offering for the service requested.
- 6.10 <u>Space Preparation</u>. BellSouth shall pro rate the costs of any renovation or upgrade to Premises space or support mechanisms which is required to accommodate physical collocation, unless otherwise specified in Attachment A. GNAPS's pro rated share will be calculated by multiplying such cost by a percentage equal to the amount of square footage occupied by GNAPS divided by the total Premises square footage receiving renovation or upgrade. For this section, support mechanisms provided by BellSouth may include, but not be limited to, HVAC equipment, HVAC duct work, cable support structure, fire wall(s), mechanical upgrade, asbestos abatement, or ground plane addition. Such renovation or upgrade will be evaluated and the charges assessed on a per Premises basis. BellSouth will reimburse GNAPS in an amount equal to GNAPS's reasonable, demonstrative and mitigated expenditures incurred as a direct result of delays to the completion and turnover dates caused by BellSouth.
- 6.11 <u>Virtual Collocation Transition</u>. BellSouth offers Virtual Collocation pursuant to the rates, terms and conditions set forth in its F.C.C. Tariff No. 1. For the interconnection to BellSouth's network and access to BellSouth unbundled network elements, GNAPS may purchase 2-wire and 4-wire cross-connects as set forth in Exhibit A, and GNAPS may place within its Virtual Collocation arrangements the telecommunications equipment set forth in Section 5.1. In the event physical Collocation Space was previously denied at a location due to technical reasons or space limitations, and that physical Collocation space has subsequently become available, GNAPS may transition its virtual collocation arrangements to physical

collocation arrangements and pay the appropriate non-recurring fees for physical collocation and for the rearrangement or reconfiguration of services terminated in the virtual collocation arrangement, as outlined in the appropriate BellSouth tariffs. In the event that BellSouth knows when additional space for physical collocation may become available at the location requested by GNAPS, such information will be provided to GNAPS in BellSouth's written denial of physical collocation. To the extent that (i) physical Collocation Space becomes available to GNAPS within 180 calendar days of BellSouth's written denial of GNAPS's request for physical collocation, and (ii) GNAPS was not informed in the written denial that physical collocation space would become available within such 180 calendar days, then GNAPS may transition its virtual collocation arrangement to a physical collocation arrangement and will receive a credit for any nonrecurring charges previously paid for such virtual collocation. GNAPS must arrange with a BellSouth Certified Supplier for the relocation of equipment from its virtual Collocation Space to its physical Collocation Space and will bear the cost of such relocation.

- 6.12 <u>Cancellation</u>. If, at anytime, GNAPS cancels its order for the Collocation Space(s), GNAPS will reimburse BellSouth for any expenses incurred up to the date that written notice of the cancellation is received. In no event will the level of reimbursement under this paragraph exceed the maximum amount GNAPS would have otherwise paid for work undertaken by BellSouth if no cancellation of the order had occurred.
- 6.13 <u>Licenses.</u> GNAPS, at its own expense, will be solely responsible for obtaining from governmental authorities, and any other appropriate agency, entity, or person, all rights, privileges, and licenses necessary or required to operate as a provider of telecommunications services to the public or to occupy the Collocation Space.

7. Rates and Charges

- 7.1 <u>Non-recurring Fees</u>. In addition to the Application Fee referenced in Section 6, preceding, GNAPS shall remit payment of a Cable Installation Fee and one-half (1/2) of the estimated Space Preparation Fee, as applicable, coincident with submission of a Bona Fide Firm Order. The estimated Space Preparation Fee and the Cable Installation Fee shall be included in the Application Response. The outstanding balance of the actual Space Preparation Fee shall be due thirty (30) calendar days following GNAPS's receipt of a bill or invoice from BellSouth. Once the installation of the initial equipment arrangement is complete, a subsequent application fee may apply (as described in Section 6.2.2) if GNAPS requests a modification to the arrangement.
- 7.2 <u>Documentation</u>. Upon request following the receipt of a bill or invoice from BellSouth for the outstanding balance of the actual Space Preparation Fee, BellSouth shall provide documentation to establish the actual Space Preparation Fee. The Space Preparation Fee will be pro rated as prescribed in Section 6, preceding.

- 7.3 <u>Cable Installation</u>. Cable Installation Fee(s) are assessed per entrance fiber placed.
- 7,4 Floor Space. The floor space charge includes reasonable charges for lighting, HVAC, and other allocated expenses associated with maintenance of the Premises but does not include amperage necessary to power GNAPS's equipment. When the Collocation Space is enclosed, GNAPS shall pay floor space charges based upon the number of square feet so enclosed. When the Collocation Space is not enclosed, GNAPS shall pay floor space charges based upon the following floor space calculation: [(depth of the equipment lineup in which the rack is placed) + (0.5 x maintenance aisle depth) + (0.5 x wiring aisle depth)] X (width of rack and spacers). For purposes of this calculation, the depth of the equipment lineup shall consider the footprint of equipment racks plus any equipment overhang. BellSouth will assign unenclosed Collocation Space in conventional equipment rack lineups where feasible. In the event GNAPS's collocated equipment requires special cable racking, isolated grounding or other treatment which prevents placement within conventional equipment rack lineups, GNAPS shall be required to request an amount of floor space sufficient to accommodate the total equipment arrangement. Floor space charges are due beginning with the date on which BellSouth releases the Collocation Space for occupancy or on the date GNAPS first occupies the Collocation Space, whichever is sooner.
- 7.5 <u>Power</u>. BellSouth shall make available -48 Volt (-48V) DC power for GNAPS's Collocation Space at a BellSouth Power Board or BellSouth Batter Distribution Fuse Bay ("BDFB") at GNAPS's option within the Premises.
- 7.5.1 Recurring charges for -48V DC power will be assessed per ampere per month based upon the BellSouth Certified Supplier engineered and installed power feed fused ampere capacity. Rates include redundant feeder fuse positions (A&B) and common cable rack to GNAPS's equipment or space enclosure. When obtaining power from a BDFB, fuses and power cables (A&B) must be engineered (sized), and installed by GNAPS's BellSouth Certified Supplier. When obtaining power from a BellSouth power board, power cables (A&B) must be engineered (sized), and installed by GNAPS's BellSouth Certified power Supplier. GNAPS's BellSouth Certified Supplier must also provide a copy of the engineering power specification prior to the Commencement Date.
- 7.5.2 The non-recurring construction charge for construction of additional DC power plant or upgrade of the existing DC power plant in a Premises as a result of GNAPS's request to collocate in that Premises ("Power Plant Construction"), will be assessed per the nominal -48V DC ampere requirements specified by GNAPS on the physical collocation application. BellSouth reserves the right to monitor actual usage to verify accuracy of GNAPS's power requirements. GNAPS shall pay its pro-rated share of costs associated with the Power Plant Construction, including but not limited to, standby AC plant elements, DC power plant elements, and the BDFB, where applicable. If GNAPS does not require power feeders from a BDFB, the BDFB component will not be applied to the Power Plant Construction charge. If GNAPS

requires power feeders from both a BellSouth power board and a BellSouth BDFB, the Power Plant Construction charge will include all three components for the amount of nominal current fed from the BDFB, but will only include the standby AC and DC power plant components for the amount of nominal current fed from the power board. BellSouth shall comply with all BellCore (Telcordia) and ANSI Standards regarding power cabling, including BellCore (Telcordia) Network Equipment Building System (NEBS) StandardGR-63-CORE. The costs of Power Plant Construction shall be prorated and shared among all who benefit from that construction. GNAPS shall pay BellSouth one-half of its prorata share of the estimated Power Plant Construction costs prior to commencement of the work. GNAPS shall pay BellSouth the balance due (actual cost less one-half of the estimated cost) within thirty (30) calendar days of completion of the Power Plant Construction.

- If BellSouth has not previously invested in power plant capacity for collocation at a 7.5.3 specific site, GNAPS has the option to add its own dedicated power plant; provided, however, that such work shall be performed by a BellSouth Certified Supplier who shall comply with BellSouth's guidelines and specifications. Where the addition of GNAPS's dedicated power plant results in construction of a new power plant room, upon termination of this Agreement, GNAPS shall have the right to remove its equipment from the power plant room, but shall otherwise leave the room intact. GNAPS is responsible for contracting with a BellSouth Certified Supplier for power distribution feeder cable runs from a BellSouth BDFB or power board to GNAPS's equipment. When obtaining power from a BellSouth BDFB or miscellaneous fuse positions on a BellSouth power board, power cables must be engineered, furnished and installed by GNAPS using a BellSouth Certified power Supplier. Determination of the BellSouth BDFB or BellSouth power board as the power source will be made at BellSouth's sole, but reasonable, discretion. The BellSouth Certified Supplier contracted by GNAPS must provide BellSouth a copy of the engineering power specifications prior to the Commencement Date. BellSouth will provide the power feeder cable support structure between the BellSouth BDFB or power board and GNAPS's arrangement area. GNAPS shall contract a BellSouth Certified Supplier who will be responsible for the following: power cable support structure within GNAPS's arrangement; power cable feeds; terminations of cable. Any terminations at a BellSouth power board must be performed by a BellSouth Certified power Supplier. GNAPS shall comply with all applicable National Electric Code (NEC), BellSouth TR-73503, BellCore (Telcordia) and ANSI Standards regarding power cabling.
- 7.5.4 If GNAPS elects to install its own DC Power Plant, BellSouth shall provide AC power to feed GNAPS's DC Power Plant. Charges for AC power will be assessed per breaker ampere per month. Rates include the provision of commercial and standby AC power. When obtaining power from a BellSouth service panel, protection devices and power cables must be engineered (sized), and installed by GNAPS's BellSouth Certified Supplier except that BellSouth shall engineer and install protection devices and power cables for Adjacent Collocation. GNAPS's BellSouth Certified Supplier must also provide a copy of the engineering power specification prior to the Commencement Date. Charges for AC power shall be assessed pursuant to the rates

specified in Exhibit A. AC power voltage and phase ratings shall be determined on a per location basis. At GNAPS's option, GNAPS may arrange for AC power in an Adjacent Collocation arrangement from a retail provider of electrical power.

- 7.6 <u>Security Escort</u>. A security escort will be required whenever GNAPS or its approved agent desires access to the entrance manhole or must have access to the Premises after the one accompanied site visit allowed pursuant to Section 6.4.2 prior to completing BellSouth's Security Training requirements and/or prior to Space Acceptance. Rates for a security escort are assessed in one-half (1/2) hour increments according to the schedule appended hereto as Exhibit A.
- 7.7 Rate "True-Up". The Parties agree that the prices reflected as interim herein shall be "trued-up" (up or down) based on final prices either determined by further agreement or by final order, including any appeals, in a proceeding involving BellSouth before the regulatory authority for the state in which the services are being performed or any other body having jurisdiction over this Agreement (hereinafter "Commission"). Under the "true-up" process, the interim price for each service shall be multiplied by the volume of that service purchased to arrive at the total interim amount paid for that service ("Total Interim Price"). The final price for that service shall be multiplied by the volume purchased to arrive at the total final amount due ("Total Final Price"). The Total Interim Price shall be compared with the Total Final Price. If the Total Final Price is more than the Total Interim Price, GNAPS shall pay the difference to BellSouth. If the Total Final Price is less than the Total Interim Price, BellSouth shall pay the difference to GNAPS. Each Party shall keep its own records upon which a "true-up" can be based and any final payment from one Party to the other shall be in an amount agreed upon by the Parties based on such records. In the event of any disagreement as between the records or the Parties regarding the amount of such "true-up," the Parties agree that the Commission shall be called upon to resolve such differences.
- 7.8 <u>Other</u>. If no rate is identified in the contract, the rate for the specific service or function will be negotiated by the Parties upon request by either Party. Payment of all other charges under this Attachment shall be due thirty (30) calendar days after receipt of the bill (payment due date). GNAPS will pay a late payment charge of one and one-half percent (1-1/2%) assessed monthly on any balance which remains unpaid after the payment due date.

8. Insurance

- 8.1 GNAPS shall, at its sole cost and expense, procure, maintain, and keep in force insurance as specified in this Section 8 and underwritten by insurance companies licensed to do business in the states applicable under this Attachment and having a Best's Insurance Rating of A-.
- 8.2 GNAPS shall maintain the following specific coverage:

- 8.2.1 Commercial General Liability coverage in the amount of ten million dollars (\$10,000,000.00) or a combination of Commercial General Liability and Excess/Umbrella coverage totaling not less than ten million dollars (\$10,000,000.00). BellSouth shall be named as an Additional Insured on the Commercial General Liability policy as specified herein.
- 8.2.2 Statutory Workers Compensation coverage and Employers Liability coverage in the amount of one hundred thousand dollars (\$100,000.00) each accident, one hundred thousand dollars (\$100,000.00) each employee by disease, and five hundred thousand dollars (\$500,000.00) policy limit by disease.
- 8.2.3 All Risk Property coverage on a full replacement cost basis insuring all of GNAPS's real and personal property situated on or within BellSouth's Central Office location(s).
- 8.2.4 GNAPS may elect to purchase business interruption and contingent business interruption insurance, having been advised that BellSouth assumes no liability for loss of profit or revenues should an interruption of service occur.
- 8.3 The limits set forth in Section 8.2 above may be increased by BellSouth from time to time during the term of this Attachment upon thirty (30) days notice to GNAPS to at least such minimum limits as shall then be customary with respect to comparable occupancy of BellSouth structures.
- 8.4 All policies purchased by GNAPS shall be deemed to be primary and not contributing to or in excess of any similar coverage purchased by BellSouth. All insurance must be in effect on or before the date equipment is delivered to BellSouth's Premises and shall remain in effect for the term of this Attachment or until all GNAPS's property has been removed from BellSouth's Premises, whichever period is longer. If GNAPS fails to maintain required coverage, BellSouth may pay the premiums thereon and seek reimbursement of same from GNAPS.
- 8.5 GNAPS shall submit certificates of insurance reflecting the coverage required pursuant to this Section a minimum of ten (10) business days prior to the commencement of any work in the Collocation Space. Failure to meet this interval may result in construction and equipment installation delays. GNAPS shall arrange for BellSouth to receive thirty (30) business days' advance notice of cancellation from GNAPS's insurance company. GNAPS shall forward a certificate of insurance and notice of cancellation/non-renewal to BellSouth at the following address:

BellSouth Telecommunications, Inc. Attn.: Risk Management Coordinator 675 W. Peachtree Street Rm. 17H53 Atlanta, Georgia 30375

- 8.6 GNAPS must conform to recommendations made by BellSouth's fire insurance company to the extent BellSouth has agreed to, or shall hereafter agree to, such recommendations.
- 8.7 <u>Self-Insurance</u>. If GNAPS's net worth exceeds five hundred million dollars (\$500,000,000), GNAPS may elect to request self-insurance status in lieu of obtaining any of the insurance required in Sections 8.2.1 and 8.2.3. GNAPS shall provide audited financial statements to BellSouth thirty (30) days prior to the commencement of any work in the Collocation Space. BellSouth shall then review such audited financial statements and respond in writing to GNAPS in the event that self-insurance status is not granted to GNAPS. If BellSouth approves GNAPS for self-insurance, GNAPS shall annually furnish to BellSouth, and keep current, evidence of such net worth that is attested to by one of GNAPS's corporate officers. The ability to selfinsure shall continue so long as the GNAPS meets all of the requirements of this Section. If GNAPS subsequently no longer satisfies this Section, GNAPS is required to purchase insurance as indicated by Sections 8.2.1 and 8.2.3.
- 8.8 The net worth requirements set forth in Section 8.7 may be increased by BellSouth from time to time during the term of this Attachment upon thirty (30) days' notice to GNAPS to at least such minimum limits as shall then be customary with respect to comparable occupancy of BellSouth structures.
- 8.9 Failure to comply with the provisions of this Section will be deemed a material breach of this Attachment.

9. Mechanics Liens

9.1 If any mechanics lien or other liens shall be filed against property of either Party (BellSouth or GNAPS), or any improvement thereon by reason of or arising out of any labor or materials furnished or alleged to have been furnished or to be furnished to or for the other Party or by reason of any changes, or additions to said property made at the request or under the direction of the other Party, the other Party directing or requesting those changes shall, within thirty (30) business days after receipt of written notice from the Party against whose property said lien has been filed, either pay such lien or cause the same to be bonded off the affected property in the manner provided by law. The Party causing said lien to be placed against the property of the other shall also defend, at its sole cost and expense, on behalf of the other, any action, suit or proceeding which may be brought for the enforcement of such liens and shall pay any damage and discharge any judgment entered thereon.

10. Inspections

10.1 BellSouth shall conduct an inspection of GNAPS's equipment and facilities in the Collocation Space(s) prior to the activation of facilities between GNAPS's equipment and equipment of BellSouth. BellSouth may conduct an inspection if GNAPS adds

equipment and may otherwise conduct routine inspections at reasonable intervals mutually agreed upon by the Parties. BellSouth shall provide GNAPS with a minimum of forty-eight (48) hours or two (2) business days, whichever is greater, advance notice of all such inspections. All costs of such inspection shall be borne by BellSouth.

11. Security and Safety Requirements

- The security and safety requirements set forth in this section are as stringent as the 11.1 security requirements BellSouth maintains at its own premises either for their own employees or for authorized contractors. Only BellSouth employees, BellSouth Certified Contractors and authorized employees, authorized Guests, pursuant to Section 3.3, preceding, or authorized agents of GNAPS will be permitted in the BellSouth Premises. GNAPS shall provide its employees and agents with picture identification which must be worn and visible at all times while in the Collocation Space or other areas in or around the Premises. The photo Identification card shall bear, at a minimum, the employee's name and photo, and the GNAPS name. BellSouth reserves the right to remove from its premises any employee of GNAPS not possessing identification issued by GNAPS or who have violated any of BellSouth's policies as outlined in the CLEC Security Training documents. GNAPS shall hold BellSouth harmless for any damages resulting from such removal of its personnel from BellSouth premises. GNAPS shall be solely responsible for ensuring that any Guest of GNAPS is in compliance with all subsections of this Section 11.
- 11.1.1 GNAPS will be required, at its own expense, to conduct a statewide investigation of criminal history records for each GNAPS employee being considered for work on the BellSouth Premises, for the states/counties where the GNAPS employee has worked and lived for the past five years. Where state law does not permit statewide collection or reporting, an investigation of the applicable counties is acceptable.
- 11.1.2 GNAPS will be required to administer to their personnel assigned to the BellSouth Premises security training either provided by BellSouth, or meeting criteria defined by BellSouth.
- 11.1.3 GNAPS shall not assign to the BellSouth Premises any personnel with records of felony criminal convictions. GNAPS shall not assign to the BellSouth Premises any personnel with records of misdemeanor convictions, except for misdemeanor traffic violations, without advising BellSouth of the nature and gravity of the offense(s). BellSouth reserves the right to refuse building access to any GNAPS personnel who have been identified to have misdemeanor criminal convictions. Notwithstanding the foregoing, in the even that GNAPS chooses not to advise BellSouth of the nature and gravity of any misdemeanor conviction, GNAPS may, in the alternative, certify to BellSouth that it shall not assign to the BellSouth Premises any personnel with records of misdemeanor convictions (other than misdemeanor traffic violations).

- 11.1.4 For each GNAPS employee requiring access to a BellSouth Premises pursuant to this Attachment, GNAPS shall furnish BellSouth, prior to an employee gaining such access, a certification that the aforementioned background check and security training were completed. The certification will contain a statement that no felony convictions were found and certifying that the security training was completed by the employee. If the employee's criminal history includes misdemeanor convictions, GNAPS will disclose the nature of the convictions to BellSouth at that time. In the alternative, GNAPS may certify to BellSouth that it shall not assign to the BellSouth Premises any personnel with records of misdemeanor convictions other than misdemeanor traffic violations.
- 11.1.5 At BellSouth's request, GNAPS shall promptly remove from the BellSouth's Premises any employee of GNAPS BellSouth does not wish to grant access to its premises 1) pursuant to any investigation conducted by BellSouth or 2) prior to the initiation of an investigation in the event that an employee of GNAPS is found interfering with the property or personnel of BellSouth or another CLEC, provided that an investigation shall promptly be commenced by BellSouth.
- 11.2 Notification to BellSouth. BST reserves the right to interview GNAPS's employees, agents, or contractors in the event of wrongdoing in or around BellSouth's property or involving BellSouth's or another CLEC's property or personnel, provided that BellSouth shall provide reasonable notice to GNAPS's Security contact of such interview. GNAPS and its contractors shall reasonably cooperate with BellSouth's investigation into allegations of wrongdoing or criminal conduct committed by, witnessed by, or involving GNAPS's employees, agents, or contractors. Additionally, BellSouth reserves the right to bill GNAPS for all reasonable costs associated with investigations involving its employees, agents, or contractors if it is established and mutually agreed in good faith that GNAPS's employees, agents, or contractors are responsible for the alleged act. BellSouth shall bill GNAPS for BellSouth property which is stolen or damaged where an investigation determines the culpability of GNAPS's employees, agents, or contractors and where GNAPS agrees, in good faith, with the results of such investigation. GNAPS shall notify BellSouth in writing immediately in the event that the CLEC discovers one of its employees already working on the BellSouth premises is a possible security risk. Upon request of the other Party, the Party who is the employer shall discipline consistent with its employment practices, up to and including removal from the BellSouth Premises, any employee found to have violated the security and safety requirements of this section. GNAPS shall hold BellSouth harmless for any damages resulting from such removal of its personnel from BellSouth premises.
- 11.3 <u>Use of Supplies</u>. Unauthorized use of telecommunications equipment or supplies either Party, whether or not used routinely to provide telephone service (e.g. plug-in cards,) will be strictly prohibited and handled appropriately. Costs associated with such unauthorized use may be charged to the offending Party, as may be all associated investigative costs.

- 11.4 <u>Use of Official Lines</u>. Except for non-toll calls necessary in the performance of their work, neither Party shall use the telephones of the other Party on the BellSouth Premises. Charges for unauthorized telephone calls may be charged to the offending Party, as may be all associated investigative costs.
- 11.5 <u>Accountability</u>. Full compliance with the Security requirements of this section shall in no way limit the accountability of either Party to the other for the improper actions of its employees.

12. Destruction of Collocation Space

12.1 In the event a Collocation Space is wholly or partially damaged by fire, windstorm, tornado, flood or by similar causes to such an extent as to be rendered wholly unsuitable for GNAPS's permitted use hereunder, then either Party may elect within ten (10) business days after such damage, to terminate this Attachment, and if either Party shall so elect, by giving the other written notice of termination, both Parties shall stand released of and from further liability under the terms hereof. If the Collocation Space shall suffer only minor damage and shall not be rendered wholly unsuitable for GNAPS's permitted use, or is damaged and the option to terminate is not exercised by either Party, BellSouth covenants and agrees to proceed promptly without expense to GNAPS, except for improvements not the property of BellSouth, to repair the damage. BellSouth shall have a reasonable time within which to rebuild or make any repairs, and such rebuilding and repairing shall be subject to delays caused by storms, shortages of labor and materials, government regulations, strikes, walkouts, and causes beyond the control of BellSouth, which causes shall not be construed as limiting factors, but as exemplary only. GNAPS may, at its own expense, accelerate the rebuild of its collocated space and equipment provided however that a BellSouth Certified Contractor is used and the necessary space preparation has been completed. Rebuild of equipment must be performed by a BellSouth Certified Vendor. If GNAPS's acceleration of the project increases the cost of the project, then those additional charges will be incurred by GNAPS. Where allowed and where practical, GNAPS may erect a temporary facility while BellSouth rebuilds or makes repairs. In all cases where the Collocation Space shall be rebuilt or repaired, GNAPS shall be entitled to an equitable abatement of rent and other charges, depending upon the unsuitability of the Collocation Space for GNAPS's permitted use, until such Collocation Space is fully repaired and restored and GNAPS's equipment installed therein (but in no event later than thirty (30) business days after the Collocation Space is fully repaired and restored). Where GNAPS has placed an Adjacent Arrangement pursuant to section 3.4, GNAPS shall have the sole responsibility to repair or replace said Adjacent Arrangement provided herein. Pursuant to this section, BellSouth will restore the associated services to the Adjacent Arrangement.

13. Eminent Domain

13.1 If the whole of a Collocation Space or Adjacent Arrangement shall be taken by any public authority under the power of eminent domain, then this Attachment shall terminate with respect to such Collocation Space or Adjacent Arrangement as of the day possession shall be taken by such public authority and rent and other charges for the Collocation Space or Adjacent Arrangement shall be paid up to that day with proportionate refund by BellSouth of such rent and charges as may have been paid in advance for a period subsequent to the date of the taking. If any part of the Collocation Space or Adjacent Arrangement shall be taken under eminent domain, BellSouth and GNAPS shall each have the right to terminate this Attachment with respect to such Collocation Space or Adjacent Arrangement and declare the same null and void, by written notice of such intention to the other Party within ten (10) business days after such taking.

14. Nonexclusivity

14.1 GNAPS understands that this Attachment is not exclusive and that BellSouth may enter into similar agreements with other Parties. Assignment of space pursuant to all such agreements shall be determined by space availability and made on a first come, first served basis.

Version 1Q00:3/6/00

---- ·*

EXHIBIT A: BELLSOUTH/GNAPS RATES – ALABAMA PHYSICAL COLLOCATION

| USOC | Rate Element Description | Unit | Recurring Rate | Non-Recurring |
|-------|----------------------------------|-----------------------------|----------------|-----------------|
| | | | (RC) | Rate (NRC) |
| PE1BA | Application Fee | Per request | NA | \$7,124.00 |
| | | | | Disconnect |
| | | | | Charge \$1.73 |
| PEICA | Subsequent Application Fee (Note | Per request | NA | \$1,600.00 |
| | 1) | | | Minimum |
| PE1BB | Space Preparation Fee (Note 2) | | | |
| | Mechanical / HVAC* | Per ton (one ton minimum) | | \$2,400.00 |
| PE1SB | Ground Bar* | Per connection | | \$720.00 |
| PE1SC | Project Management* | Per arrangement | | \$1,675.00 |
| PEISD | Cable Racking / Fiber Duct | Per arrangement, sq. ft. | | ICB |
| PE1SE | Frame / Aisle Lighting | Per arrangement, sq. ft. | | ICB |
| PE1SG | Framework Ground Conductors | Per arrangement | | ICB |
| PEISH | Extraordinary Modifications | Per arrangement | | ICB |
| | Space Enclosure (Note 3) | | | |
| PE1BW | Welded Wire-mesh | Per first 100 sq. ft. | \$136.64 | NA |
| PE1CW | Welded Wire-mesh | Per add'l 50 sq. ft. | \$15.85 | NA |
| PE1PJ | Floor Space | Per sq. ft. | \$3.85 | NA |
| PE1BD | Cable Installation | Per cable | NA | \$2,335.00 |
| PE1PM | Cable Support Structure | Per entrance cable | \$23.23 | NA |
| | | | | |
| PE1PL | Power -48V DC Power | Per amp | \$7.14 | ICB |
| PEIFB | 120V AC Power single phase* | Per breaker amp | \$5.50 | ICB |
| PE1FD | 240V AC Power single phase* | Per breaker amp | \$11.00 | ICB |
| PEIFE | 120V AC Power three phase* | Per breaker amp | \$16.50 | ICB |
| PE1FG | 277 AC Power three phase* | Per breaker amp | \$38.20 | ICB |
| | Cross Connects (Note 4) | Per cross connect | | First/Add'l |
| PE1P2 | 2-wire | | \$.28 | \$30.76/\$29.40 |
| PE1P4 | 4-wire | | \$.56 | \$31.01/\$29.58 |
| PE1P1 | DS-1 | | \$2.14 | \$60.81/\$41.71 |
| PE1P3 | DS-3 | | \$38.63 | \$57.80/\$39.81 |

Rates marked with an asterisk (*) are interim and are subject to true-up

| | ALA | BAMA (continued) | | |
|--------|---|----------------------|----------------|-----------------|
| USOC | Rate Element Description | Unit | Recurring Rate | Non-Recurring |
| | | | (RC) | Rate (NRC) |
| | Cross Connects (continued) | Per cross connect | | First/Add'l |
| PE1F2 | 2-fiber | | \$12.10 | \$55.46/\$39.18 |
| PE1F4 | 4-fiber | | \$21.75 | \$66.71/\$50.43 |
| | | | | Disconnect |
| | | | | Charges |
| | | | | First/Add'l |
| | 2-wire | | | \$12.75/\$11.38 |
| | 4-wire | | | \$12.82/\$11.39 |
| | DS-1 | | | \$12.85/\$11.50 |
| | DS-3 | | | \$14.93/\$11.76 |
| | 2-fiber | | | \$16.83/\$13.27 |
| | 4-fiber | | | \$21.86/\$18.31 |
| | | | | |
| PEIES | Co-Carrier Cross-Connect (Note 5) Fiber Cable Support Structure, | Per linear ft. | \$0.06 | NA |
| Fiber | existing | I CI IMCAI IL. | 90.00 | |
| PEIDS | Copper or Coaxial Cable Support | Per linear ft. | \$0.03 | NA |
| Copper | Structure, existing | i ce inicat it. | ψ0.05 | 147 |
| (TBD) | Cable Support Structure | Per new construction | NA | ICB |
| (160) | Construction, new | Ter new construction | 1111 | 100 |
| | | | | |
| PEIAX | Security Access System Security | Per central office | \$52.00 | |
| | System* | | | |
| | New Access Card Activation* | Per card | | \$55.00 |
| PEIAA | Administrative change, existing | Per card | | \$35.00 |
| | card* | | | |
| PE1AR | Replace lost or stolen card* | Per card | | \$250.00 |
| PEISR | Space Availability Report* | Per premises | | \$550.00 |
| PEISK | Space Avanability Report | requested | | \$550.00 |
| | | requested | | |
| | POT Bay Arrangements | Per cross connect | | |
| | Prior to 6/1/99 | | | |
| PE1PE | 2-Wire Cross-Connect | | \$0.08 | NA |
| PE1PF | 4-Wire Cross-Connect | | \$0.17 | NA |
| PE1PG | DS1 Cross-Connect | | \$0.69 | NA |
| PEIPH | DS3 Cross-Connect | | \$4.74 | NA |
| PE1B2 | 2-Fiber Cross-Connect | | \$32.02 | NA |
| PE1B4 | 4-Fiber Cross-Connect | | \$40.48 | NA |

| | AL | ABAMA (continued) | | |
|-------|----------------------------------|------------------------------|------------------------|-----------------------------|
| USOC | Rate Element Description | Unit | Recurring Rate (RC) | Non-Recurring Rate (NRC) |
| AEH | Additional Engineering Fee (Note | Per request, First | | First/Add'l |
| | 6) | half hour/add'l half | | Basic Time |
| | | hour | | \$31.00/\$22.00 |
| | | | | Overtime |
| | | | | \$37.00/\$26.00 |
| | Security Escort | Per half hr/add'l half hr | | |
| PEIBT | Basic Time | | NA | \$43.47/\$25.82 |
| PE1OT | Overtime | | NA | \$55.25/\$32.79 |
| PE1PT | Premium Time | | NA | \$67.03/\$39.76 |

Note(s):

- N/A refers to rate elements which do not have a negotiated rate.
- (1) Subsequent Application Fee: BellSouth requires the submission of an Application Fee for modifications to an existing arrangement. However, when the modifications do not require BellSouth assessment related to expenditure of capital, BellSouth will assess the Subsequent Application Fee in lieu of the Application Fee. Proposed modifications that could result in assessment of a Subsequent Application Fee would cause BellSouth to analyze the following but are not limited to: floor loading changes, changes to HVAC requirements, power requirement changes which may result in a power plant upgrade, environmental or safety requirements, or equipment relocation. Should the Subsequent Application Fee not be included as part of this Attachment, GNAPS will be assessed the full Application Fee for all subsequent activity for completed arrangements.
- (2) Space Preparation Fee: The Space Preparation Fee is a one-time fee, assessed per arrangement, per location. It recovers the costs associated with the shared physical collocation area within a Premises, which include survey, engineering, design and modification costs for network, building and support systems. In the event GNAPS opts for non-enclosed space, the space preparation fee will be assessed based on the total floor space dedicated to GNAPS as prescribed in Section 7 of the Collocation Attachment.
- (3) Space Enclosure: The Space Enclosure Construction Fee is a monthly recurring fee, assessed per enclosure, per location with a one-hundred (100) square foot minimum enclosure. It recovers costs associated with providing an optional equipment arrangement enclosure, which include architectural and engineering fees, materials, and installation costs. The cost for additional square feet is applicable only when ordered with the first 100 square feet and must be requested in fifty (50) square foot increments. GNAPS may, at its option, arrange with a BellSouth Certified Contractor to construct the space enclosure in accordance with BellSouth's guidelines and specifications. In this event, the BellSouth Certified Contractor shall directly bill GNAPS for the space enclosure, and this fee shall not be applicable.

EXHIBIT A: BELLSOUTH/GNAPS RATES – ALABAMA PHYSICAL COLLOCATION (continued)

(4) Cross Connects: The charges for cross connects are for orders placed electronically. Cross connect elements may also be ordered manually for which there is an additional charge per element.

| | | Disconnect Charges |
|--------|--------------------|--------------------|
| | First / Additional | First / Additional |
| 2-wire | \$34.03 / \$32.67 | \$14.48 / \$13.11 |
| 4-wire | \$34.28 / \$32.85 | \$14.55 / \$13.12 |
| DS-1 | \$64.08 / \$44.98 | \$14.58 / \$13.23 |
| DS-3 | \$61.07 / \$43.08 | \$16.66 / \$13.49 |

- (5) Co-Carrier Cross-Connect: As stated in Section 1.2 of the Collocation Attachment, GNAPS may connect to other CLECs within the designated Premises in addition to, and not in lieu of, interconnection to BellSouth services and facilities. Where BellSouth must construct a cable rack structure to house the co-Carrier cross connection, construction charges will be applied on an individual case basis as described in Section 5.6.1 of the Collocation Attachment. BellSouth shall provide an estimate of these charges in the Application Response. Where an existing cable rack structure is in place and has sufficient capacity to accommodate the co-Carrier cross connection requested, the recurring charges as stated in this Exhibit A shall apply.
- (6) Additional Engineering Fee: BellSouth's additional engineering, and other labor costs associated with handling GNAPS-requested modifications to requests in progress or augmentations to existing arrangements shall be recovered as Additional Engineering charges, under provisions in BellSouth's F.C.C. Number 1 Tariff, Sections 13.1 and 13.2. Should Additional Engineering rates not be included, GNAPS agrees not to make changes to collocation arrangement after a Bona Fide Firm Order is submitted.

Version 1Q00:3/6/00

EXHIBIT A: BELLSOUTH/GNAPS RATES – FLORIDA PHYSICAL COLLOCATION

| USOC | Rate Element Description | Unit | Recurring Rate (RC) | Non-Recurring Rate (NRC) |
|-------|----------------------------------|-----------------------------|------------------------|-----------------------------|
| PE1BA | Application Fee | Per request | \$15.53 | \$3,248.00 |
| PEICA | Subsequent Application Fee (Note | Per request | NA | \$1,600.00 |
| | 1) | - | | Minimum |
| PEIBB | Space Preparation Fee (Note 2) | | | |
| | Mechanical / HVAC* | Per ton (one ton minimum) | | \$2,400.00 |
| PE1SB | Ground Bar* | Per connection | | \$720.00 |
| PE1SC | Project Management* | Per arrangement | | \$1,675.00 |
| PE1SD | Cable Racking / Fiber Duct | Per arrangement, sq. ft. | | ICB |
| PE1SE | Frame / Aisle Lighting | Per arrangement, sq. ft. | | ICB |
| PEIS | Framework Ground Conductors | Per arrangement | | ICB |
| PE1SH | Extraordinary Modifications | Per arrangement | | ICB |
| | Space Enclosure (Note 3) | | | |
| PE1BW | Wire Cage | Per first 100 sq. ft. | \$41.99 | NA |
| PEIBC | Gypsum Board Cage | Per first 100 sq. ft | \$84.10 | NA |
| PEIBF | Fire Rated Cage | Per first 100 sq. ft. | \$99.73 | NA |
| PE1CW | Wire Cage | Per add'l 50 sq. ft. | \$4.14 | NA |
| PE1CC | Gypsum Board Cage | Per add'l 50 sq. ft. | \$9.35 | NA |
| PE1CF | Fire Rated Cage | Per add'1 50 sq. ft. | \$11.30 | NA |
| PE1PJ | Floor Space | Per sq. ft. | \$4.25 | NA |
| PE1BD | Cable Installation | Per cable | \$2.77 | \$1,056.00 |
| | | | | |
| PE1PM | Cable Support Structure | | \$22.94 | NA |
| · | Power | | | |
| PEIPL | -48V DC Power | Per amp | \$6.95 | ICB |
| PE1FB | 120V AC Power single phase* | Per breaker amp | \$5.50 | ICB |
| PEIFD | 240V AC Power single phase* | Per breaker amp | \$11.00 | ICB |
| PE1FE | 120V AC Power three phase* | Per breaker amp | \$16.50 | ICE |
| PEIFG | 277 AC Power three phase* | Per breaker amp | \$38.20 | ICE |
| | Cross Connects (Note 4) | Per cross connect | | |
| PE1P2 | 2-wire | | \$.0524 | \$11.57 |
| PE1P4 | 4-wire | | \$.0524 | \$11.57 |

Rates marked with an asterisk (*) are interim and are subject to true-up

| | FLC | RIDA (continued) | | |
|-----------------|---|---------------------------------------|------------------------|-----------------------------|
| USOC | Rate Element Description | Unit | Recurring Rate (RC) | Non-Recurring Rate (NRC) |
| | Cross Connects (continued) | Per cross connect | | |
| PE11S | DS-1/DCS | | \$8.085 | \$69.64 |
| PE1P1 | DS-1/DSX | | \$.4110 | \$69.64 |
| PE13S | DS-3/DCS | | \$56.97 | \$528.00 |
| PE13X | DS-3/DSX | | \$10.06 | \$528.00 |
| PE1F2 | Optical Cross Connects | | \$6.46 | \$2,431.00 |
| | Co-Carrier Cross-Connect (Note 5) | | | |
| PE1ES Fiber | Fiber Cable Support Structure, existing | Per linear ft. | \$0.06 | NA |
| PEIDS | Copper or Coaxial Cable Support | Per linear ft. | \$0.03 | NA |
| Copper (TBD) | Structure, existing Cable Support Structure Construction, new | Per new construction | NA | ICB |
| PEIAX | Security Access System Security System* | Per premises | \$52.00 | |
| PE1AA | New Access Card Activation* Administrative change, existing card* | Per request 5 cards Per card | NA | \$85.12 \$35.00 |
| PEIAR | Replace lost or stolen card* | Per card | | \$250.00 |
| PEISR | Space Availability Report* | Per premises requested | | \$550.00 |
| | POT Bay (Note 6) | | NA | NA |
| AEH | Additional Engineering Fee (Note | Per request, First | | First/Add' |
| | 7) | half hour/add'l half | | Basic Time |
| | | hour | | \$31.00/\$22.00 |
| | | | | Overtime |
| | · · · · · · · · · · · · · · · · · · · | · · · · · · · · · · · · · · · · · · · | | \$37.00/\$26.00 |
| | Security Escort | Per ¹ / ₄ hour | 1 | |
| PEIBT | Basic Time | | NA | \$10.89 |
| PEIOT | Overtime | | NA | \$13.64 |
| PE1PT | Premium Time | | NA | \$16.40 |

ж. ·[·]

EXHIBIT A: BELLSOUTH/GNAPS RATES – FLORIDA PHYSICAL COLLOCATION (continued)

Note(s):

- N/A refers to rate elements which do not have a negotiated rate.
- (1) Subsequent Application Fee: BellSouth requires the submission of an Application Fee for modifications to an existing arrangement. However, when the modifications do not require BellSouth to expend capital, BellSouth will assess the Subsequent Application Fee in lieu of the Application Fee. Proposed modifications that could result in assessment of a Subsequent Application Fee would cause BellSouth to analyze the following but are not limited to: floor loading changes, changes to HVAC requirements, power requirement changes which may result in a power plant upgrade, environmental or safety requirements, or equipment relocation. Should the Subsequent Application Fee not be included as part of this Attachment, GNAPS will be assessed the full Application Fee for all subsequent activity for completed arrangements.
- (2) Space Preparation Fee: The Space Preparation Fee is a one-time fee, assessed per arrangement, per location. It recovers costs associated with the shared physical collocation area within a Premises, which include survey, engineering, design and modification costs for network, building and support systems. BellSouth will pro rate the total shared space preparation costs among the collocators at each location based on the amount of square footage occupied by each collocator. This charge may vary depending on the location and type of arrangement requested.
- (3) Space Enclosure Fee: The Space Enclosure Construction Fee is a monthly recurring fee, assessed per enclosure, per location with a one-hundred (100) square foot minimum enclosure. It recovers costs associated with providing an optional equipment arrangement enclosure, which include architectural and engineering fees, materials, and installation costs. The cost for additional square feet is applicable only when ordered with the first 100 square feet and must be requested in fifty (50) square foot increments. GNAPS may, at its option, arrange with a BellSouth Certified Contractor to construct the space enclosure in accordance with BellSouth's guidelines and specifications. In this event, the BellSouth Certified Contractor shall directly bill GNAPS for the space enclosure, and this fee shall not be applicable.
- (4) Cross Connects: Rates shown are the equivalent per cross connect rates based on the Florida PSC Ordered rates as follows:

| Cross Connects | Per Cross Connect | <u>RC</u> | <u>NRC</u> |
|------------------------|--------------------|-----------|------------|
| 2-wire | Per 100 X-Connects | \$5.24 | \$1,157.00 |
| 4-wire | Per 100 X-Connects | \$5.24 | \$1,157.00 |
| DS-1/DCS | Per 28 X-Connects | \$226.39 | \$1,950.00 |
| DS-1/DSX | Per 28 X-Connects | \$11.51 | \$1,950.00 |
| DS-3/DCS | Per Cross Connect | \$56.97 | \$ 528.00 |
| DS-3/DSX | Per Cross Connect | \$10.06 | \$528.00 |
| Optical Cross Connects | Per Cross Connect | \$6.46 | \$2,431.00 |

EXHIBIT A: BELLSOUTH/GNAPS RATES – FLORIDA PHYSICAL COLLOCATION (continued)

- (5) Co-Carrier Cross-Connect. As stated in Section 5 of the Collocation Attachment, GNAPS may connect to other CLECs within the designated Premises in addition to, and not in lieu of, interconnection to BellSouth services and facilities. Where BellSouth must construct a cable rack structure to house the direct connection, construction charges will be applied on an individual case basis as described in Section 5.6.1 of the Collocation Attachment. BellSouth shall provide an estimate of these charges in the Application Response. Where an existing cable rack structure is in place and has sufficient capacity to accommodate the direct connection requested, the recurring charges as stated in this Exhibit A shall apply.
- (6) POT Bays: BellSouth's Florida specific rates were established in the Florida Public Service Commission Docket No. 960833. The Commission did not set permanent rates for <u>POT</u> <u>Bays</u>, given the assumption by the Parties to the Proceeding that they will always provide their own POT Bays. It will be necessary for GNAPS to provide its own POT Bays per BellSouth specifications and provide the necessary information from which BellSouth can inventory.
- (7) Additional Engineering Fee: BellSouth's additional engineering, and other labor costs associated with handling GNAPS-requested modifications to requests in progress or augmentations to existing arrangements shall be recovered as Additional Engineering charges, under provisions in BellSouth's F.C.C. Number 1 Tariff, Sections 13.1 and 13.2. Should Additional Engineering rates not be included, GNAPS agrees not to make changes to collocation arrangement after a Bona Fide Firm Order is submitted.

Version 1Q00:3/6/00

EXHIBIT A: BELLSOUTH/GNAPS RATES – GEORGIA PHYSICAL COLLOCATION

| USOC | <u>ked with an asterisk (*) are int</u> Rate Element Description | Unit | Recurring Rate (RC) | Non-Recurring Rate (NRC) |
|-----------------|---|-----------------------|------------------------|-----------------------------|
| PEIBA | Application Fee | Per request | NA | \$3,850.00 |
| PE1CA | Subsequent Application Fee (Note 1) | Per request | NA | \$1,600.00 Minimum |
| PE1BB | Space Preparation Fee (Note 2) | Per sa. ft. | NA | \$100.00 |
| | Space Enclosure (Note 3) | | . : | |
| PE1BW | Welded Wire-mesh | Per first 100 sq. ft. | \$170.64 | NA |
| PEICW | Welded Wire-mesh | Per add'l 50 sq. ft. | \$17.33 | NA |
| | Floor Space | | | |
| PE1PJ | Zone A | Per sq. ft. | \$7.50 | NA |
| PEIPK | Zone B | Per sq. ft. | \$6.75 | NA |
| DEIDD | Cable Installation | Per cable | NA | \$2,750.00 |
| PEIBD | Cable Installation | Per cable | | |
| PE1PM | Cable Support Structure | Per entrance cable | \$13.35 | NA |
| | Power | | | <u> </u> |
| PE1PL | -48V DC Power | Per amp | \$5.00 | ICI |
| PE1FB | 120V AC Power single phase* | Per breaker amp | \$5.50 | ICI |
| PE1FD | 240V AC Power single phase* | Per breaker amp | \$11.00 | ICI |
| PE1FE | 120V AC Power three phase* | Per breaker amp | \$16.50 | ICI |
| PE1FG | 277 AC Power three phase* | Per breaker amp | \$38.20 | ICI |
| | Cross Connects | Per cross connect | | First/Add' |
| PE1P2 | 2-wire | | \$0.30 | \$12.60/\$12.6 |
| PE1P4 | 4-wire | | \$0.50 | \$12.60/\$12.6 |
| PE1P1 | DS-1 | | \$8.00 | \$155.00/\$27.0 |
| PE1P3 | DS-3 | | \$72.00 | \$155.00/\$27.0 |
| PE1F2 | 2-fiber | | \$15.64 | \$41.56/\$29.8 |
| PE1F4 | 4-fiber | | \$28.11 | \$50.53/\$38.7 |
| | Co-Carrier Cross-Connect (Note 4) | | | |
| PE1ES | Fiber Cable Support Structure, | Per linear ft. | \$0.06 | N |
| Fiber | existing | Per linear ft. | ድስ ስን | N |
| PE1DS | Copper or Coaxial Cable Support | Fer inear It. | \$0.03 | IN. |
| Copper (TBD) | Structure, existing Cable Support Structure | Per new construction | NA | IC |

| | | ORGIA (continued) | | NT |
|-------|--|--------------------------------|------------------------|-----------------------------|
| USOC | Rate Element Description | Unit | Recurring Rate (RC) | Non-Recurring Rate (NRC) |
| PEIAX | Security Access System Security System* | Per premises | \$52.00 | |
| | New Access Card Activation* | Per card | | \$55.00 |
| PE1AA | Administrative change, existing card* | Per card | | \$35.00 |
| PEIAR | Replace lost or stolen card* | Per card | | \$250.00 |
| PEISR | Space Availability Report* | Per premises requested | | \$550.00 |
| | POT Bay Arrangements | Per cross-connect | | |
| | Prior to 6/1/99 | | | |
| PE1PE | 2-Wire Cross-Connect | | \$0.40 | NA |
| PE1PF | 4-Wire Cross-Connect | | \$1.20 | NA |
| PE1PG | DS1 Cross-Connect | | \$1.20 | NA |
| PE1PH | DS3 Cross-Connect | | \$8.00 | NA |
| PE1B2 | 2 Fiber Cross-Connect | | \$38.79 | NA |
| PE1B4 | 4 Fiber Cross-Connect | | \$52.31 | NA |
| AEH | Additional Engineering Fee (Note | Per request, First | | First/Add'l |
| | 5) | half hour/add'l half | | Basic Time |
| | | hour | | \$31.00/\$22.00 |
| | | | | Overtime |
| | - | | | \$37.00/\$26.00 |
| | Security Escort | Per half hr./Add'l half hr. | | |
| PE1BT | Basic Time | | NA | \$41.00/\$25.00 |
| PE1OT | Overtime | | NA | \$48.00/\$30.00 |
| PEIPT | Premium Time | | NA | \$55.00/\$35.00 |

Note(s)

N/A refers to rate elements which do not have a negotiated rate.

(1) Subsequent Application Fee: BellSouth requires the submission of an Application Fee for modifications to an existing arrangement. However, when the modifications do not require BellSouth to expend capital, BellSouth will assess the Subsequent Application Fee in lieu of the Application Fee. Proposed modifications that could result in assessment of a Subsequent Application Fee would cause BellSouth to analyze the following but are not limited to: floor loading changes, changes to HVAC requirements, power requirement changes which may result in a power plant upgrade, environmental or safety requirements, or equipment relocation. Should the Subsequent Application Fee not be included as part of this Attachment, GNAPS will be assessed the full Application Fee for all subsequent activity for completed arrangements.

EXHIBIT A: BELLSOUTH/GNAPS RATES – GEORGIA PHYSICAL COLLOCATION (continued)

- (2) Space Preparation Fee: The Space Preparation Fee is a one-time fee, assessed per arrangement, per location. It recovers a portion of costs associated with the shared physical collocation area within a Premises, which include survey, engineering, design and modification costs for network, building and support systems. This is a set fee of \$100 per square foot as established by the Georgia Public Service Commission Order in Docket No. 7061-U. In the event GNAPS opts for non-enclosed space, the space preparation fee will be assessed based on the total floor space dedicated to GNAPS as prescribed in Section 7 of the Collocation Attachment.
- (3) Space Enclosure Fee: The Space Enclosure Construction Fee is a one-time fee, assessed per enclosure, per location with a one-hundred (100) square foot minimum enclosure. It recovers costs associated with providing an optional equipment arrangement enclosure, which include architectural and engineering fees, materials, and installation costs. The cost for additional square feet is applicable only when ordered with the first 100 square feet and must be requested in fifty (50) square foot increments. GNAPS may, at its option, arrange with a BellSouth Certified Contractor to construct the space enclosure in accordance with BellSouth's guidelines and specifications. In this event, the BellSouth Certified Contractor shall directly bill GNAPS for the space enclosure, and this fee shall not be applicable.
- (4) Co-Carrier Cross-Connect. As stated in Section 5 of the Collocation Attachment, GNAPS may connect to other CLECs within the designated Premises in addition to, and not in lieu of, interconnection to BellSouth services and facilities. Where BellSouth must construct a cable rack structure to house the co-Carrier cross connection, construction charges will be applied on an individual case basis as described in Section 5.6.1 of the Collocation Attachment. BellSouth shall provide an estimate of these charges in the Application Response. Where an existing cable rack structure is in place and has sufficient capacity to accommodate the co-Carrier cross-connection requested, the recurring charges as stated in this Exhibit A shall apply.
- (5) Additional Engineering Fee: BellSouth's additional engineering, and other labor costs associated with handling GNAPS-requested modifications to requests in progress or augmentations to existing arrangements shall be recovered as Additional Engineering charges, under provisions in BellSouth's F.C.C. Number 1 Tariff, Sections 13.1 and 13.2. Should Additional Engineering rates not be included, GNAPS agrees not to make changes to collocation arrangement after a Bona Fide Firm Order is submitted.

EXHIBIT A: BELLSOUTH/GNAPS RATES – KENTUCKY PHYSICAL COLLOCATION

| USOC | Rate Element Description | Unit | Recurring Rate (RC) | Non-Recurring Rate (NRC) |
|-------|--|---------------------------------------|------------------------|-----------------------------|
| PE1BA | Application Fee | Per request | NA | \$9,926.72 |
| | | | | <u> </u> |
| PE1CA | Subsequent Application Fee (Note | Per request | NA | \$1,600.00 |
| | 1) | | | Minimum |
| PE1BB | Space Preparation Fee (Note 2) | | | |
| | Mechanical / HVAC* | Per ton (one ton | | \$2,400.00 |
| | | minimum) | | |
| PEISB | Ground Bar* | Per connection | | \$720.00 |
| PE1SC | Project Management* | Per arrangement | | \$1,675.00 |
| PEISD | Cable Racking / Fiber Duct | Per arrangement, sq. | | ICB |
| | | ft. | | |
| PEISE | Frame / Aisle Lighting | Per arrangement, sq. | | ICB |
| | | ft. | | |
| PEIS | Framework Ground Conductors | Per arrangement | | ICB |
| PE1SH | Extraordinary Modifications | Per arrangement | | ICB |
| | Correct De La contraction (All 4 contractions) | · · · · · · · · · · · · · · · · · · · | | |
| DETDU | Space Enclosure (Note 3) Welded Wire-mesh | Des Cast 100 av. 0 | ¢201.02 | NT 4 |
| PE1BW | | Per first 100 sq. ft. | \$201.02 | NA |
| PEICW | Welded Wire-mesh | Per add'l 50 sq. ft. | \$20.42 | NA |
| PE1PJ | Floor Space | Per sq. ft. | \$5.00 | NA |
| PEIBD | Cable Installation | Per cable | NA | \$2,327.08 |
| PE1PM | Cable Support Structure | Per entrance cable | \$24.23 | NA |
| | Power | | | |
| PE1PL | -48V DC Power | Per amp | \$7.68 | ICB |
| PEIFB | 120V AC Power single phase* | Per breaker amp | \$5.50 | ICB |
| PE1FD | 240V AC Power single phase* | Per breaker amp | \$11.00 | ICB |
| PE1FE | 120V AC Power three phase* | Per breaker amp | \$16.50 | ICB |
| PE1FG | 277 AC Power three phase* | Per breaker amp | \$38.20 | ICB |
| | Cross Connects | Per cross connect | | First/Add'l |
| PE1P2 | 2-wire | | \$0.31 | \$54.21/\$51.07 |
| PEIP4 | 4-wire | | \$0.62 | \$54.23/\$50.96 |
| PE1P1 | DS-1 | | \$1.92 | \$99.23/\$69.15 |
| PE1P3 | DS-3 | | \$39.94 | \$97.48/\$66.90 |
| PE1F2 | 2-fiber | | \$15.64 | \$41.56/\$29.82 |
| PE1F4 | 4-fiber | | \$28.11 | \$50.53/\$38.78 |

Rates marked with an asterisk (*) are interim and are subject to true-up.

| USOC | Rate Element Description | TUCKY (continued) Unit | Recurring Rate | Non-Recurring |
|--------------|-----------------------------------|---------------------------|---------------------------------------|-----------------|
| | | | (RC) | Rate (NRC) |
| DELEG | Co-Carrier Cross-Connect (Note 4) | Per linear ft. | \$0.06 | N 1.4 |
| PE1ES | Fiber Cable Support Structure, | Per linear n. | 30.00 | NA |
| Fiber | existing | Den linnen A | ¢0.02 | |
| PE1DS | Copper or Coaxial Cable Support | Per linear ft. | \$0.03 | NA |
| Copper | Structure, existing | Den neuro e en star etien | | ICE |
| (TBD) | Cable Support Structure | Per new construction | NA | IC E |
| | Construction, new | | | |
| PEIAX | Security Access System Security | Per premises | \$52.00 | |
| | System* | T or promuodo | | |
| | New Access Card Activation | Per card | | \$55.00 |
| PE1AA | Administrative change, existing | Per card | | \$35.0 |
| | card | | | |
| PEIAR | Replace lost or stolen card | Per card | | \$250.00 |
| | | | | |
| PEISR | Space Availability Report | Per premises | | \$550.0 |
| | | requested | | |
| | | | · · · · · · · · · · · · · · · · · · · | |
| | POT Bay Arrangements | Per cross-connect | | |
| | Prior to 6/1/99 | | | |
| PEIPE | 2-Wire Cross-Connect | | \$0.06 | NA |
| PE1PF | 4-Wire Cross-Connect | | \$0.15 | NA |
| PE1PG | DS1 Cross-Connect | | \$0.58 | NA |
| PE1PH | DS3 Cross-Connect | | \$4.51 | NA |
| PE1B2 | 2 Fiber Cross-Connect | | \$38.79 | NA |
| PE1B4 | 4 Fiber Cross-Connect | | \$52.31 | NA |
| | Security Escort | Per half hr./Add'l | | |
| | Security Escore | half hr. | | |
| PE1BT | Basic Time | Mart III. | NA | \$56.09/\$31.99 |
| PEIOT | Overtime | | NA | \$67.75/\$39.0 |
| PEIPT | Premium Time | | NA | \$79.41/\$46.0 |
| <u>reiri</u> | | | | φ//.+1/φ+0.0 |
| AEH | Additional Engineering Fee (Note | Per request, first half | | First/Add' |
| | 5) | hr/add'l half hr. | | Basic Tim |
| | -, | | | \$31.00/\$22.0 |
| | | | | Overtim |
| | | | | \$37.00/\$26.0 |

EXHIBIT A: BELLSOUTH/GNAPS RATES – KENTUCKY PHYSICAL COLLOCATION (continued)

Note(s):

N/A refers to rate elements which do not have a negotiated rate.

- (1) Subsequent Application Fee: BellSouth requires the submission of an Application Fee for modifications to an existing arrangement. However, when the modifications do not require BellSouth to expend capital, BellSouth will assess the Subsequent Application Fee in lieu of the Application Fee. Proposed modifications that could result in assessment of a Subsequent Application Fee would cause BellSouth to analyze the following but are not limited to: floor loading changes, changes to HVAC requirements, power requirement changes which may result in a power plant upgrade, environmental or safety requirements, or equipment relocation. Should the Subsequent Application Fee not be included as part of this Attachment, GNAPS will be assessed the full Application Fee for all subsequent activity for completed arrangements.
- (2) Space Preparation Fee: The Space Preparation Fee is a one-time fee, assessed per arrangement, per location. It recovers the costs associated with the shared physical collocation area within a Premises, which include survey, engineering, design and modification costs for network, building and support systems. In the event GNAPS opts for non-enclosed space, the space preparation fee will be assessed based on the total floor space dedicated to GNAPS as prescribed in Section 7 of the Collocation Attachment.
- (3) Space Enclosure Fee: The Space Enclosure Construction Fee is a one-time fee, assessed per enclosure, per location with a one-hundred (100) square foot minimum enclosure. It recovers costs associated with providing an optional equipment arrangement enclosure, which include architectural and engineering fees, materials, and installation costs. The cost for additional square feet is applicable only when ordered with the first 100 square feet and must be requested in fifty (50) square foot increments. GNAPS may, at its option, arrange with a BellSouth Certified Contractor to construct the space enclosure in accordance with BellSouth's guidelines and specifications. In this event, the BellSouth Certified Contractor shall directly bill GNAPS for the space enclosure, and this fee shall not be applicable.
- (4) Co-Carrier Cross-Connect. As stated in Section 5 of the Collocation Attachment, GNAPS may connect to other CLECs within the designated Premises in addition to, and not in lieu of, interconnection to BellSouth services and facilities. Where BellSouth must construct a cable rack structure to house the co-Carrier cross-connection, construction charges will be applied on an individual case basis as described in Section 5.6.1 of the Collocation Attachment. BellSouth shall provide an estimate of these charges in the Application Response. Where an existing cable rack structure is in place and has sufficient capacity to accommodate the co-Carrier cross-connection requested, the recurring charges as stated in this Exhibit A shall apply.

EXHIBIT A: BELLSOUTH/GNAPS RATES – KENTUCKY PHYSICAL COLLOCATION (continued)

(5) Additional Engineering Fee: BellSouth's additional engineering, and other labor costs associated with handling GNAPS-requested modifications to requests in progress or augmentations to existing arrangements shall be recovered as Additional Engineering charges, under provisions in BellSouth's F.C.C. Number 1 Tariff, Sections 13.1 and 13.2. Should Additional Engineering rates not be included, GNAPS agrees not to make changes to collocation arrangement after a Bona Fide Firm Order is submitted.

Version 1Q00:3/6/00

EXHIBIT A: BELLSOUTH/GNAPS RATES – LOUISIANA PHYSICAL COLLOCATION

| USOC | Rate Element Description | Unit | Recurring Rate | Non-Recurring |
|---------|----------------------------------|-----------------------------|----------------|--|
| | | | (RC) | Rate (NRC) |
| PEIBA | Application Fee | Per request | NA | \$4,910.00 |
| PEICA | Subsequent Application Fee (Note | Per request | NA | \$1,600.00 |
| | 1) | | | Minimum |
| PEIBB | Space Preparation Fee (Note 2) | | | |
| | Mechanical / HVAC* | Per ton (one ton minimum) | | \$2,400.00 |
| PEISB | Ground Bar* | Per connection | | \$720.00 |
| PE1SC | Project Management* | Per arrangement | | \$1,675.00 |
| PE1SD | Cable Racking / Fiber Duct | Per arrangement, sq. ft. | | ICB |
| PEISE | Frame / Aisle Lighting | Per arrangement, sq. ft. | | ICB |
| PE1S | Framework Ground Conductors | Per arrangement | | ICB |
| PEISH | Extraordinary Modifications | Per arrangement | | ICB |
| | Space Enclosure (Note 3) | | | ······································ |
| PE1BW | Welded Wire-mesh | Per first 100 sq. ft. | \$197.55 | NA |
| PEICW | Welded Wire-mesh | Per add'l 50 sq. ft. | \$20.07 | NA |
| | | | | |
| PE1PJ | Floor Space | Per sq. ft. | \$4.01 | NA |
| PE1BD | Cable Installation | Per cable | NA | \$1,706.00 |
| | | | | Disconnect charge \$36.00 |
| <u></u> | | | 004.05 | |
| PEIPM | Cable Support Structure | Per entrance cable | \$24.05 | NA |
| | Power | - | 0.7.1.5 | |
| PEIPL | -48V DC Power | Per amp | \$7.15 | ICB |
| PE1FB | 120V AC Power single phase* | Per breaker amp | \$5.50 | ICB |
| PE1FD | 240V AC Power single phase* | Per breaker amp | \$11.00 | ICB |
| PE1FE | 120V AC Power three phase* | Per breaker amp | \$16.50 | ICB |
| PE1FG | 277 AC Power three phase* | Per breaker amp | \$38.20 | ICB |
| | Cross Connects (Note 4) | Per cross connect | | First/Add'l |
| PE1P2 | 2-wire | | \$0.26 | \$23.04/\$22.11 |
| PE1P4 | 4-wire | | \$0.52 | \$23.23/\$22.24 |
| PEIPI | DS-1 | | \$2.03 | \$43.61/\$30.60 |
| PE1P3 | DS-3 | | \$36.27 | \$41.46/\$29.20 |

Rates marked with an asterisk (*) are interim and are subject to true-up.

| | LOUISIANA (continued) | | | | |
|----------------|--|----------------------|------------------------|-----------------------------|--|
| USOC | Rate Element Description | Unit | Recurring Rate (RC) | Non-Recurring Rate (NRC) | |
| | Cross Connects (continued) | Per cross connect | | First/Add'l | |
| PE1F2 | 2-fiber | | \$19.13 | \$41.07/\$29.63 | |
| PE1F4 | 4-fiber | | \$34.38 | \$49.81/\$38.37 | |
| | | | | Disconnect | |
| | | | | Charges | |
| | | | | First/Add'l | |
| | 2-wire | | | \$9.48/\$8.54 | |
| | 4-wire | | | \$9.53/\$8.55 | |
| | DS-1 | | | \$9.56/\$8.63 | |
| | DS-3 | | | \$11.06/\$8.86 | |
| | 2-fiber | | | \$12.84/\$10.29 | |
| | 4-fiber | | | \$16.75/\$14.20 | |
| | Co-Carrier Cross-Connect (Note 5) | | | | |
| PE1ES Fiber | Fiber Cable Support Structure, existing | Per linear ft. | \$0.06 | NA | |
| PEIDS | Copper or Coaxial Cable Support | Per linear ft. | \$0.03 | NA | |
| Copper | Structure, existing | | | | |
| (TBD) | Cable Support Structure Construction, new | Per new construction | NA | ICB | |
| PEIAX | Security Access System Security | Per premises | \$52.00 | | |
| | System* | - | | | |
| | New Access Card Activation* | Per card | | \$55.00 | |
| PE1AA | Administrative change, existing card* | Per card | | \$35.00 | |
| PEIAR | Replace lost or stolen card | Per card | | \$250.00 | |
| PEISR | Space Availability Report* | Per premises | | \$550.00 | |
| : | | requested | | | |
| | POT Bay Arrangements Prior to 6/1/99 | Per cross-connect | | | |
| PE1PE | 2-Wire Cross-Connect | | \$0.0776 | NA | |
| PE1PF | 4-Wire Cross-Connect | | \$0.1552 | NA | |
| PE1PG | DS1 Cross-Connect | | \$0.6406 | NA | |
| PEIPH | DS3 Cross-Connect | | \$4.75 | NA | |
| PE1B2 | 2 Fiber Cross-Connect | | \$47.44 | NA | |
| PE1B4 | 4 Fiber-Cross-Connect | | \$63.97 | NA | |

| | LOUISIANA (continued) | | | | | | |
|-------|----------------------------------|--------------------------------|------------------------|-----------------------------|--|--|--|
| USOC | Rate Element Description | Unit | Recurring Rate (RC) | Non-Recurring Rate (NRC) | | | |
| | Security Escort | Per half hr./Add'l half hr. | | | | | |
| PEIBT | Basic Time | | NA | \$32.35/\$19.95 | | | |
| PEIOT | Overtime | | NA | \$40.50/\$25.00 | | | |
| PE1PT | Premium Time | | NA | \$48.66/\$30.05 | | | |
| AEH | Additional Engineering Fee (Note | Per request, first half | | First/Add'l | | | |
| | 6) | hr/add'l half hr. | | Basic Time | | | |
| | | | | \$31.00/\$22.00 | | | |
| | | | | Overtime | | | |
| | | | | \$37.00/\$26.00 | | | |

Note(s):

N/A refers to rate elements which do not have a negotiated rate.

- (1) Subsequent Application Fee: BellSouth requires the submission of an Application Fee for modifications to an existing arrangement. However, when the modifications do not require BellSouth to expend capital, BellSouth will assess the Subsequent Application Fee in lieu of the Application Fee. Proposed modifications that could result in assessment of a Subsequent Application Fee would cause BellSouth to analyze the following but are not limited to: floor loading changes, changes to HVAC requirements, power requirement changes which may result in a power plant upgrade, environmental or safety requirements, or equipment relocation. Should the Subsequent Application Fee not be included as part of this Attachment, GNAPS will be assessed the full Application Fee for all subsequent activity for completed arrangements.
- (2) Space Preparation Fee: The Space Preparation Fee is a one-time fee, assessed per arrangement, per location. It recovers the costs associated with the shared physical collocation area within a Premises, which include survey, engineering, design and modification costs for network, building and support systems. In the event GNAPS opts for non-enclosed space, the space preparation fee will be assessed based on the total floor space dedicated to GNAPS as prescribed in Section 7 of the Collocation Attachment.
- (3) Space Enclosure Fee: The Space Enclosure Construction Fee is a monthly recurring fee, assessed per enclosure, per location with a one-hundred (100) square foot minimum enclosure. It recovers costs associated with providing an optional equipment arrangement enclosure, which include architectural and engineering fees, materials, and installation costs. The cost for additional square feet is applicable only when ordered with the first 100 square feet and must be requested in fifty (50) square foot increments. GNAPS may, at its option, arrange with a BellSouth Certified Contractor to construct the space enclosure in accordance with BellSouth's guidelines and specifications. In this event, the BellSouth Certified Contractor shall directly bill GNAPS for the space enclosure, and this fee shall not be applicable.

EXHIBIT A: BELLSOUTH/GNAPS RATES – LOUISIANA PHYSICAL COLLOCATION (continued)

(4) **Cross Connects**: The charges for cross connects are for orders placed electronically. Cross connect elements may also be ordered manually for which there is an additional charge per element.

| | | Disconnect Charges |
|--------|--------------------|--------------------|
| | First / Additional | First / Additional |
| 2-wire | \$24.92/\$23.99 | \$10.56/\$9.62 |
| 4-wire | \$25.11/\$24.12 | \$10.61/\$9.63 |
| DS-1 | \$45.49/\$32.48 | \$10.64/\$9.71 |
| DS-3 | \$43.34/\$31.08 | \$12.14/\$9.94 |

- (5) Co-Carrier Cross-Connect. As stated in Section 5 of the Collocation Attachment, GNAPS may connect to other CLECs within the designated Premises in addition to, and not in lieu of, interconnection to BellSouth services and facilities. Where BellSouth must construct a cable rack structure to house the co-Carrier cross-connection, construction charges will be applied on an individual case basis as described in Section 5.6.1 of the Collocation Attachment. BellSouth shall provide an estimate of these charges in the Application Response. Where an existing cable rack structure is in place and has sufficient capacity to accommodate the co-Carrier cross-connection requested, the recurring charges as stated in this Exhibit A shall apply.
- (6) Additional Engineering Fee: BellSouth's additional engineering, and other labor costs associated with handling GNAPS-requested modifications to requests in progress or augmentations to existing arrangements shall be recovered as Additional Engineering charges, under provisions in BellSouth's F.C.C. Number 1 Tariff, Sections 13.1 and 13.2. Should Additional Engineering rates not be included, GNAPS agrees not to make changes to collocation arrangement after a Bona Fide Firm Order is submitted.

Version 1Q00:3/6/00

---- ·

EXHIBIT A: BELLSOUTH/GNAPS RATES – MISSISSIPPI PHYSICAL COLLOCATION

| USOC | Rate Element Description | Unit | Recurring Rate (RC) | Non-Recurring Rate (NRC) |
|-------|----------------------------------|--------------------------|------------------------|-----------------------------|
| PE1BA | Application Fee | Per request | NA | \$6,993.00 |
| | | | | Disconnect |
| | | | | Charge |
| | | | | \$1.70 |
| PEICA | Subsequent Application Fee (Note | Per request | NA | \$1,600.00 |
| | 1) | | | Minimum |
| PE1BB | Space Preparation Fee (Note 2) | | | |
| | Mechanical / HVAC* | Per ton (one ton | | \$2,400.00 |
| | | minimum) | | |
| PE1SB | Ground Bar* | Per connection | | \$720.00 |
| PE1SC | Project Management* | Per arrangement | | \$1,675.00 |
| PE1SD | Cable Racking / Fiber Duct | Per arrangement, sq. | | ICB |
| | _ | ft. | | |
| PE1SE | Frame / Aisle Lighting | Per arrangement, sq. ft. | | ICB |
| PE1S | Framework Ground Conductors | Per arrangement | | ICB |
| PE1SH | Extraordinary Modifications | Per arrangement | | ICB |
| | Space Enclosure (Note 3) | | | |
| PE1BW | Welded Wire-mesh | Per first 100 sq. ft. | \$205.08 | NA |
| PE1CW | Welded Wire-mesh | Per add'l 50 sq. ft. | \$20.83 | NA |
| PE1PJ | Floor Space | Per sq. ft. | \$3.45 | |
| | | | | |
| PEIBD | Cable Installation | Per cable | NA | \$2,419.00 |
| | | | | Disconnection |
| | | | | charge \$53.24 |
| PE1PM | Cable Support Structure | Per entrance cable | \$22.90 | NA |
| | Power | | | |
| PEIPL | -48V DC Power | Per amp | \$6.93 | ICB |
| PE1FB | 120V AC Power single phase* | Per breaker amp | \$5.50 | ICB |
| PEIFD | 240V AC Power single phase* | Per breaker amp | \$11.00 | ICB |
| PE1FE | 120V AC Power three phase* | Per breaker amp | \$16.50 | ICB |
| PEIFG | 277 AC Power three phase* | Per breaker amp | \$38.20 | ICB |
| | Cross Connects (Note 4) | Per cross connect | | First/Add' |
| PE1P2 | 2-wire | | \$.3996 | \$30.93/\$29.59 |
| PE1P4 | 4-wire | | \$.7992 | \$31.17/\$29.77 |

Rates marked with an asterisk (*) are interim and are subject to true-up.

;

| | MISSISSIPPI (continued) | | | | |
|--------|--|----------------------|------------------------|---------------------------------------|--|
| USOC | Rate Element Description | Unit | Recurring Rate (RC) | Non-Recurring Rate (NRC) | |
| | Cross Connects (continued) | Per cross connect | | First/Add'l | |
| PEIPI | DS-I | | \$2.90 | \$60.42/\$41.68 | |
| PE1P3 | DS-3 | | \$53.31 | \$57.45/\$39.81 | |
| PE1F2 | 2-fiber | | \$15.64 | \$41.56/\$29.82 | |
| PE1F4 | 4-fiber | | \$28.11 | \$50.53/\$38.78 | |
| | | | | Disconnect | |
| | | | | Charges | |
| | | | | First/Add'l | |
| | 2-wire | | | \$12.76/\$11.43 | |
| | 4-wire | | | \$12.83/\$11.43 | |
| | DS-1 | | | \$12.87/\$11.54 | |
| | DS-3 | | | \$14.92/\$11.80 | |
| | 2-fiber | | | \$12.96/\$10.34 | |
| | 4-fiber | | | \$16.97/\$14.35 | |
| | | | | | |
| 00100 | Co-Carrier Cross-Connect (Note 5) | D. P. O | \$0.06 | NA | |
| PE1ES | Fiber Cable Support Structure, | Per linear ft. | \$0.06 | NA | |
| Fiber | existing | D 1' A | \$0.02 | NA | |
| PEIDS | Copper or Coaxial Cable Support | Per linear ft. | \$0.03 | INA | |
| Copper | Structure, existing | n | | | |
| (TBD) | Cable Support Structure Construction, new | Per new construction | NA | ICB | |
| | | | | | |
| PEIAX | Security Access System Security System* | Per premises | \$52.00 | | |
| | New Access Card Activation* | Per card | | \$55.00 | |
| PE1AA | Administrative change, existing card* | Per card | | \$35.00 | |
| PEIAR | Replace lost or stolen card | Per card | | \$250.00 | |
| | | - | | | |
| PE1SR | Space Availability Report* | Per premises | | \$550.00 | |
| | | requested | | · · · · · · · · · · · · · · · · · · · | |
| | POT Bay Arrangements | Per cross-connect | | | |
| | Prior to 6/1/99 | | | | |
| PEIPE | 2-Wire Cross-Connect | | \$0.1195 | NA | |
| PE1PF | 4-Wire Cross-Connect | | \$0.2389 | NA | |
| PE1PG | DS1 Cross-Connect | | \$0.9862 | NA | |
| PE1PH | DS3 Cross-Connect | | \$5.81 | NA | |
| PE1B2 | 2 Fiber Cross-Connect | | \$38.79 | NA | |
| PE1B4 | 4 Fiber Cross-Connect | | \$52.31 | NA | |

| | MISSISSIPPI (continued) | | | | | | |
|-------|----------------------------------|--------------------------------|------------------------|-----------------------------|--|--|--|
| USOC | Rate Element Description | Unit | Recurring Rate (RC) | Non-Recurring Rate (NRC) | | | |
| | Security Escort | Per half hr./Add'l half hr. | | | | | |
| PE1BT | Basic Time | | NA | \$42.87/\$25.54 | | | |
| PE1OT | Overtime | | NA | \$54.43/\$32.41 | | | |
| PE1PT | Premium Time | | NA | \$65.99/\$39.28 | | | |
| AEH | Additional Engineering Fee (Note | Per request, first half | | First/Add'l | | | |
| | 6) | hr/add'l half hr. | | Basic Time | | | |
| | | | | \$31.00/\$22.00 | | | |
| | | | | Overtime | | | |
| | | | | \$37.00/\$26.00 | | | |

Note(s):

N/A refers to rate elements which do not have a negotiated rate.

- (1) Subsequent Application Fee: BellSouth requires the submission of an Application Fee for modifications to an existing arrangement. However, when the modifications do not require BellSouth to expend capital, BellSouth will assess the Subsequent Application Fee in lieu of the Application Fee. Proposed modifications that could result in assessment of a Subsequent Application Fee would cause BellSouth to analyze the following but are not limited to: floor loading changes, changes to HVAC requirements, power requirement changes which may result in a power plant upgrade, environmental or safety requirements, or equipment relocation. Should the Subsequent Application Fee not be included as part of this Attachment, GNAPS will be assessed the full Application Fee for all subsequent activity for completed arrangements.
- (2) Space Preparation Fee: The Space Preparation Fee is a one-time fee, assessed per arrangement, per location. It recovers the costs associated with the shared physical collocation area within a Premises, which include survey, engineering, design and modification costs for network, building and support systems. In the event GNAPS opts for non-enclosed space, the space preparation fee will be assessed based on the total floor space dedicated to GNAPS as prescribed in Section 7 of the Collocation Attachment.
- (3) Space Enclosure Fee: The Space Enclosure Construction Fee is a monthly recurring fee, assessed per enclosure, per location with a one-hundred (100) square foot minimum enclosure. It recovers costs associated with providing an optional equipment arrangement enclosure, which include architectural and engineering fees, materials, and installation costs. The cost for additional square feet is applicable only when ordered with the first 100 square feet and must be requested in fifty (50) square foot increments. GNAPS may, at its option, arrange with a BellSouth Certified Contractor to construct the space enclosure in accordance with BellSouth's guidelines and specifications. In this event, the BellSouth Certified Contractor shall directly bill GNAPS for the space enclosure, and this fee shall not be applicable.

EXHIBIT A: BELLSOUTH/GNAPS RATES – MISSISSIPPI PHYSICAL COLLOCATION (continued)

(4) **Cross Connects:** The charges for cross connects are for orders placed electronically. Cross connect elements may also be ordered manually for which there is an additional charge per element.

| | | Disconnect Charges |
|--------|--------------------|--------------------|
| | First / Additional | First / Additional |
| 2-wire | \$33.58 / \$32.24 | \$14.27 / \$12.94 |
| 4-wire | \$33.82 / \$32.42 | \$14.34 / \$12.94 |
| DS-1 | \$63.07 / \$44.33 | \$14.38 / \$13.05 |
| DS-3 | \$60.10 / \$42.46 | \$16.43 / \$13.31 |

- (5) **Co-Carrier Cross-Connect**. As stated in Section 5 of the Collocation Attachment, GNAPS may connect to other CLECs within the designated Premises in addition to, and not in lieu of, interconnection to BellSouth services and facilities. Where BellSouth must construct a cable rack structure to house the co-Carrier cross-connection, construction charges will be applied on an individual case basis as described in Section 5.6.1 of the Collocation Attachment. BellSouth shall provide an estimate of these charges in the Application Response. Where an existing cable rack structure is in place and has sufficient capacity to accommodate the co-Carrier cross-connection requested, the recurring charges as stated in this Exhibit A shall apply.
- (6) Additional Engineering Fee: BellSouth's additional engineering, and other labor costs associated with handling GNAPS-requested modifications to requests in progress or augmentations for existing arrangements shall be recovered as Additional Engineering charges, under provisions in BellSouth's F.C.C. Number 1 Tariff, Sections 13.1 and 13.2. Should Additional Engineering rates not be included, GNAPS agrees not to make changes to collocation arrangement after a Bona Fide Firm Order is submitted.

Version 1Q00:3/6/00

EXHIBIT A: BELLSOUTH/GNAPS RATES – NORTH CAROLINA PHYSICAL COLLOCATION

| USOC | Rate Element Description | Unit | Recurring Rate (RC) | Non-Recurring Rate (NRC) |
|-------|----------------------------------|------------------------------|------------------------|-----------------------------|
| PE1BA | Application Fee | Per request | NA | \$3,850.00 |
| PEICA | Subsequent Application Fee (Note | Per request | NA | \$1,600.00 |
| | 1) | | | Minimum |
| PE1BB | Space Preparation Fee (Note 2) | | | |
| | Mechanical / HVAC* | Per ton (one ton minimum) | | \$2,400.00 |
| PE1SB | Ground Bar* | Per connection | | \$720.00 |
| PEISC | Project Management* | Per arrangement | | \$1,675.00 |
| PEISD | Cable Racking / Fiber Duct | Per arrangement, sq. ft. | | ICB |
| PE1SE | Frame / Aisle Lighting | Per arrangement, sq. | | ICB |
| PE1S | Framework Ground Conductors | Per arrangement | | ICB |
| PE1SH | Extraordinary Modifications | Per arrangement | | ICB |
| | Space Enclosure (Note 3) | | | |
| PE1BW | Welded Wire-mesh | Per first 100 sq. ft. | \$146.80 | NA |
| PEICW | Welded Wire-mesh | Per add'l 50 sq. ft. | \$14.91 | NA |
| DEIDI | Elece Canada | Per sq. ft. | \$7.50 | NA |
| PE1PJ | Floor Space | | \$7.50 | |
| PE1BD | Cable Installation | Per cable | NA | \$2,750.00 |
| PE1PM | Cable Support Structure | Per entrance cable | \$13.35 | NA |
| · ••• | Power | | | |
| PEIPL | -48V DC Power | Per amp | \$5.00 | ICE |
| PE1FB | 120V AC Power single phase* | Per breaker amp | \$5.50 | ICE |
| PE1FD | 240V AC Power single phase* | Per breaker amp | \$11.00 | ICE |
| PE1FE | 120V AC Power three phase* | Per breaker amp | \$16.50 | ICE |
| PE1FG | 277 AC Power three phase* | Per breaker amp | \$38.20 | ICI |
| | Cross Connects | Per cross connect | | First/Add' |
| PE1P2 | 2-wire | | \$0.30 | \$19.20/\$19.20 |
| PE1P4 | 4-wire | | \$0.50 | \$19.20/\$19.20 |
| PE1P1 | DS-1 | | \$8.00 | \$155.00/\$27.0 |
| PE1P3 | DS-3 | | \$72.00 | \$155.00/\$27.0 |
| PE1F2 | 2-fiber | | \$15.99 | \$67.34/\$48.5 |
| PE1F4 | 4-fiber | | \$28.74 | \$82.35/\$63.5 |

*Rates are interim and subject to true-up.

Version 1Q00:3/6/00

;

.

| | NORTH CAROLINA (continued) | | | | | |
|----------|-----------------------------------|---------------------------------------|------------------------|-----------------------------|--|--|
| USOC | Rate Element Description | Unit | Recurring Rate (RC) | Non-Recurring Rate (NRC) | | |
| | Co-Carrier Cross-Connect (Note 4) | | | | | |
| PEIES | Fiber Cable Support Structure, | Per linear ft. | \$0.06 | NA | | |
| Fiber | existing | | | | | |
| PE1DS | Copper or Coaxial Cable Support | Per linear ft. | \$0.03 | NA | | |
| Copper | Structure, existing | | | | | |
| (TBD) | Cable Support Structure | Per new construction | NA | ICB | | |
| | Construction, new | | | | | |
| PEIAX | Security Access System Security | Per premises | \$52.00 | | | |
| I DII DI | System* | | | | | |
| | New Access Card Activation* | Per card | | \$55.00 | | |
| PE1AA | Administrative change, existing | Per card | | \$35.00 | | |
| | card* | | | | | |
| PE1AR | Replace lost or stolen card | Per card | | \$250.00 | | |
| DEICD | Sanaga Augilahilitu Damont# | Dor promises | | \$550.00 | | |
| PEISR | Space Availability Report* | Per premises | | \$550.00 | | |
| | | requested | | | | |
| | POT Bay Arrangements | Per cross-connect | | | | |
| | Prior to 6/1/99 | | | | | |
| PE1PE | 2-Wire Cross-Connect | | \$0.40 | NA | | |
| PE1PF | 4-Wire Cross-Connect | | \$1.20 | NA | | |
| PE1PG | DS1 Cross-Connect | | \$1.20 | NA | | |
| PEIPH | DS3 Cross-Connect | | \$8.00 | NA | | |
| PE1B2 | 2 Fiber Cross-Connect | | \$39.67 | NA | | |
| PE1B4 | 4 Fiber Cross-Connect | | \$53.49 | NA | | |
| | Security Escort | Per half hr./Add'l half hr. | | | | |
| PE1BT | Basic Time | | NA | \$41.00/\$25.00 | | |
| PEIOT | Overtime | | NA NA | \$48.00/\$30.00 | | |
| PEIPT | Premium Time | | NA | \$55.00/\$35.00 | | |
| | | · · · · · · · · · · · · · · · · · · · | | | | |
| AEH | Additional Engineering Fee (Note | Per request, first half | | First/Add'l | | |
| | 5) | hr/add'l half hr. | | Basic Time | | |
| | -, | | | \$31.00/\$22.00 | | |
| | | | | Overtime | | |
| | | | | \$37.00/\$26.00 | | |

Version 1Q00:3/6/00

_ -

EXHIBIT A: BELLSOUTH/GNAPS RATES – NORTH CAROLINA PHYSICAL COLLOCATION (continued)

Note(s):

N/A refers to rate elements which do not have a negotiated rate.

- (1) Subsequent Application Fee: BellSouth requires the submission of an Application Fee for modifications to an existing arrangement. However, when the modifications do not require BellSouth to expend capital, BellSouth will assess the Subsequent Application Fee in lieu of the Application Fee. Proposed modifications that could result in assessment of a Subsequent Application Fee would cause BellSouth to analyze the following but are not limited to: floor loading changes, changes to HVAC requirements, power requirement changes which may result in a power plant upgrade, environmental or safety requirements, or equipment relocation. Should the Subsequent Application Fee not be included as part of this Attachment, GNAPS will be assessed the full Application Fee for all subsequent activity for completed arrangements.
- (2) Space Preparation Fee: The Space Preparation Fee is a one-time fee, assessed per arrangement, per location. It recovers the costs associated with the shared physical collocation area within a Premises, which include survey, engineering, design and modification costs for network, building and support systems. In the event GNAPS opts for non-enclosed space, the space preparation fee will be assessed based on the total floor space dedicated to GNAPS as prescribed in Section 7 of the Collocation Attachment.
- (3) Space Enclosure Fee: The Space Enclosure Construction Fee is a monthly recurring fee, assessed per enclosure, per location with a one-hundred (100) square foot minimum enclosure. It recovers costs associated with providing an optional equipment arrangement enclosure, which include architectural and engineering fees, materials, and installation costs. The cost for additional square feet is applicable only when ordered with the first 100 square feet and must be requested in fifty (50) square foot increments. GNAPS may, at its option, arrange with a BellSouth Certified Contractor to construct the space enclosure in accordance with BellSouth's guidelines and specifications. In this event, the BellSouth Certified Contractor shall directly bill GNAPS for the space enclosure, and this fee shall not be applicable.
- (4) Co-Carrier Cross-Connect. As stated in Section 5 of the Collocation Attachment, GNAPS may connect to other CLECs within the designated Premises in addition to, and not in lieu of, interconnection to BellSouth services and facilities. Where BellSouth must construct a cable rack structure to house the co-Carrier cross-connection, construction charges will be applied on an individual case basis as described in Section 5.6.1 of the Collocation Attachment. BellSouth shall provide an estimate of these charges in the Application Response. Where an existing cable rack structure is in place and has sufficient capacity to accommodate the co-Carrier cross-connection requested, the recurring charges as stated in this Exhibit A shall apply.

EXHIBIT A: BELLSOUTH/GNAPS RATES – NORTH CAROLINA PHYSICAL COLLOCATION (continued)

(5) Additional Engineering Fee: BellSouth's additional engineering, and other labor costs associated with handling GNAPS-requested modifications to requests in progress or augmentations for existing arrangements shall be recovered as Additional Engineering charges, under provisions in BellSouth's F.C.C. Number 1 Tariff, Sections 13.1 and 13.2. Should Additional Engineering rates not be included, GNAPS agrees not to make changes to collocation arrangement after a Bona Fide Firm Order is submitted.

Version 1Q00:3/6/00

EXHIBIT A: BELLSOUTH/GNAPS RATES – SOUTH CAROLINA PHYSICAL COLLOCATION

| USOC | Rate Element Description | Unit | Recurring Rate (RC) | Non-Recurring Rate (NRC) |
|-------|----------------------------------|------------------------------|------------------------|---------------------------------------|
| PE1BA | Application Fee | Per request | NA | \$4,850.00 |
| PEICA | Subsequent Application Fee (Note | Per request | NA | \$1,600.00 |
| | 1) | | | Minimum |
| PE1BB | Space Preparation Fee (Note 2) | | | · · · · · · · · · · · · · · · · · · · |
| | Mechanical / HVAC* | Per ton (one ton minimum) | | \$2,400.00 |
| PE1SB | Ground Bar* | Per connection | | \$720.00 |
| PEISC | Project Management* | Per arrangement | | \$1,675.00 |
| PEISD | Cable Racking / Fiber Duct | Per arrangement, sq. ft. | | ICB |
| PE1SE | Frame / Aisle Lighting | Per arrangement, sq. ft. | | ICB |
| PE1S | Framework Ground Conductors | Per arrangement | | ICB |
| PE1SH | Extraordinary Modifications | Per arrangement | | ICB |
| | Space Enclosure (Note 3) | | | |
| PE1BW | Welded Wire-mesh | Per first 100 sq. ft. | \$224.60 | NA |
| PE1CW | Welded Wire-mesh | Per add'l 50 sq. ft. | \$22.81 | NA |
| PE1PJ | Floor Space | Per sq. ft. | \$3.90 | NA |
| PEIBD | Cable Installation | Per cable | NA | \$2,217.00 |
| PEIPM | Cable Support Structure | Per entrance cable | \$24.55 | NA |
| | Power | | | |
| PE1PL | -48V DC Power | Per amp | \$7.09 | ICB |
| PE1FB | 120V AC Power single phase* | Per breaker amp | \$5.50 | ICB |
| PE1FD | 240V AC Power single phase* | Per breaker amp | \$11.00 | ICE |
| PEIFE | 120V AC Power three phase* | Per breaker amp | \$16.50 | ICB |
| PE1FG | 277 AC Power three phase* | Per breaker amp | \$38.20 | ICB |
| | Cross Connects (Note 4) | Per cross connect | | First/Add' |
| PE1P2 | 2-wire | | \$.3648 | \$41.50/\$38.94 |
| PE1P4 | 4-wire | | \$.7297 | \$41.56/\$38.90 |
| PE1P1 | DS-1 | | \$2.70 | \$70.79/\$50.78 |
| PE1P3 | DS-3 | | \$49.24 | \$69.60/\$49.14 |
| PE1F2 | 2-fiber | | \$15.06 | \$69.28/\$48.89 |
| PE1F4 | 4-fiber | | \$27.08 | \$84.07/\$63.68 |

Rates marked with an asterisk (*) are interim and are subject to true-up.

| USOC | Rate Element Description | CAROLINA (continue Unit | Recurring Rate | Non-Recurring |
|--------|---------------------------------------|--------------------------------|----------------|-----------------|
| | Co-Carrier Cross-Connect (Note 5) | | (RC) | Rate (NRC) |
| PEIES | Fiber Cable Support Structure, | Per linear ft. | \$0.06 | NA |
| Fiber | existing | I of finear ft. | \$0.00 | 147 |
| PEIDS | Copper or Coaxial Cable Support | Per linear ft. | \$0.03 | NA |
| Copper | Structure, existing | I CE Inical IV. | φ0.05 | 141 |
| (TBD) | Cable Support Structure | Per new construction | · NA | ICB |
| (166) | Construction, new | | | |
| PEIAX | Security Access System Security | Per premises | \$52.00 | |
| | System* | | | |
| | New Access Card Activation* | Per card | | \$55.00 |
| PE1AA | Administrative change, existing card* | Per card | | \$35.00 |
| PEIAR | Replace lost or stolen card | Per card | | \$250.00 |
| PEISR | Space Availability Report* | Per premises | | \$550.00 |
| | | requested | | |
| | POT Bay Arrangements | Per cross-connect | | |
| | Prior to 6/1/99 | | | |
| PE1PE | 2-Wire Cross-Connect | | \$0.1091 | NA |
| PEIPF | 4-Wire Cross-Connect | | \$0.2181 | NA |
| PEIPG | DS1 Cross-Connect | | \$0.9004 | NA |
| PE1PH | DS3 Cross-Connect | | \$5.64 | NA |
| PE1B2 | 2 Fiber Cross-Connect | | \$37.36 | NA |
| PE1B4 | 4 Fiber Cross-Connect | | \$50.38 | NA |
| | Security Escort | Per half hr./Add'l half hr. | | |
| PE1BT | Basic Time | | NA | \$43.00/\$25.57 |
| PEIOT | Overtime | | NA | \$54.62/\$32.40 |
| PEIPT | Premium Time | | NA | \$66.24/\$39.3 |
| AEH | Additional Engineering Fee (Note | Per request, first half | | First/Add' |
| | 6) | hr/add'l half hr. | | Basic Tim |
| | , | | | \$31.00/\$22.0 |
| | | | | Overtim |
| | | | | \$37.00/\$26.0 |

Version 1Q00:3/6/00

.

EXHIBIT A: BELLSOUTH/GNAPS RATES – SOUTH CAROLINA PHYSICAL COLLOCATION (continued)

Note(s):

N/A refers to rate elements which do not have a negotiated rate.

- (1) Subsequent Application Fee: BellSouth requires the submission of an Application Fee for modifications to an existing arrangement. However, when the modifications do not require BellSouth to expend capital, BellSouth will assess the Subsequent Application Fee in lieu of the Application Fee. Proposed modifications that could result in assessment of a Subsequent Application Fee would cause BellSouth to analyze the following but are not limited to: floor loading changes, changes to HVAC requirements, power requirement changes which may result in a power plant upgrade, environmental or safety requirements, or equipment relocation. Should the Subsequent Application Fee not be included as part of this Attachment, GNAPS will be assessed the full Application Fee for all subsequent activity for completed arrangements.
- (2) Space Preparation Fee: The Space Preparation Fee is a one-time fee, assessed per arrangement, per location. It recovers the costs associated with the shared physical collocation area within a Premises, which include survey, engineering, design and modification costs for network, building and support systems. In the event GNAPS opts for non-enclosed space, the space preparation fee will be assessed based on the total floor space dedicated to GNAPS as prescribed in Section 7 of the Collocation Attachment.
- (3) Space Enclosure Fee: The Space Enclosure Construction Fee is a monthly recurring fee, assessed per enclosure, per location with a one-hundred (100) square foot minimum enclosure. It recovers costs associated with providing an optional equipment arrangement enclosure, which include architectural and engineering fees, materials, and installation costs. The cost for additional square feet is applicable only when ordered with the first 100 square feet and must be requested in fifty (50) square foot increments. GNAPS may, at its option, arrange with a BellSouth Certified Contractor to construct the space enclosure in accordance with BellSouth's guidelines and specifications. In this event, the BellSouth Certified Contractor shall directly bill GNAPS for the space enclosure, and this fee shall not be applicable.
- (4) **Cross Connects:** The charges for cross connects are for orders placed electronically. Cross connect elements may also be ordered manually for which there is an additional charge per element.

| | <u>First / Additional</u> |
|--------|---------------------------|
| 2-wire | \$46.66 / \$44.10 |
| 4-wire | \$46.68 / \$44.02 |
| DS-1 | \$75.88 / \$55.87 |
| DS-3 | \$74.69 / \$54.23 |
| | |

EXHIBIT A: BELLSOUTH/GNAPS RATES – SOUTH CAROLINA PHYSICAL COLLOCATION (continued)

- (5) Co-Carrier Cross-Connect. As stated in Section 5 of the Collocation Attachment, GNAPS may connect to other CLECs within the designated Premises in addition to, and not in lieu of, interconnection to BellSouth services and facilities. Where BellSouth must construct a cable rack structure to house the co-Carrier cross-connection, construction charges will be applied on an individual case basis as described in Section 5.6.1 of the Collocation Attachment. BellSouth shall provide an estimate of these charges in the Application Response. Where an existing cable rack structure is in place and has sufficient capacity to accommodate the co-Carrier cross-connection requested, the recurring charges as stated in this Exhibit A shall apply.
- (6) Additional Engineering Fee: BellSouth's additional engineering, and other labor costs associated with handling GNAPS-requested modifications to requests in progress or augmentations to existing arrangements shall be recovered as Additional Engineering charges, under provisions in BellSouth's F.C.C. Number 1 Tariff, Sections 13.1 and 13.2. Should Additional Engineering rates not be included, GNAPS agrees not to make changes to collocation arrangement after a Bona Fide Firm Order is submitted.

EXHIBIT A: BELLSOUTH/GNAPS RATES – TENNESSEE PHYSICAL COLLOCATION

| USOC | Rate Element Description | Unit | Recurring Rate (RC) | Non-Recurring Rate (NRC) |
|-------|--|-----------------------------|------------------------|-----------------------------|
| PE1BA | Application Fee | Per request | NA | \$3,850.00 |
| PE1CA | Subsequent Application Fee (Note 1) | Per request | NA | \$1,600.00 Minimum |
| 20100 | | | | |
| PE1BB | Space Preparation Fee (Note 2) Mechanical / HVAC* | Per ton (one ton minimum) | | \$2,400.00 |
| PEISB | Ground Bar* | Per connection | | \$720.00 |
| PE1SC | Project Management* | Per arrangement | | \$1,675.00 |
| PE1SD | Cable Racking / Fiber Duct | Per arrangement, sq. ft. | | ICB |
| PE1SE | Frame / Aisle Lighting | Per arrangement, sq. ft. | | ICB |
| PE1S | Framework Ground Conductors | Per arrangement | | ICB |
| PEISH | Extraordinary Modifications | Per arrangement | | ICB |
| | Space Enclosure (Note 3) | | | |
| PE1BW | Welded Wire-mesh | Per first 100 sq. ft. | \$190.79 | NA |
| PEICW | Welded Wire-mesh | Per add'l 50 sq. ft. | \$19.38 | NA |
| DEIDI | Elser Sreen | Dor og ft | \$7.50 | NA |
| PE1PJ | Floor Space | Per sq. ft. | \$7.50 | |
| PE1BD | Cable Installation | Per cable | NA | \$2,750.00 |
| PEIPM | Cable Support Structure | Per entrance cable | \$13.35 | NA |
| | Power | | | |
| PEIPL | -48V DC Power | Per amp | \$5.00 | ICB |
| PE1FB | 120V AC Power single phase* | Per breaker amp | \$5.50 | ICB |
| PEIFD | 240V AC Power single phase* | Per breaker amp | \$11.00 | ICB |
| PEIFE | 120V AC Power three phase* | Per breaker amp | \$16.50 | ICB |
| PE1FG | 277 AC Power three phase* | Per breaker amp | \$38.20 | ICB |
| | Cross Connects | Per cross connect | | First/Add'l |
| PE1P2 | 2-wire | | \$0.30 | \$19.20/\$19.20 |
| PE1P4 | 4-wire | | \$0.50 | \$19.20/\$19.20 |
| PE1P1 | DS-1 | | \$8.00 | \$155.00/\$27.00 |
| PE1P3 | DS-3 | | \$72.00 | \$155.00/\$27.00 |
| PE1F2 | 2-fiber | | \$15.64 | \$41.56/\$29.82 |
| PE1F4 | 4-fiber | | \$28.11 | \$50.53/\$38.78 |

* Rates are interim and are subject to true-up.

| | TEN | NESSEE (continued) | | |
|--------|--------------------------------------|---------------------------------------|------------------------|-----------------------------|
| USOC | Rate Element Description | Unit | Recurring Rate (RC) | Non-Recurring Rate (NRC) |
| | Co-Carrier Cross-Connect (Note 4) | | | |
| PEIES | Fiber Cable Support Structure, | Per linear ft. | \$0.06 | NA |
| Fiber | existing | | | |
| PEIDS | Copper or Coaxial Cable Support | Per linear ft. | \$0.03 | NA |
| Copper | Structure, existing | | | |
| (TBD) | Cable Support Structure | Per new construction | NA | ICB |
| | Construction, new | | | |
| PEIAX | Security Access System Security | Per premises | \$52.00 | · ····· · ··· |
| | System | | | |
| | New Access Card Activation | Per card | | \$55.00 |
| PE1AA | Administrative change, existing card | Per card | | \$35.00 |
| PEIAR | Replace lost or stolen card | Per card | | \$250.00 |
| PEISR | Space Availability Report* | Per premises | | \$550.00 |
| | | requested | | |
| | POT Bay Arrangements | Per cross-connect | | |
| | Prior to 6/1/99 | | | |
| PE1PE | 2-Wire Cross-Connect | | \$0.40 | NA |
| PE1PF | 4-Wire Cross-Connect | | \$1.20 | NA |
| PEIPG | DS1 Cross-Connect | | \$1.20 | NA |
| PE1PH | DS3 Cross-Connect | | \$8.00 | NA |
| PE1B2 | 2 Fiber Cross-Connect | | \$38.79 | NA |
| PE1B4 | 4 Fiber Cross-Connect | · · · · · · · · · · · · · · · · · · · | \$52.31 | NA |
| | Security Escort | Per half hr./Add'l half hr. | | |
| PE1BT | Basic Time | | NA | \$41.00/\$25.00 |
| PE1OT | Overtime | | NA | \$48.00/\$30.00 |
| PE1PT | Premium Time | | NA | \$55.00/\$35.00 |
| AEH | Additional Engineering Fee (Note | Per request, first half | | First/Add' |
| | 5) | hr/add'l half hr. | | Basic Time |
| | | | | \$31.00/\$22.00 |
| | | | | Overtime |
| | | | | \$37.00/\$26.00 |

EXHIBIT A: BELLSOUTH/GNAPS RATES – TENNESSEE PHYSICAL COLLOCATION (continued)

Note(s):

N/A refers to rate elements which do not have a negotiated rate.

- (1) Subsequent Application Fee: BellSouth requires the submission of an Application Fee for modifications to an existing arrangement. However, when the modifications do not require BellSouth to expend capital, BellSouth will assess the Subsequent Application Fee in lieu of the Application Fee. Proposed modifications that could result in assessment of a Subsequent Application Fee would cause BellSouth to analyze the following but are not limited to: floor loading changes, changes to HVAC requirements, power requirement changes which may result in a power plant upgrade, environmental or safety requirements, or equipment relocation. Should the Subsequent Application Fee not be included as part of this Attachment, GNAPS will be assessed the full Application Fee for all subsequent activity for completed arrangements.
- (2) Space Preparation Fee: The Space Preparation Fee is a one-time fee, assessed per arrangement, per location. It recovers the costs associated with the shared physical collocation area within a Premises, which include survey, engineering, design and modification costs for network, building and support systems. In the event GNAPS opts for non-enclosed space, the space preparation fee will be assessed based on the total floor space dedicated to GNAPS as prescribed in Section 7 of the Collocation Attachment.
- (3) Space Enclosure Fee: The Space Enclosure Construction Fee is a monthly recurring fee, assessed per enclosure, per location with a one-hundred (100) square foot minimum enclosure. It recovers costs associated with providing an optional equipment arrangement enclosure, which include architectural and engineering fees, materials, and installation costs. The cost for additional square feet is applicable only when ordered with the first 100 square feet and must be requested in fifty (50) square foot increments. GNAPS may, at its option, arrange with a BellSouth Certified Contractor to construct the space enclosure in accordance with BellSouth's guidelines and specifications. In this event, the BellSouth Certified Contractor shall directly bill GNAPS for the space enclosure, and this fee shall not be applicable.
- (4) Co-Carrier Cross-Connect. As stated in Section 5 of the Collocation Attachment, GNAPS may connect to other CLECs within the designated Premises in addition to, and not in lieu of, interconnection to BellSouth services and facilities. Where BellSouth must construct a cable rack structure to house the co-Carrier cross-connection, construction charges will be applied on an individual case basis as described in Section 5.6.1 of the Collocation Attachment. BellSouth shall provide an estimate of these charges in the Application Response. Where an existing cable rack structure is in place and has sufficient capacity to accommodate the co-Carrier cross-connection requested, the recurring charges as stated in this Exhibit A shall apply.

EXHIBIT A: BELLSOUTH/GNAPS RATES – TENNESSEE PHYSICAL COLLOCATION (continued)

(5) Additional Engineering Fee: BellSouth's additional engineering, and other labor costs associated with handling GNAPS-requested modifications to requests in progress or augmentations for existing arrangements shall be recovered as Additional Engineering charges, under provisions in BellSouth's F.C.C. Number 1 Tariff, Sections 13.1 and 13.2. Should Additional Engineering rates not be included, GNAPS agrees not to make changes to collocation arrangement after a Bona Fide Firm Order is submitted.

Version 1Q00:3/6/00

..

Attachment 4 Page 62

EXHIBIT B Page 1 of 4

ENVIRONMENTAL AND SAFETY PRINCIPLES

The following principles provide basic guidance on environmental and safety issues when applying for and establishing Physical Collocation arrangements.

1. GENERAL PRINCIPLES

- 1.1 Compliance with Applicable Law. BellSouth and GNAPS agree to comply with applicable federal, state, and local environmental and safety laws and regulations including U.S. Environmental Protection Agency (USEPA) regulations issued under the Clean Air Act (CAA), Clean Water Act (CWA), Resource Conservation and Recovery Act (RCRA), Comprehensive Environmental Response, Compensation and Liability Act (CERCLA), Superfund Amendments and Reauthorization Act (SARA), the Toxic Substances Control Act (TSCA), and OSHA regulations issued under the Occupational Safety and Health Act of 1970, as amended and NFPA and National Electrical Codes (NEC) and the NESC ("Applicable Laws"). Each Party shall notify the other if compliance inspections are conducted by regulatory agencies and/or citations are issued that relate to any aspect of this Attachment.
- 1.2 <u>Notice</u>. BellSouth and GNAPS shall provide notice to the other, including Material Safety Data Sheets (MSDSs), of known and recognized physical hazards or Hazardous Chemicals existing on site or brought on site. Each Party is required to provide specific notice for known potential Imminent Danger conditions. GNAPS should contact 1-800-743-6737 for BellSouth MSDS sheets.
- 1.3 <u>Practices/Procedures</u>. BellSouth may make available additional environmental control procedures for GNAPS to follow when working at a BellSouth Premises (See Section 2, below). These practices/procedures will represent the regular work practices required to be followed by the employees and contractors of BellSouth for environmental protection. GNAPS will require its contractors, agents and others accessing the BellSouth Premises to comply with these practices. Section 2 lists the Environmental categories where BST practices should be followed by CLEC when operating in the BellSouth Premises.
- 1.4 <u>Environmental and Safety Inspections</u>. BellSouth reserves the right to inspect the GNAPS space with proper notification. BellSouth reserves the right to stop any GNAPS work operation that imposes Imminent Danger to the environment, employees or other persons in the area or Facility.
- 1.5 <u>Hazardous Materials Brought On Site</u>. Any hazardous materials brought into, used, stored or abandoned at the BellSouth Premises by GNAPS are owned by GNAPS. GNAPS will indemnify BellSouth for claims, lawsuits or damages to persons or

property caused by these materials. Without prior written BellSouth approval, no substantial new safety or environmental hazards can be created by GNAPS or different hazardous materials used by GNAPS at BellSouth Facility. GNAPS must demonstrate adequate emergency response capabilities for its materials used or remaining at the BellSouth Facility.

- 1.6 <u>Spills and Releases</u>. When contamination is discovered at a BellSouth Premises, the Party discovering the condition must notify BellSouth. All Spills or Releases of regulated materials will immediately be reported by GNAPS to BellSouth.
- 1.7 <u>Coordinated Environmental Plans and Permits</u>. BellSouth and GNAPS will coordinate plans, permits or information required to be submitted to government agencies, such as emergency response plans, spill prevention control and countermeasures (SPCC) plans and community reporting. If fees are associated with filing, BellSouth and GNAPS will develop a cost sharing procedure. If BellSouth's permit or EPA identification number must be used, GNAPS must comply with all of BellSouth's permit conditions and environmental processes, including environmental "best management practices (BMP)" (see Section 2, below) and/or selection of BST disposition vendors and disposal sites.
- 1.8 <u>Environmental and Safety Indemnification</u>. BellSouth and GNAPS shall indemnify, defend and hold harmless the other Party from and against any claims (including, without limitation, third-party claims for personal injury or death or real or personal property damage), judgments, damages, (including direct and indirect damages, and punitive damages), penalties, fines, forfeitures, costs, liabilities, interest and losses arising in connection with the violation or alleged violation of any Applicable Law or contractual obligation or the presence or alleged presence of contamination arising out of the acts or omissions of the indemnifying Party, its agents, contractors, or employees concerning its operations at the Facility.

2. CATEGORIES FOR CONSIDERATION OF ENVIRONMENTAL ISSUES

When performing functions that fall under the following Environmental categories on BellSouth's Premises, GNAPS agrees to comply with the applicable sections of the current issue of BellSouth's Environmental and Safety Methods and Procedures (M&Ps), incorporated herein by this reference. GNAPS further agrees to cooperate with BellSouth to ensure that GNAPS's employees, agents, and/or subcontractors are knowledgeable of and satisfy those provisions of BellSouth's Environmental M&Ps which apply to the specific Environmental function being performed by GNAPS, its employees, agents and/or subcontractors.

The most current version of reference documentation must be requested from BellSouth.

| ENVIRONMENTAL CATEGORIES | ENVIRONMENTAL ISSUES | ADDRESSED BY THE FOLLOWING DOCUMENTATION |
|---|---|---|
| Disposal of hazardous material or other regulated material (e.g., batteries, fluorescent tubes, solvents & cleaning materials) | Pollution liability insurance EVET approval of contractor | Std T&C 450 GU-BTEN-001BT, Chapter 4 Std T&C 660-3 GU-BTEN-001BT, Chapter 10 |
| Emergency response | Hazmat/waste release/spill firesafety emergency | GU-BTEN-001BT, Chapter Building Emergency Operations Plan (EOP) (specific to Premises) |
| Contract labor/outsourcing for services with environmental implications to be performed on BellSouth Premises (e.g., disposition of hazardous material/waste; maintenance of storage tanks) | Performance of services in accordance with BST's environmental M&Ps Insurance | Std T&C 450 Std T&C 450-B (Contact E/S or your DEC/LDEC for copy of appropriate E/S M&Ps.) Std T&C 660 |
| Transportation of hazardous material | Pollution liability insurance EVET approval of contractor | Std T&C 450 GU-BTEN-001BT, Chapter 4 Std T&C 660-3 GU-BTEN-001BT, Chapter 10 |
| Maintenance/operations work which may produce a waste Other maintenance work | Protection of BST employees and equipment | Std T&C 450 GU-BTEN-001BT, Chapter 10 29CFR 1910.147 29CFR 1910 Subpart O |
| Janitorial services | All waste removal and disposal must conform to all applicable federal, state and local regulations All HazMat & Waste Asbestos notification protection of BST employees and equipment | P&SM Manager - Procurement GU-BTEN-001BT, Chapter 4, GU-BTEN-001BT, Chapter 3 BSP 010-170-001BS (Hazcom) |
| Manhole cleaning | Pollution liability insurance Manhole entry requirements EVET approval of contractor | Std T&C 450 Std T&C 660-3 BSP 620-145-011PR Issue A, August 1996 GU-BTEN-001BT, Chapter 10 RL9706008BT |
| Removing or disturbing building materials that may contain asbestos | Asbestos work practices | GU-BTEN-001BT, Chapter 3 |

3. **DEFINITIONS**

Generator. Under RCRA, the person whose act produces a Hazardous Waste, as defined in 40

CFR 261, or whose act first causes a Hazardous Waste to become subject to regulation. The Generator is legally responsible for the proper management and disposal of Hazardous Wastes in accordance with regulations.

<u>Hazardous Chemical</u>. As defined in the U.S. Occupational Safety and Health (OSHA) hazard communication standard (29 CFR 1910.1200), any chemical which is a health hazard or physical hazard.

Hazardous Waste. As defined in section 1004 of RCRA.

<u>Imminent Danger</u>. Any conditions or practices at a facility which are such that a danger exists which could reasonably be expected to cause immediate death or serious harm to people or immediate significant damage to the environment or natural resources.

Spill or Release. As defined in Section 101 of CERCLA.

4. ACRONYMS

<u>DEC/LDEC</u> - Department Environmental Coordinator/Local Department Environmental Coordinator

<u>GU-BTEN-001BT</u> - BellSouth Environmental Methods and Procedures

<u>EVET</u> - Environmental Vendor Evaluation Team

<u>P&SM</u> - Property & Services Management

Std. T&C - Standard Terms & Conditions

NESC - National Electrical Safety Codes

____ ·

Attachment 5

Access to Numbers and Number Portability

.

Version1Q00: 3/6/00

.... .:

,

TABLE OF CONTENTS

| 1. | Non-Discriminatory Access To Telephone Numbers | 3 |
|----|--|---|
| 2. | Number Portability Permanent Solution | 3 |
| 3. | Service Provider Number Portability | 4 |
| 4. | SPNP Implementation | 4 |
| 5. | Transition To Permanent Number Portability | 7 |
| 6. | True-Up | 7 |
| 7. | Operational Support System (OSS) Rates | 8 |
| Ra | tesExhibit | A |

Version1Q00: 3/6/00

.... ·

ACCESS TO NUMBERS AND NUMBER PORTABILITY

1. Non-Discriminatory Access to Telephone Numbers

All the negotiated rates, terms and conditions set forth in this Attachment pertain to the provisioning of local number portability.

- 1.1 During the term of this Agreement, GNAPS shall contact the North American Numbering Plan Administrator, Neustar, for the assignment of numbering resources. In order to be assigned a Central Office Code, GNAPS will be required to complete the Central Office Code (NXX) Assignment Request and Confirmation Form (Code Request Form) in accordance with Industry Numbering Committee's Central Office Code (NXX) Assignment Guidelines (INC 95-0407-008).
- 1.2 For the purposes of the resale of BellSouth's telecommunications services by GNAPS, BellSouth will provide GNAPS with on line access to telephone numbers for reservation on a first come first served basis. Such reservations of telephone numbers, on a pre-ordering basis shall be for a period of ninety (90) days. GNAPS acknowledges that there may be instances where there is a shortage of telephone numbers in a particular CLLIC and in such instances BellSouth may request that GNAPS cancel its reservations of numbers. GNAPS shall comply with such request.
- 1.3. Further, upon GNAPS request and for the purposes of the resale of BellSouth's telecommunications services by GNAPS, BellSouth will reserve up to 100 telephone numbers per Common Language Location Identifier Code (CLLIC), for GNAPS's sole use. Such telephone number reservations shall be transmitted to GNAPS via electronic file transfer. Such reservations shall be valid for ninety (90) days from the reservation date. GNAPS acknowledges that there may be instances where there is a shortage of telephone numbers in a particular CLLIC and in such instances BellSouth shall use its best efforts to reserve for a ninety (90) day period a sufficient quantity for GNAPS's reasonable need in that particular CLLIC.

2. Number Portability Permanent Solution

- 2.1 The FCC, the Commissions, and industry forums have developed and BellSouth is implementing a permanent approach to providing service provider number portability. Both Parties will implement a permanent approach as developed and approved by the Commission, the FCC and industry forums. Consistent with the requirements to move to Permanent Number Portability (PNP) as set forth in Section 5 of this Attachment, Interim Service Provider Number Portability (SPNP) may be available only until such permanent solution is implemented in an end office.
- 2.2 <u>End User Line Charge</u>. Recovery of charges associated with implementing PNP through a monthly charge assessed to end users has been authorized by the FCC. This end user line charge will be as filed in FCC No. 1 and will be billed to GNAPS where

GNAPS is a subscriber to local switching or where GNAPS is a reseller of BellSouth telecommunications services. This charge will not be discounted.

3. Service Provider Number Portability

- 3.1 <u>Definition</u>. Until the industry-wide permanent solution is implemented in an end office, BellSouth shall provide Service Provider Number Portability ("SPNP"). SPNP is an interim service arrangement whereby an end user who switches subscription of his local exchange service from BellSouth to a CLEC, or vice versa, is permitted to retain the use of his existing assigned telephone number, provided that the end user remains at the same location for his local exchange service or changes locations and service providers but stays within the same serving wire center of his existing number.
- 3.2 <u>Methods of Providing Number Portability</u>. SPNP is available through either remote call forwarding or direct inward dialing trunks, at the election of GNAPS. Remote call forwarding (SPNP-RCF) is an existing switch-based BellSouth service that redirects calls within the telephone network. Direct inward dialing trunks (SPNP-DID) allow calls to be routed over a dedicated facility to the GNAPS switch that serves the subscriber.
- 3.3 <u>Signaling Requirements</u>. SS7 Signaling is required for the provision of SPNP services. SPNP-DID is available from BellSouth on a per DS0, DS1, or DS3 basis. Where SPNP-DID is technically feasible and is provided on a DS1 or a DS3 basis, the applicable channelization rates are those specified in Section E6 in BellSouth's Intrastate Access Tariffs, incorporated herein by this reference. SPNP is available only for basic local exchange service.

3.4 <u>Rates</u>

Rates for SPNP are set out in Exhibit A to this Attachment. If no rate is identified in the Attachment, the rate for the specific service or function will be as set forth in applicable BellSouth tariff or as negotiated by the Parties upon request by either Party.

4. SPNP Implementation

- 4.1 SPNP is available only where a CLEC or BellSouth is currently providing, or will begin providing concurrent with provision of SPNP, basic local exchange service to the affected end user. SPNP for a particular telephone number is available only from the central office originally providing local exchange service to the end user. SPNP for a particular assigned telephone number will be disconnected when any end user, Commission, BellSouth, or CLEC initiated activity (*e.g.*, a change in exchange boundaries) would normally result in a telephone number change had the end user retained his initial local exchange service.
- 4.2 SPNP-RCF, as contemplated by this Agreement, is a telecommunications service whereby a call dialed to an SPNP-RCF equipped telephone number is automatically forwarded to an assigned seven- or ten- digit telephone number within the local calling

area as defined in BellSouth's General Subscriber Services Tariff. The forwarded-to number shall be specified by the CLEC or BellSouth, as appropriate. The forwarding Party will provide identification of the originating telephone number, via SS7 signaling, to the receiving Party. Identification of the originating telephone number to the SPNP-RCF end user cannot be guaranteed, however. SPNP-RCF provides a single call path for the forwarding of no more than one simultaneous call to the receiving Party's specified forwarded-to number.

4.3 SPNP-DID service, as contemplated by this Agreement, provides trunk side access to end office switches for direct inward dialing to the other Party's premises equipment from the telecommunications network to lines associated with the other Party's switching equipment and must be provided on all trunks in a group arranged for inward service. A SPNP-DID trunk termination charge, provided with SS7 Signaling only, applies for each trunk voice grade equivalent. In addition, direct facilities are required from the end office where a ported number resides to the end office serving the ported end user customer. The rates for a switched local channel and switched dedicated transport apply as contained in BellSouth's Intrastate Access Services tariff, as said tariff is amended from time to time. Transport mileage will be calculated as the airline distance between the end office where the number is ported and the Point of Interface ("POI") using the V&H coordinate method. SPNP-DID must be established with a minimum configuration of two channels and one unassigned telephone number per switch, per arrangement for control purposes. Transport facilities arranged for SPNP-DID may not be mixed with any other type of trunk group, with no outgoing calls placed over said facilities. SPNP-DID will be provided only where such facilities are available and where the switching equipment of the ordering Party is properly equipped. Where SPNP-DID service is required from more than one wire center or from separate trunk groups within the same wire center, such service provided from each wire center or each trunk group within the same wire center shall be considered a separate service. Only customer-dialed sent-paid calls will be completed to the first number of a SPNP-DID number group; however, there are no restrictions on calls completed to other numbers of a SPNP-DID number group. Sent-paid calls refer to those calls placed by an end user who physically deposits currency in a public telephone. Interface group arrangements provided for terminating the switched transport at the Party's terminal location are as set forth in of BellSouth's Intrastate Access Services Tariff, § E6.1.3.A as amended from time to time.

- 4.3.1 SPNP-DID Service requires ordering consecutive telephone numbers in blocks of twenty. To order non-consecutive telephone numbers or telephone numbers in less than blocks of twenty, the NBR process must be used. SS7 Signaling is required for the provision of either of these services.
- 4.4 The calling Party shall be responsible for payment of the applicable charges for sentpaid calls to the SPNP number. For collect, third-party, or other operator-assisted non-sent paid calls to the ported telephone number, BellSouth or the CLEC shall be responsible for the payment of charges under the same terms and conditions for which the end user would have been liable for those charges. Either Party may request that

the other block collect and third party non-sent paid calls to the SPNP-assigned telephone number. If a Party does not request blocking, the other Party will provide itemized local usage detail for the billing of non-sent paid calls on the monthly bill of usage charges provided at the individual end user account level. The detail will include itemization of all billable usage. Each Party shall have the option of receiving this usage data on a daily basis via a data file transfer arrangement. This arrangement will utilize the existing industry uniform standard, known as EMR standards, for exchange of billing data. Files of usage data will be created daily for the optional service. Usage originated and recorded in the sending BellSouth RAO will be provided in unrated or rated format, depending on processing system. CLEC usage originated elsewhere and delivered via CMDS to the sending BellSouth RAO shall be provided in rated format.

- 4.5 Each Party shall be responsible for obtaining authorization from the end user for the handling of the disconnection of the end user's service, the provision of new local service and the provision of SPNP services. Each Party shall be responsible for coordinating the provision of service with the other to assure that its switch is capable of accepting SPNP ported traffic. Each Party shall be responsible for providing equipment and facilities that are compatible with the other's service parameters, interfaces, equipment and facilities and shall be required to provide sufficient terminating facilities and services at the terminating end of an SPNP call to adequately handle all traffic to that location and shall be solely responsible to ensure that its facilities, equipment and services do not interfere with or impair any facility, equipment, or service of the other Party or any of its end users. In the event that either Party determines in its reasonable judgment that the other Party will likely impair or is impairing, or interfering with any equipment, facility or service or any of its end users, that Party may either refuse to provide SPNP service or may terminate SPNP service to the other Party after providing appropriate notice.
- 4.6 Each Party shall be responsible for providing an appropriate intercept announcement service for any telephone numbers subscribed to SPNP services for which it is not presently providing local exchange service or terminating to an end user. Where either Party chooses to disconnect or terminate any SPNP service, that Party shall be responsible for designating the preferred standard type of announcement to be provided.
- 4.7 Each Party shall be the other Party's single point of contact for all repair calls on behalf of each Party's end user. Each Party reserves the right to contact the other Party's customers if deemed necessary for maintenance purposes.
- 4.8 Neither Party shall be responsible for adverse effects on any service, facility or equipment from the use of SPNP services. End-to-end transmission characteristics may vary depending on the distance and routing necessary to complete calls over SPNP facilities and the fact that another carrier is involved in the provisioning of service. Therefore, end-to-end transmission characteristics cannot be specified by either Party for such calls. Neither Party shall be responsible to the other if any

necessary change in protection criteria or in any of the facilities, operation, or procedures of either renders any facilities provided by the other Party obsolete or renders necessary modification of the other Party's equipment.

4.9 For terminating IXC traffic ported to either Party which requires use of either Party's tandem switching, the tandem provider will bill the IXC tandem switching, the interconnection charge, and a portion of the transport, and the other Party will bill the IXC local switching, the carrier common line and a portion of the transport. If the tandem provider is unable to provide the necessary access records to permit the other Party to bill the IXC directly for terminating access to ported numbers, then the tandem provider will bill the IXC full terminating switched access charges at the tandem provider's rate and will compensate the other Party at the tandem Party's tariff rates via a process used by BellSouth to estimate the amount of ported switched access revenues due the other Party. If an intraLATA toll call is delivered, the delivering Party will pay terminating access rates to the other Party. This subsection does not apply in cases where SPNP-DID is utilized for number portability.

5. Transition to Permanent Number Portability

- 5.1 Once a PNP is implemented in an end office both Parties must withdraw their SPNP offerings. The transition from existing SPNP arrangements to PNP shall occur within one hundred twenty (120) days from the date PNP is implemented in the end office. Neither Party shall charge the other Party for conversion from SPNP to PNP. The Parties shall comply with any SPNP/PNP transition processes established by the FCC and State commissions and appropriate industry number portability work groups.
- 5.2 Notwithstanding the foregoing, the Parties acknowledge that the FCC has determined once LNP has been deployed pursuant to the FCC's orders, rules and regulations, that all local exchange carriers (LECs) have the duty to provide LNP. Therefore, either Party, at any time, may seek appropriate legal or regulatory relief concerning the transition from INP to LNP or other related issues.

6. True-up

This section applies only to North Carolina and Tennessee and other rates that are interim or expressly subject to true-up under this attachment.

6.1 The interim prices for Network Elements and Other Services and Local Interconnection shall be subject to true-up according to the following procedures:

> The interim prices shall be trued-up, either up or down, based on final prices determined either by further agreement between the Parties, or by a final order (including any appeals) of the Commission which final order meets the criteria of (3) below. The Parties shall implement the true-up by comparing the actual volumes and demand for each item, together with interim prices for each item, with the final prices determined for each item. Each Party shall keep its own records upon which the trueup can be based, and any final payment from one Party to the other shall be in an

amount agreed upon by the Parties based on such records. In the event of any disagreement as between the records or the Parties regarding the amount of such trueup, the Parties agree that the body having jurisdiction over the matter shall be called upon to resolve such differences, or the Parties may mutually agree to submit the matter to the Dispute Resolution process in accordance with the provisions in the General Terms and Conditions and Attachment 1 of this Agreement.

- 6.2 The Parties may continue to negotiate toward final prices, but in the event that no such agreement is reached within nine (9) months, either Party may petition the Commission to resolve such disputes and to determine final prices for each item. Alternatively, upon mutual agreement, the Parties may submit the matter to the Dispute Resolution Process set forth in the General Terms and Conditions and Attachment 1 of the Agreement incorporated herein by reference, so long as they file the resulting Agreement with the Commission as a "negotiated Agreement" under Section 252(e) of the Act.
- 6.3 A final order of this Commission that forms the basis of a true-up shall be the final order as to prices based on appropriate cost studies, or potentially may be a final order in any other Commission proceeding which meets the following criteria:
 - (a) BellSouth and CLEC is entitled to be a full Party to the proceeding;
 - (b) It shall apply the provisions of the federal Telecommunications Act of 1996, including but not limited to Section 252(d)(1) (which contains pricing standards) and all then-effective implementing rules and regulations; and,
 - (c) It shall include as an issue the geographic deaveraging of network element prices, which deaveraged prices, if any are required by said final order, shall form the basis of any true-up.

7. Operational Support System (OSS) Rates

BellSouth has developed and made available the following mechanized systems by which GNAPS may submit LSRs electronically.

- LENSLocal Exchange Navigation SystemEDIElectronic Data Interchange
- TAG Telecommunications Access Gateway

LSRs submitted by means of one of these interactive interfaces will incur an OSS electronic ordering charge as specified in the table below. An individual LSR will be identified for billing purposes by its Purchase Order Number (PON). LSRs submitted by means other than one of these interactive interfaces (mail, fax, courier, etc.) will incur a manual order charge as specified in the table below:

| OPERATIONAL SUPPORT SYSTEMS | AL, GA, LA, MS, SC | FL, KY, NC, TN |
|--|--------------------------------|----------------|
| OSS LSR charge, per LSR received from the CLEC by one of the OSS interactive interfaces | \$3.50 | \$3.50 |
| | SOMEC | SOMEC |
| Incremental charge per LSR received from the CLEC by means other than one of the OSS interactive | See applicable rate element | \$19.99 |
| interfaces | | SOMAN |

Note: In addition to the OSS charges, applicable discounted service order and related discounted charges apply per the tariff.

Denial/Restoral OSS Charge

In the event GNAPS provides a list of customers to be denied and restored, rather than an LSR, each location on the list will require a separate PON and, therefore will be billed as one LSR per location.

Cancellation OSS Charge

GNAPS will incur an OSS charge for an accepted LSR that is later canceled by GNAPS.

Note: Supplements or clarifications to a previously billed LSR will not incur another OSS charge.

Network Elements and Other Services Manual Additive

The Commissions in Alabama, Georgia, Louisiana, Mississippi and South Carolina have ordered incremental manual non-recurring charges (NRC) for network elements and other services ordered by means other than one of the interactive interfaces. These ordered network elements and other services manual additive NRCs will apply in these states, rather than the charge per LSR.

Threshold Billing Plan

The Parties agree that GNAPS will incur the mechanized rate for all LSRs, both mechanized and manual, if the percentage of mechanized LSRs to total LSRs meets or exceeds the threshold percentages shown below:

| Year | Ratio: Mechanized/Total LSRs |
|------|------------------------------|
| 2000 | 80% |
| 2001 | 90% |

The threshold plan will be discontinued in 2002.

BellSouth will track the total LSR volume for each CLEC for each quarter. At the end of that time period, a Percent Electronic LSR calculation will be made for that quarter based on the LSR data tracked in the LCSC. If this percentage exceeds the threshold volume, all of that CLECs' future manual LSRs will be billed at the mechanized LSR rate. To allow time for obtaining and analyzing the data and updating the billing system, this billing change will take place on the first day of the second month following the end of the quarter (e.g. May 1 for 1Q, Aug 1 for 2Q, etc.). There will be no adjustments to the amount billed for previously billed LSRs.

Attachment 6 Page 1

Attachment 6

Ordering and Provisioning

Version 1Q00:3/6/00

298 of 452

TABLE OF CONTENTS

| 1. | Quality of Ordering And Provisioning |
|----|---|
| 2. | Access To Operational Support Systems |
| 3. | Miscellaneous Ordering And Provisioning Guidelines5 |

Version 1Q00:3/6/00

--- · ·

•

ORDERING AND PROVISIONING

1. Quality of Ordering and Provisioning

- 1.1 All the negotiated terms and conditions set forth in this Attachment pertain to ordering and provisioning.
- 1.2 BellSouth shall provide ordering and provisioning services to GNAPS that are equal to the ordering and provisioning services BellSouth provides to itself or any other CLEC, where technically feasible. The guidelines for ordering and provisioning are set forth in BellSouth Ordering Guide for CLECs, the BellSouth Guide to Interconnection, and the Electronic Business Rules for Local Ordering and the Local Exchange Ordering Implementation Guide, as appropriate, and as they are amended from time to time during this Agreement. The guides may be referenced at the following site: http://www.interconnection.bellsouth.com/guides/guides_p.html.
- 1.3 BellSouth shall provide all ordering and provisioning services to GNAPS during the same business hours of operation that BellSouth provisions service to its affiliates or end users. Ordering and provisioning support required by GNAPS outside of these hours will be considered outside of normal business hours and will be subject to overtime billing.
- 1.4 All other GNAPS requests for provisioning and installation services are considered outside of the normal hours of operation and may be performed subject to the application of overtime billing charges.

2. Access to Operations Support Systems

- 2.1 BellSouth shall provide GNAPS access to operations support systems ("OSS") functions for pre-ordering, ordering and provisioning, maintenance and repair and billing. Access to theOSS is available through a variety of means, including electronic interfaces. BellSouth also provides manual options. The OSS functions available to CLECs through electronic interfaces are:
- 2.2 <u>Pre-Ordering</u>. BellSouth provides electronic access to the following pre-ordering functions: service address validation, telephone number selection, service and feature availability, due date information, and upon Commission approval of confidentiality protections, to customer record information. Access is provided through the Local Exchange Navigation System (LENS) interface the Telecommunications Access Gateway (TAG) interface. Customer record information includes Customer Record Information includes but is not limited to, customer specific information in CRIS and RSAG. In addition, GNAPS shall provide to BellSouth access to customer record information including electronic access where available. Otherwise, GNAPS shall

provide paper copies of customer record information within a reasonable period of time upon request by BellSouth. The parties agree not to view, copy, or otherwise obtain access to the customer record information of any customer without that customer's permission and further agrees that GNAPS and BellSouth will obtain access to customer record information only in strict compliance with applicable laws, rules, or regulations of the State in which the service is provided.

- 2.3 <u>Service Ordering and Provisioning</u>. BellSouth provides electronic options for the exchange of ordering and provisioning information. BellSouth provides an Electronic Data Interchange (EDI) interface, the TAG ordering interface for non-complex and certain complex resale requests and certain network elements. The EDI interface can be integrated with the TAG pre-ordering interface by GNAPSor the TAG ordering interface. BellSouth provides integrated pre-ordering, ordering and provisioning capability through the LENS interface for non-complex and certain complex resale service requests.
- 2.4 Service Trouble Reporting and Repair. Service trouble reporting and repair allows GNAPS to report and monitor service troubles and obtain repair services. BellSouth shall offer GNAPS service trouble reporting in a non-discriminatory manner that provides GNAPS the equivalent ability to report and monitor service troubles that BellSouth provides to itself. BellSouth also provides GNAPS an estimated time to repair, an appointment time or a commitment time, as appropriate, on trouble reports. BellSouth provides several options for electronic trouble reporting. For exchange services, BellSouth offers GNAPS non-discriminatory access to the Trouble Analysis Facilitation Interface (TAFI). In addition, BellSouth offers an industry standard, machine-to-machine Electronic Communications Trouble Administration (ECTA) Gateway interface. For designed services, BellSouth provides non-discriminatory trouble reporting ECTA Gateway. BellSouth also offers ECTA functionality through the human-to-machine EC-CPM/TA interface. If the CLEC requests BellSouth to repair a trouble after normal working hours, the CLEC will be billed the appropriate overtime charges associated with this request pursuant to BellSouth's tariffs.
- 2.5 <u>Change Management</u>. BellSouth provides a collaborative process for change management of the electronic interfaces through the Electronic Interface Change Control Process ("EICCP). Guidelines for this process are set forth in the EICCP document, and as it is amended from time to time during this agreement.
- 2.6 <u>Migration of GNAPS to New Software Releases for National Standard Machine-to-Machine Electronic Interfaces.</u> Pursuant to the change management process, BellSouth will issue new software releases for new industry standards for its industry standard, machine-to-machine electronic interfaces. When a new release of new industry standards is implemented, BellSouth will continue to support both the new release (N) and the prior release (N-1). When BellSouth makes the next release (N+1), BellSouth will eliminate support for the (N-1) release and support the two newest releases (N and N+1). Thus, BellSouth will always support the two most current releases. BellSouth will issue documents to GNAPS with sufficient notice to

allow GNAPS to make the necessary changes to their systems and operations to migrate to the newest release in a timely fashion.

2.7 <u>Rates</u>. All costs incurred by BellSouth to develop and implement operational interfaces to the OSS shall be recovered from the carriers that use the services. Charge for use of OSS shall be as set forth in Attachments 1 and 2 of this Agreement.

3. Miscellaneous Ordering and Provisioning Guidelines

- 3.1 <u>Pending Orders</u>. To ensure the most efficient use of facilities and resources, orders placed in the hold or pending status by GNAPS will be held for a maximum of thirty (30) days from the date the order is placed on hold. After such time, if GNAPS wishes to reinstate an order, GNAPS may be required to submit a new service order.
- Single Point of Contact. GNAPS will be the single point of contact with BellSouth for 3.2 ordering activity for network elements and other services used by GNAPS to provide services to its end users, except that BellSouth may accept an order directly from another CLEC, or BellSouth, acting with authorization of the affected end user. GNAPS and BellSouth shall each execute a blanket letter of authorization with respect to customer orders. The Parties shall each be entitled to adopt their own internal processes for verification of customer authorization for orders, provided, however, that such processes shall comply with applicable state and federal law including, until superseded, the FCC guidelines and orders applicable to Presubscribed Interexchange Carrier (PIC) changes including Un-PIC. Pursuant to such an order, BellSouth may disconnect any network element associated with the service to be disconnected and being used by GNAPS to provide service to that end user and reuse such network elements or facilities to enable such other LEC to provide service to the end user. BellSouth will notify GNAPS that such an order has been processed, but will not be required to notify GNAPS in advance of such processing.
- 3.3 <u>Use of Facilities</u>. When a customer of a CLEC elects to discontinue service and transfer service to another local exchange carrier, including BellSouth, BellSouth shall have the right to reuse the facilities provided to CLEC by BellSouth for retail or resale service, loop and/or port for that customer. In addition, BellSouth may disconnect and reuse facilities when the facility is in a denied state and BellSouth has received an order to establish new service or transfer of service from a customer or a customer's CLEC at the same address served by the denied facility.
- 3.3.1 Upon receipt of a service order, BellSouth will do the following:
- 3.3.1.1 Process disconnect and reconnect orders to provision the service which shall be due dated using current interval guidelines.
- 3.3.1.2 Reuse the serving facility for the retail, resale service, or network element at the same location.

- 3.3.1.3 Notify GNAPS after the disconnect order has been completed.
- 3.4 <u>Contact Numbers</u>. The Parties agree to provide one another with toll-free contact numbers for the purpose of ordering, provisioning and maintenance of services.
- 3.5 <u>Subscription Functions</u>. In cases where BellSouth performs subscription functions for an inter-exchange carrier (i.e. PIC and LPIC changes via Customer Account Record Exchange (CARE)), BellSouth will provide the affected inter-exchange carriers with the Operating Company Number (OCN) of the local provider for the purpose of obtaining end user billing account and other end user information required under subscription requirements.
- 3.6 <u>Cancellation Charges</u>. If GNAPS cancels an order for network elements or other services, any costs incurred by BellSouth in conjunction with the provisioning of that order will be recovered in accordance with FCC No. 1 Tariff, Section 5.4.

Version 1Q00:3/6/00

_. .[.]

Attachment 7

Billing and Billing Accuracy Certification

Version 1Q00:3/6/00

•

TABLE OF CONTENTS

| 1. | Payment and Billing Arrangements | |
|----|------------------------------------|-----------|
| 2. | Billing Accuracy Certification | |
| 3. | Billing Disputes | 6 |
| 4. | RAO Hosting | 7 |
| 5. | Optional Daily Usage File | |
| 6. | Access Daily Usage File | |
| 7. | Enhanced Optional Daily Usage File | 16 |
| Ra | ıtes | Exhibit A |

BILLING AND BILLING ACCURACY CERTIFICATION

1. Payment and Billing Arrangements

All negotiated rates, terms and conditions set forth in this Attachment pertain to billing and billing accuracy certifications.

- 1.1 <u>Billing</u>. BellSouth agrees to provide billing through the Carrier Access Billing System (CABS) and through the Customer Records Information System (CRIS) depending on the particular service(s) that GNAPS requests. BellSouth will bill and record in accordance with this Agreement those charges GNAPS incurs as a result of GNAPS purchasing from BellSouth Network Elements and Other Services as set forth in this Agreement. BellSouth will format all bills in CBOS Standard or CLUB/EDI format, depending on the type of service ordered. For those services where standards have not yet been developed, BellSouth's billing format will change as necessary when standards are finalized by the industry forum.
- 1.1.1 For any service(s) BellSouth orders from GNAPS, GNAPS shall bill BellSouth in CABS format.
- 1.1.2 If either Party requests multiple billing media or additional copies of bills, the Billing Party will provide these at a reasonable cost.
- 1.2 <u>Master Account</u>. After receiving certification as a local exchange company from the appropriate regulatory agency, GNAPS will provide the appropriate BellSouth account manager the necessary documentation to enable BellSouth to establish a master account for Local Interconnection, Network Elements and Other Services, and/or resold services. Such documentation shall include the Application for Master Account, proof of authority to provide telecommunications services, an Operating Company Number ("OCN") assigned by the National Exchange Carriers Association ("NECA"), Carrier Identification Code (CIC), Group Access Code (GAC), Access Customer Name and Address (ACNA) and a tax exemption certificate, if applicable.
- 1.3 <u>Payment Responsibility</u>. Payment of all charges will be the responsibility of GNAPS. GNAPS shall make payment to BellSouth for all services billed. BellSouth is not responsible for payments not received by GNAPS from GNAPS's customer. BellSouth will not become involved in billing disputes that may arise between GNAPS and GNAPS's customer. Payments made to BellSouth as payment on account will be credited to an accounts receivable master account and not to an end user's account.
- 1.4 <u>Payment Due</u>. The payment will be due on or before the next bill date (i.e., same date in the following month as the bill date) and is payable in immediately available funds. Payment is considered to have been made when received by BellSouth.

If the payment due date falls on a Sunday or on a Holiday which is observed on a Monday, the payment due date shall be the first non-Holiday day following such Sunday or Holiday. If the payment due date falls on a Saturday or on a Holiday which is observed on Tuesday, Wednesday, Thursday, or Friday, the payment due date shall be the last non-Holiday day preceding such Saturday or Holiday. If payment is not received by the payment due date, a late payment penalty, as set forth in Section 1.7, below, shall apply.

- 1.5 <u>Tax Exemption</u>. Upon proof of tax exempt certification from GNAPS, the total amount billed to GNAPS will not include those taxes or fees for which the CLEC is exempt. GNAPS will be solely responsible for the computation, tracking, reporting and payment of all taxes and like fees associated with the services provided to the end user of GNAPS.
- 1.6 <u>Late Payment</u>. If any portion of the payment is received by BellSouth after the payment due date as set forth preceding, or if any portion of the payment is received by BellSouth in funds that are not immediately available to BellSouth, then a late payment penalty shall be due to BellSouth. The late payment penalty shall be the portion of the payment not received by the payment due date times a late factor and will be applied on a per bill basis. The late factor shall be as set forth in Section A2 of the General Subscriber Services Tariff, Section B2 of the Private Line Service Tariff or Section E2 of the Intrastate Access Tariff, whichever BellSouth determines is appropriate. GNAPS will be charged a fee for all returned checks as set forth in Section A2 of the General Subscriber Services Tariff or pursuant to the applicable state law.
- 1.7 <u>Discontinuing Service to GNAPS</u>. The procedures for discontinuing service to GNAPS are as follows:
- 1.7.1 BellSouth reserves the right to suspend or terminate service for nonpayment of services or in the event of prohibited, unlawful or improper use of BellSouth facilities or service or any other violation or noncompliance by GNAPS of the rules and regulations contained in BellSouth's tariffs.
- 1.7.2 If payment of account is not received by the bill date in the month after the original bill date, BellSouth may provide written notice to GNAPS that additional applications for service will be refused and that any pending orders for service will not be completed if payment is not received by the fifteenth day following the date of the notice. In addition, BellSouth may, at the same time, give thirty (30)days notice to GNAPS at the billing address to discontinue the provision of existing services to GNAPS at any time thereafter.
- 1.7.3 In the case of such discontinuance, all billed charges, as well as applicable termination charges, shall become due.
- 1.7.4 If BellSouth does not discontinue the provision of the services involved on the date specified in the thirty days notice and GNAPS's noncompliance continues, nothing

contained herein shall preclude BellSouth's right to discontinue the provision of the services to GNAPS without further notice.

- 1.7.5 If payment is not received or satisfactory arrangements made for payment by the date given in the written notification, GNAPS's services will be discontinued. Upon discontinuance of service on GNAPS's account, service to the GNAPS's end users will be denied. BellSouth will reestablish service at the request of the end user or GNAPS for BellSouth to reestablish service upon payment of the appropriate connection fee and subject to BellSouth's normal application procedures. GNAPS is solely responsible for notifying the end user of the proposed service disconnection. If within fifteen (15) days after an end user's service has been denied and no arrangements to reestablish service have been made consistent with this subsection, the end user's service will be disconnected.
- 1.8 Deposit Policy. When purchasing services from BellSouth, GNAPS will be required to complete the BellSouth Credit Profile and provide information regarding credit worthiness. Based on the results of the credit analysis, the Company reserves the right to secure the account with a suitable form of security deposit. Such security deposit shall take the form of cash, an Irrevocable Letter of Credit (BellSouth form), Surety Bond (BellSouth form) or, in its sole discretion, some other form of security. Any such security deposit shall in no way release GNAPS from his obligation to make complete and timely payments of his bill. Such security shall be required prior to the inauguration of service. If, in the sole opinion of BellSouth, circumstances so warrant and/or gross monthly billing has increased beyond the level initially used to determine the level of security, the BellSouth reserves the right to request additional security and/or file a Uniform Commercial Code (UCC1) security interest in GNAPS's "accounts receivables and proceeds." Interest on a security deposit, if provided in cash, shall accrue and be paid in accordance with the terms in the appropriate BellSouth tariff.
- 1.9 <u>Rates.</u> Rates for Optional Daily Usage File (ODUF), Enhanced Optional Daily Usage File (EODUF), Access Daily Usage File (ADUF), and Centralized Message Distribution Service (CMDS) are set out in Exhibit A to this Attachment. If no rate is identified in this Attachment, the rate for the specific service or function will be as set forth in applicable BellSouth tariff or as negotiated by the Parties upon request by either Party.

2. Billing Accuracy Certification

2.1 Upon request, BellSouth and GNAPS will agree upon a billing quality assurance program for all billing elements covered in this Agreement that will eliminate the need for post-billing reconciliation. Appropriate terms for access to any BellSouth documents, systems, records, and procedures for the recording and billing of charges will be part of that program.

- 2.2 As part of the billing quality assurance program, BellSouth and GNAPS will develop standards, measurements, and performance requirements for a local billing measurements process. On a regular basis BellSouth will provide GNAPS with mutually agreed upon performance measurement data that substantiates the accuracy, reliability, and integrity of the billing process for local billing. In return, GNAPS will pay all bills received from BellSouth in full by the payment due date.
- 2.3 Local billing discrepancies will be addressed in an orderly manner via a mutually agreed upon billing exemption process.
- 2.3.1 Each Party agrees to notify the other Party upon identifying a billing discrepancy. The Parties shall endeavor to resolve any billing discrepancy within sixty (60) calendar days of the notification date. A mutually agreed upon escalation process will be established for resolving local billing discrepancies as part of the billing quality assurance program.
- 2.3.2 Closure of a specific billing period will occur by joint agreement of the Parties whereby the Parties agree that such billing period is closed to any further analysis and financial transactions except those resulting from regulatory mandates. Closure will take place within a mutually agreed upon time interval from the bill date. The month being closed represents those charges that were billed or should have been billed by the designated bill date.

3. Billing Disputes

- 3.1 Where the Parties have not agreed upon a billing quality assurance program, billing disputes shall be handled pursuant to the terms of this section.
- 3.1.1 Each Party agrees to notify the other Party in writing upon the discovery of a billing dispute. In the event of a billing dispute, the Parties will endeavor to resolve the dispute within sixty (60) calendar days of the notification date.
- 3.2 If a Party disputes a charge and does not pay such charge by the payment due date, or if a payment or any portion of a payment is received by either Party after the payment due date, or if a payment or any portion of a payment is received in funds which are not immediately available to the other Party, then a late payment penalty shall be assessed. For bills rendered by either Party for payment, the late payment charge for both Parties shall be calculated based on the portion of the payment not received by the payment due date times the late factor as set forth in the following BellSouth tariffs: for services purchased from the General Subscribers Services Tariff for purposes of resale and for ports and non-designed loops, Section A2 of the General Subscriber Services Tariff; for services purchased from the Private Line Tariff; and for network elements and other services and local interconnection charges, Section E2 of the Access Service Tariff. In no event, however, shall interest be assessed by either Party

on any previously assessed late payment charges. The Parties shall assess interest on previously assessed late payment charges only in a state where it has the authority pursuant to its tariffs.

4. RAO Hosting

- 4.1 RAO Hosting, Calling Card and Third Number Settlement System (CATS) and Non-Intercompany Settlement System (NICS) services provided to GNAPS by BellSouth will be in accordance with the methods and practices regularly adopted and applied by BellSouth to its own operations during the term of this Agreement, including such revisions as may be made from time to time by BellSouth.
- 4.2 GNAPS shall furnish all relevant information required by BellSouth for the provision of RAO Hosting, CATS and NICS.
- 4.3 Compensation amounts, if applicable, will be billed by BellSouth to GNAPS on a monthly basis in arrears. Amounts due from one Party to the other (excluding adjustments) are payable within thirty (30) days of receipt of the billing statement.
- 4.4 GNAPS must have its own unique hosted RAO code. Requests for establishment of RAO status where BellSouth is the selected Centralized Message Distribution System (CMDS) interfacing host, require written notification from GNAPSto the BellSouth RAO Hosting coordinator at least eight (8) weeks prior to the proposed effective date. The proposed effective date will be mutually agreed upon between the Parties with consideration given to time necessary for the completion of required Telcordia (formerly BellCore) functions. BellSouth will request the assignment of an RAO code from its connecting contractor, currently Telcordia (formerly BellCore), on behalf of GNAPS and will coordinate all associated conversion activities.
- 4.5 BellSouth will receive messages from GNAPS that are to be processed by BellSouth, another LEC or CLEC in the BellSouth region or a LEC outside the BellSouth region.
- 4.6 BellSouth will perform invoice sequence checking, standard EMI format editing, and balancing of message data with the EMI trailer record counts on all data received from GNAPS.
- 4.7 All data received from GNAPS that is to be processed or billed by another LEC or CLEC within the BellSouth region will be distributed to that LEC or CLEC in accordance with the Agreement(s) which may be in effect between BellSouth and the involved LEC or CLEC.
- 4.8 All data received from GNAPS that is to be placed on the CMDS network for distribution outside the BellSouth region will be handled in accordance with the

agreement(s) which may be in effect between BellSouth and its connecting contractor (currently Telcordia (formerly BellCore)).

- 4.9 BellSouth will receive messages from the CMDS network that are destined to be processed by GNAPS and will forward them to GNAPS on a daily basis.
- 4.10 Transmission of message data between BellSouth and GNAPS will be via CONNECT:Direct.
- 4.11 All messages and related data exchanged between BellSouth and GNAPS will be formatted in accordance with accepted industry standards for EMI formatted records and packed between appropriate EMI header and trailer records, also in accordance with accepted industry standards.
- 4.12 GNAPS will ensure that the recorded message detail necessary to recreate files provided to BellSouth will be maintained for back-up purposes for a period of three (3) calendar months beyond the related message dates.
- 4.13 Should it become necessary for GNAPS to send data to BellSouth more than sixty (60) days past the message date(s), GNAPS will notify BellSouth in advance of the transmission of the data. If there will be impacts outside the BellSouth region, BellSouth will work with its connecting contractor and GNAPS to notify all affected Parties.
- 4.14 In the event that data to be exchanged between the two Parties should become lost or destroyed, both Parties will work together to determine the source of the problem. Once the cause of the problem has been jointly determined and the responsible Party (BellSouth or GNAPS) identified and agreed to, the company responsible for creating the data (BellSouth or GNAPS) will make every effort to have the affected data restored and retransmitted. If the data cannot be retrieved, the responsible Party will be liable to the other Party for any resulting lost revenue. Lost revenue may be a combination of revenues that could not be billed to the end users and associated access revenues. Both Parties will work together to estimate the revenue amount based upon historical data through a method mutually agreed upon. The resulting estimated revenue loss will be paid by the responsible Party to the other Party within three (3) calendar months of the date of problem resolution, or as mutually agreed upon by the Parties.
- 4.15 Should an error be detected by the EMI format edits performed by BellSouth on data received from GNAPS, the entire pack containing the affected data will not be processed by BellSouth. BellSouth will notify GNAPS of the error condition. GNAPS will correct the error(s) and will resend the entire pack to BellSouth for processing. In the event that an out-of-sequence condition occurs on subsequent packs, GNAPS will resend these packs to BellSouth after the pack containing the error has been successfully reprocessed by BellSouth.

- 4.16 In association with message distribution service, BellSouth will provide GNAPS with associated intercompany settlements reports (CATS and NICS) as appropriate.
- 4.17 In no case shall either Party be liable to the other for any direct or consequential damages incurred as a result of the obligations set out in this Agreement.

4.18 RAO Compensation

- 4.18.1 Rates for message distribution service provided by BellSouth for GNAPS are as set forth in Exhibit A to this Attachment.
- 4.18.2 Rates for data transmission associated with message distribution service are as set forth in Exhibit A to this Attachment.
- 4.18.3 Data circuits (private line or dial-up) will be required between BellSouth and GNAPS for the purpose of data transmission. Where a dedicated line is required, GNAPS will be responsible for ordering the circuit, overseeing its installation and coordinating the installation with BellSouth. GNAPS will also be responsible for any charges associated with this line. Equipment required on the BellSouth end to attach the line to the mainframe computer and to transmit successfully ongoing will be negotiated on a case by case basis. Where a dial-up facility is required, dial circuits will be installed in the BellSouth data center by BellSouth and the associated charges assessed to GNAPS. Additionally, all message toll charges associated with the use of the dial circuit by GNAPS will be the responsibility of GNAPS. Associated equipment on the BellSouth end, including a modern, will be negotiated on a case by case basis between the Parties.
- 4.18.4 All equipment, including moderns and software, that is required on the GNAPS end for the purpose of data transmission will be the responsibility of GNAPS.
- 4.19 Intercompany Settlements Messages
- 4.19.1 This Section addresses the settlement of revenues associated with traffic originated from or billed by GNAPS as a facilities based provider of local exchange telecommunications services outside the BellSouth region. Only traffic that originates in one Bell operating territory and bills in another Bell operating territory is included. Traffic that originates and bills within the same Bell operating territory will be settled on a local basis between GNAPS and the involved company(ies), unless that company is participating in NICS.
- 4.19.2 Both traffic that originates outside the BellSouth region by GNAPS and is billed within the BellSouth region, and traffic that originates within the BellSouth region and is billed outside the BellSouth region by GNAPS, is covered by this Agreement (CATS). Also covered is traffic that either is originated by or billed by GNAPS, involves a

company other than GNAPS, qualifies for inclusion in the CATS settlement, and is not originated or billed within the BellSouth region (NICS).

- 4.19.3 Once GNAPS is operating within the BellSouth territory, revenues associated with calls originated and billed within the BellSouth region will be settled via Telcordia (formerly BellCore)'s, its successor or assign, NICS system.
- 4.19.4 BellSouth will receive the monthly NICS reports from Telcordia (formerly BellCore), its successor or assign, on behalf of GNAPS. BellSouth will distribute copies of these reports to GNAPSon a monthly basis.
- 4.19.5 BellSouth will receive the monthly Calling Card and Third Number Settlement System (CATS) reports from Telcordia (formerly BellCore), its successor or assign, on behalf of GNAPS. BellSouth will distribute copies of these reports to GNAPS on a monthly basis.
- 4.19.6 BellSouth will collect the revenue earned by GNAPS from the Bell operating company in whose territory the messages are billed (CATS), less a per message billing and collection fee of five cents (\$0.05), on behalf of GNAPS. BellSouth will remit the revenue billed by GNAPS to the Bell operating company in whose territory the messages originated, less a per message billing and collection fee of five cents (\$0.05), on behalf on GNAPS. These two amounts will be netted together by BellSouth and the resulting charge or credit issued to GNAPS via a monthly Carrier Access Billing System (CABS) miscellaneous bill.
- 4.19.7 BellSouth will collect the revenue earned by GNAPS within the BellSouth territory from another CLEC also within the BellSouth territory (NICS) where the messages are billed, less a per message billing and collection fee of five cents (\$0.05), on behalf of GNAPS. BellSouth will remit the revenue billed by GNAPS within the BellSouth region to the CLEC also within the BellSouth region, where the messages originated, less a per message billing and collection fee of five cents (\$0.05). These two amounts will be netted together by BellSouth and the resulting charge or credit issued to GNAPS via a monthly Carrier Access Billing System (CABS) miscellaneous bill.

BellSouth and GNAPS agree that monthly netted amounts of less than fifty dollars (\$50.00) will not be settled.

5. Optional Daily Usage File

5.1 Upon written request from GNAPS, BellSouth will provide the Optional Daily Usage File (ODUF) service to GNAPS pursuant to the terms and conditions set forth in this section.

Version 1Q00:3/6/00

- 5.2 The GNAPS shall furnish all relevant information required by BellSouth for the provision of the Optional Daily Usage File.
- 5.3 The Optional Daily Usage Feed will contain billable messages that were carried over the BellSouth Network and processed in the BellSouth Billing System, but billed to a GNAPS customer.

Charges for delivery of the Optional Daily Usage File will appear on the GNAPSs' monthly bills. The charges are as set forth in Exhibit A to this Attachment.

- 5.4 The Optional Daily Usage Feed will contain both rated and unrated messages. All messages will be in the standard Alliance for Telecommunications Industry Solutions (ATIS) EMI record format.
- 5.5 Messages that error in the billing system of the GNAPS will be the responsibility of the GNAPS. If, however, the GNAPS should encounter significant volumes of errored messages that prevent processing by the GNAPS within its systems, BellSouth will work with the GNAPS to determine the source of the errors and the appropriate resolution.
- 5.6 The following specifications shall apply to the Optional Daily Usage Feed.
- 5.6.1 Usage To Be Transmitted
- 5.6.1.1 The following messages recorded by BellSouth will be transmitted to the GNAPS:
 - Message recording for per use/per activation type services (examples: Three Way Calling, Verify, Interrupt, Call Return, ETC.)
 - Measured billable Local
 - Directory Assistance messages
 - IntraLATA Toll
 - WATS & 800 Service
 - N11
 - Information Service Provider Messages
 - Operator Services Messages
 - Operator Services Message Attempted Calls (Network Element only)
 - Credit/Cancel Records
 - Usage for Voice Mail Message Service
- 5.6.1.2 Rated Incollects (originated in BellSouth and from other companies) can also be on Optional Daily Usage File. Rated Incollects will be intermingled with BellSouth recorded rated and unrated usage. Rated Incollects will not be packed separately.

- 5.6.1.3 BellSouth will perform duplicate record checks on records processed to Optional Daily Usage File. Any duplicate messages detected will be deleted and not sent to GNAPS.
- 5.6.1.4 In the event that GNAPS detects a duplicate on Optional Daily Usage File they receive from BellSouth, GNAPS will drop the duplicate message (GNAPS will not return the duplicate to BellSouth).

5.6.2 Physical File Characteristics

- 5.6.2.1 The Optional Daily Usage File will be distributed to GNAPS via an agreed medium with CONNECT:Direct being the preferred transport method. The Daily Usage Feed will be a variable block format (2476) with an LRECL of 2472. The data on the Daily Usage Feed will be in a non-compacted EMI format (175 byte format plus modules). It will be created on a daily basis (Monday through Friday except holidays). Details such as dataset name and delivery schedule will be addressed during negotiations of the distribution medium. There will be a maximum of one dataset per workday per OCN.
- 5.6.2.2 Data circuits (private line or dial-up) may be required between BellSouth and GNAPS for the purpose of data transmission. Where a dedicated line is required, GNAPS will be responsible for ordering the circuit, overseeing its installation and coordinating the installation with BellSouth. GNAPS will also be responsible for any charges associated with this line. Equipment required on the BellSouth end to attach the line to the mainframe computer and to transmit successfully ongoing will be negotiated on a case by case basis. Where a dial-up facility is required, dial circuits will be installed in the BellSouth data center by BellSouth and the associated charges assessed to GNAPS. Additionally, all message toll charges associated with the use of the dial circuit by GNAPS will be the responsibility of GNAPS. Associated equipment on the BellSouth end, including a modem, will be negotiated on a case by case basis between the Parties. All equipment, including modems and software, that is required on GNAPS end for the purpose of data transmission will be the responsibility of GNAPS.

5.6.3 Packing Specifications

- 5.6.3.1 A pack will contain a minimum of one message record or a maximum of 99,999 message records plus a pack header record and a pack trailer record. One transmission can contain a maximum of 99 packs and a minimum of one pack.
- 5.6.3.2 The OCN, From RAO, and Invoice Number will control the invoice sequencing. The From RAO will be used to identify to GNAPS which BellSouth RAO that is sending the message. BellSouth and GNAPS will use the invoice sequencing to control data exchange. BellSouth will be notified of sequence failures identified by GNAPS and resend the data as appropriate.

The data will be packed using ATIS EMI records.

5.6.4 Pack Rejection

5.6.4.1 GNAPS will notify BellSouth within one business day of rejected packs (via the mutually agreed medium). Packs could be rejected because of pack sequencing discrepancies or a critical edit failure on the Pack Header or Pack Trailer records (i.e. out-of-balance condition on grand totals, invalid data populated). Standard ATIS EMI Error Codes will be used. GNAPS will not be required to return the actual rejected data to BellSouth. Rejected packs will be corrected and retransmitted to GNAPS by BellSouth.

5.6.5 <u>Control Data</u>

GNAPS will send one confirmation record per pack that is received from BellSouth. This confirmation record will indicate GNAPS received the pack and the acceptance or rejection of the pack. Pack Status Code(s) will be populated using standard ATIS EMI error codes for packs that were rejected by GNAPS for reasons stated in the above section.

5.6.6 <u>Testing</u>

5.6.6.1 Upon request from GNAPS, BellSouth shall send test files to GNAPS for the Optional Daily Usage File. The Parties agree to review and discuss the file's content and/or format. For testing of usage results, BellSouth shall request that GNAPS set up a production (LIVE) file. The live test may consist of GNAPS's employees making test calls for the types of services GNAPS requests on the Optional Daily Usage File. These test calls are logged by GNAPS, and the logs are provided to BellSouth. These logs will be used to verify the files. Testing will be completed within 30 calendar days from the date on which the initial test file was sent.

6. Access Daily Usage File

- 6.1. Upon written request from GNAPS, BellSouth will provide the Access Daily Usage File (ADUF) service to GNAPS pursuant to the terms and conditions set forth in this section.
- 6.2 The GNAPS shall furnish all relevant information required by BellSouth for the provision of the Access Daily Usage File.
- 6.3 The Access Daily Usage Feed will contain access messages associated with a port that GNAPS has purchased from BellSouth

- 6.4 Charges for delivery of the Access Daily Usage File will appear on the GNAPSs' monthly bills. The charges are as set forth in Exhibit A to this Attachment. All messages will be in the standard Alliance for Telecommunications Industry Solutions (ATIS) EMI record format.
- 6.5 Messages that error in the billing system of the GNAPS will be the responsibility of the GNAPS. If, however, the GNAPS should encounter significant volumes of errored messages that prevent processing by the GNAPS within its systems, BellSouth will work with the GNAPS to determine the source of the errors and the appropriate resolution.

6.6 Usage To Be Transmitted

6.6.1 The following messages recorded by BellSouth will be transmitted to GNAPS:

Originating and terminating interstate and intrastate access records associated with a port.

Terminating access records for undetermined jurisdiction access records associated with a port.

6.6.2 When GNAPS purchases Network Element ports from BellSouth and calls are made using these ports, BellSouth will handle the calls as follows:

Originating from Network Element and carried by Interexchange Carrier:

BellSouth will bill network element to CLEC and send access record to the CLEC via ADUF

Originating from network element and carried by BellSouth (GNAPS is BellSouth's toll customer):

BellSouth will bill resale toll rates to GNAPS and send toll record for the end user toll billing purposes via ODUF (Optional Daily Usage File). Access record will be sent to GNAPS via ADUF.

Terminating on network element and carried by Interexchange Carrier:

BellSouth will bill network element to GNAPS and send access record to GNAPS.

Terminating on network element and carried by BellSouth:

BellSouth will bill network element to GNAPS and send access record to GNAPS.

Version 1Q00:3/6/00

- 6.6.3 BellSouth will perform duplicate record checks on records processed to the Access Daily Usage File. Any duplicate messages detected will be dropped and not sent to GNAPS.
- 6.6.4 In the event that GNAPS detects a duplicate on the Access Daily Usage File they receive from BellSouth, GNAPS will drop the duplicate message (GNAPS will not return the duplicate to BellSouth.)

6.6.5 <u>Physical File Characteristics</u>

- 6.6.5.1 The Access Daily Usage File will be distributed to GNAPS via an agreed medium with CONNECT:Direct being the preferred transport method. The Daily Usage Feed will be a fixed block format (2476) with an LRECL of 2472. The data on the Daily Usage Feed will be in a non-compacted EMI format (210 byte format plus modules). It will be created on a daily basis (Monday through Friday except holidays). Details such as dataset name and delivery schedule will be addressed during negotiations of the distribution medium. There will be a maximum of one dataset per workday per OCN.
- 6.6.5.2 Data circuits (private line or dial-up) may be required between BellSouth and GNAPS for the purpose of data transmission. Where a dedicated line is required, GNAPS will be responsible for ordering the circuit, overseeing its installation and coordinating the installation with BellSouth. GNAPS will also be responsible for any charges associated with this line. Equipment required on the BellSouth end to attach the line to the mainframe computer and to transmit successfully ongoing will be negotiated on a case by case basis. Where a dial-up facility is required, dial circuits will be installed in the BellSouth data center by BellSouth and the associated charges assessed to GNAPS. Additionally, all message toll charges associated with the use of the dial circuit by GNAPS will be the responsibility of GNAPS. Associated equipment on the BellSouth end, including a modem, will be negotiated on a case by case basis between the Parties. All equipment, including modems and software, that is required on GNAPS end for the purpose of data transmission will be the responsibility of GNAPS.

6.6.6 Packing Specifications

- 6.6.6.1 A pack will contain a minimum of one message record or a maximum of 99,999 message records plus a pack header record and a pack trailer record. One transmission can contain a maximum of 99 packs and a minimum of one pack.
- 6.6.6.2 The OCN, From RAO, and Invoice Number will control the invoice sequencing. The From RAO will be used to identify to GNAPS which BellSouth RAO that is sending the message. BellSouth and GNAPS will use the invoice sequencing to control data exchange. BellSouth will be notified of sequence failures identified by GNAPS and resend the data as appropriate.

The data will be packed using ATIS EMI records.

6.6.7 Pack Rejection

6.6.7.1 GNAPS will notify BellSouth within one business day of rejected packs (via the mutually agreed medium). Packs could be rejected because of pack sequencing discrepancies or a critical edit failure on the Pack Header or Pack Trailer records (i.e. out-of-balance condition on grand totals, invalid data populated). Standard ATIS EMI Error Codes will be used. GNAPS will not be required to return the actual rejected data to BellSouth. Rejected packs will be corrected and retransmitted to GNAPS by BellSouth.

6.6.8 <u>Control Data</u>

GNAPS will send one confirmation record per pack that is received from BellSouth. This confirmation record will indicate GNAPS received the pack and the acceptance or rejection of the pack. Pack Status Code(s) will be populated using standard ATIS EMI error codes for packs that were rejected by GNAPS for reasons stated in the above section.

- 6.6.9 <u>Testing</u>
- 6.6.9.1 Upon request from GNAPS, BellSouth shall send test files to GNAPS for the Access Daily Usage File. Testing shall consist of actual calls made from live accounts. A call log shall be supplied along with test request information. The Parties agree to review and discuss the file's content and/or format.

7. Enhanced Optional Daily Usage File

- 7.1 Upon written request from GNAPS, BellSouth will provide the Enhanced Optional Daily Usage File (EODUF) service to GNAPS pursuant to the terms and conditions set forth in this section. EODUF will only be sent to existing ODUF subscribers who request the EODUF option.
- 7.2 The GNAPS shall furnish all relevant information required by BellSouth for the provision of the Enhanced Optional Daily Usage File.
- 7.3 The Enhanced Optional Daily Usage File (EODUF) will provide usage data for local calls originating from resold Flat Rate Business and Residential Lines.

Charges for delivery of the Enhanced Optional Daily Usage File will appear on the GNAPSs' monthly bills. The charges are as set forth in Exhibit A to this Attachment.

- 7.4 All messages will be in the standard Alliance for Telecommunications Industry Solutions (ATIS) EMI record format.
- 7.5 Messages that error in the billing system of the GNAPS will be the responsibility of the GNAPS. If, however, the GNAPS should encounter significant volumes of errored messages that prevent processing by the GNAPS within its systems, BellSouth will work with the GNAPS to determine the source of the errors and the appropriate resolution.
- 7.6 The following specifications shall apply to the Optional Daily Usage Feed.
- 7.6.1 Usage To Be Transmitted
- 7.6.1.1 The following messages recorded by BellSouth will be transmitted to the GNAPS:

Customer usage data for flat rated local call originating from CLEC end user lines (1FB or 1FR). The EODUF record for flat rate messages will include:

- Date of Call From Number To Number Connect Time Conversation Time Method of Recording From RAO Rate Class Message Type Billing Indicators Bill to Number
- 7.6.1.2 BellSouth will perform duplicate record checks on EODUF records processed to Optional Daily Usage File. Any duplicate messages detected will be deleted and not sent to GNAPS.
- 7.6.1.3 In the event that GNAPS detects a duplicate on Enhanced Optional Daily Usage File they receive from BellSouth, GNAPS will drop the duplicate message (GNAPS will not return the duplicate to BellSouth).
- 7.6.2 Physical File Characteristics
- 7.6.2.1 The Enhanced Optional Daily Usage Feed will be distributed to GNAPS over their existing Optional Daily Usage File (ODUF) feed. The EODUF messages will be intermingled among GNAPS's Optional Daily Usage File (ODUF) messages. The EODUF will be a variable block format (2476) with an LRECL of 2472. The data on

Version 1Q00:3/6/00

the EODUF will be in a non-compacted EMI format (175 byte format plus modules). It will be created on a daily basis (Monday through Friday except holidays).

- 7.6.2.2 Data circuits (private line or dial-up) may be required between BellSouth and GNAPS for the purpose of data transmission. Where a dedicated line is required, GNAPS will be responsible for ordering the circuit, overseeing its installation and coordinating the installation with BellSouth. GNAPS will also be responsible for any charges associated with this line. Equipment required on the BellSouth end to attach the line to the mainframe computer and to transmit successfully ongoing will be negotiated on a case by case basis. Where a dial-up facility is required, dial circuits will be installed in the BellSouth data center by BellSouth and the associated charges assessed to GNAPS. Additionally, all message toll charges associated with the use of the dial circuit by GNAPS will be the responsibility of GNAPS. Associated equipment on the BellSouth end, including a modern, will be negotiated on a case by case basis between the Parties. All equipment, including moderns and software, that is required on GNAPS end for the purpose of data transmission will be the responsibility of GNAPS.
- 7.6.3 Packing Specifications

_ -

- 7.6.3.1 A pack will contain a minimum of one message record or a maximum of 99,999 message records plus a pack header record and a pack trailer record. One transmission can contain a maximum of 99 packs and a minimum of one pack.
- 7.6.3.2 The Operating Company Number (OCN), From Revenue Accounting Office (RAO), and Invoice Number will control the invoice sequencing. The From RAO will be used to identify to GNAPS which BellSouth RAO that is sending the message. BellSouth and GNAPS will use the invoice sequencing to control data exchange. BellSouth will be notified of sequence failures identified by GNAPS and resend the data as appropriate.

The data will be packed using ATIS EMI records.

Version 1Q00:3/6/00

BELLSOUTH/GNAPS RATES ODUF/EDOUF/ADUF/CMDS

| | | | · | | | ATES BY STAT | re. | · · · · · · · | | |
|--|-------------------|--------------|-------------|-------------|----------------|---|-------------|----------------|-------------|-------------|
| DESCRIPTION | USOC | AL | FL | GA | КY | LA | MS | NC | SC | TN |
| ODUF/EODUF/ADUF/CMDS | 70.00000000000000 | i de cièrmai | | | 1.001 (1.0020) | 101000000000000000000000000000000000000 | | nyių neiekto i | | |
| ODUF: Recording, per message | N/A | \$0 0002 | \$0.008 | \$0.008 | \$0 0008611 | \$0.00019 | \$0.0001179 | \$0 008 | \$0 0002862 | \$0.008 |
| ODUF: Message Processing, per message | N/A | \$0 0033 | \$0.004 | \$0 004 | \$0 0032357 | \$0.0024 | \$0.0032089 | \$0 004 | \$0 0032344 | \$0.00 |
| EODUF: Message Processing, per message | N/A | \$0.004 | \$0 004 | \$0 004 | \$0.004 | \$0.004 | \$0.004 | \$0 004 | \$0.004 | \$0.00 |
| ADUF: Message Processing, per message | N/A | \$0.004 | \$0 004 | \$0 004 | \$0 004 | \$0.004 | \$0 004 | \$0 004 | \$0.004 | \$0.00 |
| CMDS: Message Processing, per message | N/A | \$0 004 | \$0 004 | \$0 004 | \$0 004 | \$0 004 | \$0 004 | \$0.004 | \$0.004 | \$0.004 |
| ODUF: Message Processing, per magnetic tape provisioned | N/A | \$55 19 | \$54.95 | \$54 95 | \$55.68 | \$47 30 | \$54 62 | \$54.95 | \$54.72 | \$54.9 |
| EODUF: Message Processing, per magnetic tape provisioned | N/A | \$47.30 | \$47 30 | \$47 30 | \$47.30 | \$47 30 | \$47.30 | \$47 30 | \$47.30 | \$47.30 |
| ODUF: Data Transmission (CONNECT:DIRECT), per message | N/A | \$0.00004 | \$0.001 | \$0 001 | \$0 0000365 | 50.00003 | \$0 0000354 | \$0.001 | \$0.0000357 | \$0.00 |
| EQDUF: Data Transmission (CONNECT:DIRECT), per message | N/A | \$0 0000364 | \$0 0000364 | \$0 0000364 | \$0 0000364 | \$0 0000364 | \$0 0000364 | \$0.0000364 | \$0 0000364 | \$0 00003 |
| DUF: Data Transmission (CONNECT:DIRECT), per message | N/A | \$0 001 | \$0.001 | \$0 001 | \$0.001 | \$0.001 | \$0.001 | \$0 001 | \$0.001 | \$0.00 |
| CMDS: Data Transmission (CONNECT:DIRECT), per message | N/A | \$0 001 | \$0.001 | \$0.001 | \$0.001 | \$0 001 | \$0 001 | \$0 001 | \$0 001 | \$0.00 |

NOTES:

It no rate is dentified in the contract, the rate for the specific service or function will be as set torth in applicable BellSouth tentf or as negotiated by the parties upon request by ether party.

Attachment 8 Page 1

Attachment 8

Rights-of-Way, Conduits and Pole Attachments

Version 1Q00:3/6/00

.

Rights-of-Way, Conduits and Pole Attachments

BellSouth will provide nondiscriminatory access to any pole, duct, conduit, or right-of-way owned or controlled by BellSouth pursuant to 47 U.S.C. § 224, as amended by the Act, pursuant to terms and conditions of a license agreement subsequently negotiated with BellSouth's Competitive Structure Provisioning Center.

Version 1Q00:3/6/00

Attachment 9

Performance Measurements

Version 1Q00: 3/6/00

TABLE OF CONTENTS

| Serv | ice Performance Measurements And Enforcement Mechanisms | 3 |
|------|---|-----|
| 1. | Scope | 3 |
| 2. | Reporting | 3 |
| 3. | Modifications to Measurements | 3 |
| 4. | Enforcement Mechanisms | 4 |
| EXI | fiBiT A | 10 |
| EXI | IBIT B | 78 |
| EXI | IIBIT C | 84 |
| EXI | AIBIT D | 100 |
| EXI | HBIT E | 106 |

Version 1Q00: 3/6/00

.

Service Performance Measurements And Enforcement Mechanisms

1. <u>Scope</u>

This Attachment includes Enforcement Measurements with corresponding Enforcement Mechanisms applicable to this Agreement.

2. <u>Reporting</u>

- 2.1 In providing services pursuant to this Agreement, BellSouth will report its performance to GNAPS in accordance with BellSouth's Service Quality Measurements, which are contained in this Attachment as Exhibit A and in accordance with BellSouth's Enforcement Measurements, which are contained in this Attachment as Exhibit B.
- 2.2 BellSouth will make performance reports available to GNAPS on a monthly basis. The reports will contain information collected in each performance category and will be available to GNAPS through some electronic medium to be determined by BellSouth. BellSouth will also provide electronic access to the raw data underlying the performance measurements. Within thirty (30) days of execution of this Agreement, BellSouth will provide a detailed session of instruction to GNAPS regarding access to the reports and to the raw data as well as the nature of the format of the data provided.

3. Modifications to Measurements

- 3.1 Service Quality Measurements
- 3.1.1 BellSouth will update the Service Quality Measurements contained in Exhibit A of this Attachment each calendar quarter. BellSouth will not delete any Service Quality Measurement without prior written consent of GNAPS. GNAPS may provide input to BellSouth regarding any suggested additions, deletions or other modifications to the Service Quality Measurements. BellSouth will provide notice of all changes to the Service Quality Measurements via BellSouth's internet website.
- 3.1.2 Notwithstanding the foregoing, BellSouth may, from time to time, be ordered by a regulatory or judicial body to modify or amend the Service Quality Measurements. BellSouth will make all such changes to the Service Quality Measurements pursuant to Section ______ of the General Terms and Conditions of this Agreement, incorporated herein by reference.
- 3.1.3 Notwithstanding any other provision of this Agreement, in the event

a dispute arises regarding the modification or amendment of the Service Quality Measurements, the parties will refer the dispute to the Commission.

- 3.2 Enforcement Measurements and Statistical Test
- 3.2.1 In order for BellSouth to accurately administer the Enforcement Measurements contained in Exhibit B of this Attachment, the Enforcement Measurements shall be modified or amended only if BellSouth determines such modification or amendment is necessary. However, BellSouth will not delete any Enforcement Measurement without prior written consent of GNAPS. BellSouth will notify GNAPS of any such modification or amendment to the Enforcement Measurements via BellSouth's internet website.
- 3.2.2 Notwithstanding the foregoing, BellSouth may, from time to time, be ordered by a regulatory or judicial body to modify or amend the Enforcement Measurements and/or Statistical Test. BellSouth will make all such changes to the Enforcement Measurements and/or Statistical Test pursuant to Section _____ of the General Terms and Conditions of this Agreement, incorporated herein by reference.
- 3.2.3 Notwithstanding any other provision of this Agreement, in the event a dispute arises regarding the modification or amendment of the Enforcement Measurements and/or Statistical Test, the parties will refer the dispute to the Commission.

4. Enforcement Mechanisms

4.1 <u>Purpose</u>

This section establishes meaningful and significant enforcement mechanisms voluntarily provided by BellSouth to verify and maintain compliance between BellSouth and GNAPS's operations as well as to maintain access to Operational Support System (OSS) functions. This section provides the terms and conditions for such self-effectuating enforcement mechanisms.

4.2 <u>Effective Date</u>

The enforcement mechanisms set forth in this section shall only become effective upon an effective FCC order, which has not been stayed, authorizing BellSouth to provide interLATA telecommunications services under section 271 of the Act within a particular state and shall only apply to BellSouth's performance in any state in which the FCC has granted BellSouth interLATA authority.

4.3 <u>Definitions</u>

- 4.3.1 <u>Enforcement Measurement Elements</u> means the performance measurements set forth in Exhibit B, attached hereto and incorporated herein by this reference.
- 4.3.2 <u>Enforcement Measurement Benchmark</u> means a competitive level of performance negotiated by BellSouth used to compare the performance of BellSouth and GNAPS where no analogous process, product or service is feasible. See Exhibit B.
- 4.3.3 <u>Enforcement Measurement Compliance means comparing performance</u> levels provided to BellSouth retail customers with performance levels provided by BellSouth to the CLEC customer, as set forth in Exhibit C, attached hereto and incorporated herein by this reference.
- 4.3.4 <u>Test Statistic and Balancing Critical Value</u> is the means by which enforcement will be determine using statistically valid equations. See Exhibit C.
- 4.3.5 <u>Cell</u> is the point (below the wire center level) at which like-to-like comparisons are made. For example, all BellSouth retail POTS services, for residential customers, requiring a dispatch in a particular wire center, at a particular point in time will be compared directly to GNAPS resold services for residential customers, requiring a dispatch, in the same wire center, at a particular point in time. When determining compliance, these cells can have a positive or negative value. See Exhibit C.
- 4.3.6 <u>Affected Volume</u> means that proportion of the total GNAPS volume or CLEC Aggregate volume for which remedies will be paid.
- 4.3.7 <u>Parity Gap</u> refers to the incremental departure from a compliant-level of service. (See Exhibit D). This is also referred to as "diff" in the Statistical paper (See Exhibit C).
- 4.3.8 <u>Tier-1 Enforcement Mechanisms</u> means self-executing liquidated damages paid directly to GNAPS when BellSouth delivers non-compliant performance of any one of the Enforcement Measurement Elements for any month as calculated by BellSouth.
- 4.3.9 <u>Tier-2 Enforcement Mechanisms</u> means Assessments paid directly to a state Public Service Commission ("Commission") or its designee. Tier 2 Enforcement Mechanisms are triggered by three consecutive monthly failures in a quarter in which BellSouth performance is out of compliance or does not meet the benchmarks for the aggregate of all CLEC data as

calculated by BellSouth for a particular Enforcement Measurement Element.

- 4.3.10 <u>Tier-3 Enforcement Mechanisms</u> means the voluntary suspension of additional marketing and sales of long distance services triggered by excessive repeat failures of those specific submeasures as defined in Exhibit D attached hereto and incorporated herein by this reference.
- 4.4 <u>Application</u>
- 4.4.1 The application of the Tier-1, Tier-2, and Tier-3 Enforcement Mechanisms does not forcelose other non-contractual legal and regulatory claims and remedies available to GNAPS.
- 4.4.2 Proof of damages resulting from BellSouth's failure to maintain Enforcement Measurement Compliance would be difficult to ascertain and, therefore, liquidated damages are a reasonable approximation of any contractual damage. Liquidated damages under this provision are not intended to be a penalty.
- 4.5 <u>Methodology</u>
- 4.5.1 Ticr-1 Enforcement Mechanisms will be triggered by BellSouth's failure to achieve Enforcement Measurement Compliance or Enforcement Measurement Benchmarks for the State for a given Enforcement Measurement Element in a given month based upon a test statistic and balancing critical value calculated by BellSouth utilizing BellSouth generated data. The method of calculation is attached hereto as Exhibit D and incorporated herein by this reference.
- 4.5.1.1 Tier-1 Enforcement Mechanisms apply on a per transaction basis for each negative cell and will escalate based upon the number of consecutive months that BellSouth has reported non-compliance.
- 4.5.1.2 Fee Schedule for Tier-1 Enforcement Mechanisms is shown in Table-1 attached hereto as Exhibit E and incorporated herein by this reference. Failures beyond Month 6 (as set forth in Table 1) will be subject to Month 6 fees.
- 4.5.2 Tier-2 Enforcement Mechanisms will be triggered by BellSouth's failure
 to achieve Enforcement Measurement Compliance or Enforcement Measurement Benchmarks for the State in a given calendar quarter based upon a statistically valid equation calculated by BellSouth utilizing BellSouth generated data. The method of calculation is attached hereto as Exhibit D and incorporated herein by reference.

- 4.5.2.1 Tier- 2 Enforcement Mechanisms apply, for an aggregate of all CLEC data generated by BellSouth, on a per transaction basis for each negative cell for a particular Enforcement Measurement Element.
- 4.5.2.2 Fee Schedule for Total Quarterly Tier-2 Enforcement Mechanisms is show in Table-2 attached hereto as Exhibit E and incorporated herein by this reference.
- 4.5.3 Tier-3 Enforcement Mechanisms will be triggered by BellSouth's failure to achieve Enforcement Measurement Compliance or Enforcement Measurement Benchmarks for a State in a given calendar quarter. The method of calculation for specified submeasures is identical to the method of calculation for Tier-2 Enforcement Mechanisms as described above. The specific submeasures which are the mechanism for triggering and removing a Tier-3 Enforcement Mechanisms are described in more detail in Exhibit D attached hereto and incorporated herein by this reference.
- 4.6 Payment of Tier-1 and Tier-2 Amounts
- 4.6.1 If BellSouth performance triggers an obligation to pay Tier-1 Enforcement Mechanisms to GNAPS or an obligation to remit Tier-2 Enforcement Mechanisms to the Commission, BellSouth shall make payment in the required amount on or before the thirtieth (30th) day following the due date of the performance measurement report for the month in which the obligation arose.
- 4.6.2 For each day after the due date that BellSouth fails to pay GNAPS the required amount, BellSouth will pay interest to GNAPS at the maximum rate permitted by state law.
- 4.6.3 For each day after the due date that BellSouth fails to pay the Tier-2 Enforcement Mechanisms, BellSouth will pay the Commission an additional \$1,000 per day.
- 4.6.4 If GNAPS disputes the amount paid to GNAPS for Tier-1 Enforcement Mechanisms, GNAPS shall submit a written claim to BellSouth within sixty (60) days after the date of the performance measurement report for which the obligation arose. BellSouth shall investigate all claims and provide GNAPS written findings within thirty (30) days after receipt of the claim. If BellSouth determines GNAPS is owed additional amounts, BellSouth shall pay GNAPS such additional amounts within thirty (30) days after its findings along with interest paid at the maximum rate permitted by law.

- 4.6.5 At the end of each calendar year, BellSouth will have its independent auditing and accounting firm certify that the results of all Tier-1 and Tier-2 Enforcement Mechanisms were paid and accounted for in accordance with Generally Accepted Account Principles (GAAP).
- 4.7 Limitations of Liability
- 4.7.1 BellSouth will not be responsible for GNAPS acts or omissions that cause performance measures to be missed or fail, including but not limited to accumulation and submission of orders at unreasonable quantities or times or failure to submit accurate orders or inquiries. BellSouth shall provide GNAPS with reasonable notice of such acts or omissions and provide GNAPS any such supporting documentation.
- 4.7.2 BellSouth shall not be obligated for Tier-1, Tier-2 or Tier 3 Enforcement Mechanisms for non-compliance with a performance measure if such noncompliance was the result of an act or omission by GNAPS that is in bad faith.
- 4.7.3 BellSouth shall not be obligated to pay Tier-1 Enforcement Mechanisms or Tier-2 Enforcement Mechanism for non-compliance with a performance measurement if such non-compliance was the result of any of the following: a Force Majeure event as set forth in the General Terms and Conditions of this Agreement; an act or omission by GNAPS that is contrary to any of its obligations under its Interconnection Agreement with BellSouth; an act or omission by GNAPS that is contrary to any of its obligations under the Act, Commission rule, or state law; an act or omission associated with third-party systems or equipment; or any occurrence that results from an incident reasonably related to the Y2K problem.
- 4.7.4 It is not the intent of the Parties that BellSouth be liable for both Tier-2 Enforcement Mechanisms and any other assessments or sanctions imposed by the Commission. GNAPS will not oppose any effort by BellSouth to set off Tier-2 Enforcement Mechanisms from any additional assessment imposed by the Commission.
- 4.7.5 Payment of any Tier-1 or Tier-2 Enforcement Mechanisms shall not be considered as an admission against interest or an admission of liability or culpability in any legal, regulatory or other proceeding relating to
 BellSouth's performance. The payment of any Tier-1 Enforcement Mechanisms to GNAPS shall release BellSouth for any liability associated with or related to the service performance measurement for the month for which the Enforcement Mechanisms was paid to GNAPS.

- 4.7.6 GNAPS acknowledges and argues that the Enforcement Mechanisms contained in this attachment have been provided by BellSouth on a completely voluntary basis in order to maintain compliance between BellSouth and GNAPS. Therefore, GNAPS may not use the existence of this section or any payments of any Tier-1 or Tier-2 Enforcement Mechanisms under this section as evidence that BellSouth has not complied with or has violated any state or federal law or regulation.
- 4.8 Enforcement Mechanism Caps
- 4.8.1 BellSouth's liability for the payment of Tier-1 and Tier-2 Enforcement Mechanisms shall be collectively capped at \$625M per year for the entire BellSouth region as set forth below.

| AL - \$54M | MS - \$44M |
|-------------|-------------------|
| FL - \$122M | NC - \$77M |
| GA - \$131M | SC - \$47M |
| KY - \$34M | TN - \$57M |
| LA - \$59M | |
| Region | al Total - \$625M |

- 4.8.2 If BellSouth's liability for the payment of Tier-1 and Tier-2 Enforcement Mechanisms exceed the caps referenced in this attachment, GNAPS may commence a proceeding with the Commission to demonstrate why BellSouth should pay any amount in excess of the cap. GNAPS shall have the burden of proof to demonstrate why, under the circumstances, BellSouth should have additional liability.
- 4.9 Dispute Resolution
- 4.9.1 Notwithstanding any other provision of this Agreement, any dispute regarding BellSouth's performance or obligations pursuant to this Attachment shall be resolved by the Commission.

Attachment 9 Page 10

EXHIBIT A

Version 1Q00:3/6/00

--- ·

.

.

<u>ORDERING</u>

| Report/Measurement: | |
|--|---|
| O-7. Speed of Answer in Ordering Center | |
| Definition: | |
| Measures the average time a customer is in queue. | |
| Exclusions: | |
| None | |
| Business Rules: | ····· |
| UNE-LNP, etc.) and the call enters the queue for the service representative in the LCSC answers the call | ected (i.e. 1 for Resale Consumer, 2 for Resale Multiline, and 3 for hat particular group in the LCSC. The clock stops when a BST . The speed of answer is determined by measuring and accumulating the BellSouth automatic call distributor (ACD) until the a service or (LCSC) answers the CLEC call. |
| Calculation: | |
| (Total time in seconds to reach the LCSC) / (Total | Number of Calls) in the Reporting Period. |
| Report Structure: | . <u></u> |
| CLEC Aggregate | |
| BST Aggregate (Combination of Residence Ser | vice Center and Business Service Center data under development) |
| Level of Disaggregation: | |
| | vice Center and Business Service Center data under development) |
| Data Retained Relating to CLEC Experience: | Data Retained Relating to BST Performance: |
| Mechanized tracking through LCSC Automatic Call Distributor | Mechanized tracking through BST Retail center support systems |
| Retail Analog/Benchmark: | |
| For CLEC, Speed of Answer in Ordering Center (LC See Appendix D | SC) is comparable to Speed of Answer in BST Business Offices. |

Revision Date: 02/16/00 (lg)

<u>ORDERING – (LNP)</u>

| port/Measurement: |
|---|
| LNP-8. Percent Rejected Service Requests |
| efinition: |
| Percent Rejected Service Request is the percent of total Local Service Requests (LSRs) which are rejected due to error of omission. An LSR is considered valid when it is electronically submitted by the CLEC and passes LNP Gateway edit checks to insure the data received is correctly formatted and complete, i.e., fatal rejects are excluded. |
| clusions: |
| Service Requests canceled by the CLEC Fatal Rejects Order Activities of BST or the CLEC associated with internal or administrative use of local services |
| (Record Orders, Test Orders, etc.) where identifiable. |
| isiness Rules: An LSR is considered "rejected" when it is submitted electronically but does not pass edit checks in the ordering systems (EDI, TAG, LNP Gateway, LAUTO) and is returned to the CLEC without manual intervention. |
| Fully Mechanized: There are two types of "Rejects" in the Fully Mechanized category: A Fatal Reject occurs when a CLEC attempts to electronically submit an LSR (via EDI or TAG) but required field are not populated correctly and the request is returned to the CLEC. Fatal rejects are reported in a separate column, and for informational purposes ONLY. They are not considered is the calculation of the percent of total LSRs rejected or the total number of rejected LSRs. An Auto Clarification is a valid LSR which is electronically submitted (via EDI or TAG), but is rejected from LAUTO because it does not pass further edit checks for order accuracy. Auto Clarifications are returned without manual intervention. Partially Mechanized: A valid LSR which is electronically submitted (via EDI or TAG), but cannot be processed electronically due to a CLEC error and "falls out" for manual handling. It is then put into "clarification", and sent bac to the CLEC. |
| Tetel Machanizade Courting of Fully Machanizad and Doutielly Machanizad spinsts |
| Total Mechanized: Combination of Fully Mechanized and Partially Mechanized rejects. |
| alculation |
| alculation Percent Rejected Service Requests: [(Number of Service Requests Rejected in the Reporting Period) / (Number of Service Requests Received in the Reporting Period)] x 100 |
| alculation Percent Rejected Service Requests: [(Number of Service Requests Rejected in the Reporting Period) / (Number of Service Requests Received in the |
| alculation Percent Rejected Service Requests: [(Number of Service Requests Rejected in the Reporting Period) / (Number of Service Requests Received in the Reporting Period)] x 100 |
| alculation Percent Rejected Service Requests: [(Number of Service Requests Rejected in the Reporting Period) / (Number of Service Requests Received in the Reporting Period)] x 100 Report Structure: |
| alculation Percent Rejected Service Requests: [(Number of Service Requests Rejected in the Reporting Period) / (Number of Service Requests Received in the Reporting Period)] x 100 Report Structure: • Fully Mechanized, Partially Mcchanized, Total Mechanized |
| alculation Percent Rejected Service Requests: [(Number of Service Requests Rejected in the Reporting Period) / (Number of Service Requests Received in the Reporting Period)] x 100 Report Structure: • Fully Mechanized, Partially Mechanized, Total Mechanized • CLEC Specific |
| alculation Percent Rejected Service Requests: [(Number of Service Requests Rejected in the Reporting Period) / (Number of Service Requests Received in the Reporting Period)] x 100 Report Structure: • Fully Mechanized, Partially Mechanized, Total Mechanized • CLEC Specific • CLEC Aggregate |
| alculation Percent Rejected Service Requests: [(Number of Service Requests Rejected in the Reporting Period) / (Number of Service Requests Received in the Reporting Period)] x 100 Report Structure: • Fully Mechanized, Partially Mechanized, Total Mechanized • CLEC Specific • CLEC Aggregate evel of Disaggregation: • Product Reporting Levels |
| alculation Percent Rejected Service Requests: [(Number of Service Requests Rejected in the Reporting Period) / (Number of Service Requests Received in the Reporting Period)] x 100 teport Structure: • Fully Mechanized, Partially Mechanized, Total Mechanized • CLEC Specific • CLEC Aggregate evel of Disaggregation: • Product Reporting Levels > LNP > UNE Loop with LNP • Geographic Scope |
| alculation Percent Rejected Service Requests: [(Number of Service Requests Rejected in the Reporting Period) / (Number of Service Requests Received in the Reporting Period)] x 100 Report Structure: • Fully Mechanized, Partially Mechanized, Total Mechanized • CLEC Specific • CLEC Aggregate evel of Disaggregation: • Product Reporting Levels > LNP > UNE Loop with LNP • Geographic Scope > State, Region |
| alculation Percent Rejected Service Requests: [(Number of Service Requests Rejected in the Reporting Period) / (Number of Service Requests Received in the Reporting Period)] x 100 teport Structure: • Fully Mechanized, Partially Mechanized, Total Mechanized • CLEC Specific • CLEC Aggregate evel of Disaggregation: • Product Reporting Levels > LNP > UNE Loop with LNP • Geographic Scope |

Revision Date: 02/16/00 (lg)

<u>ORDERING - (LNP)</u>

| Report/Measurement: |
|---|
| LNP-9. Reject Interval Distribution & Average Reject Interval |
| Definition: |
| Reject Interval is the average reject time from receipt of an LSR to the distribution of a Reject. An LSR is considered valid when it is electronically submitted by the CLEC and passes LNP Gateway edit checks to insure the data received is correctly formatted and complete, i.e., fatal rejects are excluded. |
| Exclusions: |
| Service Requests canceled by CLEC Fatal Rejects Order Activities of BST or the CLEC associated with internal or administrative use of local services (Record |
| Orders, Test Orders, etc.) where identifiable. |
| Business Rules: |
| The Reject interval is determined for each rejected LSR processed during the reporting period. The Reject interval is the elapsed time from when BST receives LSR until that LSR is rejected back to the CLEC. Elapsed time for each LSR is accumulated for each reporting dimension. The accumulated time for each reporting dimension is then divided by the associated total number of rejected LSRs to produce the reject interval distribution. |
| An LSR is considered "rejected" when it is submitted electronically but does not pass edit checks in the ordering systems (EDI, TAG, LNP Gateway, LAUTO) and is returned to the CLEC without manual intervention. |
| Fully Mechanized: There are two types of "Rejects" in the Fully Mechanized category: |
| A Fatal Reject occurs when a CLEC attempts to electronically submit an LSR but required fields are not populated correctly and the request is returned to the CLEC. Fatal rejects are reported in a separate column, and for informational purposes ONLY. They are not considered in the calculation of the percent of total LSRs rejected or the number of rejected LSRs. An Auto Clarification is a valid LSR which is electronically submitted (via EDI or TAG), but rejected from LAUTO because it does not pass further edit checks for order accuracy. Auto Clarifications are returned without manual intervention. |
| Partially Mechanized: A valid LSR which is electronically submitted (via EDI or TAG), but cannot be processed electronically due to a CLEC error and "falls out" for manual handling. It is then put into "clarification", and sent back to the CLEC. |
| Total Mechanized: Combination of Fully Mechanized and Partially Mechanized rejects. |
| Calculation: |
| Average Reject Interval: Σ [(Date & Time of Service Request Rejection) - (Date & Time of Service Request Receipt)] / (Total Number of Service Requests Rejected in Reporting Period) Definite the set of th |
| Reject Interval Distribution: [Σ (Service Requests Rejected in "X" minutes/hours) / (Total Number of Service Requests Rejected in Reporting Period)] X 100 |
| Report Structure: |
| Fully Mcchanized, Partially Mechanized, Total Mechanized CLEC Specific CLEC Aggregate |

ORDERING - (LNP) - Reject Interval Distribution & Average Reject Interval - Continued)

| evel of Disaggregation: | |
|---|--|
| Reported in intervals = 0 - 4 minutes, 4 - 8 minutes, 8 - 1 hours, >24 hours | 2 minutes, 12 - 60 mínutes, 0 - 1 hours, 1 - 8 hours, 8 - 24 |
| Product Reporting Levels | |
| > LNP | |
| UNE Loop with LNP | |
| Geographic Scope | |
| State, Region | |
| Average Interval in Days | |
| Retail Analog/Benchmark: | |
| ee Appendix D | |
| | Previous Data: 02/16/00 (la) |

Revision Date: 02/16/00 (lg)

Version 1Q00:3/6/00

_ .:

.

<u>ORDERING – (LNP)</u>

| | t/Measurement: |
|----------------------|--|
| LN | P-10. Firm Order Confirmation Timeliness Interval Distribution & Firm Order Confirmation |
| | Average Interval |
| Defini | |
| | rval for Return of a Firm Order Confirmation (FOC Interval) is the average response time from receipt of a valid |
| | to distribution of a firm order confirmation. |
| Exclu | |
| ٠ | Rejected LSRs (Clarifications or Fatal Rejects) |
| ٠ | Order Activities of BST or the CLEC associated with internal or administrative use of local services (Record |
| D : | Orders, Test Orders, etc.) where identifiable. |
| | ess Rules: e Firm Order Confirmation interval is determined for each FOC'd LSR processed during the reporting period. The |
| Fii bae eae | m Order Confirmation interval is the elapsed time from when BST receives an LSR until that LSR is confirmed ck to the CLEC. Elapsed time for each LSR is accumulated for each reporting dimension. The accumulated time for ch reporting dimension is then divided by the associated total number of orders completed to produce the Firm Order nfirmation timeliness interval distribution. <u>Mechanized</u> - The elapsed time from receipt of a valid LSR until the LSR is processed and appropriate service |
| | orders are generated in SOCS without manual intervention. |
| • | <u>Partially Mechanized</u> - The elapsed time from receipt of an electronically submitted LSR which falls out for manual handling by the LCSC personnel until appropriate service orders are issued by a BST service representative via Direct Order Entry (DOE) or Service Order Negotiation Generation System (SONGS). |
| • | Total Mechanized - Combination of Fully Mechanized and Partially Mechanized FOCs. |
| Calcu | lation: |
| Σ Sei FO Σ[| rage FOC Interval: [(Date & Time of Firm Order Confirmation) - (Date & Time of Service Request Receipt)] / (Total number of vice Requests Confirmed in the Reporting Period) C Interval Distribution: (Service Requests Confirmed in "X" minutes/hours in the Reporting Period) / (Total Service Requests Confirmed in 2 Reporting Period)] X 100 |
| Repor | t Structure: |
| • | Fully Mechanized, Partially Mechanized, Total Mechanized |
| | CLEC Specific |
| | CLEC Aggregate |
| | of Disaggregation: |
| • | Reported in intervals = 0 - 15 minutes, 15 - 30 minutes, 30 - 45 minutes, 45 - 60 minutes, 90 - 120 minutes, 120 - 240 minutes, 4 - 8 hours, 8 - 12 hours, 12 - 16 hours, 16 - 20 hours, 20 - 24 hours, 24 - 48 hours, >48 hours |
| • | Product Reporting Levels > LNP > UNE Loop with LNP |
| • | Geographic Scope |
| | > State, Region |
| Retail | Analog/Benchmark: |
| | ppendix D |

Revision Date: 02/16/00 (lg)

Provisioning Disaggregation

Product Reporting Levels

- Resale and Retail
 - ▶ Pots Residence
 - ➢ Pots Business
 - ≻ Design
 - ▶ PBX (Louisiana SQM)
 - > CENTREX (Louisiana SQM)
 - > ISDN (Louisiana SQM) (NOTE: ISDN included in POTS for Georgia Only)
 - ESSX (Louisiana SQM)
- Unbundled Network Elements .
 - \succ UNE Design
 - ≻ UNE Non Design
 - UNE 2 Wire Loop (Louisiana SQM)
 UNE Loop Other (Louisiana SQM)

 - > Unbundled Ports (Louisiana SQM)
- Trunks •
 - > Local Interconnection Trunks
- Geographic Scope ٠
 - > State, Region and further geographic disaggregation as required by State Commission Order (e.g. Metropolitan Service Area – MSA)

The following measure is the exception for all states: Coordinated Customer Conversion

Which is disaggregated as follows: UNE LOOPS with INP UNE LOOPS without INP

Version 1Q00:3/6/00

| Report/Measurem | |
|--|---|
| P-1. Mean He | d Order Interval & Distribution Intervals |
| Definition: | |
| | ir in completing CLEC orders, the average period that CLEC orders are held for BST reasons, pending |
| | tion, should be no worse for the CLEC when compared to BST delayed orders. |
| Exclusions: | |
| | of BST associated with internal or administrative use of local services. |
| Business Rules: | |
| established by fir completed in SO calendar days bet order interval for otherwise noted, divided by the m | er Interval: This metric is computed at the close of each report period. The held order interval is st identifying all orders, at the close of the reporting interval, that both have not been reported as CS and have passed the currently committed due date for the order. For each such order, the number o ween the committed due date and the close of the reporting period is established and represents the held that particular order. The held order interval is accumulated by the standard groupings, unless and the reason for the order being held. The total number of days accumulated in a category is then mber of held orders within the same category to produce the mean held order interval. The interval is with no exclusions for Holidays or Sundays. |
| total and averag <u>Held Order Dis</u> | reporting is by type of held order (facilities, equipment, other), total number of orders held, and the re days. <u>tribution Interval</u> : This measure provides data to report total days held and identifies these in days and > 90 days. (orders counted in >90 days are also included in >15 days). |
| Calculation: | days and 2 30 days. (Orders counted in 2 30 days are also invidued in 2 10 days). |
| Mean Held Ord | er Interval. |
| Σ (Reporting Point Due Date) for | eriod Close Date - Committed Order Due Date) / (Number of Orders Pending and Past The Committee all orders pending and past the committed due date. |
| | tribution Interval: |
| | eld for ≥ 90 days) / (Total # of Orders Pending But Not Completed) X 100 |
| | eld for ≥15 days) / (Total # of Orders Pending But Not Completed) X 100 |
| Report Structure: | |
| CLEC Specifi | |
| CLEC Aggreg | |
| BST Aggrega | e |
| Level of Disaggre | pation: |
| Circuit breakout < | 10. > = 10 |

PROVISIONING - Mean Held Order Interval & Distribution Intervals - Continued)

| Data Retained Relating to CLEC Experience | Data Retained Relating to BST Experience |
|---|--|
| Report Month | Report Month |
| CLEC Order Number and PON (PON) | BST Order Number |
| • Order Submission Date (TICKET_ID) | Order Submission Date |
| • Committed Due Date (DD) | Committed Due Date |
| • Service Type(CLASS_SVC_DESC) | Service Type |
| Hold Reason | Hold Reason |
| Total line/circuit count | Total line/circuit count |
| Geographic Scope | Geographic Scope |
| NOTE: Code in parentheses is the corresponding | |
| header found in the raw data file. | |
| Retail Analog/Benchmark: | |
| CLEC Residence Resale / BST Residence Retail | |
| CLEC Business Resale / BST Business Retail | |
| CLEC Non-UNE Design / BST Design | |
| Interconnection Trunks-CLEC / Interconnection Tru | nks –BST |
| UNEs-(See Appendix D) | |
| | Revision Date: 02/24/00 (taf) |

_. '

•

| Report/Measurement: | |
|---|---|
| P-2. Average Jeopardy Notice Interval & Perce | entage of Orders Given Jeopardy Notices |
| Definition: | |
| | nitted due date is in jeopardy, it will provide advance notice to the CLEC. |
| Exclusions: | |
| Orders held for CLEC end user reasons | |
| Orders submitted to BST through non-mechan | ized methods |
| Business Rules: | |
| | nitted due date is in jeopardy it will provide advance notice to the CLEC. d is the number of orders that have a due date in the reporting period. |
| Calculation: | |
| Average Jeopardy Interval = Σ [(Date and Tim Jeopardy Notice)]/[Number of Orders Notified of | ne of Scheduled Due Date on Service Order) - (Date and Time of Jeopardy in Reporting Period). |
| Percent of Orders Given Jeopardy Notice = Σ [| (Number of Orders Given Jeopardy Notices in Reporting Period) / |
| (Number of Orders Confirmed (due) in Reporting | Period) |
| Report Structure: | |
| CLEC Specific | |
| CLEC Aggregate | |
| BST Aggregate | |
| Data Retained Relating to CLEC Experience | Data Retained Relating to BST Experience |
| Report Month | Report Month |
| CLEC Order Number and PON | BST Order Number |
| Date and Time Jeopardy Notice sent | Date and Time Jeopardy Notice sent |
| Committed Due Date | Committed Due Date |
| Service Type | Service type |
| NOTE: Code in parentheses is the corresponding header found in the raw data file. | |
| Retail Analog/Benchmark: | |
| 95% > = 24 hours | |

Revision Date: 01/05/00 (taf)

Version 1Q00:3/6/00

.

| Report/Measurement: P-3. Percent Missed Installation Appointments | · •••• |
|---|--|
| | |
| Definition: | he reliability of BST commitments with respect to committed due |
| | I due dates to their retail customer as compared to BST. |
| Exclusions: | r due dates to men retain eustomer as compared to DST. |
| Canceled Service Orders | |
| | with internal or administrative use of local services (Record Orders, |
| Test Orders, etc.) | |
| Disconnect (D) & From (F) orders | |
| End User Misses on Interconnection Trunks | |
| Business Rules: | |
| reported separately. A business day is any time period time for commitments as certain types of orders are re Daylight Savings Time, field technicians are scheduled of intervals from which to select. Calculation: | Appointments caused by end-user reasons will be included and I within the same date frame, which means there cannot be a cutoff quested to be worked after standard business hours. Also, during d until 9PM in some areas and the customer is offered a greater range er of Orders Not Complete by Committed Due Date in Reporting Period) X 100 |
| BST Aggregate Report explanation: The difference between End Use | er MA and Total MA is the result of BST caused misses. Here, I or CLEC end user. The End User MA represents the percentage o |
| BST Aggregate Report explanation: The difference between End Use | |
| BST Aggregate Report explanation: The difference between End Us Total MA is the total % of orders missed either by BST orders missed by the CLEC or their end user. Level of Disaggregation: | Γ or CLEC end user. The End User MA represents the percentage o |
| BST Aggregate Report explanation: The difference between End Use Total MA is the total % of orders missed either by BST orders missed by the CLEC or their end user. Level of Disaggregation: Reported in categories of <10 lines/circuits; > = 10 | Γ or CLEC end user. The End User MA represents the percentage o |
| BST Aggregate Report explanation: The difference between End Ust Total MA is the total % of orders missed either by BST orders missed by the CLEC or their end user. Level of Disaggregation: Reported in categories of <10 lines/circuits; > = 10 Dispatch/No Dispatch | Γ or CLEC end user. The End User MA represents the percentage of lines/circuits |
| BST Aggregate Report explanation: The difference between End Ust Total MA is the total % of orders missed either by BST orders missed by the CLEC or their end user. Level of Disaggregation: Reported in categories of <10 lines/circuits; > = 10 Dispatch/No Dispatch Data Retained Relating to CLEC Experience | T or CLEC end user. The End User MA represents the percentage o D lines/circuits Data Retained Relating to BST Experience |
| BST Aggregate Report explanation: The difference between End Us: Total MA is the total % of orders missed either by BST orders missed by the CLEC or their end user. Level of Disaggregation: Reported in categories of <10 lines/circuits; > = 10 Dispatch/No Dispatch Data Retained Relating to CLEC Experience Report Month | F or CLEC end user. The End User MA represents the percentage o lines/circuits Data Retained Relating to BST Experience Report Month |
| BST Aggregate Report explanation: The difference between End Uss Total MA is the total % of orders missed either by BST orders missed by the CLEC or their end user. Level of Disaggregation: Reported in categories of <10 lines/circuits; > = 10 Dispatch/No Dispatch Data Retained Relating to CLEC Experience Report Month CLEC Order Number and PON (PON) | F or CLEC end user. The End User MA represents the percentage of lines/circuits Data Retained Relating to BST Experience Report Month BST Order Number |
| BST Aggregate Report explanation: The difference between End Ust Total MA is the total % of orders missed either by BST orders missed by the CLEC or their end user. Level of Disaggregation: Reported in categories of <10 lines/circuits; > = 10 Dispatch/No Dispatch Data Retained Relating to CLEC Experience Report Month CLEC Order Number and PON (PON) Committed Due Date (DD) | F or CLEC end user. The End User MA represents the percentage of lines/circuits Data Retained Relating to BST Experience Report Month BST Order Number Committed Due Date (DD) |
| BST Aggregate Report explanation: The difference between End Use Total MA is the total % of orders missed either by BST orders missed by the CLEC or their end user. Level of Disaggregation: Reported in categories of <10 lines/circuits; > = 10 Dispatch/No Dispatch Data Retained Relating to CLEC Experience Report Month CLEC Order Number and PON (PON) Committed Due Date (DD) Completion Date (CMPLTN DD) | F or CLEC end user. The End User MA represents the percentage of Dines/circuits Data Retained Relating to BST Experience Report Month BST Order Number Committed Due Date (DD) Completion Date (CMPLTN DD) |
| BST Aggregate Report explanation: The difference between End Usa Total MA is the total % of orders missed either by BST orders missed by the CLEC or their end user. Level of Disaggregation: Reported in categories of <10 lines/circuits; > = 10 Dispatch/No Dispatch Data Retained Relating to CLEC Experience Report Month CLEC Order Number and PON (PON) Committed Due Date (DD) Completion Date (CMPLTN DD) Status Type | F or CLEC end user. The End User MA represents the percentage of D lines/circuits Data Retained Relating to BST Experience Report Month BST Order Number Committed Due Date (DD) Completion Date (CMPLTN DD) Status Type |
| BST Aggregate Report explanation: The difference between End Ust Total MA is the total % of orders missed either by BST orders missed by the CLEC or their end user. Level of Disaggregation: Reported in categories of <10 lines/circuits; > = 10 Dispatch/No Dispatch Data Retained Relating to CLEC Experience Report Month CLEC Order Number and PON (PON) Committed Due Date (DD) Completion Date (CMPLTN DD) Status Type Status Notice Date | F or CLEC end user. The End User MA represents the percentage of Data Retained Relating to BST Experience Report Month BST Order Number Committed Due Date (DD) Completion Date (CMPLTN DD) Status Type Status Notice Date |
| BST Aggregate Report explanation: The difference between End Ust Total MA is the total % of orders missed either by BST orders missed by the CLEC or their end user. Level of Disaggregation: Reported in categories of <10 lines/circuits; > = 10 Dispatch/No Dispatch Data Retained Relating to CLEC Experience Report Month CLEC Order Number and PON (PON) Completion Date (CMPLTN DD) Status Type Status Notice Date Standard Order Activity | F or CLEC end user. The End User MA represents the percentage of Data Retained Relating to BST Experience Report Month BST Order Number Committed Due Date (DD) Completion Date (CMPLTN DD) Status Type Status Notice Date Standard Order Activity |
| BST Aggregate Report explanation: The difference between End Ust Total MA is the total % of orders missed either by BST orders missed by the CLEC or their end user. Level of Disaggregation: Reported in categories of <10 lines/circuits; > = 10 Dispatch/No Dispatch Data Retained Relating to CLEC Experience Report Month CLEC Order Number and PON (PON) Committed Due Date (DD) Completion Date (CMPLTN DD) Status Type Status Notice Date | F or CLEC end user. The End User MA represents the percentage of D lines/circuits Data Retained Relating to BST Experience Report Month BST Order Number Committed Due Date (DD) Completion Date (CMPLTN DD) Status Type Status Notice Date |
| BST Aggregate Report explanation: The difference between End Us. Total MA is the total % of orders missed either by BST orders missed by the CLEC or their end user. Level of Disaggregation: Reported in categories of <10 lines/circuits; > = 10 Dispatch/No Dispatch Data Retained Relating to CLEC Experience Report Month CLEC Order Number and PON (PON) Completion Date (CMPLTN DD) Status Type Status Notice Date Standard Order Activity Geographic Scope NOTE: Code in parentheses is the corresponding header found in the raw data file. | F or CLEC end user. The End User MA represents the percentage of Data Retained Relating to BST Experience Report Month BST Order Number Committed Due Date (DD) Completion Date (CMPLTN DD) Status Type Status Notice Date Standard Order Activity |
| BST Aggregate Report explanation: The difference between End Us: Total MA is the total % of orders missed either by BST orders missed by the CLEC or their end user. Level of Disaggregation: Reported in categories of <10 lines/circuits; > = 10 Dispatch/No Dispatch Data Retained Relating to CLEC Experience Report Month CLEC Order Number and PON (PON) Committed Due Date (DD) Completion Date (CMPLTN DD) Status Type Status Notice Date Standard Order Activity Geographic Scope NOTE: Code in parentheses is the corresponding header found in the raw data file. Retail Analog/Benchmark: | F or CLEC end user. The End User MA represents the percentage of Data Retained Relating to BST Experience Report Month BST Order Number Committed Due Date (DD) Completion Date (CMPLTN DD) Status Type Status Notice Date Standard Order Activity |
| BST Aggregate Report explanation: The difference between End Us: Total MA is the total % of orders missed either by BST orders missed by the CLEC or their end user. Level of Disaggregation: Reported in categories of <10 lines/circuits; > = 10 Dispatch/No Dispatch Data Retained Relating to CLEC Experience Report Month CLEC Order Number and PON (PON) Committed Due Date (DD) Completion Date (CMPLTN DD) Status Type Status Notice Date Standard Order Activity Geographic Scope NOTE: Code in parentheses is the corresponding header found in the raw data file. Retail Analog/Benchmark: CLEC Residence Resale / BST Residence Retail | F or CLEC end user. The End User MA represents the percentage of Data Retained Relating to BST Experience Report Month BST Order Number Committed Due Date (DD) Completion Date (CMPLTN DD) Status Type Status Notice Date Standard Order Activity |
| BST Aggregate Report explanation: The difference between End Use Total MA is the total % of orders missed either by BST orders missed by the CLEC or their end user. Level of Disaggregation: Reported in categories of <10 lines/circuits; > = 10 Dispatch/No Dispatch Data Retained Relating to CLEC Experience Report Month CLEC Order Number and PON (PON) Completion Date (DD) Completion Date (CMPLTN DD) Status Type Status Notice Date Standard Order Activity Geographic Scope NOTE: Code in parentheses is the corresponding header found in the raw data file. Retail Analog/Benchmark: CLEC Residence Resale / BST Residence Retail CLEC Business Resale / BST Business Retail | F or CLEC end user. The End User MA represents the percentage of Data Retained Relating to BST Experience Report Month BST Order Number Committed Due Date (DD) Completion Date (CMPLTN DD) Status Type Status Notice Date Standard Order Activity |
| BST Aggregate Report explanation: The difference between End Usa Total MA is the total % of orders missed either by BST orders missed by the CLEC or their end user. Level of Disaggregation: Reported in categories of <10 lines/circuits; > = 10 Dispatch/No Dispatch Data Retained Relating to CLEC Experience Report Month CLEC Order Number and PON (PON) Completion Date (DD) Completion Date (CMPLTN DD) Status Type Status Notice Date Standard Order Activity Geographic Scope NOTE: Code in parentheses is the corresponding header found in the raw data file. Retail Analog/Benchmark: CLEC Residence Resale / BST Residence Retail CLEC Business Resale / BST Business Retail CLEC Non-UNE Design / BST Design | T or CLEC end user. The End User MA represents the percentage o) lines/circuits Data Retained Relating to BST Experience • Report Month • BST Order Number • Committed Due Date (DD) • Completion Date (CMPLTN DD) • Status Type • Status Notice Date • Standard Order Activity • Geographic Scope |
| BST Aggregate Report explanation: The difference between End Use Total MA is the total % of orders missed either by BST orders missed by the CLEC or their end user. Level of Disaggregation: Reported in categories of <10 lines/circuits; > = 10 Dispatch/No Dispatch Data Retained Relating to CLEC Experience Report Month CLEC Order Number and PON (PON) Completion Date (DD) Completion Date (CMPLTN DD) Status Type Status Notice Date Standard Order Activity Geographic Scope NOTE: Code in parentheses is the corresponding header found in the raw data file. Retail Analog/Benchmark: CLEC Residence Resale / BST Residence Retail CLEC Business Resale / BST Business Retail | T or CLEC end user. The End User MA represents the percentag) lines/circuits Data Retained Relating to BST Experience • Report Month • BST Order Number • Committed Due Date (DD) • Completion Date (CMPLTN DD) • Status Type • Status Notice Date • Standard Order Activity • Geographic Scope |

Version 1Q00:3/6/00

| Definition: The "average completion interval" measure monitors the interval of time it takes BST to provide service for the its' own customers. The "Order Completion Interval Distribution" provides the percentage of orders completed certain time periods. | |
|---|---|
| its' own customers. The "Order Completion Interval Distribution" provides the percentage of orders completed | |
| cerum una periodo. | |
| Exclusions: | |
| Canceled Service Orders | |
| Order Activities of BST or the CLEC associated with internal or administrative use of local services (Record Orders, Test Orders, etc.) | |
| • D (Disconnect) and F (From) orders. (From is disconnect side of a move order when the customer moves to address). | o a new |
| • "L" Appointment coded orders (where the customer has requested a later than offered interval) | |
| Business Rules: | |
| The actual completion interval is determined for each order processed during the reporting period. The completi is the elapsed time from when BST issues a FOC or SOCS date time stamp receipt of an order from the CLEC actual order completion date. The clock starts when a valid order number is assigned by SOCS and stops when technician or system completes the order in SOCS. Elapsed time for each order is accumulated for each report dimension. The accumulated time for each reporting dimension is then divided by the associated total number completed. | to BST's 1 the ing |
| The interval breakout for UNE and Design is: $0-5 = 0-4.99$, $5-10 = 5-9.99$, $10-15 = 10-14.99$, $15-20 = 15-19.9$ 20-24.99, $25-30 = 25-29.99$, $>=30 = 30$ and greater. | 9 20-25 = |
| Calculation : | |
| Average Completion Interval: | |
| Σ [(Completion Date & Time) - (Order Issue Date & Time)] / Σ (Count of Orders Completed in Reporting | period) |
| Order Completion Interval Distribution: | |
| Σ (Service Orders Completed in "X" days) / (Total Service Orders Completed in Reporting Period) X 100 Report Structure: | |
| CLEC Specific | |
| CLEC Specific CLEC Aggregate | |
| BST Aggregate | |
| Est Aggregate Level of Disaggregation: | |
| ISDN Orders included in Non Design - GA Only | • |
| | |
| Dispatch/No Dispatch categories applicable to all levels except trunks. Residence & Business reported in day intervals = 0,1,2,3,4, 5, 5+ | |
| Residence & Business reported in day intervals = 0,1,2,3,4, 5, 5+ UNE and Design reported in day intervals = 0-5, 5-10, 10-15, 15-20, 20-25, 25-30, >=30 | |
| | |

(Average Completion Interval (OCI) & Order Completion Interval Distribution - Continued)

| Data Retained Relating to CLEC Experience | Data Retained Relating to BST Experience | |
|---|--|--|
| Report Month | Report Month | |
| CLEC Company Name | BST Order Number | |
| Order Number (PON) | Order Submission Date & Time | |
| Submission Date & Time (TICKET_ID) | Order Completion Date & Time | |
| Completion Date (CMPLTN_DT) | Service Type | |
| Service Type (CLASS_SVC_DESC) | Geographic Scope | |
| Geographic Scope | | |
| NOTE: Code in parentheses is the corresponding header found in the raw data file. | | |
| Retail Analog/Benchmark | L | |
| CLEC Residence Resale / BST Residence Retail | | |
| CLEC Business Resale / BST Business Retail | | |
| CLEC Non-UNE Design / BST Design | | |
| Interconnection Trunks-CLEC / Interconnection T | `runks-BST | |
| UNEs-(See Appendix D) | | |

Revision Date: 02/28/00 (taf)

Version 1Q00:3/6/00

| The Completion Notice Interval is the elapsed time between the BST reported completion of work and the issuance of a valid completion notice to the CLEC. Exclusions: • Non-mechanized Orders • Cancelled Service Orders • Dak Forders Business Rules: Measurement of interval of completion date and time by a field technician on dispatched orders, to the release of a notice to the CLEC/BST of the completion status. The field technician notifies the CLEC the work was complete and then he enters the completion time stamp information in his computer. This information switches through to the SOCS systems either completion time stamp information is his computer. This information switches through to the SOCE systems either completion time stamp information is his computer. This information switches through to the SOCE systems either completion is rejected, in is manually corrected and then completed by the WMC. The notice is returned on each individual order submitted and as the notice is sent electronically. The sant time is the completion starue either by the field technician or the SPM due date stamp; the end time is the time stamp the notice was submitted to the CLEC/BS system. Calculation: 2 (Date and Time of Notice of Completion) – (Date and Time of Work Completion) / (Number of Orders Completed in Reporting Period) Report Bructure: • CLEC Specifie • CLEC Specifie • Clargergate • BST Aggregate • Report Month • Report Month • Report Month • Completion Notice Avaialability Date • Completion Notice Ava | Definition: | |
|---|---|--|
| Exclusions: Non-mechanized Orders Cancelled Service Orders Order Activities of BST associated with internal or administrative use of local services D & F orders Business Rules: Measurement of interval of completion date and time by a field technician on dispatched orders, and SPM start time on the due date for non-dispatched orders, to the release of a notice to the CLEC/BST of the completion status. The field technician notifies the CLEC ther work was complete and then he enters the completion time stamp information in his information is witches through to the SOCS systems either completion time stamp information is rejected, it is manually corrected and then completed by the WMC. The notice is returned on each individual order submitted and as the notice is sent electronically, it can only be whiched to those orders that were submitted by the LEC electorically. The start time is the completion stamp either by the field technician or the SPM due date stamp; the end time is the time stamp the notice was submitted to the CLEC/BS system. Calculation: Calculation: C Date and Time of Notice of Completion) – (Date and Time of Work Completion) / (Number of Orders Completed in Reporting Previot) Report Bructure: C LEC Cagregate Evel of Disaggregation: Report fine Relating to CLEC Experience Report Month CLEC Norder Number Work Completion Time Completion Notice Availability Time Service Type Activity Type Activity Type Activity Type Activity Type Activi | | etween the BST reported completion of work and the issuance of a |
| Non-mechanized Orders Cancelled Service Orders Order Activities of BST associated with internal or administrative use of local services D & F orders Business Rules: Measurement of interval of completion date and time by a field technician on dispatched orders, and SPM start time on th due date for non-dispatched orders; to the release of a notice to the CLEC/BST of the completion status. The field technician or the SPM was complete and then the once is sent electronically if can only be switched to those orders that were submitted by the CLEC electronically. The start time is the completion starp either by the field technician or the SPM due date stamp; the end time is the time stamp the notice was submitted by the CLEC Bectronically. The start time is the completion starp either by the field technician or the SPM due date stamp; the end time is the time stamp the notice was submitted to the CLEC/BST system. Calculation: Report Structure: Report Border Number Work C | valid completion notice to the CLEC. | |
| Cancelled Service Orders Order Activities of BST associated with internal or administrative use of local services D & E forders Business Rules: Measurement of interval of completion date and time by a field technician on dispatched orders, and SPM start time on the due date for non-dispatched orders; to the release of a notice to the CLE/C/BST of the completion status. The field technician notifies the CLEC (heremosily the start time is the completion is not start time is the completion is rejected, it is manually corrected and then completed by the WMC. The notice is returned on each individual order submitted and as the notice is sent time is that were submitted by the CLEC Celectonically. The start time is the completion to the CLEC/BST system. Calculation: 2 (Date and Time of Notice of Completion) – (Date and Time of Work Completion) / (Number of Orders Completed in Reporting Intervals in Hours: 0-1, 1-2, 2-4, 4-8, 8-12, 12-24, > 24, plus Overall Average Hour Interval Report G Disaggregate Level of Disaggregation: Report find in categories of <10 line/circuits; >= 10 lin circuits Data Retained Relating to CLEC Experience Report Month CLEC Order Number Work Completion Notice Availability Date Completion Notice Availability Time Service Type Activity Type Geographic Scope NOTE: Code in parentheses is the corresponding header found in the raw data file. NOTE: Code in parentheses is the corresponding header found in the raw data file. NOTE: Code in parentheses is the corresponding header found in the raw data file. CLEC Residence Resale / BST Residence Retail CLEC Nort-NUNE Design / BST Design | Exclusions: | |
| Order Activities of BST associated with internal or administrative use of local services D & F orders Business Rules: Measurement of interval of completion date and time by a field technician on dispatched orders, and SPM start time on the due date for non-dispatched orders; to the release of a notice to the CLE/C/BST of the completion status. The field technician on dispatched orders; to the release of a notice to the CLE/C/BST of the completion status. The field technician on dispatched orders; to the release of a notice to the CLE/C/BST of the completion in his computer. This information switches through to the SOCS systems either completing the order or rejecting the order to th Work Management Center (WMC). If the completion is rejected, it is manually corrected and then completed by the WMC. The notice is sent electronically, it can only be switched to those orders that were submitted by the CLEC clectronically. The start time is the completion starm either by the field technician or the SPM due date stamp; the end time is the time start time is the completion starm either by the field technician or the SPM due date stamp; the end time is the time starm the notice was submitted to the CLEC/BS (System | Non-mechanized Orders | |
| D & F orders Business Rules: Measurement of interval of completion date and time by a field technician on dispatched orders, and 5PM start time on the date for non-dispatched orders; to the release of a notice to the CLEC/BST of the completion is mestamp information in his computer. This information switched by the SOCS systems either completing the order to the Work Management Center (WMC). If the completion is rejected, it is manually corrected and then completed by the WMC. The notice is returned on each individual order submitted and as the notice is sent electronically, it can only be witched to those orders that were submitted by the CLEC electronically. The start time is the completion stamp either by the field technician or the 5PM due date stamp; the end time is the time stamp the notice was submitted to the CLEC/BS system. Calculation: C (Date and Time of Notice of Completion) – (Date and Time of Work Completion) / (Number of Orders Completed in Reporting Period) Report Structure: C (LEC Aggregate BST Aggregate Level of Disaggregation: Report Month CLEC Coder Number Work Completion Notice Availability Time Service Type Activity Type Geographic Scope NOTE: Code in parentheses is the corresponding header found in the raw data file. Retail Analog/Benchmark: CLEC Residence Resale / BST Residence Retail CLEC Rusiness Resale / BST Residence Retail CLEC Rusiness Resale / BST Residence Retail CLEC Rusiness Resale / BST Business Retail CLEC Non-UNE Design / BST Design | | |
| Business Rules: Measurement of interval of completion date and time by a field technician on dispatched orders, and SPM start time on the due date for non-dispatched orders; to the release of a notice to the CLEC/BST of the completion status. The field technician notifies the CLEC the work was complete and then he enters the completion tatus. The field technician notifies the CLEC the work was complete and then he enters the completion time stamp information in his computer. This information switches through to the SOCS systems either completing the order or ejecting the order to the WMC. The notice is returned on each individual order submitted and as the notice is sent electronically, it can only be switched to those orders that were submitted by the CLEC electronically. The start time is the completion stamp either by the field technician or the SPM due date stamp; the end time is the time stamp the notice was submitted to the CLEC/BS system. Calculation: 2 (Date and Time of Notice of Completion) – (Date and Time of Work Completion) / (Number of Orders Completed in Report Structure: 2 (Date and Time of Notice of Completion) – (Date and Time of Work Completion) / (Number of Orders Completed in Report Structure: 2 (Date and Time of Notice of Completion) – (Date and Time of Work Completion) / (Number of Orders Completed in Report Structure: 2 (Date and Time of Notice of Completion) – (Date and Time of Work Completion) / (Number of Orders Completed in Report Structure: 2 (Date and Time of Notice Auailability Date 9 Report d in categories of <10 linc/circuits; >= 10 lin | Order Activities of BST associated with internal of | r administrative use of local services |
| Measurement of interval of completion date and time by a field technician on dispatched orders, and SPM start time on the due date for non-dispatched orders; to the release of a notice to the CLE/CBVS of the completion status. The field technician notifies the CLEC thetwork was complete and then he enters the completion time stamp information in his computer. This information switches through to the SOCS systems either completing the order or rejecting the order to th Work Management Center (WMC). If the completion is rejected, it is manually corrected and the nompleted by the WMC. The notice is returned on each individual order submitted and as the notice is sent electronically, it can only be witched to those orders that were submitted by the CLEC clectronically. The start time is the completion stamp either by the field technician or the SPM due date stamp; the end time is the time is the time is the completion stamp either by system. Calculation: Calculation: Completion Notice | • D & F orders | |
| due date for non-dispatched orders; to the release of a notice to the CLEC/BST of the completion in his computer. This information switches through to the SOCS systems either completing the order or rejecting the order to the Work Management Center (WMC). If the completion is rejected, it is manually corrected and then completed by the WMC. The notice is returned on each individual order submitted and as the notice is sent electronically, it can only be switched to those orders that were submitted by the CLEC electronically. The start time is the completion stamp either by the field technician or the 5PM due date stamp; the end time is the time stamp the notice is sent electronically. The start time is the completion stamp either by the field technician or the 5PM due date stamp; the end time is the time stamp the notice was submitted to the CLEC/BS' system. Calculation: ∑ (Date and Time of Notice of Completion) – (Date and Time of Work Completion) / (Number of Orders Completed in Reporting Period) Reporting Period) Report fig. CLEC Aggregate Level of Disaggregation: • CLEC Aggregate • Reporting intervals in Hours: 0-1, 1-2, 2-4, 4-8, 8-12, 12-24, > 24, plus Overall Average Hour Interval • Report Interval • Report fig. • Data Retained Relating to CLEC Experience • Data Retained Relating to CLEC Experience • Report Month • Report Month • BST Order Number • Work Completion Date • Work Completion Date • Work Completion Notice Availability Date • Completion Notice Availability Time • Service Type • Activity Type < | Business Rules: | |
| System. Calculation: 2 (Date and Time of Notice of Completion) – (Date and Time of Work Completion) / (Number of Orders Completed in Reporting Period) Report Structure: • CLEC Specific • CLEC Aggregate • BST Aggregate Level of Disaggregation: • Reporting intervals in Hours: 0-1, 1-2, 2-4, 4-8, 8-12, 12-24, > 24, plus Overall Average Hour Interval • Reported in categories of <10 line/circuits; >= 10 lin circuits Data Retained Relating to CLEC Experience • Report Month • CLEC Order Number • Work Completion Date • Work Completion Notice Availability Date • Completion Notice Availability Time • Service Type • Activity Type • Geographic Scope NOTE: Code in parentheses is the corresponding header found in the raw data file. Retail Analog/Benchmark: CLEC Residence Resale / BST Business Retail CLEC Non-UNE Design / BST Design | due date for non-dispatched orders; to the release of a technician notifies the CLEC the work was complete a computer. This information switches through to the S Work Management Center (WMC). If the completion WMC. The notice is returned on each individual order switched to those orders that were submitted by the C | notice to the CLEC/BST of the completion status. The field and then he enters the completion time stamp information in his OCS systems either completing the order or rejecting the order to the is rejected, it is manually corrected and then completed by the er submitted and as the notice is sent electronically, it can only be LEC electronically. The start time is the completion stamp either by |
| Calculation: | | |
| 2 (Date and Time of Notice of Completion) - (Date and Time of Work Completion) / (Number of Orders Completed in Report Structure: Report Structure: • CLEC Specific • CLEC Aggregate BST Aggregate Level of Disaggregation: • Report of in categories of <10 line/circuits; >= 10 lin Data Retained Relating to CLEC Experience Pata Retained Relating to CLEC Experience Report Month • CLEC Order Number • Work Completion Date • Work Completion Notice Availability Date • Completion Notice Availability Time • Service Type • Activity Type • Geographic Scope NOTE: Code in parentheses is the corresponding header found in the raw data file. Retail Analog/Benchmark: CLEC Business Resale / BST Residence Retail CLEC Non-UNE Design / BST Design | | |
| Report Structure: CLEC Specific CLEC Aggregate BST Aggregate Level of Disaggregation: Reporting intervals in Hours: 0-1, 1-2, 2-4, 4-8, 8-12, 12-24, > 24, plus Overall Average Hour Interval Reporting intervals in Hours: 0-1, 1-2, 2-4, 4-8, 8-12, 12-24, > 24, plus Overall Average Hour Interval Report of Disaggregation: Reported in categories of <10 line/circuits; >= 10 lin Data Retained Relating to CLEC Experience Pata Retained Relating to CLEC Experience Report Month CLEC Order Number Work Completion Date Work Completion Time Completion Notice Availability Date Completion Notice Availability Time Service Type Activity Type Geographic Scope NOTE: Code in parentheses is the corresponding header found in the raw data file. Retail Analog/Benctimark: CLEC Residence Resale / BST Residence Retail CLEC Residence Resale / BST Business Retail CLEC Non-UNE Design / BST Design | | nd Time of Work Completion) / (Number of Orders Completed in |
| Report Structure: • CLEC Specific • CLEC Aggregate • BST Aggregate • Bst Aggregate • Reporting intervals in Hours: 0-1, 1-2, 2-4, 4-8, 8-12, 12-24, > 24, plus Overall Average Hour Interval • Report Month • Report Month • CLEC Order Number • Work Completion Date • Work Completion Time • Completion Notice Availability Date • Completion Notice Availability Time • Service Type • Activity Type • Geographic Scope NOTE: Code in parentheses is the corresponding header found in the raw data file. Retail Analog/Benctmark: CLEC Residence Resale / BST Residence Retail CLEC Non-UNE Design / BST Design | | |
| CLEC Specific CLEC Aggregate BST Aggregate Level of Disaggregation: Report of in categories of <10 line/circuits; >= 10 lin Report d in categories of <10 line/circuits; >= 10 lin Report Month CLEC Order Number Work Completion Date Work Completion Notice Availability Date Completion Notice Availability Time Service Type Activity Type Geographic Scope NOTE: Code in parentheses is the corresponding header found in the raw data file. Retail Analog/Benchmark: CLEC Non-UNE Design / BST Design | | |
| CLEC Aggregate BST Aggregate Level of Disaggregation: Reporting intervals in Hours: 0-1, 1-2, 2-4, 4-8, 8-12, 12-24, > 24, plus Overall Average Hour Interval Reported in categories of <10 line/circuits; >= 10 lin Clear Retained Relating to CLEC Experience Report Month CLEC Order Number Work Completion Date Work Completion Time Completion Notice Availability Date Completion Notice Availability Time Service Type Activity Type Geographic Scope NOTE: Code in parentheses is the corresponding header found in the raw data file. Retail Analog/Benchmark: CLEC Non-UNE Design / BST Design | | |
| BST Aggregate Level of Disaggregation: Reporting intervals in Hours: 0-1, 1-2, 2-4, 4-8, 8-12, 12-24, > 24, plus Overall Average Hour Interval Reported in categories of <10 line/circuits; >= 10 lin circuits Data Retained Relating to CLEC Experience Data Retained Relating to BST Experience Report Month CLEC Order Number Work Completion Notice Availability Date Completion Notice Availability Time Service Type Activity Type Geographic Scope NOTE: Code in parentheses is the corresponding header found in the raw data file. Retail Analog/Benchmark: CLEC Residence Resale / BST Residence Retail CLEC Rusiness Resale / BST Business Retail CLEC Non-UNE Design / BST Design | - | |
| Level of Disaggregation: Reporting intervals in Hours: 0-1, 1-2, 2-4, 4-8, 8-12, 12-24, > 24, plus Overall Average Hour Interval Reported in categories of <10 line/circuits; >= 10 lin circuits Data Retained Relating to CLEC Experience Data Retained Relating to BST Experience Report Month Report Month CLEC Order Number Work Completion Date Work Completion Time Completion Notice Availability Date Completion Notice Availability Time Service Type Activity Type Geographic Scope NOTE: Code in parentheses is the corresponding header found in the raw data file. NOTE: Code in parentheses is the corresponding header found in the raw data file. NOTE: Code in parentheses is the corresponding header found in the raw data file. Retail Analog/Benchmark: CLEC Residence Resale / BST Residence Retail CLEC Business Resale / BST Business Retail CLEC Rusines Resale / BST Design NOTE Design / BST Design Note Design / BST Design Retail Analog/Benchmark: CLEC Non-UNE Design / BST Design | ** * | |
| Reporting intervals in Hours: 0-1, 1-2, 2-4, 4-8, 8-12, 12-24, > 24, plus Overall Average Hour Interval Reported in categories of <10 line/circuits; >= 10 lin circuits Data Retained Relating to CLEC Experience Report Month CLEC Order Number Work Completion Date Work Completion Time Completion Notice Availability Date Service Type Activity Type Geographic Scope NOTE: Code in parentheses is the corresponding header found in the raw data file. Retail Analog/Benchmark: CLEC Residence Resale / BST Residence Retail CLEC Non-UNE Design / BST Design | | |
| Reported in categories of <10 line/circuits; >= 10 lin circuits Data Retained Relating to CLEC Experience Report Month CLEC Order Number Work Completion Date Work Completion Time Completion Notice Availability Date Completion Notice Availability Time Service Type Activity Type Geographic Scope NOTE: Code in parentheses is the corresponding header found in the raw data file. Retail Analog/Benchmark: CLEC Residence Resale / BST Residence Retail CLEC Non-UNE Design / BST Design | | -12, 12-24, > 24, plus Overall Average Hour Interval |
| Data Retained Relating to CLEC Experience Data Retained Relating to BST Experience Report Month Report Month CLEC Order Number Report Month Work Completion Date BST Order Number Work Completion Time Work Completion Time Completion Notice Availability Date Work Completion Time Completion Notice Availability Time Completion Notice Availability Time Service Type Completion Notice Availability Time Activity Type Service Type Geographic Scope Geographic Scope NOTE: Code in parentheses is the corresponding header found in the raw data file. NOTE: Code in parentheses is the corresponding header found in the raw data file. Retail Analog/Benchmark: CLEC Residence Resale / BST Residence Retail CLEC Business Resale / BST Business Retail CLEC Non-UNE Design / BST Design | | |
| Report Month CLEC Order Number Work Completion Date Work Completion Time Completion Notice Availability Date Completion Notice Availability Time Service Type Activity Type Geographic Scope NOTE: Code in parentheses is the corresponding header found in the raw data file. Retail Analog/Benchmark: CLEC Residence Resale / BST Residence Retail CLEC Non-UNE Design / BST Design Report Month Bervice Type Report Month BST Order Number Work Completion Date Work Completion Time Work Completion Notice Availability Date Completion Notice Availability Time Service Type Activity Type Geographic Scope | | |
| Work Completion Date Work Completion Time Completion Notice Availability Date Completion Notice Availability Time Service Type Activity Type Geographic Scope NOTE: Code in parentheses is the corresponding header found in the raw data file. Retail Analog/Benchmark: CLEC Residence Resale / BST Residence Retail CLEC Business Resale / BST Business Retail CLEC Non-UNE Design / BST Design Work Completion Date Work Completion Time Completion Notice Availability Date Completion Notice Availability Time Service Type Activity Type Geographic Scope NOTE: Code in parentheses is the corresponding header found in the raw data file. | | |
| Work Completion Time Completion Notice Availability Date Completion Notice Availability Time Service Type Activity Type Geographic Scope NOTE: Code in parentheses is the corresponding header found in the raw data file. NOTE: Code in parentheses is the corresponding header found in the raw data file. NOTE: Code in parentheses is the corresponding header found in the raw data file. NOTE: Code in parentheses is the corresponding header found in the raw data file. NOTE: Code in parentheses is the corresponding header found in the raw data file. NOTE: Code in parentheses is the corresponding header found in the raw data file. NOTE: Code in parentheses is the corresponding header found in the raw data file. Retail Analog/Benchmark: CLEC Residence Resale / BST Residence Retail CLEC Business Resale / BST Business Retail CLEC Non-UNE Design / BST Design | CLEC Order Number | BST Order Number |
| Completion Notice Availability Date Completion Notice Availability Time Service Type Activity Type Geographic Scope NOTE: Code in parentheses is the corresponding header found in the raw data file. Completion Notice Availability Date Completion Notice Availability Time Service Type Activity Type Geographic Scope NOTE: Code in parentheses is the corresponding header found in the raw data file. NOTE: Code in parentheses is the corresponding header found in the raw data file. Retail Analog/Benchmark: CLEC Residence Resale / BST Residence Retail CLEC Non-UNE Design / BST Design | Work Completion Date | Work Completion Date |
| Completion Notice Availability Date Completion Notice Availability Time Service Type Activity Type Geographic Scope NOTE: Code in parentheses is the corresponding header found in the raw data file. Retail Analog/Benchmark: CLEC Residence Resale / BST Residence Retail CLEC Residence Resale / BST Residence Retail CLEC Non-UNE Design / BST Design Completion Notice Availability Date Completion Notice Availability Date Completion Notice Availability Time Service Type Activity Type Geographic Scope NOTE: Code in parentheses is the corresponding header found in the raw data file. | | Work Completion Time |
| Completion Notice Availability Time Service Type Activity Type Geographic Scope NOTE: Code in parentheses is the corresponding header found in the raw data file. Retail Analog/Benchmark: CLEC Residence Resale / BST Residence Retail CLEC Business Resale / BST Business Retail CLEC Non-UNE Design / BST Design Completion Notice Availability Time Service Type Activity Type Geographic Scope NOTE: Code in parentheses is the corresponding header found in the raw data file. | | Completion Notice Availability Date |
| Service Type Activity Type Geographic Scope Service Type Activity Type Geographic Scope Geographic Scope Service Type Activity Type Geographic Scope NOTE: Code in parentheses is the corresponding header found in the raw data file. Retail Analog/Benchmark: CLEC Residence Resale / BST Residence Retail CLEC Rusiness Resale / BST Business Retail CLEC Non-UNE Design / BST Design | | Completion Notice Availability Time |
| Activity Type Geographic Scope NOTE: Code in parentheses is the corresponding header found in the raw data file. Retail Analog/Benchmark: CLEC Residence Resale / BST Residence Retail CLEC Business Resale / BST Business Retail CLEC Non-UNE Design / BST Design Activity Type Geographic Scope NOTE: Code in parentheses is the corresponding header found in the raw data file. | • | |
| Geographic Scope Geographic Scope Geographic Scope NOTE: Code in parentheses is the corresponding header found in the raw data file. NOTE: Code in parentheses is the corresponding header found in the raw data file. Retail Analog/Benchmark: CLEC Residence Resale / BST Residence Retail CLEC Business Resale / BST Business Retail CLEC Non-UNE Design / BST Design | | Activity Type |
| NOTE: Code in parentheses is the corresponding header found in the raw data file. NOTE: Code in parentheses is the corresponding header found in the raw data file. Retail Analog/Benchmark: CLEC Residence Resale / BST Residence Retail CLEC Business Resale / BST Business Retail CLEC Non-UNE Design / BST Design | Activity Type | |
| header found in the raw data file. found in the raw data file. Retail Analog/Benchmark: CLEC Residence Resale / BST Residence Retail CLEC Business Resale / BST Business Retail CLEC Non-UNE Design / BST Design | | |
| Retail Analog/Benchmark: CLEC Residence Resale / BST Residence Retail CLEC Business Resale / BST Business Retail CLEC Non-UNE Design / BST Design | | |
| CLEC Residence Resale / BST Residence Retail CLEC Business Resale / BST Business Retail CLEC Non-UNE Design / BST Design | Geographic Scope NOTE: Code in parentheses is the corresponding | NOTE: Code in parentheses is the corresponding header |
| CLEC Business Resale / BST Business Retail CLEC Non-UNE Design / BST Design | Geographic Scope NOTE: Code in parentheses is the corresponding header found in the raw data file. | NOTE: Code in parentheses is the corresponding header found in the raw data file. |
| | Geographic Scope NOTE: Code in parentheses is the corresponding header found in the raw data file. Retail Analog/Benchmark: | NOTE: Code in parentheses is the corresponding header found in the raw data file. |
| | Geographic Scope NOTE: Code in parentheses is the corresponding header found in the raw data file. Retail Analog/Benchmark: CLEC Residence Resale / BST Residence Retail CLEC Business Resale / BST Business Retail | NOTE: Code in parentheses is the corresponding header found in the raw data file. |
| IINBS = INSS ADDED (IV II) | Geographic Scope NOTE: Code in parentheses is the corresponding header found in the raw data file. Retail Analog/Benchmark: CLEC Residence Resale / BST Residence Retail CLEC Business Resale / BST Business Retail | found in the raw data file. |

| P-6. Coordinated Customer Conversions | |
|---|--|
| Definition: | |
| This category measures the average time it takes BST to disc connect it to a CLEC's equipment. This measurement applie CLEC has requested BST to provide a coordinated cutover. | |
| Exclusions: | |
| Any order canceled by the CLEC will be excluded from the excluded from the excluded from the excluded from the exclusion of the exclusion | his measurement. |
| Delays due to CLEC following disconnection of the unbut | ndled loop |
| Unbundled Loops where there is no existing subscriber lo | op and loops where coordination in not requested. |
| Business Rules: | |
| Where the service order includes INP, the interval includes the place the line back in service on the ported line. The interval and then divided by items worked in that time to give the average of the service of the | is calculated for the entire cutover time for the service order |
| Calculation: | |
| Σ [(Completion Date and Time for Cross Connection of an C of an Coordinated Unbundled Loop)] / Total Number of Unb reporting period. Report Structure: | |
| | |
| CLEC Specific | · · · · · · · · · · · · · · · · · · · |
| CLEC Specific CLEC Aggregate | |
| CLEC Aggregate Level of Disaggregation: | · · · · · · · · · · · · · · · · · · · |
| CLEC Aggregate Level of Disaggregation: | nutes, plus Overali Average interval |
| CLEC Aggregate | nutes, plus Overall Average interval Data Retained Relating to BST Experience |
| CLEC Aggregate Level of Disaggregation: Reported in intervals <=5 minutes; >5,< =15 minutes; >15 mi Data Retained Relating to CLEC Experience Report Month CLEC Order Number Committed Due Date (DD) Service Type (CLASS_SVC_DESC) Cutover Start Time Cutover Completion time Portability start and completion times (INP orders) Total Conversions (Items) | • |
| CLEC Aggregate Level of Disaggregation: Reported in intervals <=5 minutes; >5,< =15 minutes; >15 mi Data Retained Relating to CLEC Experience Report Month CLEC Order Number Committed Due Date (DD) Service Type (CLASS_SVC_DESC) Cutover Start Time Cutover Start Time Cutover Completion time Portability start and completion times (INP orders) Total Conversions (Items) NOTE: Code in parentheses is the corresponding header found in the raw data file. | Data Retained Relating to BST Experience |
| CLEC Aggregate Level of Disaggregation: Reported in intervals <=5 minutes; >5,< =15 minutes; >15 mi Data Retained Relating to CLEC Experience Report Month CLEC Order Number Committed Due Date (DD) Service Type (CLASS_SVC_DESC) Cutover Start Time Cutover Completion time Portability start and completion times (INP orders) Total Conversions (Items) NOTE: Code in parentheses is the corresponding header | Data Retained Relating to BST Experience • No BST Analog Exists |

Revision Date: 02/28/00 (taf)

---- ·

.

PROVISIONING

| Report/Measurement: | | |
|---|---|--|
| P-7. % Provisioning Troubles within 30 days of Se | rvice Order Activity | |
| Definition: | | |
| | on measures the quality and accuracy of installation activities. | |
| Exclusions: | | |
| Canceled Service Orders | | |
| • Order Activities of BST or the CLEC associated with in | nternal or administrative use of local services | |
| (R Orders, Test Orders, etc.) | | |
| • D & F orders | | |
| Business Rules: | | |
| | ne first trouble report from a service order after completion is | |
| | easured in Repeat Report Rate. Reports are calculated searching in | |
| the prior report period for completed service orders and fol | llowing 30 days after completion for a trouble report. | |
| | | |
| D & F orders are excluded as there is no subsequent activity | ty following a disconnect. | |
| Calculation: | A stricture Σ (Total Linear terms 1) and a structure of 20 days | |
| | Activity = Σ (Trouble reports on all completed orders ≤ 30 days | |
| following service order(s) completion) / (All Service Order | rs completed in the report calendar month) x 100 | |
| Report Structure: | | |
| CLEC Specific | | |
| CLEC Aggregate | | |
| BST Aggregate | | |
| Level of Disaggregation: Reported in categories of <10 line/circuits; > = 10 line/ | | |
| Reported in categories of <10 mile/circuits, > = 10 mile/ Dispatch / No Dispatch | ch cuits | |
| Data Retained Relating to CLEC Experience | Data Retained Relating to BST Experience | |
| Report Month | Report Month | |
| CLEC Order Number and PON | BST Order Number | |
| Order Submission Date(TICKET_ID) | Order Submission Date | |
| Order Submission Date (TICKET_ID) Order Submission Time (TICKET_ID) | Order Submission Time | |
| A | Status Type | |
| Status Type Status Notice Date Status Notice Date | | |
| | | |
| | | |
| Geographic Scope | • Geographic Scope | |
| NOTE: Code in parentheses is the corresponding | | |
| header found in the raw data file. | | |
| Retail Analog/Benchmark: | | |
| CLEC Residence Resale / BST Residence Retail | | |
| CLEC Business Resale / BST Business Retail | | |
| CLEC Non-UNE_Design / BST Design | | |
| Interconnection Trunks-CLEC / Interconnection Trunks - | BST | |
| UNEs-(See Appendix D) | | |

Revision Date: 02/28/00 (taf)

| Report/Measurement : | |
|---|--|
| P-8. Total Service Order Cycle Time (TSOCT) | |
| Definition: | |
| | from receipt of a valid service order request to the completion of the |
| service order. | |
| Exclusions: | |
| Canceled Service Orders | |
| • Order Activities of BST or the CLEC associated wi | th internal or administrative use of local services |
| (Record Orders, Test Orders, etc.) | |
| | connect side of a move order when the customer moves to a new |
| address). | a han an anna da latan than a ffina d (atam al) |
| • "L" Appointment coded orders (where the custome | |
| Orders with CLEC/Subscriber caused delays or CL | EC/Subscriber requested due date changes. |
| Business Rules: | wing the reporting pariod. This manufacture combines two reports |
| FOC (Firm Order Confirmation) with Average Order (| ring the reporting period. This measurement combines two reports |
| FOC (FIRM Order Contirmation) with Average Order (| Completion interval. |
| This interval starts with the receipt of a valid service o | rder request and stops when the technician or system completes the |
| order in SOCS. Elapsed time for each order is accum | ulated for each reporting dimension. The accumulated time for each |
| reporting dimension is then divided by the associated t | |
| Calculation : | |
| Total Service Order Cycle Time | |
| Σ (Date and Time of Service Request Receipt) – (Co | mpletion Date and Time of Service Order) (SOCS HIST-CD |
| DATE) / (Count of Orders Completed in Reporting | |
| Report Structure: | |
| CLEC Specific | |
| CLEC Aggregate | |
| BST Aggregate | |
| Level of Disaggregation: | |
| Reported in categories of < 10 line/circuits; > = 10 | line/circuits |
| • Dispatch/No Dispatch categories applicable to all 1 | evels except trunks. |
| Intervals 0-5, 5-10, 10-15, 15-20, 20-25, 25-30, >: | = 30 Days |
| Data Retained Relating to CLEC Experience | Data Retained Relating to BST Experience |
| Report Month | Report Month |
| Interval for FOC | BST Order Number |
| CLEC Company Name | Order Submission Date & Time |
| Order Number (PON) | Order Completion Date & Time |
| Submission Date & Time (TICKET_ID) | Service Type |
| Completion Date (CMPLTN_DT) | Geographic Scope |
| Service Type (CLASS_SVC_DESC) | |
| Geographic Scope | |
| NOTE: Code in parentheses is the corresponding header found in the raw data file. | |
| Retail Analog/Benchmark | |
| See Appendix D | |

Revision Date: 02/28/00 (taf)

| Report/Measurement: P-9. Service Order Accuracy GEORGIA ON | |
|--|---|
| Definition: | |
| The "service order accuracy" measurement measures | the accuracy and completeness of BST service orders by comparing |
| what was ordered and what was completed. | |
| Exclusions: | |
| Cancelled Service Orders | |
| Order Activities of BST associated with internal o | r administrative use of local services |
| • & F orders | |
| Business Rules: | ng a monthly reporting period, is compared to the original account |
| account detail changes (as determined by comparing t specified on the original order and any supplemental | order is "completed without error" if all service attributes and the original order) completely and accurately reflect the activity CLEC order. |
| Calculation: | |
| | ted without Error) / Σ (Orders Completed in Reporting Period) x 100 |
| Report Structure: | |
| CLEC Aggregate | |
| Level of Disaggregation: | |
| • Reported in categories of <10 line/circuits; >= 1 | 0 line/circuits |
| Dispatch / No Dispatch | |
| Data Retained Relating to CLEC Experience | Data Retained Relating to BST Experience |
| Report Month | • Being investigated at this time |
| CLEC Order Number and PON | |
| • Local Service Request (LSR) | |
| Order Submission Date Committed Due Date | |
| | |
| Service TypeStandard Order Activity | |
| Standard Order Activity | |
| NOTE: Code in parentheses is the corresponding | |
| header found in the raw data file. | |
| Retail Analog/Benchmark: | |
| (Under Investigation) | |

Revision Date: 01/05/00 (taf)

•

Version 1Q00:3/6/00

| Report/Measurem | |
|--|---|
| | cent Missed Installation Appointments |
| Definition: | |
| | astallation Appointments monitors the reliability of BST commitments with respect to committed due at CLECs can reliably quote expected due dates to their retail customer as compared to BST. |
| Exclusions: | |
| Canceled Se | |
| | ties of BST or the CLEC associated with internal or administrative use of local services (Record Orders, etc.) where identifiable. |
| Business Rules: | |
| complete the serv included and repo there cannot be a hours. Also, duri | is the percentage of total orders processed for which BST is unable to ice orders on the committed due dates. Missed Appointments caused by end-user reasons will be orted in a separate category. A business day is any time period within the same date frame, which means cutoff time for commitments as certain types of orders are requested to be worked after standard business ng Daylight Savings Time, field technicians are scheduled until 9PM in some areas and the customer is range of intervals from which to select. |
| Calculation: | |
| | Installation Appointments: lers Not Completed by Committed Due Date in Reporting Period) / (Number of Orders Completed in [] X 100 |
| Report Structure: | |
| Mechanized CLEC Specif CLEC Aggre | |
| End User MA rep Appointments an | ion: Total Missed Appointments is the total % of orders missed either by BST or the CLEC end user. presents the percentage of orders missed by the CLEC end user. The difference between End User Missed d Total Missed Appointments is the result of BST caused misses. |
| Level of Disaggreg | ation: |
| | orting Levels |
| > LNP | |
| | Loop Associated w/LNP |
| Geographic ➢ State, | |
| | |
| Retail Analog/I | enchinark; |
| See Appendix D | D //// D /// 02/1//02 //- 0 |

Revision Date: 02/16/00 (taf)

PROVISIONING - (LNP)

| Definition: Disconnect Timeliness is defined as the interval between the time the LNP Gateway receives the 'Number Ported' messag from NPAC (signifying the CLEC 'Activate') until the time that the Disconnect service order for an LSR is completed in SOCS. This interval effectively measures BST responsiveness by isolating it from impacts that are caused by CLEC related activities. | Report/Mea | surement : Average Disconnect Timeliness Interval & Disconnect Timeliness Interval Distribution |
|---|--|--|
| Disconnect Timeliness is defined as the interval between the time the LNP Gateway receives the 'Number Ported' messag from NPAC (signifying the CLEC 'Activate') until the time that the Disconnect service order for an LSR is completed in SOCS. This interval effectively measures BST responsiveness by isolating it from impacts that are caused by CLEC related activities. Exclusions: • Canceled Service Orders • Order Activities of BST or the CLEC associated with internal or administrative use of local services (Record Ordern Test Orders, etc.) where identifiable. Business Rules: The Disconnect Timeliness interval is determined for the last Disconnect service order processed on an LSR during the reporting period. The Disconnect Timeliness interval is the elapsed time from when BST receives the last 'Number Ported' message for an LSR from NPAC (signifying the CLEC 'Activate') until the last Disconnect service order is completed in SOCS. Elapsed time for each order is accumulated for each reporting dimension. The accumulated time for each reporting dimension is then divided by the total number of selected disconnect orders which have been completed. Calculation : Average Disconnect Timeliness Interval: $\Sigma[$ (Disconnect Service Orders Completed in Reporting Period) Disconnect Service Orders Completed in WX'' days) / (Total Disconnect Service Orders Completed in Reporting Period)] X 100 Report Structure: • Mechanized (service orders generated by LSRs submitted via EDI or TAG) • CLEC Specific • CLEC Specific • Reported in day intervals = 0,1,2,3,4, 5, >5 days • Product Reporting Levels > LNP • Geographic Scope > State, Region Retail Analog/Benchmark: See Appendix D | | Average Disconnect Timeuness files var de Disconnect Timeuness files var Distributou |
| Canceled Service Orders Order Activities of BST or the CLEC associated with internal or administrative use of local services (Record Orders Test Orders, etc.) where identifiable. Business Rules: The Disconnect Timeliness interval is determined for the last Disconnect service order processed on an LSR during the reporting period. The Disconnect Timeliness interval is the elapsed time from when BST receives the last 'Number Ported' message for an LSR from NPAC (signifying the CLEC 'Activate') until the last Disconnect service order is completed in SOCS. Elapsed time for each order is accumulated for each reporting dimension. The accumulated time for each reporting dimension is then divided by the total number of selected disconnect orders which have been completed. Calculation : Average Disconnect Timeliness Interval: Σ[(Disconnect Service Order Completion Date & Time) - ('Number Ported' Message Received Date & Time)] / Σ (Total Number of Disconnect Service Orders Completed in Reporting Period) Disconnect Service Orders Completed in "X" days) / (Total Disconnect Service Orders Completed in Reporting Period)] X 100 Report Structure: Mechanized (service orders generated by LSRs submitted via EDI or TAG) CLEC Specific CLEC Aggregate Level of Disaggregation: Reported in day intervals = 0,1,2,3,4, 5, >5 days Product Reporting Levels > LNP Geographic Scope > State, Region Retail Analog/Benchmark: See Appendix D | Disconnect from NPA SOCS. Thi | C (signifying the CLEC 'Activate') until the time that the Disconnect service order for an LSR is completed in is interval effectively measures BST responsiveness by isolating it from impacts that are caused by CLEC |
| Order Activities of BST or the CLEC associated with internal or administrative use of local services (Record Orders Test Orders, etc.) where identifiable. Business Rules: The Disconnect Timeliness interval is determined for the last Disconnect service order processed on an LSR during the reporting period. The Disconnect Timeliness interval is the elapsed time from when BST receives the last 'Number Ported' message for an LSR from NPAC (signifying the CLEC 'Activate') until the last Disconnect service order is completed in SOCS. Elapsed time for each order is accumulated for each reporting dimension. The accumulated time for each reporting dimension is then divided by the total number of selected disconnect orders which have been completed. Calculation: Average Disconnect Timeliness Interval: ∑[(Disconnect Service Order Completion Date & Time) - ('Number Ported' Message Received Date & Time)]/ Σ (Total Number of Disconnect Service Orders Completed in Reporting Period) Disconnect Service Orders Completed in "X" days) / (Total Disconnect Service Orders Completed in Reporting Period) Report Structure: | Exclusions: | |
| The Disconnect Timeliness interval is determined for the last Disconnect service order processed on an LSR during the reporting period. The Disconnect Timeliness interval is the elapsed time from when BST receives the last 'Number Ported' message for an LSR from NPAC (signifying the CLEC 'Activate') until the last Disconnect service order is completed in SOCS. Elapsed time for each order is accumulated for each reporting dimension. The accumulated time for each reporting dimension is then divided by the total number of selected disconnect orders which have been completed. Calculation : Average Disconnect Timeliness Interval: ∑[(Disconnect Service Order Completion Date & Time) - ('Number Ported' Message Received Date & Time)] / ∑ (Total Number of Disconnect Service Orders Completed in Reporting Period) Disconnect Service Orders Completed in "X" days) / (Total Disconnect Service Orders Completed in Reporting Period)] X 100 Report Structure: Actual (service orders generated by LSRs submitted via EDI or TAG) CLEC Specific CLEC Aggregate Level of Disaggregation: Reported in day intervals = 0,1,2,3,4, 5, >5 days Product Reporting Levels >LNP Geographic Scope >State, Region Retail Analog/Benchmark: See Appendix D | •. Order | Activities of BST or the CLEC associated with internal or administrative use of local services (Record Orders, |
| reporting period. The Disconnect Timeliness interval is the elapsed time from when BST receives the last 'Number Ported' message for an LSR from NPAC (signifying the CLEC 'Activate') until the last Disconnect service order is completed in SOCS. Elapsed time for each order is accumulated for each reporting dimension. The accumulated time for each reporting dimension is then divided by the total number of selected disconnect orders which have been completed. Calculation : Average Disconnect Timeliness Interval: ∑[(Disconnect Service Order Completion Date & Time) - ('Number Ported' Message Received Date & Time)] / ∑ (Total Number of Disconnect Service Orders Completed in Reporting Period) Disconnect Timeliness Interval Distribution: [∑ (Disconnect Service Orders Completed in "X" days) / (Total Disconnect Service Orders Completed in Reporting Period)] X 100 Report Structure: • Mechanized (service orders generated by LSRs submitted via EDI or TAG) • CLEC Aggregate Level of Disaggregation: • Reported in day intervals = 0,1,2,3,4, 5, >5 days • Product Reporting Levels | Business Ru | les: |
| Average Disconnect Timeliness Interval: ∑[(Disconnect Service Order Completion Date & Time) - ('Number Ported' Message Received Date & Time)] / ∑ (Total Number of Disconnect Service Orders Completed in Reporting Period) Disconnect Timeliness Interval Distribution: [∑ (Disconnect Service Orders Completed in "X" days) / (Total Disconnect Service Orders Completed in Reporting Period)] X 100 Report Structure: • Mechanized (service orders generated by LSRs submitted via EDI or TAG) • CLEC Specific • CLEC Aggregate Level of Disaggregation: • Reported in day intervals = 0,1,2,3,4, 5, >5 days • Product Reporting Levels > LNP • Geographic Scope > State, Region Retail Analog/Benchmark: See Appendix D | reporting p Ported' me completed each repor | beriod. The Disconnect Timeliness interval is the elapsed time from when BST receives the last 'Number essage for an LSR from NPAC (signifying the CLEC 'Activate') until the last Disconnect service order is in SOCS. Elapsed time for each order is accumulated for each reporting dimension. The accumulated time for ting dimension is then divided by the total number of selected disconnect orders which have been completed. |
| ∑[(Disconnect Service Order Completion Date & Time) - ('Number Ported' Message Received Date & Time)] / ∑ (Total Number of Disconnect Service Orders Completed in Reporting Period) Disconnect Timeliness Interval Distribution: [∑ (Disconnect Service Orders Completed in "X" days) / (Total Disconnect Service Orders Completed in Reporting Period)] X 100 Report Structure: Mechanized (service orders generated by LSRs submitted via EDI or TAG) CLEC Specific CLEC Aggregate Level of Disaggregation: Reported in day intervals = 0,1,2,3,4, 5, >5 days Product Reporting Levels | Calculation | • |
| [∑ (Disconnect Service Orders Completed in "X" days) / (Total Disconnect Service Orders Completed in Reporting Period)] X 100 Report Structure: Mechanized (service orders generated by LSRs submitted via EDI or TAG) CLEC Specific CLEC Aggregate Level of Disaggregation: Reported in day intervals = 0,1,2,3,4, 5, >5 days Product Reporting Levels > LNP Geographic Scope > State, Region Retail Analog/Benchmark: See Appendix D | Σ[(Disco (Total Nu | onnect Service Order Completion Date & Time) - ('Number Ported' Message Received Date & Time)]/ E imber of Disconnect Service Orders Completed in Reporting Period) |
| Mechanized (service orders generated by LSRs submitted via EDI or TAG) CLEC Specific CLEC Aggregate Level of Disaggregation: Reported in day intervals = 0,1,2,3,4, 5, >5 days Product Reporting Levels > LNP Geographic Scope > State, Region Retail Analog/Benchmark: See Appendix D | [Σ (Disco | onnect Service Orders Completed in "X" days) / (Total Disconnect Service Orders Completed in Reporting |
| Mechanized (service orders generated by LSRs submitted via EDI or TAG) CLEC Specific CLEC Aggregate Level of Disaggregation: Reported in day intervals = 0,1,2,3,4, 5, >5 days Product Reporting Levels > LNP Geographic Scope > State, Region Retail Analog/Benchmark: See Appendix D | Report Stru | cture: |
| Level of Disaggregation: • Reported in day intervals = 0,1,2,3,4, 5, >5 days • Product Reporting Levels → LNP • Geographic Scope → State, Region Retail Analog/Benchmark: See Appendix D | Mech CLEC | anized (service orders generated by LSRs submitted via EDI or TAG) C Specific |
| Reported in day intervals = 0,1,2,3,4, 5, >5 days Product Reporting Levels LNP Geographic Scope State, Region Retail Analog/Benchmark: See Appendix D | | |
| State, Region Retail Analog/Benchmark: See Appendix D | Report Produ | rted in day intervals = 0,1,2,3,4, 5, >5 days act Reporting Levels |
| See Appendix D | ≻St | ate, Region |
| | | |
| | See Apper | |

Revision Date: 02/16/00 (taf)

_. .*

| Report/Measurement : |
|---|
| LNP-12. Total Service Order Cycle Time |
| Definition: |
| Total Service Order Cycle Time measures the interval from receipt of a valid service order request to the completion of the |
| final service order associated with that service request. |
| Exclusions: |
| Canceled Service Orders |
| Order Activities of BST or the CLEC associated with internal or administrative use of local services (Record Orders, |
| Test Orders, etc.) where identifiable |
| • "L" appointment coded orders (indicating the customer has requested a later than offered interval) |
| "S" missed appointment coded orders (indicating subscriber missed reasons), except for "SP" codes (indicating subscriber prior due date requested). |
| Business Rules: |
| The interval is determined for each service request processed during the reporting period. This measurement combines two reports: FOC (Firm Order Confirmation) with Average Order Completion Interval. |
| This interval starts with the receipt of a valid service request and stops when the technician or system completes all the related service orders for the LSR in SOCS. Elapsed time for each service request is accumulated for each reporting dimension. The accumulated time for each reporting dimension is then divided by the associated total number of service requests completed to produce the total service order cycle time. |
| Calculation : |
| Average Total Service Order Cycle Time: Σ[(Service Order Completion Date & Time) - (Service Request Receipt Date & Time)] / Σ (Total Number Service Requests Completed in Reporting Period) |
| Total Service Order Cycle Time Interval Distribution: |
| [2 (Total Number of Service Requests Completed in "X" minutes/hours) / (Total Number of Service Requests Received |
| in Reporting Period)] X 100 |
| Report Structure: |
| Mechanized (service orders generated by LSRs submitted via EDI or TAG) |
| CLEC Specific |
| CLEC Aggregate |
| "W" Appointment Code Only (Company Offered) |
| Level of Disaggregation: |
| Reported in day intervals 0 - 5, 5 - 10, 10 - 15, 15 - 20, 20 - 25, 25 - 30, >30 days |
| Product Reporting Levels |
| > LNP |
| ➤ UNE Loop with LNP |
| Geographic Scope |
| > State, Region |
| Retail Analog/Benchmark: |
| See Appendix D |

Revision Date: 02/16/00 (taf)

Maintenance and Repair Level of Disaggregation

Product Reporting Levels

- Resale / Retail •
 - Pots Residence

 - Pots Businese
 Pots Businese
 PBX (Louisiana SQM)
 ESSX (Louisiana SQM)
 CENTREX (Louisiana SQM)
 ISDN (Louisiana SQM) (NOTE: ISDN Troubles included in Non-Design Georgia Only)
 - > Design
- Unbundled Network Elements ٠
 - ➢ UNE Design
 - ➢ UNE Non − Design
 - UNE 2 Wire Loop (Louisiana SQM)
 UNE Loop Other (Louisiana SQM)

 - Unbundled Ports (Louisiana SQM)
 - UNE Other Non Design (Louisiana SQM)
- Trunks •
 - Local Interconnection Trunks

---- i'

- Dispatch/No Dispatch categories applicable to all product levels •
- Geographic Scope ٠

Version 1Q00:3/6/00

State, Region and further geographic disaggregation as required by State Commission Order (e.g. Metropolitan Service Area – MSA)

Version 1Q00:3/6/00

| Report/Measurement: | |
|--|---|
| M&R-1. Missed Repair Appointments | |
| Definition: | |
| The percent of trouble reports not cleared by the cor | nmitted date and time. |
| Exclusions: | |
| • Trouble tickets canceled at the CLEC request. | |
| BST trouble reports associated with internal or | |
| Customer Provided Equipment (CPE) troubles | or CLEC Equipment Trouble. |
| Business Rules: | |
| and time that BST personnel clear the trouble and c workstation. If this is after the Commitment time, t appointment. When the data for this measure is coll | shed when the repair report is received. The cleared time is the dat loses the trouble report in his Computer Access Terminal (CAT) or the report is flagged as a "Missed Commitment" or a missed repair lected for BST and a CLEC, it can be used to compare the percentag ST reasons. Note: Appointment intervals vary with force availabilit |
| in the POTS environment. Specials and Trunk inter | vals are standard interval appointments of no greater than 24 hours |
| Calculation: | · · · · · · · · · · · · · · · · · · · |
| Percentage of Missed Repair Appointments = Σ (Co | unt of Customer Troubles Not Cleared by the Quoted Commitment |
| Date and Time) / 2 (Total Trouble reports closed in | Reporting Period) X 100 |
| Report Structure: | |
| CLEC Specific | |
| CLEC Aggregate | |
| BST Aggregate | |
| Data Retained Relating to CLEC Experience | Data Retained Relating to BST Experience |
| Report Month | Report Month |
| CLEC Company Name | BST Company Code |
| • Submission Date & Time (TICKET_ID) | Submission Date & Time |
| • Completion Date (CMPLTN_DT) | Completion Date |
| • Service Type (CLASS_SVC_DESC) | Service Type |
| • Disposition and Cause (CAUSE_CD & | • Disposition and Cause (Non-Design /Non-Special Only) |
| CAUSE_DESC) | Trouble Code (Design and Trunking Services) |
| Geographic Scope | Geographic Scope |
| NOTE: Code in parentheses is the corresponding header found in the raw data file. | |
| Retail Analog/Benchmark | |
| CLEC Residence-Resale / BST Residence-Retail | |
| CLEC Business-Resale / BST Business-Retail | |
| CLEC Design-Resale / BST Design-Retail | |
| CLEC PBX, Centrex, and ISDN Resale/ BST PBX, | Centrex, and ISDN Retail |
| | |
| CLEC Trunking-Resale / BST Trunking-Retail UNEs – (See Appendix D) | |

| Report/Measurement: | · · · · · | |
|---|---|--|
| M&R-2. Customer Trouble Report Rate | | |
| Definition: Initial and repeated customer direct or referred troubles re | mosted within a color day month nor 100 lines / circuits in | |
| service. | ported within a calendar month per 100 miles/ circuits m | |
| Exclusions: | | |
| Trouble tickets canceled at the CLEC request. | | |
| BST trouble reports associated with administrative set | amica | |
| Customer provided Equipment (CPE) troubles or CL | | |
| Business Rules: | EC equipment doubles. | |
| | ing the number of maintenance initial and repeated trouble | |
| | of trouble reports are divided by the total "number of service" | |
| lines, ports or combination that exist for the CLEC's and | BST respectively at the end of the report month. | |
| Calculation: | •••••••••••••••••••••••••••••••••••••• | |
| | peated Trouble Reports in the Current Period) / (Number of | |
| Service Access Lines in service at End of the Report Period | xd) X 100 | |
| Report Structure: | | |
| CLEC Specific | | |
| CLEC Aggregate | | |
| BST Aggregate | | |
| Data Retained Relating to CLEC Experience | Data Retained Relating to BST Experience | |
| Report Month | Report Month | |
| CLEC Company Name | BST Company Code | |
| Ticket Submission Date & Time (TICKET_ID) | Ticket Submission Date & Time | |
| Ticket Completion Date (CMPLTN_DT) | Ticket Completion Date | |
| Service Type (CLASS_SVC_DESC) | Service Type | |
| Disposition and Cause (CAUSE_CD & CAUSE_DESC) | Disposition and Cause (Non-Design / Non-Special Only) | |
| # Service Access Lines in Service at the end of | Trouble Code (Design and Trunking Services) | |
| period | | |
| Geographic Scope | Geographic Scope | |
| NOTE: Code in parentheses is the corresponding header | | |
| found in the raw data file. | | |
| Retail Analog/Benchmark: | | |
| CLEC Residence-Resale / BST Residence -Retail | | |
| CLEC Business-Resale / BST Business-Retail | | |
| CLEC Design-Resale / BST Design-Retail | | |
| CLEC PBX, Centrex and ISDN Resale/ BST PBX, Centre CLEC Transition Resale (PST Transition Resalt) | ex, and ISDN Ketall | |
| CLEC Trunking-Resale / BST Trunking-Retail | | |
| UNEs – (See Appendix D) | | |

Revision Date: 02/22/00 (see)

| Report/Measurement: | |
|---|---|
| M&R-3. Maintenance Average Duration | |
| Definition: | |
| | from the receipt of the Customer Trouble Report to the time the |
| trouble report is cleared. | |
| Exclusions: | |
| Trouble reports canceled at the CLEC request | |
| BST trouble reports associated with administrat | |
| Customer Provided Equipment (CPE) troubles of the second sec | or CLEC Equipment Troubles. |
| Trouble reports greater than 10 days | |
| Business Rules: | |
| | d time of the receipt of a correct repair request. The clock stops on omer notified (when the technician completes the trouble ticket on |
| his/her CAT or work system). | |
| | |
| NOTE: Customer can be BST or CLEC | |
| Calculation: | |
| Maintenance Average Duration = Σ (Date and Time | of Service Restoration) - (Date and Time Trouble Ticket was |
| Opened) / 2(Total Closed Troubles in the reporting | period) |
| Report Structure: | |
| CLEC Specific | |
| BST Aggregate | |
| CLEC Aggregate | |
| Data Retained Relating to CLEC Experience | Data Retained Relating to BST Experience |
| Report Month | Report Month |
| Total Tickets (LINE_NBR) | Total Tickets |
| CLEC Company Name | BST Company Code |
| Ticket Submission Date & Time (TIME_ID) | Ticket Submission Date |
| Ticket Completion Date (CMPLTN_DT | Ticket submission Time |
| Service Type (CLASS_SVC_DESC) | Ticket completion Date |
| Disposition and Cause (CAUSE_CD & | Ticket Completion Time |
| CAUSE_DESC) | Total Duration Time |
| Geographic Scope | Service Type |
| | Disposition and Cause (Non – Design /Non-Special Only) |
| NOTE: Code in parentheses is the corresponding | Trouble Code (Design and Trunking Services) |
| header found in the raw data file. | Geographic Scope |
| Retail Analog/Benchmark: | |
| CLEC Residence-Resale / BST Residence-Resale | |
| CLEC Business-Resale / BST Business-Retail | |
| CLEC Design-Resale / BST Design-Retail | |
| CLEC PBX, Centrex and ISDN Resale / BST PBX, | Centrex and ISDN Retail |
| CLEC Trunking-Resale /BST Trunking-Retail | |
| UNEs – (See Appendix D) | |

Revision Date: 02/22/00 (see)

| Report/Measurement: | |
|--|---|
| M&R-4. Percent Repeat Troubles within 30 D | ays |
| Definition: | |
| Trouble reports on the same line/circuit as a previous | trouble report received within 30 calendar days as a percent of total |
| troubles reported. | |
| Exclusions: | |
| Trouble Reports canceled at the CLEC request | |
| BST Trouble Reports associated with administra | tive service |
| Customer Provided Equipment (CPE) Troubles of | or CLEC Equipment Troubles. |
| Business Rules: | |
| Includes Customer trouble reports received within 30 | days of an original Customer trouble report. |
| Calculation: | |
| Percent Repeat Troubles within 30 Days = (Count of | Customer Troubles where more than one trouble report was logged |
| |) / (Total Trouble Reports Closed in Reporting Period) X 100 |
| Report Structure: | |
| CLEC Specific | |
| CLEC Aggregate | |
| BST Aggregate | |
| Data Retained Relating to CLEC Experience | Data Retained Relating to BST Experience |
| Report Month | Report Month |
| Total Tickets (LINE_NBR) | Total Tickets |
| CLEC Company Name | BST Company Code |
| • Ticket Submission Date & Time (TICKET_ID) | Ticket Submission Date |
| Ticket Completion Date (CMPLTN_DT) | Ticket Submission Time |
| Total and Percent Repeat Trouble Reports | Ticket Completion Date |
| within 30 Days (TOT_REPEAT) | Ticket Completion Time |
| • Service Type | • Total and Percent Repeat Trouble Reports within 30 Days |
| Disposition and Cause (CAUSE_CD & | Service Type |
| CAUSE_DESC) | Disposition and Cause (Non – Design/Non-Special only) |
| Geographic Scope | Trouble Code (Design and Trunking Services) |
| and an and a start | Geographic Scope |
| NOTE: Code parentheses is the corresponding | |
| header format found in the raw data file. | |
| | |
| Retail Analog/Benchmark: | |
| CLEC Residence-Resale / BST Residence-Retail | |
| CLEC Business- Resale / BST Business-Retail | |
| CLEC Design-Resale / BST Design-Retail | |
| CLEC PBX, Centrex and ISDN Resale / BST PBX, C | Centrex and ISDN Retail |
| CLEC Trunking-Resale / BST Trunking-Retail | |
| UNEs – Retail Analog (See Appendix D) | |
| | Revision date: 02/22/00 (see) |

_ - ·

| Report/Measurement: | |
|---|--|
| M&R-5. Out of Service (OOS) > 24 Hours | |
| Definition: | -11-1 |
| | alled or cannot call out) the percentage of troubles cleared in |
| excess of 24 hours. (All design services are considered | 1 to be out of service). |
| Exclusions: | |
| Trouble Reports canceled at the CLEC request | the constant |
| BST Trouble Reports associated with administrat | |
| Customer Provided Equipment (CPE) Troubles o | r CLEC Equipment Troubles. |
| Business Rules: | leared in excess of 24 hours. The clock begins when the trouble |
| report is created in LMOS and the trouble is counted in | fethe time exceeds 24 hours. The clock begins when the house |
| Calculation: | a me une exceeds 24 nouis. |
| | OOS > 24 Hours) / Total OOS Troubles in Reporting Period) X 10 |
| Report Structure: | in the second se |
| CLEC Specific | |
| BST Aggregate | |
| CLEC Aggregate | |
| Data Retained Relating to CLEC Experience | Data Retained Relating to BST Experience |
| Report Month | Report Month |
| Total Tickets | Total Tickets |
| CLEC Company Name | BST Company Code |
| Ticket Submission Date & Time (TICKET_ID) | Ticket Submission Date |
| Ticket Completion Date (CMPLTN_DT | Ticket Submission time |
| Percentage of Customer Troubles out of | Ticket Completion Date |
| • Service > 24 Hours (OOS>24_FLAG) | Ticket Completion Time |
| • Service type (CLASS_SVC_DESC) | • Percent of Customer Troubles out of Service > 24 Hours |
| • Disposition and Cause (CAUSE_CD & | Service type |
| CAUSE-DESC) | Disposition and Cause (Non – Design/Non-Special only) |
| Geographic Scope | Trouble Code (Design and Trunking Services) |
| | Geographic Scope |
| NOTE: Code in parentheses is the corresponding | |
| header found in the raw data file. | |
| Retail Analog/Benchmark: | |
| CLEC Residence-Resale / BST Residence- Retail | |
| CLEC Business- Resale / BST Business-Retail | |
| CLEC Design-Resale / BST Design-Retail | Control on d ISDN Rotal |
| CLEC PBX, Centrex and ISDN Resale / BST PBX, C | centrex and ISDN Ketall |
| CLEC Trunking-Resale /BST Trunking- Retail | |
| UNEs Retail Analog – (See Appendix D) | |

Revision Date: 02/22/00 (see)

.

| Report/Measurement: | |
|--|---|
| M&R-6. Average Answer Time - Repair Ce | enters |
| Definition: | |
| This measures the average time a customers is in Q | 2ue. |
| Exclusions: | |
| None | |
| Business Rules: | |
| | ired for CLEC & BST from the time of the ACD choice to the time of |
| | Rep makes a choice to be put in queue for the next repair attendant |
| and the clock stops when the repair attendant answ | ers the call. |
| | |
| (NOTE: The Column is a combined BST Residence | ce and Business number) |
| Level of Disaggregation: | |
| Region. CLEC/BST Service Centers and BST Rep | air Centers are regional. |
| Calculation: | |
| | (Time BST Repair Attendant Answers Call) – (Time of entry into |
| queue until ACD Selection) / (Total number of ca | Ils by reporting period) |
| Report Structure: | |
| CLEC Aggregate | |
| BST Aggregate | |
| Data Retained Relating to CLEC Experience | Data Retained Relating to BST Experience |
| CLEC Average Answer Time | BST Average Answer Time |
| Retail Analog/Benchmark: | |
| For CLEC, Average Answer Times in UNE Center | and BRMC are comparable to the Average Answer Times in the BST |
| Repair Centers. | |
| Repair Centers. | |

Revision Date: 02/22/00 (see)

1

| B-1. Invoice Accuracy | |
|--|--|
| Definition: | |
| This measure provides the percentage of accuracy | of the billing invoices rendered to CLECs during the current month. |
| Exclusions: | |
| | ., credits for service outage, special promotion credits, adjustments to |
| satisfy the customer) | |
| Business Rules: | |
| | to the CLEC must enable them to provide a degree of billing accuracy |
| | ners BST. CLECs request adjustments on bills determined to be |
| | cess includes manually analyzing a sample of local bills from each bill |
| | mix of different customer billing options and types of service. An |
| | products and services. Internal measurements and controls are |
| maintained on all billing processes. | |
| | a assument month) (Dilling Balated Adjustments during assument |
| month) / Total Billed Revenues during current mo | ng current month) – (Billing Related Adjustments during current |
| Report Structure: | |
| CLEC Specific | |
| CLEC Aggregate | |
| BST Aggregate | |
| Level of Disaggregation : | |
| Product / Invoice Type | |
| Resale | |
| > UNE | |
| Interconnection | |
| Geographic Scope | |
| > Region | |
| Data Retained Relating to CLEC Experience: | Data Retained Relating to BST Performance: |
| Report Month | Report Month |
| Invoice Type | Retail Type |
| Total Billed Revenue | > CRIS |
| Billing Related Adjustments | > CABS |
| | Total Billed Revenue |
| | Billing Related Adjustments |
| Retail Analog/Benchmark | |
| CLEC Invoice Accuracy is comparable to BST In | voice Accuracy |

Revision Date: 02/28/00 (dg)

···· ·

.

| Report/Measurement: | |
|---|--|
| B-2. Mean Time to Deliver Invoices | |
| Definition: | |
| This measure provides the mean interval for billing | g invoices |
| Exclusions: | |
| Any invoices rejected due to formatting or content | errors. |
| Business Rules: | |
| | g records delivered to CLECs in an agreed upon format. CRIS-based |
| invoices are measured in business days, and CABS | -based invoices in calendar days. |
| Calculation: | |
| | ransmission Date)- (Close Date of Scheduled Bill Cycle)] / (Count of |
| Invoices Transmitted in Reporting Period) | |
| Report Structure: | |
| CLEC Specific | |
| CLEC Aggregate | |
| BST Aggregate | |
| Level of Disaggregation: | |
| Product / Invoice Type | |
| Resale | |
| > UNE | |
| Interconnection | |
| Geographic Scope | |
| > Region | |
| Data Retained Relating to CLEC Experience: | Data Retained Relating to BST Performance: |
| Report Month | Report Month |
| Invoice Type | Retail Type |
| Invoice Transmission Count | > CRIS |
| Date of Scheduled Bill Close | > CABS |
| | Invoice Transmission Count |
| | Date of Scheduled Bill Close |
| Retail Analog/Benchmark: | |
| CRIS-based invoices will be released for delivery v | |
| CABS-based invoices will be released for delivery | |
| for both systems. | nd CABS Invoices are comparable to BST Average delivery |
| See Appendix D | |
| See Appendix D | |

Revision Date: 02/28/00 (dg)

—·

| Report/Measurement: | |
|--|---|
| B-3. Usage Data Delivery Accuracy | |
| Definition: | |
| the appropriate Competitive Local Exchange Carri | rded usage that is delivered error free and in an acceptable format to fer (CLEC). These percentages will provide the necessary data for use symance. This measurement captures Data Delivery Accuracy rather g. |
| Exclusions: | |
| None | |
| Business Rules: | |
| of accuracy comparative to BST bills rendered to the | delivered by BST to the CLEC must enable them to provide a degree heir retail customers. If errors are detected in the delivery process, Errors are corrected and the data retransmitted to the CLEC. |
| Calculations: | |
| usage data packs requiring retransmission during e current month) X 100 | er of usage data packs sent during current month) – (Total number of current month)] / (Total number of usage data packs sent during |
| Report Structure: | |
| CLEC Specific | |
| CLEC Aggregate | |
| BST Aggregate | |
| Level of Disaggregation: | |
| Geographic Scope | |
| > Region | |
| Data Retained Relating to CLEC Experience: | Data Retained Relating to BST Performance: |
| Report Month | Report Month |
| Record Type | Record Type |
| BeilSouth Recorded | |
| Non BellSouth Recorded | |
| Retail Analog/Benchmark: | |
| CLEC Usage Data Delivery Accuracy is comparab | He to BST Usage Data Delivery Accuracy |
| See Appendix D | |

Revision Date: 02/28/00 (dg)

Version 1Q00:3/6/00

--- ·

| Report/Measurement: | |
|---|--|
| B-4. Usage Data Delivery Completeness | |
| Definition: | |
| and usage recorded by other companies and sent to thirty (30) days of the message recording date. A j messages processed and transmitted via CMDS. E | e and accurately recorded usage data (usage recorded by BellSouth BST for billing) that is processed and transmitted to the CLEC within parity measure is also provided showing completeness of BST BellSouth delivers its own retail usage from recording location to lling data to other companies. Timeliness, Completeness and Mean he same report. |
| Exclusions: | |
| None | |
| Business Rules: | |
| The purpose of these measurements is to demonstr CLEC. Method of delivery is at the option of the (| ate the level of quality of usage data delivered to the appropriate CLEC. |
| Calculation: | |
| the current month) X 100 Report Structure | |
| CLEC Specific | ······································ |
| CLEC Aggregate | |
| • BST Aggregate | |
| Level of Disaggregation: | |
| | |
| Geographic Scope Region | |
| > Region | Data Retained Relating to BST Performance: |
| > Region Data Retained Relating to CLEC Experience: | Data Retained Relating to BST Performance: Report Monthly |
| > Region Data Retained Relating to CLEC Experience: | |
| Region Data Retained Relating to CLEC Experience: Report Month | Report Monthly |
| Region Data Retained Relating to CLEC Experience: Report Month Record Type | Report Monthly |
| Region Data Retained Relating to CLEC Experience: Report Month Record Type BellSouth Recorded Non BellSouth Recorded Retail Analog/Benchmark: | Report Monthly Record Type |
| Region Data Retained Relating to CLEC Experience: Report Month Record Type BellSouth Recorded Non BellSouth Recorded | Report Monthly Record Type |

Revision Date: 02/28/00 (dg)

.

Version 1Q00:3/6/00

_. .

| Report/Measurement: | |
|--|---|
| B-5. Usage Data Delivery Timeliness | |
| Definition: | |
| companies and sent to BST for billing) that is delive receipt of the initial recording. A parity measure is | ed usage data (usage recorded by BST and usage recorded by other vered to the appropriate CLEC within six (6) calendar days from the s also provided showing timeliness of BST messages processed and and Mean Time to Deliver Usage measures are reported on the same |
| Exclusions: | |
| None | |
| Business Rules: | |
| delivered to the appropriate CLEC. The usage data processing center once daily. The Timeliness inter BST receives the records to the date BST distribute | e the level of timeliness for processing and transmission of usage data a will be mechanically transmitted or mailed to the CLEC data rval of usage recorded by other companies is measured from the date es to the CLEC. Method of delivery is at the option of the CLEC. |
| Calculation: | |
| | of usage records sent within six (6) calendar days from initial |
| recording/receipt) / Σ (Total number of usage record | ds sent) X 100 |
| Report Structure: | |
| CLEC Aggregate | |
| CLEC Specific | |
| BST Aggregate | |
| Level of Disaggregation: | |
| Geographic Scope | |
| > Region | |
| Data Retained Relating to CLEC Experience: | Data Retained Relating to BST Performance: |
| Report Month | Report Monthly |
| Record Type Record Type | |
| BellSouth Recorded | |
| Non-BellSouth Recorded | |
| Retail Analog/Benchmark: | a to BST Linear Data Delivery Timeliness |
| CLEC Usage Data Delivery Timeliness is comparable See Appendix D | e to DST Usage Data Derivery Timenness |
| See Appendix D | ······································ |

Revision date: 02/28/00 (dg)

Version 1Q00:3/6/00

---- ·

<u>BILLING</u>

| Report/Measurement: B-6. Mean Time to Deliver Usage | |
|---|---|
| Definition: | |
| This measurement provides the average time it tal | kes to deliver Usage Records to a CLEC. A parity measure is also occessed and transmitted via CMDS. Timeliness, Completeness and ed on the same report. |
| Exclusions: | |
| None | |
| Business Rules: | |
| appropriate CLEC. Usage data is mechanically tr Method of delivery is at the option of the CLEC. | te the average number of days it takes BST to deliver Usage data to the ransmitted or mailed to the CLEC data processing center once daily. |
| Calculation: | |
| - | e X estimated number of days to deliver the Usage Record) / total |
| record volume | |
| Report Structure: | |
| CLEC Aggregate | |
| CLEC Specific | |
| BST Aggregate | |
| Level of Disaggregation: | |
| Geographic Scope | |
| > Region | |
| Data Retained Relating to CLEC Experience: | Data Retained Relating to BST Performance: |
| Report Month | Report Monthly |
| Record Type | Record Type |
| BellSouth Recorded | |
| Non-BellSouth Recorded | |
| Retail Analog/Benchmark: | |
| Mean Time to Deliver Usage to CLEC is compara | able to Mean Time to Deliver Usage to BST |
| See Appendix D | |

.

Revision Date: 02/28/00 (dg)

Version 1Q00:3/6/00

:

Report/Measurement: OS-1. Speed to Answer Performance/Average Speed to Answer - Toll **Definition:** Measurement of the average time in seconds calls wait before answered by a toll operator. **Exclusions:** Calls abandoned by customers are not reflected in the average speed to answer but are reflected in the conversion tables where the percent answered within "X" seconds is determined. **Business Rules:** The call waiting measurement scan starts when the customer enters the queue and ends when a BST representative answers the call. The average speed to answer is determined by measuring and accumulating the seconds of wait time from the entry of a customer into the BST call management system queue until the customer is transferred to a BST representative. No distinction is made between CLEC customers and BST customers. Calculation: The Average Speed to Answer for toll is calculated by using data from monthly system measurement reports taken from the centralized call routing switches. The "total call waiting seconds" is a sub-component of this measure which BST systems calculate by monitoring the number of calls in queue throughout the day multiplied by the time (in seconds) between monitoring events. The "total calls served" is the other sub-component of this measure, which BST systems record as the total number of calls handled by Operator Services toll centers. Since calls abandoned are not reflected in the calculation, the percent answered within the required timeframe is determined by using conversion tables with input for the abandonment rate. **Report Structure:** Reported for the aggregate of BST and CLECs State Level of Disaggregation: None Data Retained (on Aggregate Basis) For the items below, BST's Performance Measurement Analysis Platform (PMAP) receives a final computation; therefore, no raw data file is available in PMAP. Month Call Type (Toll) Average Speed of Answer **Retail Analog/Benchmark** Parity by Design

See Appendix D

Revision Date:02/28/00 (tg)

| Report/Measurement: | |
|--|-----|
| OS-2. Speed to Answer Performance/Percent Answered within "X" Seconds - Toll | |
| Definition: | |
| Measurement of the percent of toll calls that are answered in less than "X" seconds. The number of seconds represent by "X" is thirty, except where a different regulatory benchmark has been set against the Average Speed to Answer b State Commission. | |
| | |
| Exclusions: | |
| Calls abandoned by customers are not reflected in the average speed to answer but are reflected in the conversion tal where the percent answered within "X" seconds is determined. | лes |
| Business Rules: | |
| The call waiting measurement scan starts when the customer enters the queue and ends when a BST representative answers the call. The average speed to answer is determined by measuring and accumulating the seconds of wait tin from the entry of a customer into the BST call management system queue until the customer is transferred to a BST representative. No distinction is made between CLEC customers and BST customers. | ne |
| Calculation: | |
| The Percent Answered within "X" Seconds measurement for toll is derived by using the BellCore Statistical Answer Conversion Tables, to convert the Average Speed to Answer measure into a percent of calls answered within "X" seconds. The BellCore Conversion Tables are specific to the defined parameters of work time, number of operators, max queue size and call abandonment rates. | |
| Report Structure: | |
| Reported for the aggregate of BST and CLECs | |
| > State | |
| Level of Disaggregation: | |
| None | |
| Data Retained (on Aggregate Basis) | |
| For the items below, BST's Performance Measurement Analysis Platform (PMAP) receives a final computation; | |
| therefore, no raw data file is available in PMAP. | |
| Month | |
| Call Type (Toll) | |
| Average Speed of Answer | |
| Retail Analog/Benchmark | |
| Parity by Design | |
| See Appendix D | |

Revision Date:02/28/00 (tg)

Version 1Q00:3/6/00

__. .[:]

| eport/Measurement: OS-3. Speed to Answer Performance/Average Speed to Answer – Directory Assistance (DA) |
|---|
| efinition: |
| Measurement of the average time in seconds calls wait before answer by a DA operator. |
| clusions: |
| Calls abandoned by customers are not reflected in the average speed to answer but are reflected in the conversion tables where the percent answered within "X" seconds is determined. |
| usiness Rules: |
| The call waiting measurement scan starts when the customer enters the queue and ends when a BST representative answers the call. The average speed to answer is determined by measuring and accumulating the seconds of wait time from the entry of a customer into the BST call management system queue until the customer is transferred to a BST representative. No distinction is made between CLEC customers and BST customers. |
| alculation: |
| The Average Speed to Answer for DA is calculated by using data from monthly system measurement reports taken from the centralized call routing switches. The "total call waiting seconds" is a sub-component of this measure which BST systems calculate by monitoring the number of calls in queue throughout the day multiplied by the time (in seconds) between monitoring events. The "total calls served" is the other sub-component of this measure, which BST systems record as the total number of calls handled by Operator Services DA centers. Since calls abandoned are not reflected in the calculation, the percent answered within the required timeframe is determined by using conversion tables with inpu for the abandonment rate. |
| eport Structure: |
| Reported for the aggregate of BST and CLECs State |
| evel of Disaggregation: |
| None |
| ata Retained (on Aggregate Basis) |
| For the items below, BST's Performance Measurement Analysis Platform (PMAP) receives a final computation; therefore, no raw data file is available in PMAP. |
| • Month |
| • Call Type (DA) |
| Average Speed of Answer |
| etail Analog/Benchmark |
| arity by Design 22 Appendix D |

Revision Date:02/28/00 (tg)

Version 1Q00:3/6/00

_

| eport/Measurement: |
|--|
| OS-4. Speed to Answer Performance/Percent Answered within "X" Seconds - Directory Assistance (DA) |
| efinition: |
| Measurement of the percent of DA calls that are answered in less than "X" seconds. The number of seconds represented by "X" is twenty, except where a different regulatory benchmark has been set against the Average Speed to Answer by a State Commission. |
| xclusions: |
| Calls abandoned by customers are not reflected in the average speed to answer but are reflected in the conversion tables where the percent answered within "X" seconds is determined. |
| usiness Rules: |
| The call waiting measurement scan starts when the customer enters the queue and ends when a BST representative answers the call. The average speed to answer is determined by measuring and accumulating the seconds of wait time from the entry of a customer into the BST call management system queue until the customer is transferred to a BST representative. No distinction is made between CLEC customers and BST customers. |
| 'alculation: |
| The Percent Answered within "X" Seconds measurement for DA is derived by using the BellCore Statistical Answer Conversion Tables, to convert the Average Speed to Answer measure into a percent of calls answered within "X" seconds. The BellCore Conversion Tables are specific to the defined parameters of work time, number of operators, max queue size and call abandonment rates. |
| eport Structure: |
| Reported for the aggregate of BST and CLECs State |
| evel of Disaggregation: |
| None |
| Pata Retained (on Aggregate Basis) |
| For the items below, BST's Performance Measurement Analysis Platform (PMAP) receives a final computation; therefore, no raw data file is available in PMAP. |
| Month |
| • Call Type (DA) |
| Average Speed of Answer |
| Retail Analog/Benchmark |
| arity by Design |
| ee Appendix D |

Revision Date:02/28/00 (tg)

Version 1Q00:3/6/00

· · · · · · ·

<u>E911</u>

.

| Report/Measure | ment: |
|-----------------------------------|---|
| E-1. Timelin | ess |
| Definition: | |
| | ercentage of batch orders for E911 database updates (to CLEC resale and BST retail records) processed thin a 24-hour period. |
| Exclusions: | |
| Any resale | order canceled by a CLEC |
| Facilities- | based CLEC orders |
| Business Rules: | |
| and time proce E911 files cont | occessing period is calculated based on the date and time processing starts on the batch orders and the date ssing stops on the batch orders. Mechanical processing starts when SCC (BST's E911 vendor) receives aining batch orders extracted from BST's Service Order Communication System (SOCS). Processing stops is the individual records to the E914 database. No distinctions are made between CLEC resale records and rds. |
| Calculation: | |
| E911 Timeline | $ss = \Sigma$ (Number of batch orders processed within 24 hours + Total number of batch orders submitted) X 100 |
| Report Structure | |
| | or the aggregate of CLEC resale updates and BST retail updates |
| > Stat | |
| 🚬 ≻ Reg | ion |
| Levels of Disagg | regation: |
| None | |
| Data Retained | |
| Report mo | nth |
| Aggregate | data |
| Retail Analog/Be | nchmark |
| Parity by Design | |
| See Appendix D | |

Revision Date:02/28/00 (tg)

Version 1Q00:3/6/00

.

1 .

<u>E911</u>

| Report/Measurement: | |
|--|-----------|
| E-2. Accuracy | |
| Definition: | |
| Measures the individual E911 telephone number (TN) record updates (to CLEC resale and BST retail records) p | rocessed |
| successfully for E911 with no errors. | |
| Exclusions: | |
| Any resale order canceled by a CLEC | |
| Facilities-based CLEC orders | |
| Business Rules: | |
| Accuracy is based on the number of records processed without error at the conclusion of the processing cycle. M processing starts when SCC (BST's E911 vendor) receives E911 files containing telephone number (TN) records from BST's Service Order Communication System (SOCS). No distinctions are made between CLEC resale rec BST retail records. | extracted |
| Calculation: | |
| E911 Accuracy = Σ (Number of record individual updates processed with no errors + Total number of individual | record |
| updates) X 100 | |
| Report Structure: | |
| Reported for the aggregate of CLEC resale updates and BST retail updates | |
| > State | |
| > Region | |
| Level of Disaggregation: | |
| None | |
| Data Retained | |
| Report month | |
| Aggregate data | |
| Retail Analog/Benchmark | |
| Parity by Design | |
| See Appendix D | |

Revision Date:02/28/00 (tg)

Version 1Q00:3/6/00

<u>E911</u>

| Report/Measurement: |
|--|
| E-3. Mean Interval |
| Definition: |
| Measures the mean interval processing of E911 batch orders (to update CLEC resale and BST retail records). |
| Exclusions: |
| Any resale order canceled by a CLEC |
| Facilities-based CLEC orders |
| Business Rules: |
| The processing period is calculated based on the date and time processing starts on the batch orders and the date and time processing stops on the batch orders. Data is posted in 4-hour increments up to and beyond 24 hours. No distinctions are made between CLEC resale records and BST retail records. |
| Calculation: |
| E911 Mean Interval = Σ (Date and time of batch order completion – Date and time of batch order submission) + (Number |
| of batch orders completed) |
| Report Structure: |
| Reported for the aggregate of CLEC resale updates and BST retail updates |
| > State |
| Region |
| Level of Disaggregation: |
| None |
| Data Retained (on Aggregate Basis) |
| Report month |
| Aggregate data |
| Retail Analog/Benchmark |
| Parity by Design |
| See Appendix D |
| Revision Date:02/28/00 (tg) |

Version 1Q00:3/6/00

— ·

TRUNK GROUP PERFORMANCE

| Definition: | | |
|--|---|---|
| | | |
| | regate blocking information for | r CLEC trunk groups and BellSouth trunk groups. |
| Exclusions: | | |
| | | available for an entire study period |
| | trunk group information | |
| Business Rules: | | |
| | blocking results are created us ach geographic area. | ing the statistical analysis package and are output into Excel with separate |
| For each g (BellSouth and plotted | or CLEC), and b) the different | ated for: a) the monthly blocking by hour for each affecting group ce between BellSouth blocking data and CLEC blocking data is calculated |
| | | rmining the monthly averaging blocking for each hour for each trunk. The the TCBH and the blocking for that hour is reported. |
| selected tru | ink groups. These groups are C | ng cycle, 24 blocking data points are generated for two aggregate groups of LEC affecting and BellSouth affecting trunk groups. In order to assign trunk |
| type of trat aggregate | flic that is transmitted on it def | groups are first assigned to a category. A trunk group's end points and the ine a category. Selected categories of trunk groups are assigned to the |
| type of trai aggregate this report | flic that is transmitted on it def groups to that trunk reports car | groups are first assigned to a category. A trunk group's end points and the |
| type of trai aggregate this report CLEC Affect Category 1: Category 3: Category 4: Category 5: Category 10: Category 16: | ffic that is transmitted on it def groups to that trunk reports car are as follows: ing Categories: <u>Point A</u> BellSouth End Office BellSouth End Office BellSouth Local Tandem BellSouth Access Tandem BellSouth End Office BellSouth Tandem | groups are first assigned to a category. A trunk group's end points and the ine a category. Selected categories of trunk groups are assigned to the |
| type of trai aggregate this report CLEC Affect Category 1: Category 3: Category 4: Category 5: Category 10: Category 16: | ffic that is transmitted on it def groups to that trunk reports car are as follows: ing Categories: <u>Point A</u> BellSouth End Office BellSouth End Office BellSouth Local Tandem BellSouth Access Tandem BellSouth End Office | groups are first assigned to a category. A trunk group's end points and the ine a category. Selected categories of trunk groups are assigned to the a be generated. The categories to which trunk groups have been assigned for <u>Point B</u> BellSouth Access Tandem CLEC Switch CLEC Switch CLEC Switch BellSouth Local Tandem |

_ . .:

.

.

| Calculation Monthl | | d Average B | ocking. | | | | | |
|---|---|-------------------------|---|---------------|------------------|---|---|----------|
| | | | | alid measu | rement dave w | ithin each wee | k) / Σ (Total number of va | alid |
| | | within each y | | anu measu. | rement days w | | \mathbf{K}) / \mathbf{D} (100al humber of \mathbf{v} | ma |
| | - | | | | | | | |
| Examı | | | Week 1 | <u>Week 2</u> | Week 3 | <u>Week 4</u> | <u>Monthly</u> | |
| | Hour | | | | | | | |
| | 1 | Blocking | 1% | 0.5% | 2% | 1.5% | 1.8% | |
| | | # Days | 7 | 7 | 5 | 6 | | |
| | 2 | Blocking | 0% | 0% | 0.2% | 0.3% | .1% | |
| | | # Days | 7 | 5 | 5 | 7 | | |
| | 3 | Blocking | 1% | 1% | 0.5% | 2% | 1.1% | |
| | | # Days | 7 | 7 | 7 | 7 | | |
| | 24 | Blocking | 1% | 0.5% | 2% | 1.5% | 1.2% | |
| | 27 | # Days | 7 | 7 | 5 | 6 | 1.270 | |
| | | - | • | | - | - | | |
| | | | | | a particular ti | runk group is c | alculated as follows: | |
| <u>(1x5)+</u> | | (<u>x4)+(1.5x4)</u> | = 1 | .2% | | | | |
| | (5+5+4 | +4) | | | | | | |
| | | | | | | | | |
| | | ly Blocking: | | | | | | |
| (Mon | thly weight | ed average bl | ocking value | e for each tr | unk group) X | (number of tru | nks within each trunk gro | oup) / Σ |
| | | s in the aggre | | | 0 1/ | • | 5 | • / |
| | | ••• | | DI 11 | | DI 11 | D1 11 | |
| xample: | Trunk | Trunks in | Ų | | | Blocking | Blocking | |
| | Group | Service | Hour 1 | Hour 2 | | Hour 4 | <u>.Hour 24</u> | |
| | Α | 24 | 3% | 0% | 1% | 0% | 0% | |
| | В | 144 | 2% | 0% | 1% | 0.5% | 0.5% | |
| | С | 528 | 0% | 0.5% | 1% | 1% | 1% | |
| | D | 316 | 1% | 0% | 1% | 0.1% | 0% | |
| | E | 940 | 1% | 1% | 4% | 0% | 0% | |
| | Aggregate | | 0.8% | 0.6% | 2.4% | 0.3% | 0.3% | |
| The ac | tureuste We | and month | ly blocking | for hour 1 i | is calculated as | follows | | |
| | | <u>(0x528)+(1x3</u> | | | | 10110443. | | |
| <u>(3824</u>) | | +528+316+94 | | g – 0.a | 70 | | | |
| | (24+144- | FJZ0TJ10T94 | 0) | | | | | |
| The pu | urpose of th | e Trunk Grou | ip Performai | nce Report | is to provide tr | unk blocking i | neasurements on CLEC a | nd BST |
| trunk | groups for | comparison o | nly. It is not | the intent of | of the report th | at it be used fo | r network management a | nd/or |
| engine | ering. | | | | | | | |
| Report St | tructure: | | | | | | | |
| | EC Aggre | pate | - · · · · · · · · · · · · · · · · · · · | | | ······ | | |
| 5 | State | 5 | | | | | | |
| - | Disaggrega | tion• | | | | | | |
| Trunk (| | | | ····· | | ······ | | |
| LI ULIA V | | ting to CLEC | ⁻ Experienc | e Da | ta Retained R | clating to BS | T Experience | |
| lata Ret | port Month | | Experience | | Report Me | | | |
| | tal Trunk (| | | | | nk Groups | | |
| • Re | na IIUIK V | | | | | Hourly average | re blocking | |
| Re To | | MAIN VILOUDS D | y CLUC | | - Aggregate | average | SE DIQUKIII B | |
| Re To Nu | umber of Tr | | r trumb mean | I | | | | |
| Re To Nu Ho | unber of Tr ourly averag | e blocking pe | er trunk grou | ıp | | | · · · · · · · · | |
| Re To Nu Ho Retail An | unber of Tr ourly average alog/Benc | e blocking pe hmark: | | | waaada DCT LI | ookaga hu ma | e than 0.5% = a miss usir | a taml |

TRUNK GROUP PERFORMANCE - (Trunk Group Performance-Aggregate - Continued)

Revision Date: 02/28/00 (tm)

Version 1Q00:3/6/00

TRUNK GROUP PERFORMANCE

| Report/Measure | | | | |
|--|---|---|--|--|
| TGP-2. Trun | k Group Performance-CLE | C Specific | | |
| Definition: | | | | |
| | king information for CLEC trun | ik groups. | | |
| Exclusions: | | | | |
| | | vailable for an entire study period | | |
| | trunk group information | | | |
| Business Rules: | | | | |
| | blocking results are created usin ach geographic area. | g the statistical analysis package and are output into Excel with separate | | |
| • For each g | • For each geographic area, plots are generated for the monthly blocking by hour | | | |
| | | nining the monthly averaging blocking for each hour for each trunk. The he TCBH and the blocking for that hour is reported. | | |
| hour of a d order to as points and assigned to | lay. Therefore, for each reporting sign trunk groups to the CLEC g the type of traffic that is transm | , over a reporting cycle, aggregate, weighted average blocking data for each g cycle, 24 blocking data points are generated for CLEC trunk groups. In group, all trunk groups are first assigned to a category. A trunk group's end itted on it define a category. Selected categories of trunk groups are ink reports can be generated. The categories to which trunk groups have : | | |
| CLEC Affect | ing Categories: | | | |
| Category 1: Category 3: Category 4: Category 5: Category 10: Category 16: | <u>Point A</u> BellSouth End Office BellSouth End Office BellSouth Local Tandem BellSouth Access Tandem BellSouth End Office BellSouth Tandem | Point B BellSouth Access Tandem CLEC Switch CLEC Switch BellSouth Local Tandem BellSouth Tandem | | |

—

.

| Monthly M | Veighted Average | a Plooking | | | | | |
|---|--|--|---|---|---|--|-------------------------|
| | | | unlið mensur | ement davs w | ithin each weel | k) / Σ (Total number of va | hid |
| | ent days within ea | | vand measur | chieft days w | | | 411 Q |
| measureme | an days wrunn ea | cii weeky | | | | | |
| Example: | | Week 1 | <u>Week 2</u> | Week 3 | Week 4 | Monthly | |
| Ho | | | | | | | |
| 1 | Blockin | g 1% | 0.5% | 2% | 1.5% | 1.8% | |
| - | # Days | 7 | 7 | 5 | 6 | | |
| 2 | Blocking | • | 0% | 0.2% | 0.3% | .1% | |
| - | # Days | 7 | 5 | 5 | 7 | | |
| 3 | Blocking | - | 1% | 0.5% | 2% | 1.1% | |
| 5 | # Days | 7 | 7 | 7 | 7 | 5 | |
| | # Days | , | ' | ' | , | 0 | |
| 24 | Blockin | g 1% | 0.5% | 2% | 1.5% | 1.2% | |
| 24 | # Days | 7 | 7 | 5 | 6 | 1.270 | |
| | • | | | - | - | | |
| The mont | hly weighted aver | rage blocking f | or hour 1 for | a particular to | runk group is c | alculated as follows: | |
| <u>(1x5)+(0.</u> | 5x5)+(2x4)+(1.5x) | (4) = | 1.2% | | | | |
| (5 | 5+5+4+4) | | | | | | |
| | | | | | <u> </u> | | |
| Aggregate | e Monthly Blocki | ng: | | | | | |
| | | | e for each tr | unk group) X | (number of tru | nks within each trunk gro | oup) / Σ |
| | of trunks in the ag | | | 5 F | `` | 5 | ., |
| | - | | | | | | |
| xample: T | | | | | Blocking | Blocking | |
| | · | ce <u>Hour 1</u> | <u>Hour 2</u> | Hour 3 | <u>Hour 4</u> | <u>Hour 24</u> | |
| <u>(</u> | <u>Group Servi</u> | <u>cc</u> | | | | | |
| 2 | A 24 | | 0% | 1% | 0% | 0% | |
| <u>_</u> | | 3% | | | 0% 0.5% | 0% 0.5% | |
| <u>_</u> | A 24 | 3% 4 2% | 0% | 1% | | | |
| <u>)</u> | A 24 B 144 C 523 | 3% 4 2% 8 0% | 0% 0% 0.5% | 1% 1% | 0.5% | 0.5% | |
| <u>.</u> | A 24 B 144 C 523 D 31 | 3% 4 2% 8 0% 6 1% | 0% 0% 0.5% 0% | 1% 1% 1% 1% | 0.5% 1% 0.1% | 0.5% 1% 0% | |
| | A 24 B 144 C 522 D 31 E 940 | 3% 4 2% 8 0% 6 1% 0 1% | 0% 0% 0.5% 0% 1% | 1% 1% 1% 4% | 0.5% 1% 0.1% 0% | 0.5% 1% 0% | |
| Āg | A 24 B 144 C 522 D 31 E 944 ggregate | 3% 4 2% 8 0% 6 1% 0 1% 0.8% | 0% 0% 0.5% 0% <u>1%</u> 0.6% | 1% 1% 1% 4% 2.4% | 0.5% 1% 0.1% 0% 0.3% | 0.5% 1% 0% | |
| Ag | | 3% 4 2% 8 0% 6 1% 0 1% 0.8% onthly blocking | 0% 0% 0.5% 0% 1% 0.6% 5 for hour 1 i | 1% 1% 1% 4% 2.4% s calculated a: | 0.5% 1% 0.1% 0% 0.3% | 0.5% 1% 0% | |
| Ag The aggre (3x24)+(2 | A 24 B 144 C 522 D 311 E 946 ggregate egate weighted models $2x144$ +(0x528)+ | $ \begin{array}{r} 3\% \\ 4 & 2\% \\ 8 & 0\% \\ 6 & 1\% \\ 0 & 1\% \\ 0.8\% \\ 0 & 0.8\% \\ 0 & 0.11 \\ 0.8\% \\ 0 & 0.11 \\ 0.11$ | 0% 0% 0.5% 0% 1% 0.6% 5 for hour 1 i | 1% 1% 1% 4% 2.4% s calculated a: | 0.5% 1% 0.1% 0% 0.3% | 0.5% 1% 0% | |
| Ag The aggre (3x24)+(2 | | $ \begin{array}{r} 3\% \\ 4 & 2\% \\ 8 & 0\% \\ 6 & 1\% \\ 0 & 1\% \\ 0.8\% \\ 0 & 0.8\% \\ 0 & 0.11 \\ 0.8\% \\ 0 & 0.11 \\ 0.11$ | 0% 0% 0.5% 0% 1% 0.6% 5 for hour 1 i | 1% 1% 1% 4% 2.4% s calculated a: | 0.5% 1% 0.1% 0% 0.3% | 0.5% 1% 0% | |
| Ag The aggre (<u>3x24)+(2</u> (2 | A 24 B 144 C 527 D 317 E 946 ggregate egate weighted me 2x144)+(0x528)+ 24+144+528+316 | 3% 4 2% 8 0% 6 1% 0 1% 0.8% onthly blocking (1x316)+(1x94) +940) | $ \begin{array}{r} 0\% \\ 0\% \\ 0.5\% \\ 0\% \\ 1\% \\ 0.6\% \\ \text{g for hour 1 is} \\ 0) = 0.8\% \end{array} $ | 1% 1% 1% 4% 2.4% s calculated as % | 0.5% 1% 0.1% 0% 0.3% s follows: | 0.5% 1% 0% <u>0%</u> 0.3% | d BST tru |
| Ag The aggre (3x24)+(2) (2) The purpos | A 24 B 144 C 527 D 317 E 940 ggregate egate weighted me 2x144)+(0x528)+24+144+528+316 se of the Trunk G | 3% 3% 4 2% 8 0% 6 1% 0 1% 0.8% onthly blocking (1x316)+(1x94 +940) roup Performan | $ \begin{array}{r} 0\% \\ 0\% \\ 0.5\% \\ 0\% \\ 1\% \\ 0.6\% \\ \text{g for hour 1 i:} \\ 0) = 0.8 \\ \text{hee Report is} \end{array} $ | 1% 1% 1% 4% 2.4% s calculated a: % to provide tru | 0.5% 1% 0.1% 0% 0.3% s follows: | 0.5% 1% 0% <u>0%</u> 0.3% easurements on CLEC an | d BST tru |
| Ag The aggro (3x24)+(2) (2) The purpos groups for | A 24 B 144 C 522 D 317 E 946 ggregate egate weighted models $2x144$ +(0x528)+ 24+144+528+316 se of the Trunk G comparison only. | 3% 3% 4 2% 8 0% 6 1% 0 1% 0.8% onthly blocking (1x316)+(1x94 +940) roup Performan | $ \begin{array}{r} 0\% \\ 0\% \\ 0.5\% \\ 0\% \\ 1\% \\ 0.6\% \\ \text{g for hour 1 i:} \\ 0) = 0.8 \\ \text{hee Report is} \end{array} $ | 1% 1% 1% 4% 2.4% s calculated a: % to provide tru | 0.5% 1% 0.1% 0% 0.3% s follows: | 0.5% 1% 0% <u>0%</u> 0.3% | d BST tru ngineering |
| Ag The aggre (<u>3x24)+(2</u> (2 The purpos groups for eport Strue | A 24 B 144 C 522 D 314 E 946 ggregate egate weighted models $2x144$ + $(0x528)$ + $(0x528$ | 3% 3% 4 2% 8 0% 6 1% 0 1% 0.8% onthly blocking (1x316)+(1x94 +940) roup Performan | $ \begin{array}{r} 0\% \\ 0\% \\ 0.5\% \\ 0\% \\ 1\% \\ 0.6\% \\ \text{g for hour 1 i:} \\ 0) = 0.8 \\ \text{hee Report is} \end{array} $ | 1% 1% 1% 4% 2.4% s calculated a: % to provide tru | 0.5% 1% 0.1% 0% 0.3% s follows: | 0.5% 1% 0% <u>0%</u> 0.3% easurements on CLEC an | d BST tru ngineering |
| Ag The aggre (3x24)+(2 (2 The purpos groups for eport Strue • CLEC | A 24 B 144 C 522 D 311 E 940 ggregate egate weighted ma 2x144)+ $(0x528)$ + 24+144+528+316 se of the Trunk G comparison only. cture: C Specific | 3% 3% 4 2% 8 0% 6 1% 0 1% 0.8% onthly blocking (1x316)+(1x94 +940) roup Performan | $ \begin{array}{r} 0\% \\ 0\% \\ 0.5\% \\ 0\% \\ 1\% \\ 0.6\% \\ \text{g for hour 1 i:} \\ 0) = 0.8 \\ \text{hee Report is} \end{array} $ | 1% 1% 1% 4% 2.4% s calculated a: % to provide tru | 0.5% 1% 0.1% 0% 0.3% s follows: | 0.5% 1% 0% <u>0%</u> 0.3% easurements on CLEC an | d BST tru ngineering |
| Ag The aggre (3x24)+(2 (2 The purpos groups for eport Strue • CLEC • Trunk | A 24 B 144 C 522 D 311 E 940 ggregate egate weighted ma 2x144)+(0x528)+ 24+144+528+316 se of the Trunk G comparison only. cture: C Specific c Group | 3% 3% 4 2% 8 0% 6 1% 0 1% 0.8% onthly blocking (1x316)+(1x94 +940) roup Performan | $ \begin{array}{r} 0\% \\ 0\% \\ 0.5\% \\ 0\% \\ 1\% \\ 0.6\% \\ \text{g for hour 1 i:} \\ 0) = 0.8 \\ \text{hee Report is} \end{array} $ | 1% 1% 1% 4% 2.4% s calculated a: % to provide tru | 0.5% 1% 0.1% 0% 0.3% s follows: | 0.5% 1% 0% <u>0%</u> 0.3% easurements on CLEC an | d BST tru ngineering |
| Ag The aggre (3x24)+(2 (2 The purpos groups for eport Strue • CLEC • Trunk evel of Disa | A 24 B 144 C 522 D 311 E 940 gregate egate weighted me 2x144)+ $(0x528)$ + 24+144+ 528 + 316 se of the Trunk G comparison only. cture: C Specific c Group aggregation: | 3% 3% 4 2% 8 0% 6 1% 0 1% 0.8% onthly blocking (1x316)+(1x94 +940) roup Performan | $ \begin{array}{r} 0\% \\ 0\% \\ 0.5\% \\ 0\% \\ 1\% \\ 0.6\% \\ \text{g for hour 1 i:} \\ 0) = 0.8 \\ \text{hee Report is} \end{array} $ | 1% 1% 1% 4% 2.4% s calculated a: % to provide tru | 0.5% 1% 0.1% 0% 0.3% s follows: | 0.5% 1% 0% <u>0%</u> 0.3% easurements on CLEC an | d BST tru ngineering |
| Ag The aggre (3x24)+(2 (2 The purpos groups for teport Strue • CLEC • Trunk | A 24 B 144 C 522 D 311 E 940 gregate egate weighted me 2x144)+ $(0x528)$ + 24+144+ 528 + 316 se of the Trunk G comparison only. cture: C Specific c Group aggregation: | 3% 3% 4 2% 8 0% 6 1% 0 1% 0.8% onthly blocking (1x316)+(1x94 +940) roup Performan | $ \begin{array}{r} 0\% \\ 0\% \\ 0.5\% \\ 0\% \\ 1\% \\ 0.6\% \\ \text{g for hour 1 i:} \\ 0) = 0.8 \\ \text{hee Report is} \end{array} $ | 1% 1% 1% 4% 2.4% s calculated a: % to provide tru | 0.5% 1% 0.1% 0% 0.3% s follows: | 0.5% 1% 0% <u>0%</u> 0.3% easurements on CLEC an | d BST tru ngineering |
| Ag The aggre (3x24)+(2 (4) The purpos groups for eport Strue • CLEC • Trunk evel of Diss Trunk Gro | A 24 B 144 C 522 D 311 E 940 gregate egate weighted me 2x144)+ $(0x528)$ + 24+144+ 528 + 316 se of the Trunk G comparison only. cture: C Specific c Group aggregation: | 3% 4 2% 8 0% 6 1% 0.8% onthly blocking (1x316)+(1x94 +940) roup Performan 1t is not the in | 0% $0%$ $0%$ $0.5%$ $0%$ $1%$ $0.6%$ g for hour 1 is $0) = 0.8^{\circ}$ have Report is tent of the re | 1% 1% 1% 4% 2.4% s calculated a: % to provide tru port that it be | 0.5% 1% 0.1% 0% 0.3% s follows: | 0.5% 1% 0% <u>0%</u> 0.3% easurements on CLEC an ork management and/or er | d BST tru ngineering |
| Ag The aggre (3x24)+(2 (2 The purpos groups for eport Strue • CLEC • Trunk evel of Diss Trunk Gro Pata Retain | A 24 B 144 C 522 D 317 E 944 ggregate egate weighted me 2x144)+(0x528)+1 24+144+528+316 se of the Trunk G comparison only. cture: C Specific c Group aggregation: ap ed Relating to C | 3% 4 2% 8 0% 6 1% 0.8% onthly blocking (1x316)+(1x94 +940) roup Performan 1t is not the in | $\begin{array}{c c c c c } 0\% \\ 0\% \\ 0\% \\ 0.5\% \\ 0\% \\ 1\% \\ 0.6\% \\ 0.6\% \\ 0.6\% \\ 0.6\% \\ 0.6\% \\ 0.8\% \\ 0.9$ | 1% 1% 1% 4% 2.4% s calculated as % to provide tru port that it be ta Retained I | 0.5% 1% 0.1% 0% 0.3% s follows: ank blocking m used for netwo | 0.5% 1% 0% <u>0%</u> 0.3% easurements on CLEC an ork management and/or er | d BST tru ngineering |
| Ag The aggre (3x24)+(2 (2 The purpos groups for eport Strue • CLEC • Trunk evel of Disa Trunk Gro bata Retain • Repor | A 24 B 144 C 522 D 317 E 946 gregate egate weighted models 2x144)+(0x528)+1 24+144+528+316 se of the Trunk G comparison only. cture: C Specific c Group aggregation: ap ed Relating to C t Month | 3% 4 2% 8 0% 6 1% 0.8% onthly blocking (1x316)+(1x94 +940) roup Performan 1t is not the in | $\begin{array}{c c c c c c } 0\% \\ 0\% \\ 0\% \\ 0.5\% \\ 0\% \\ 0.6\% \\$ | 1% 1% 1% 4% 2.4% s calculated a: % to provide tru port that it be <u>ta Retained I</u> Report M | 0.5% 1% 0.1% 0% 0.3% s follows: ank blocking m used for netwo Relating to BS onth | 0.5% 1% 0% <u>0%</u> 0.3% easurements on CLEC an ork management and/or er | d BST tru ngineering |
| Ag The aggre (3x24)+(2 (2 The purpos groups for eport Strue • CLEC • Trunk evel of Diss Trunk Gro bata Retain • Repor • Total | A 24 B 144 C 522 D 31 $\frac{1}{E}$ 946 ggregate egate weighted models and a second | 3% 4 2% 8 0% 6 1% 0.8% onthly blocking (1x316)+(1x94 +940) roup Performan It is not the in LEC Experien | $ \begin{array}{c ccc c} 0\% \\ 0\% \\ 0\% \\ 0.5\% \\ 0\% \\ 1\% \\ 0.6\% $ | 1% 1% 1% 4% 2.4% s calculated as % to provide tru port that it be <u>ta Retained I</u> Report M Total Tru | 0.5% 1% 0.1% 0% 0.3% s follows: unk blocking m used for netwo Relating to BS onth nk Groups | 0.5% 1% 0% 0% 0.3% easurements on CLEC an ork management and/or er T Experience | d BST tru ngineering |
| Ag The aggre (3x24)+(2 (2 The purpos groups for eport Strue • CLEC • Trunk Evel of Dis: Trunk Gro Pata Retain • Repor • Total • Numb | A 24 B 144 C 522 D 311 E 940 gregate egate weighted models 2x144)+(0x528)+ 24+144+528+316 se of the Trunk G comparison only. cture: C Specific C Specific C Group aggregation: aup ed Relating to C t Month Trunk Groups per of Trunk Groups | 3% 4 2% 8 0% 6 1% 0.8% onthly blocking (1x316)+(1x94 +940) roup Performan It is not the in LEC Experien | 0% $0%$ $0%$ $0.5%$ $0%$ $1%$ $0.6%$ g for hour 1 is 0) = 0.8 here Report is tent of the re | 1% 1% 1% 4% 2.4% s calculated as % to provide tru port that it be <u>ta Retained I</u> Report M Total Tru | 0.5% 1% 0.1% 0% 0.3% s follows: ank blocking m used for netwo Relating to BS onth | 0.5% 1% 0% 0% 0.3% easurements on CLEC an ork management and/or er T Experience | d BST tru ngineering |
| Ag The aggre (3x24)+(2 (2 The purpos groups for eport Strue • CLEC • Trunk Evel of Diss Trunk Gro • Tata • Repor • Total • Numt • Hourl | A 24 B 144 C 522 D 311 E 940 geregate egate weighted marked 2x144)+ $(0x528)$ + 24+144+528+316 se of the Trunk G comparison only. cture: C Specific C Specific C Group aggregation: aup ed Relating to C t Month Trunk Groups per of Trunk Groups per of Trunk Groups | 3% 4 2% 8 0% 6 1% 0.8% onthly blocking (1x316)+(1x94 +940) roup Performan It is not the in LEC Experien | 0% $0%$ $0%$ $0.5%$ $0%$ $1%$ $0.6%$ g for hour 1 is 0) = 0.8 here Report is tent of the re | 1% 1% 1% 4% 2.4% s calculated as % to provide tru port that it be <u>ta Retained I</u> Report M Total Tru | 0.5% 1% 0.1% 0% 0.3% s follows: unk blocking m used for netwo Relating to BS onth nk Groups | 0.5% 1% 0% 0% 0.3% easurements on CLEC an ork management and/or er T Experience | d BST tru ngineering |
| Ag The aggre (3x24)+(2 (2 The purpos groups for eport Strue • CLEC • Trunk Evel of Dis: Trunk Gro Pata Retain • Repor • Total • Numb • Hourl Retail Analo | A 24 B 144 C 522 D 311 E 946 gregate egate weighted models 2x144)+(0x528)+ 24+144+528+316 se of the Trunk G comparison only. cture: C Specific C Group aggregation: mp ed Relating to C t Month Trunk Groups per of Trunk Groups per of Trun | 3% 4 2% 8 0% 6 1% 0.8% onthly blocking (1x316)+(1x94 +940) roup Performan It is not the in LEC Experien ups by CLEC g per trunk group | 0% $0%$ $0%$ $0%$ $0.5%$ $0%$ $1%$ $0.6%$ g for hour 1 is 0) = 0.8 here Report is tent of the re- | 1% 1% 1% 4% 2.4% s calculated as % to provide tru port that it be <u>ta Retained I</u> Report M Total Tru Aggregate | 0.5% 1% 0.1% 0% 0.3% s follows: unk blocking m used for netwo Relating to BS onth nk Groups e Hourly average | 0.5% 1% 0% 0% 0.3% easurements on CLEC an ork management and/or er T Experience | ngineerinţ |

TRUNK GROUP PERFORMANCE - (Trunk Group Performance-CLEC Specific – Continued)

Revision Date: 02/28/00 (tm)

TRUNK GROUP PERFORMANCE

| Report/Measurement: | |
|--|---|
| TGP-3. Trunk Group Service Report | |
| Definition: | |
| A report of the percent blocking above the Measured | Blocking Threshold (MBT) on all final trunk groups between CLEC |
| Points of Termination and BST end offices or tandem | <u>s.</u> |
| Exclusions: | 11.1.1 |
| • Trunk groups for which valid traffic data is not a | Ivailable |
| High use trunk groups | |
| Business Rules: | |
| Traffic trunking data measurements are validated and | processed by the Total Network Data System/Trunking (TNDS/TK) |
| | ourly basis for Average Business Days (Monday through Friday). |
| | ved blocking ratio (calls blocked divided by calls attempted), are |
| | ected. The busy hour average data for each trunk group is captured |
| | available for reporting, the report highlight those trunk groups with old (MBT) and the number of consecutive monthly reports that the |
| trunk group blocking has avoaded the MPT. The MI | ST for CTTG is 2% and the MBT for all other trunk groups is 3%. |
| Calculation: | ST for CTTO is 270 and the WEIT for an other truthe groups is 570. |
| Measured blocking = (Total number of blocked calls) | / (Total number of attempted calls) X 100 |
| Report Structure: | 7 (Total Halloer of attempted carls) X 100 |
| BST Aggregate | |
| DST Aggregate CTTG | |
| > Local | |
| CLEC Aggregate | |
| BST Administered CLEC Trunk | |
| CLEC Administered CLEC Trunk | |
| CLEC Specific | |
| BST Administered CLEC Trunk | |
| CLEC Administered CLEC Trunk | |
| Level of Disaggregation: | |
| State | |
| Data Retained Relating to CLEC Experience | Data Retained Relating to BST Experience |
| Report month | Report month |
| Total trunk groups | Total trunk groups |
| • Total trunk groups for which data is available | • Total trunk groups for which data is available |
| • Trunk groups with blocking greater than the | • Trunk groups with blocking greater than the MBT |
| MBT | • Percent of trunk groups with blocking greater than the MB |
| • Percent of trunk groups with blocking greater | |
| than the MBT | |
| Retail Analog/Benchmark: | |
| CLEC Trunk Blockage/BST Trunk Blockage | |
| See Appendix D | |

Revision Date: 02/28/00 (tm)

TRUNK GROUP PERFORMANCE

`

| Report/Measurement: | |
|--|--|
| TGP-4. Trunk Group Service Detail | |
| Definition: | |
| | EC Points of Presence and BST end offices or tandems, and the actual |
| | he Measured Blocking Threshold (MBT) for the trunk groups. |
| Exclusions: | in master brocking massion (mb r) for the walk groups |
| Trunk groups for which valid traffic data is not | t available |
| High use trunk groups | |
| Business Rules: | |
| Traffic trunking data measurements are validated a a Telcordia (Bellcore) supported application, on an traffic load sets, including offered load and observe averaged for a 20 day period, and the busy hour is for reporting purposes. Although all trunk groups a blocking greater than the Measured Blocking Three | nd processed by the Total Network Data System/Trunking (TNDS/TK), hourly basis for Average Business Days (Monday through Friday). The d blocking ratio (calls blocked divided by calls attempted), are selected. The busy hour average data for each trunk group is captured are available for reporting, the report highlight those trunk groups with shold (MBT) and the number of consecutive monthly reports that the MBT for CTTG is 2% and the MBT for all other trunk groups is 3%. |
| Calculation: | |
| Measured Blocking = (Total number of blocked cal | ls) / (Total number of attempted calls) X 100 |
| Report Structure: | |
| BST Specific | CLEC Specific |
| > .Traffic Identity | Traffic Identity |
| > TGSN | ➤ TGSN |
| > Tandem | > Tandem |
| End Office | CLEC POT |
| Description | Description |
| Observed Blocking | Observed Blocking |
| Busy Hour | Busy Hour |
| Number Trunks | Number Trunks |
| Valid study days | Valid study days |
| Number reports | > Number reports |
| > Remarks | > Remarks |
| Level of Disaggregation: | |
| State | |
| Data Retained Relating to CLEC Experience | Data Retained Relating to BST Experience |
| Report month | Report month |
| • Total trunk groups | Total trunk groups |
| • Total trunk groups for which data is available | • Total trunk groups for which data is available |
| • Trunk groups with blocking greater than the | • Trunk groups with blocking greater than the MBT |
| MBT | • Percent of trunk groups with blocking greater than the MBT |
| • Percent of trunk groups with blocking greater than the MBT | Traffic identity, TGSN, end points, description, busy hour, valid study days, number reports |
| Traffic identity, TGSN, end points, description, busy hour, valid study days, number reports. | |
| Retail Analog/Benchmark: | |
| CLEC Trunk Blockage/BST Blockage | |
| See Appendix D | |

Revision Date: 02/28/00 (tm)

.

COLLOCATION

| Report/Measurement: | |
|--|---------------|
| C-1. Average Response Time | |
| Definition: | |
| Measures the average time (counted in business days) from the receipt of a complete and accurate collocation (including receipt of application fees) to the date BellSouth responds in writing. | n application |
| Exclusions: | |
| Requests to augment previously completed arrangements | |
| • Any application cancelled by the CLEC | |
| Business Rules: | |
| The clock starts on the date that BST receives a complete and accurate collocation application accompanied appropriate application fee. The clock stops on the date that BST returns a response. The clock will restart u changes to the original application request. | |
| Calculation: | |
| Average Response Time = Σ (Request Response Date) – (Request Submission Date) / Count of Responses Re | turned within |
| Reporting Period. | |
| Report Structure: | |
| Individual CLEC (alias) aggregate | |
| Aggregate of all CLECs | |
| Level of Disaggregation: | • |
| State, Region and further geographic disaggregation as required by State Commission Order (e.g. Metropolitan Service Area – MSA) | |
| Virtual | |
| Physical | |
| Data Retained: | |
| Report period | |
| Aggregate data | |
| Retail Analog/Benchmark: | |
| See Appendix D | |

Revision Date: 01/27/00 (tg)

COLLOCATION

| Report/Measurement: | |
|--|--|
| C-2. Average Arrangement | Time |
| Definition: | |
| | the receipt of a complete and accurate Bona Fide firm order (including receipt of completes the collocation arrangement. |
| Exclusions: | |
| Any Bona Fide firm order of the second | ancelled by the CLEC |
| Bona Fide firm orders to au | gment previously completed arrangements |
| • Time for BST to obtain per | mits |
| • Time during which the coll | ocation contract is being negotiated |
| Business Rules: | |
| appropriate fee. The clock stops Changes (affecting the provision | BST receives a complete and accurate Bona Fide firm order accompanied by the upon submission of the permit request and restarts upon receipt of the approved permit. ing interval or capital expenditures) that are submitted while provisioning is in progress. The clock stops on the date that BST completes the collocation arrangement. |
| Calculation: | |
| | (Date Collocation Arrangement is Complete) – (Date Order for Collocation Number of Collocation Arrangements Completed during Reporting Period. |
| Report Structure: | |
| Individual CLEC (alias) ag | gregate |
| Aggregate of all CLECs | |
| Level of Disaggregation: | |
| • State, Region and further g (e.g. Metropolitan Servic | eographic disaggregation as required by State Commission Order e Area – MSA) |
| • Virtual | |
| Physical | |
| Data Retained: | |
| Report period | |
| Aggregate data | |
| Retail Analog/Benchmark: | |
| See Appendix D | |

.

Revision Date: 01/27/00 (tg)

Version 1Q00:3/6/00

COLLOCATION

| Report/ | Measurement: |
|-----------|---|
| C-3. | Percent of Due Dates Missed |
| Definiti | on: |
| Measu | ures the percent of missed due dates for collocation arrangements. |
| Exclusion | |
| • 4 | Any Bona Fide firm order cancelled by the CLEC |
| • E | Bona Fide firm orders to augment previously completed arrangements |
| • 1 | Time for BST to obtain permits |
| • 1 | Fime during which the collocation contract is being negotiated |
| | s Rules: |
| | lock starts on the date that BST receives a complete and accurate Bona Fide firm order accompanied by the priate fee. The clock stops on the date that BST completes the collocation arrangement. |
| Calcula | tion: |
| | Due Dates Missed = Σ (Number of Orders not completed w/i ILEC Committed Due Date during Reporting Period) |
| | aber of Orders Completed in Reporting Period) X 100 |
| | Structure: |
| | ndividual CLEC (alias) aggregate |
| | Aggregate of all CLECs |
| | f Disaggregation: |
| | State, Region and further geographic disaggregation as required by State Commission Order (e.g. Metropolitan Service Area-MSA) |
| | (e.g. Menopontali Service Area-MSA) Virtual |
| | Physical |
| | etained: |
| | |
| | Report period |
| | Aggregate data |
| | Analog/Benchmark: |
| 90%: | ≤ Commit Date |

Revision Date: 01/27/00 (tg)

| Standard Service Groupings | Pre-Order, Ordering |
|-----------------------------|---|
| Stanuar a Service Groupings | > Resale Residence |
| | > Resale Business |
| | > Resale Special |
| | > Local Interconnection Trunks |
| | > UNE |
| | > UNE - Loops w/LNP |
| | Provisioning |
| | ➤ UNE Non-Design |
| | > UNE Design |
| | > Local Interconnection Trunks |
| | ➢ Resale Residence |
| | > Resale Business |
| | ➢ Resale Design |
| | > BST Trunks |
| | > BST Residence Retail |
| | > BST Business Retail |
| | > BST Design Retail |
| | Maintenance and Repair |
| | > Local Interconnection Trunks |
| | > UNE Non-Design |
| | > UNE Design |
| | > Resale Residence |
| | > Resale Business |
| | Resale Design BST Interconnection Trunks |
| | > BST Residence Retail |
| | > BST Residence Retail |
| | |
| | > BST Design Retail |
| | Local Interconnection Trunk Group Blockage |
| | BST CTTG Trunk Groups |
| | > CLEC Trunk Groups |
| | |

Appendix A: Reporting Scope*

Version 1Q00:3/6/00

Appendix A: Reporting Scope*

| | Constant Procession |
|---|--|
| Standard Service Order Activities | New Service Installations |
| | Service Migrations Without Changes |
| These are the generic BST/CLEC service | Service Migrations With Changes |
| order activities which are included in the | Move and Change Activities |
| Pre-Ordering, Ordering, and Provisioning sections of this document. It is not meant to | Service Disconnects (Unless noted otherwise) |
| indicate specific reporting categories. | |
| Pre-Ordering Query Types: | Address Telephone Number Appointment Scheduling Customer Service Record Feature Availability |
| Maintenance Query Types: | |
| | |
| Report Levels | > CLEC RESH > CLEC MSA |
| | > CLEC MSA |
| | > CLEC Region |
| | Aggregate CLEC State |
| | > Aggregate CLEC Region |
| | > Aggregate ender Region |
| | > BST Region |

* Scope is report, data source and system dependent, and, therefore, will differ with each report.

Appendix B: Glossary of Acronyms and Terms

| Α | ACD | Automatic Call Distributor - A service that provides status monitoring of agents in a call |
|---|-----------------------|---|
| | | center and routes high volume incoming telephone calls to available agents while collecting management information on both callers and attendants. |
| | AGGREGATE | Sum total of all items in like category, e.g. CLEC aggregate equals the sum total of all CLECs' data for a given reporting level. |
| | ASR | Access Service Request - A request for access service terminating delivery of carrier traffic into a Local Exchange Carrier's network. |
| | ATLAS | Application for Telephone Number Load Administration System - The BellSouth Operations System used to administer the pool of available telephone numbers and to reserve selected numbers from the pool for use on pending service requests/service orders. |
| | ATLASTN | ATLAS software contract for Telephone Number |
| | AUTO CLARIFICATION | The number of LSRs that were electronically rejected from LESOG and electronically returned to the CLEC for correction. |
| | | |
| В | BILLING | The process and functions by which billing data is collected and by which account information is processed in order to render accurate and timely billing. |
| | BOCRIS | Business Office Customer Record Information System - A front-end presentation manager used by BellSouth organizations to access the CRIS database. |
| | BRC | Business Repair Center – The BellSouth Business Systems trouble receipt center which serves large business and CLEC customers. |
| | BST | BellSouth Telecommunications, Inc. |
| С | СКТІД | A unique identifier for elements combined in a service configuration |
| | CLEC | Competitive Local Exchange Carrier |
| | CMDS | Centralized Message Distribution System - BellCore administered national system used to transfer specially formatted messages among companies. |
| | COFFI | Central Office Feature File Interface - A BellSouth Operations System database which maintains Universal Service Order Code (USOC) information based on current tariffs. |

Version 1Q00:3/6/00

| C | COFIUSOC | COFF1 software contract for feature/service information |
|---|------------------------|--|
| | CRIS | Customer Record Information System - The BellSouth proprietary corporate database and billing system for non-access customers and services. |
| | CRSACCTS | CRIS software contract for CSR information |
| | CSR | Customer Service Record |
| | СТТС | Common Transport Trunk Group - Final trunk groups between BST & Independent end offices and the BST access tandems. |
| D | DESIGN | Design Service is defined as any Special or Plain Old Telephone Service Order which requires BellSouth Design Engineering Activities |
| | DISPOSITION & CAUSE | Types of trouble conditions, e.g. No Trouble Found, Central Office Equipment, Customer Premises Equipment, etc. |
| | DLETH | Display Lengthy Trouble History - A history report that gives all activity on a line record for trouble reports in LMOS |
| | DLR | Detail Line Record - All the basic information maintained on a line record in LMOS, e.g. name, address, facilities, features etc. |
| | DOE | Direct Order Entry System - An internal BellSouth service order entry system used by BellSouth Service Representatives to input business service orders in BellSouth format. |
| | DSAP | DOE (Direct Order Entry) Support Application - The BellSouth Operations System which assists a Service Representative or similar carrier agent in negotiating service provisioning commitments for non-designed services and UNEs. |
| | DSAPDDI | DSAP software contract for schedule information |
| E | E911 | Provides callers access to the applicable emergency services bureau by dialing a 3-digit universal telephone number. |
| | EDI | Electronic Data Interchange - The computer-to-computer exchange of inter and/or intra company business documents in a public standard format. |
| F | FATAL REJECT | The number of LSRs that were electronically rejected from LEO, which checks to see of the LSR has all the required fields correctly populated |
| | FLOW- THROUGH | In the context of this document, LSRs submitted electronically via the CLEC mechanized ordering process that flow through to the BST OSS without manual or human intervention. |
| | FOC | Firm Order Confirmation - A notification returned to the CLEC confirming that the LSR has been received and accepted, including the specified commitment date. |

Appendix B: Glossary of Acronyms and Terms – Continued

| C | COFIUSOC | COFF1 software contract for feature/service information |
|---|------------------------|--|
| | CRIS | Customer Record Information System - The BellSouth proprietary corporate database and billing system for non-access customers and services. |
| | CRSACCTS | CRIS software contract for CSR information |
| | CSR | Customer Service Record |
| | СТТС | Common Transport Trunk Group - Final trunk groups between BST & Independent end offices and the BST access tandems. |
| D | DESIGN | Design Service is defined as any Special or Plain Old Telephone Service Order which requires BellSouth Design Engineering Activities |
| | DISPOSITION & CAUSE | Types of trouble conditions, e.g. No Trouble Found, Central Office Equipment, Customer Premises Equipment, etc. |
| | DLETH | Display Lengthy Trouble History - A history report that gives all activity on a line record for trouble reports in LMOS |
| | DLR | Detail Line Record - All the basic information maintained on a line record in LMOS, e.g. name, address, facilities, features etc. |
| | DOE | Direct Order Entry System - An internal BellSouth service order entry system used by BellSouth Scrvice Representatives to input business service orders in BellSouth format. |
| | DSAP | DOE (Direct Order Entry) Support Application - The BellSouth Operations System which assists a Service Representative or similar carrier agent in negotiating service provisioning commitments for non-designed services and UNEs. |
| | DSAPDDI | DSAP software contract for schedule information |
| E | E911 | Provides callers access to the applicable emergency services bureau by dialing a 3-digit universal telephone number. |
| | EDI | Electronic Data Interchange - The computer-to-computer exchange of inter and/or intra company business documents in a public standard format. |
| F | FATAL REJECT | The number of LSRs that were electronically rejected from LEO, which checks to see of the LSR has all the required fields correctly populated |
| | FLOW- THROUGH | In the context of this document, LSRs submitted electronically via the CLEC mechanized ordering process that flow through to the BST OSS without manual or human intervention. |
| | FOC | Firm Order Confirmation - A notification returned to the CLEC confirming that the LSR has been received and accepted, including the specified commitment date. |

Appendix B: Glossary of Acronyms and Terms - Continued

1

| G | | |
|---|-------------------------|---|
| Н | HAL | "Hands Off" Assignment Logic - Front end access and error resolution logic used in interfacing BellSouth Operations Systems such as ATLAS, BOCRIS, LMOS, PSIMS, RSAG and SOCS. |
| | HALCRIS | HAL software contract for CSR information |
| I | ISDN | Integrated Services Digital Network |
| K | | |
| L | LCSC | Local Carrier Service Center - The BellSouth center which is dedicated to handling CLEC LSRs, ASRs, and Preordering transactions along with associated expedite requests and escalations. |
| | LEGACY SYSTEM | Term used to refer to BellSouth Operations Support Systems (see OSS) |
| | LENS | Local Exchange Negotiation System - The BellSouth LAN/web server/OS application developed to provide both preordering and ordering electronic interface functions for CLECs. |
| | LEO | Local Exchange Ordering - A BellSouth system which accepts the output of EDI, applies edit and formatting checks, and reformats the Local Service Requests in BellSouth Service Order format. |
| | LESOG | Local Exchange Service Order Generator - A BellSouth system which accepts the service order output of LEO and enters the Service Order into the Service Order Control System using terminal emulation technology. |
| | LMOS | Loop Maintenance Operations System - A BellSouth Operations System that stores the assignment and selected account information for use by downstream OSS and BellSouth personnel during provisioning and maintenance activities. |
| | LMOS HOST | LMOS host computer |
| | LMOSupd | LMOS updates |
| | LNP | Local Number Portability - In the context of this document, the capability for a subscriber to retain his current telephone number as he transfers to a different local service provider. |
| | LOOPS | Transmission paths from the central office to the customer premises. |
| | LSR | Local Service Request – A request for local resale service or unbundled network elements from a CLEC. |
| М | MAINTENANCE & REPAIR | The process and function by which trouble reports are passed to BellSouth and by which the related service problems are resolved. |
| | MARCII | A BellSouth Operations System which accepts service orders, interprets the coding contained in the service order image, and constructs the specific switching system Recent Change command messages for input into end office switches. |

Appendix B: Glossary of Acronyms and Terms - Continued

Appendix B: Glossary of Acronyms and Terms - Continued

| N | NC | "No Circuits" - All circuits busy announcement |
|---|----------------|--|
| 0 | OASIS | Obtain Availability Services Information System - A BellSouth front-end processor, |
| | | which acts as an interface between COFFI and RNS. This system takes the USOCs in |
| | | COFFI and translates them to English for display in RNS. |
| | | |
| | OASISBSN | OASIS software contract for feature/service |
| | OASISCAR | OASIS software contract for feature/service |
| | OASISLPC | OASIS software contract for feature/service |
| | OASISMTN | OASIS software contract for feature/service OASIS software contract for feature/service |
| | OASISNET | OASIS software contract for feature/service |
| | OASISOCP | OASIS sonware contract for feature/service |
| | ORDERING | The process and functions by which resale services or unbundled network elements are ordered from BellSouth as well as the process by which an LSR or ASR is placed with BellSouth. |
| | OSPCM | Outside Plant Contract Management System - Provides Scheduling Information. |
| | OSS | Operations Support System - A support system or database which is used to mechanize the flow or performance of work. The term is used to refer to the overall system consisting of hardware complex, computer operating system(s), and application which is used to provide the support functions. |
| | OUT OF SERVICE | Customer has no dial tone and cannot call out. |
| Р | POTS | Plain Old Telephone Service |
| - | | |
| | PREDICTOR | The BellSouth Operations system which is used to administer proactive maintenance and rehabilitation activities on outside plant facilities, provide access to selected work groups (e.g. RRC & BRC) to Mechanized Loop Testing and switching system I/O ports, and provide certain information regarding the attributes and capabilities of outside plant facilities. |
| | PREORDERING | The process and functions by which vital information is obtained, verified, or validated prior to placing a service request. |
| | PROVISIONING | The process and functions by which necessary work is performed to activate a service requested via an LSR or ASR and to initiate the proper billing and accounting functions. |
| | PSIMS | Product/Service Inventory Management System - A BellSouth database Operations System which contains availability information on switching system features and capabilities and on BellSouth service availability. This database is used to verify the availability of a feature or service in an NXX prior to making a commitment to the customer. |
| | PSIMSORB | PSIMS software contract for feature/service |

.

| 0 | | |
|---------------------------------------|-------------------------|---|
| R | RNS | Regional Negotiation System - An internal BellSouth service order entry system used by BellSouth Consumer Services to input service orders in BellSouth format. |
| | RRC | Residence Repair Center - The BellSouth Consumer Services trouble receipt center which serves residential customers. |
| | RSAG | Regional Street Address Guide - The BellSouth database, which contains street addresses validated to be accurate with state and local governments. |
| | | RSAG software contract for address search |
| | RSAGADDR | RSAG software contract for telephone number search |
| | RSAGTN | |
| S | SOCS | Service Order Control System - The BellSouth Operations System which routes service order images among BellSouth drop points and BellSouth Operations Systems during the service provisioning process. |
| | SOIR | Service Order Interface Record - any change effecting activity to a customer account by service order that impacts 911/E911. |
| Т | TAFI | Trouble Analysis Facilitation Interface - The BellSouth Operations System that supports trouble receipt center personnel in taking and handling customer trouble reports. |
| | TAG | Telecommunications Access Gateway – TAG was designed to provide an electronic interface, or machine-to-machine interface for the bi-directional flow of information between BellSouth's OSSs and participating CLECs. |
| | TN | Telephone Number |
| · · · · · · · · · · · · · · · · · · · | TOTAL MANUAL FALLOUT | The number of LSRs which are entered electronically but require manual entering into a service order generator. |
| <u> </u> | UNE | Unbundled Network Element |
| <u>v</u> | | |
| W | WTN | A unique identifier for elements combined in a service configuration |
| <u>X</u> | <u> </u> | |
| <u>Y</u> Z | | |
| Σ | | Sum of: |
| 4 | l | |

Appendix B: Glossary of Acronyms and Terms - Continued

1

Appendix C

BELLSOUTH'S AUDIT POLICY:

BellSouth currently provides many CLECs with certain audit rights as a part of their individual interconnection agreements. However, it is not reasonable for BellSouth to undergo an audit of the SQM for every CLEC with which it has a contract. BellSouth has developed a proposed Audit Plan for use by the parties to an audit. If requested by a Public Service Commission or by a CLEC exercising contractual audit rights, BellSouth will agree to undergo a comprehensive audit of the aggregate level reports for both BellSouth and the CLEC(s) for each of the next five (5) years (2000 – 2005), to be conducted by an independent third party. The results of that audit will be made available to all the parties subject to proper safeguards to protect proprietary information. This aggregate level audit includes the following specifications:

1. The cost shall be borne 50% by BellSouth and 50% by the CLEC or CLECs.

2. The independent third party auditor shall be selected with input from BellSouth, the PSC, if applicable, and the CLEC(s).

3. BellSouth, the PSC and the CLEC(s) shall jointly determine the scope of the audit.

BellSouth reserves the right to make changes to this audit policy as growth and changes in the industry dictate.

| | APPENDIX D | | | |
|---------------------------------------|---|------------------|---------------------------------------|----------------------|
| BST SQM | Analogs and Benchmark MEASURES AND SUB-METRICS | | 11150 | |
| | MEASURES AND SUB-METRICS | RESALE Retail | UNES Datail Apploance | Development |
| Category | | Analogue | Retail Analogue | Benchmark* |
| Pre-Ordering | Percent Response Received within "X" seconds | | ity w/ retail where applicable. | <u> </u> |
| Tre-Ordenny | OSS Interface Availability | F ai | ity writetail where applicable. | 99.5% |
| | | · | | 33.376 |
| Ordering | Percent Flow-Through Service Request | | | |
| - Crucking | Residence | | | 90% |
| | Business | | | 80% |
| | UNE | | | 80% |
| | Percent Rejected Service Request | Diagnosti | | Diagnostic. |
| | | c | | |
| | Reject Interval (Mechanized) | UD | UD | 95% within 1 |
| | | | | hrs |
| | Reject Interval (Non-Mechanized and Partially Mechanized) | UD | UD | 85% < 24 hrs |
| | Firm Order Confirmation Timeliness (Mechanized) | UD | UD | 95% within 4 |
| | (Non-Mechanized and Partially | | | |
| | Mechanized) | | | hrs ₹ 85% <48 Hrs |
| · · · | Speed of Answer in Ordering Center | X | X | 36 |
| Provisioning | Mean Heid Order Interval | | | · |
| | Resale Residence | X | | |
| | Resale Business | X | | |
| <u> </u> | Resale Design | X | | |
| | Resale PBX | X | | |
| | Resale Centrex | X | | |
| | Resale IDSN | X | · · · · · · · · · · · · · · · · · · · | |
| | UNE Loop and Port Combos | | Retail Residence and Business | <u>+</u> |
| | UNE 2w Loop with NP – Non-Design | | Retail Residence and Business | <u> </u> |
| | UNE 2w Loop without NP – Non-Design | | Retail Residence and Business | |
| <u></u> | UNE Loop Other with NP Non-Design | | Retail Residence and Business | |
| · · · · · · · · · · · · · · · · · · · | UNE Loop Other without NP Non-Design | | Retail Residence and Business | |
| | UNE Other Non Design | | Retail Residence and Business | |
| | UNE 2w Loop with NP – Design | | Retail Residence and Business | - <u> </u> |
| | UNE 2w Loop without NP – Design | | Retail Residence and Business | |
| | UNE Loop Other with NP – Design | | Retail Design | |

| | APPENDIX D Analogs and Benchmark | e . | | |
|--------------|---|------------|---------------------------------------|---------------------------------------|
| BST SQM | MEASURES AND SUB-METRICS | RESALE | UNES | 1 |
| Category | MERSONES AND SOD-METNIOS | Retail | Retail Analogue | Benchmark* |
| Category | | Analogue | riotali i indioguo | |
| Pre-Ordering | Percent Response Received within "X" seconds | | ity w/ retail where applicable. | |
| The Ordering | OSS Interface Availability | | | 99.5% |
| | | | | |
| Ordering | Percent Flow-Through Service Request | | | - |
| 0 | Residence | | | 90% |
| | Business | | | 80% |
| | UNE | | | 80% |
| | Percent Rejected Service Request | Diagnosti | | Diagnostic. |
| | | с | | |
| | Reject Interval (Mechanized) | UD | UD | 95% within 1 |
| | | | | hrs |
| | Reject Interval (Non-Mechanized and Partially Mechanized) | UD | UD | 85% < 24 hrs |
| | Firm Order Confirmation Timeliness (Mechanized) | UD | UD | 95% within § |
| | (Non-Mechanized and Partially | | | hrs 5 85% <48 Hr |
| | Mechanized) | X · | × | |
| | Speed of Answer in Ordering Center | | ^ | · · · · · · · · · · · · · · · · · · · |
| Provisioning | Mean Held Order Interval | | | |
| | Resale Residence | X | | |
| | Resale Business | X | | |
| | Resale Design | X | | |
| | Resale PBX | X | | |
| | Resale Centrex | X | | |
| | Resale IDSN | X | · · · · · · · · · · · · · · · · · · · | |
| | UNE Loop and Port Combos | | Retail Residence and Business | |
| | UNE 2w Loop with NP – Non-Design | | Retail Residence and Business | |
| | UNE 2w Loop without NP – Non-Design | | Retail Residence and Business | |
| | UNE Loop Other with NP Non-Design | | Retail Residence and Business | |
| | UNE Loop Other without NP Non-Design | | Retail Residence and Business | |
| | UNE Other Non Design | | Retail Residence and Business | |
| | UNE 2w Loop with NP – Design | | Retail Residence and Business | |
| | UNE 2w Loop without NP – Design | | Retail Residence and Business | |
| | UNE Loop Other with NP – Design | | Retail Design | |

| | APPENDIX Analogs and Bend | | | |
|---------------------------------------|--|------------------------------|---------------------------------------|--------------|
| BST SQM Category | MEASURES AND SUB-METRICS | Resale Retail Analogue | UNES Retail Analogue | Benchmark* |
| | UNE Loop Other without NP - Design | | Retail Design | |
| | UNE Other Design | | Retail Design | |
| | Local Interconnection Trunks | X | | |
| | Average Jeopardy Notice Interval (Mechanized) | | | |
| | Resale Residence | | | 95% >=24 Hrs |
| | Resale Business | | | 95% >=24 Hrs |
| · · · · · · · · · · · · · · · · · · · | Resale Design | | | 95% >=24 Hrs |
| | Resale PBX | | | 95% >=24 Hrs |
| | Resale Centrex | | | 95% >=24 Hrs |
| | Resale IDSN | | | 95% >=24 Hrs |
| | UNE Loop and Port Combos | | | 95% >=24 Hrs |
| | UNE 2w Loop with NP – Non-Design | | | 95% >=24 Hrs |
| | UNE 2w Loop without NP – Non-Design | | · · · · · · · · · · · · · · · · · · · | 95% >=24 Hrs |
| | UNE Loop Other with NP Non-Design | | | 95% >=24 He |
| · | UNE Loop Other without NP Non-Design | | | 95% >=24 Hrs |
| | UNE Other Non Design | | | 95% >=24 Hig |
| | UNE 2w Loop with NP – Design | | | 95% >=24 Hrs |
| | UNE 2w Loop without NP – Design | | | 95% >=24 Hrs |
| | UNE Loop Other with NP – Design | | | 95% >=24 Hrs |
| | UNE Loop Other without NP - Design | | | 95% >=24 Hrs |
| | UNE Other Design | | | 95% >=24 Hrs |
| | Local Interconnection Trunks | | | 95% >=24 Hrs |
| | % of Orders given jeopardy notice (Mechanized) | | | |
| | Resale Residence | X | | |
| | Resale Business | X | | |
| | Resale Design | X | | |
| | Resale PBX | X | | |
| | Resale Centrex | X | | 1 |
| | Resale IDSN | X | | 1 |
| | UNE Loop and Port Combos | | Retail Residence and Business | 1 |
| | UNE 2w Loop with NP – Non-Design | | Retail Residence and Business | |
| | UNE 2w Loop without NP – Non-Design | | Retail Residence and Business | |
| | UNE Loop Other with NP Non-Design | | Retail Residence and Business | |

| | APPENDIX I Analogs and Benc | | | |
|--|--|------------------------------|-------------------------------|-----------|
| BST SQM Category | MEASURES AND SUB-METRICS | Resale Retail Analogue | UNES Retail Analogue | Benchmark |
| | UNE Loop Other without NP Non-Design | | Retail Residence and Business | |
| | UNE Other Non Design | | Retail Residence and Business | |
| | UNE 2w Loop with NP – Design | | Retail Residence and Business | |
| | UNE 2w Loop without NP – Design | | Retail Residence and Business | |
| | UNE Loop Other with NP – Design | | Retail Design | |
| | UNE Loop Other without NP - Design | | Retail Design | |
| | UNE Other Design | | Retail Design | |
| | Local Interconnection Trunks | X | | |
| | Percent Missed Installation Appointments | | | |
| <u>. </u> | Resale Residence | X | | |
| | Resale Business | X | | |
| | Resale Design | X | | |
| | Resale PBX | X | | |
| | Resale Centrex | X | | |
| · · · · · · · · · · · · · · · · · · · | Resale IDSN | X | | |
| | UNE Loop and Port Combos | | Retail Residence and Business | |
| | UNE 2w Loop with NP – Non-Design | | Retail Residence and Business | |
| | UNE 2w Loop without NP – Non-Design | | Retail Residence and Business | |
| | UNE Loop Other with NP Non-Design | | Retail Residence and Business | |
| · | UNE Loop Other without NP Non-Design | | Retail Residence and Business | |
| | UNE Other Non Design | | Retail Residence and Business | |
| | UNE 2w Loop with NP – Design | | Retail Residence and Business | |
| | UNE 2w Loop without NP – Design | | Retail Residence and Business | |
| | UNE Loop Other with NP – Design | | Retail Design | |
| | UNE Loop Other without NP – Design | | Retail Design | |
| | UNE Other Design | | Retail Design | |
| | Local Interconnection Trunks | X | | |
| | Order Completion Interval | | | |
| | Resale Residence | X | | |
| | Resale Business | X | | |
| | Resale Design | X | | |
| | Resale PBX | X | | |
| ······································ | Resale Centrex | X | | |

Attachment 9

| | APPENDIX D Analogs and Bench | | | |
|---------------------|---|------------------------------|-------------------------------|---|
| BST SQM Category | MEASURES AND SUB-METRICS | RESALE Retail Analogue | UNES Retail Analogue | Benchmark |
| | Resale IDSN | X | | |
| | UNE Loop and Port Combos | | Retail Residence and Business | |
| | UNE 2w Loop with NP – Non-Design | | Retail Residence and Business | |
| | UNE 2w Loop without NP – Non-Design | | Retail Residence and Business | |
| | UNE Loop Other with NP Non-Design | | Retail Residence and Business | |
| | UNE Loop Other without NP Non-Design | | Retail Residence and Business |] |
| | UNE Other Non Design | | Retail Residence and Business |] |
| | UNE 2w Loop with NP - Desian | | Retail Residence and Business | |
| | UNE 2w Loop without NP – Design | | Retail Residence and Business | |
| | UNE Loop Other with NP – Design | | Retail Design | |
| | UNE Loop Other without NP - Design | | Retail Design | |
| | UNE Other Design | | Retail Design | |
| | Local Interconnection Trunks | X | | |
| | Average Completion Notice Interval – Resale POTS (Mech) | | | |
| | Resale Residence | X | | |
| | Resale Business | X | | |
| _ | Resale Design | X | | |
| | Resale PBX | X | | |
| | Resale Centrex | X | | |
| | Resale IDSN | X | | |
| | UNE Loop and Port Combos | | Retail Residence and Business | |
| | UNE 2w Loop with NP – Non-Design | | Retail Residence and Business | |
| | UNE 2w Loop without NP – Non-Design | | Retail Residence and Business | |
| | UNE Loop Other with NP Non-Design | | Retail Residence and Business | |
| | UNE Loop Other without NP Non-Design | | Retail Residence and Business | |
| <u></u> | UNE Other Non Design | | Retail Residence and Business | |
| | UNE 2w Loop with NP – Design | | Retail Residence and Business | |
| | UNE 2w Loop without NP – Design | | Retail Residence and Business | |
| | UNE Loop Other with NP – Design | | Retail Design | |
| _ | UNE Loop Other without NP - Design | | Retail Design | |
| | UNE Other Design | | Retail Design | |
| | Local Interconnection Trunks | X | | <u> </u> |

· -

| | APPENDIX I Analogs and Benc | | | | |
|---|--------------------------------------|--------------------|-------------------------------|-----------|--|
| BST SQM | | | | | |
| Category | | Retail Analogue | Retail Analogue | Benchmarl | |
| | Resale Residence | X | | | |
| | Resale Business | X | | | |
| ······ | Resale Design | X | | | |
| | Resale PBX | X | | | |
| ··· <u>·</u> ································ | Resale Centrex | X | | | |
| | Resale IDSN | X | | | |
| | UNE Loop and Port Combos | | Retail Residence and Business | | |
| | UNE 2w Loop with NP – Non-Design | | Retail Residence and Business | | |
| | UNE 2w Loop without NP – Non-Design | | Retail Residence and Business | | |
| | UNE Loop Other with NP Non-Design | | Retail Residence and Business | | |
| | UNE Loop Other without NP Non-Design | | Retail Residence and Business | | |
| | UNE Other Non Design | | Retail Residence and Business | | |
| | UNE 2w Loop with NP – Design | | Retail Residence and Business | | |
| | UNE 2w Loop without NP – Design | | Retail Residence and Business | [| |
| | UNE Loop Other with NP – Design | | Retail Design | [| |
| | UNE Loop Other without NP - Design | | Retail Design | | |
| | UNE Other Design | | Retail Design | | |
| | Local Interconnection Trunks | Х | | | |
| | Total Service Order Cycle Time | Diag. | Diagnostic | Diagnosti | |
| Maintenance | Customer Trouble Report Rate | | | | |
| | Resale Residence | X | | | |
| | Resale Business | X | | | |
| | Resale Design | X | | | |
| | Resale PBX | X | | | |
| | Resale Centrex | X | | | |
| | Resale IDSN | X | | | |
| | UNE Loop and Port Combos | | Retail Residence and Business | | |
| | UNE 2w Loop – Non-Design | | Retail Residence and Business | | |
| | UNE Loop Other - Non-Design | | Retail Residence and Business | | |
| | UNE Other Non Design | | Retail Residence and Business | | |
| | UNE 2w Loop – Design | | Retail Residence and Business | | |
| | UNE Loop Other – Design | | Retail Design | | |
| | UNE Other Design | | Retail Design | | |

| | APPENDI Analogs and Be | | | |
|--|--|------------------------------|---------------------------------------|---------------------------------------|
| BST SQM Category | MEASURES AND SUB-METRICS | RESALE Retail Analogue | UNES Retail Analogue | Benchmark* |
| | Local Interconnection Trunks | X | | |
| | Percent Missed Repair Appointments | | | |
| | Resale Residence | X | | |
| ······································ | Resale Business | X | · · · · · · · · · · · · · · · · · · · | |
| | Resale Design | X | | |
| | Resale PBX | X | | |
| | Resale Centrex | X | | |
| | Resale IDSN | X | | 1 |
| | UNE Loop and Port Combos | | Retail Residence and Business | ···· - |
| · · · · · · · · · · · · · · · · · | UNE 2w Loop – Non-Design | | Retail Residence and Business | |
| | UNE Loop Other - Non-Design | | Retail Residence and Business | |
| | UNE Other Non Design | | Retail Residence and Business | |
| · · · · · · · · · | UNE 2w Loop – Design | | Retail Residence and Business | |
| · | UNE Loop Other – Design | | Retail Design | · · · · · · · · · · · · · · · · · · · |
| | UNE Other Design | | Retail Design | |
| | Local Interconnection Trunks | X | | |
| | Maintenance Average Duration | | | |
| | Resale Residence | X | | |
| | Resale Business | X | | |
| | Resale Design | X | | |
| · · · · · · · · · · · · · · · · · · · | Resale PBX | X | | |
| | Resale Centrex | X | | |
| | Resale IDSN | X | | |
| | UNE Loop and Port Combos | | Retail Residence and Business | |
| | UNE 2w Loop – Nor-Design | | Retail Residence and Business | |
| | UNE Loop Other - Non-Design | | Retail Residence and Business | · · · · · · |
| | UNE Other Non Design | | Retail Residence and Business | |
| | UNE 2w Loop – Design | | Retail Residence and Business | |
| | UNE Loop Other – Design | | Retail Design | |
| | UNE Other Design | | Retail Design | |
| | Local Interconnection Trunks | X | <u> </u> | |
| <u> </u> | Percent Repeat Troubles within 30 Days | | | |
| <u> </u> | Resale Residence | X | | 1 |

| | APPENDIX I Analogs and Benc | | | |
|---------------------|--------------------------------|---------------------------------------|---------------------------------------|-----------|
| BST SQM Category | MEASURES AND SUB-METRICS | RESALE Retail Analogue | <u>UNES</u> Retail Analogue | Benchmark |
| | Resale Business | X | | |
| | Resale Design | X | | |
| | Resale PBX | X | | |
| | Resale Centrex | X | | |
| | Resale IDSN | X | | |
| | UNE Loop and Port Combos | | Retail Residence and Business | |
| | UNE 2w Loop – Non-Design | | Retail Residence and Business | |
| | UNE Loop Other - Non-Design | | Retail Residence and Business | · |
| | UNE Other Non Design | | Retail Residence and Business | |
| | UNE 2w Loop – Design | | Retail Residence and Business | |
| | UNE Loop Other – Design | | Retail Design | [|
| <u></u> | UNE Other Design | · · · · · · · · · · · · · · · · · · · | Retail Design | |
| | Local Interconnection Trunks | X | ŬŬ | |
| | Out of Service > 24hrs | | | |
| | Resale Residence | X | | |
| | Resale Business | X | | |
| | Resale Design | X | | |
| | Resale PBX | X | | |
| | Resale Centrex | X | | . m |
| | Resale IDSN | X | | |
| | UNE Loop and Port Combos | | Retail Residence and Business | |
| | UNE 2w Loop – Non-Design | | Retail Residence and Business | |
| | UNE Loop Other - Non-Design | | Retail Residence and Business | |
| · | UNE Other Non Design | | Retail Residence and Business | |
| | UNE 2w Loop - Design | | Retail Residence and Business | [|
| | UNE Loop Other – Design | | Retail Design | |
| | UNE Other Design | | Retail Design | |
| | Local Interconnection Trunks | X | | |
| | OSS Interface Availability | | · · · · · · · · · · · · · · · · · · · | · |
| | All systems except ECTA | x | | |
| | ECTA | | | 99.5% |
| | OSS Response Interval and % | | | |
| | TAFI (Front End) | x | | |

| | APPENDIX D Analogs and Benchmarks | | | |
|--|---|----------|---------------------------------------|--------------|
| BST SQM | MEASURES AND SUB-METRICS | RESALE | UNES | |
| Category | | Retail | Retail Analogue | Benchmark* |
| ustoget, | | Analogue | | |
| <u> </u> | CRIS, DLETH, DLR, OSPCM, LMOS, LMOSUP, MARCH, Predictor, | PBD | | 1 |
| | SOCS, LNP (Parity by Design) | | | |
| | Average Answer Time – Repair Center | X | | |
| Billing | Invoice Accuracy | X | | |
| | Mean Time To Deliver Invoices | X | | |
| | Usage Data Delivery Accuracy | X | | |
| | Usage Data Delivery Timeliness | X | | |
| | Usage Data Delivery Completeness | X | | |
| | Mean Time to Deliver Usage | X | | |
| Operator Services (Toll) | Average Speed to Answer | PBD | | |
| | % Answered in "X" Seconds | PBD | | 0 |
| | | | | 45 |
| Directory Assistance | Average Speed to Answer | PBD | | 400 of 452 |
| ···· | % Answered in "X" Seconds | PBD | | |
| E911 | Timelinesss | PBD | | |
| · · · · · · · · · · · · · · · · · · · | Accuracy | PBD | | |
| | Mean Interval | PBD | | |
| Trunk Group | Trunk Group Service Report (Percent Trunk Blockage) | X | | |
| Performance (Blockage) | Any 2 hour period in 24 hours where CLEC blockage exceeds BST blockage by more than 0.5% = a miss using trunk groups 1, 3, 4, 5, 10, 16 | | ·. · | |
| (| for CLECs and 9 for BST. | | l l | |
| <u></u> | Trunk Group Service Report (Percent Trunk Blockage) | X | · · · · · · · · · · · · · · · · · · · | |
| LNP | Average Disconnect Timeliness Interval | | | |
| ······································ | Percent Missed Installation Appointments | | Retail Residence and Business | |
| | FOC Mechanized | | | 95% ≤4 hours |
| | % Reject Service Request | | Diagnostic | |
| | Average Reject Interval Mechanized | | <i>G</i> ////// | 95% ≤1 hour |
| · · · · · · · · · · · · · · · · · · · | TSOC | 1 | Diagnostic | |
| | % Flow Through | | | 80% |

ł

401 of 452

| | APPENDIX Analogs and Bend | | | |
|--|---|------------------------------|--|--------------------------------|
| BST SQM Category | MEASURES AND SUB-METRICS | Retail Retail Analogue | UNES Retail Analogue | Benchmark* |
| Customer Coordinated | Coordinated Customer Conversions – UNE Loop | | | 95% <u><</u> 15min |
| Conversions | Coordinated Customer Conversions – LNP | | | 95% <u><</u> 15 min |
| Collocation + | % of Due Dates Missed | | | 90% <u><</u> Commit Date |
| | Average Response Time | | FL PSC is addressing this in generic docket | |
| +A contract with each CLEC required. | Average Arrangement Time | | FL PSC is addressing this in generic docket | |

Note 1: PBD = Parity by Design. UD = Under Development - Benchmarks will be replaced when Analogs are complete.

Note2: The retail analog for UNE Non-Design and UNE 2w Loops – Design is the average of Retail Residence Dispatch and Retail Business Dispatch transactions for the particular month. The retail analog for other UNE Design is Retail Design Dispatch.

-

Note3: Analogs and Benchmarks will be re-evaluated periodically, at least once a year, to validate applicability.

EXHBIT B

Version 1Q00: 3/6/00

402 of 452

VSEEMIII TIER-1 SUBMETRICS

- FOC Timeliness (Mechanized only)
- Reject Interval (Mechanized only)
- □ Order Completion Interval (Dispatch only) Resale POTS
- Dispatch only) Resale Design
- □ Order Completion Interval (No Dispatch only) UNE Loop and Port Combos
- □ Order Completion Interval ('w' code orders, Dispatch only) UNE Loops
- □ Order Completion Interval (Dispatch only) IC Trunks
- Percent Missed Installation Appointments Resale POTS
- Percent Missed Installation Appointments Resale Design
- Percent Missed Installation Appointments UNE Loop and Port Combos
- Percent Missed Installation Appointments UNE Loops
- Percent Provisioning Troubles within 4 Days Resale POTS
- Percent Provisioning Troubles within 4 Days Resale Design
- Percent Provisioning Troubles within 4 Days UNE Loop and Port Combos
- Percent Provisioning Troubles within 4 Days UNE Loops
- Customer Trouble Report Rate Resale POTS
- Customer Trouble Report Rate Resale Design
- Customer Trouble Report Rate UNE Loop and Port Combos
- Customer Trouble Report Rate UNE Loops
- Percent Missed Repair Appointments Resale POTS
- Percent Missed Repair Appointments Resale Design
- Percent Missed Repair Appointments UNE Loop and Port Combos
- Percent Missed Repair Appointments UNE Loops
- Maintenance Average Duration Resale POTS
- Maintenance Average Duration Resale Design
- □ Maintenance Average Duration UNE Loop and Port Combos
- Maintenance Average Duration UNE Loops
- Maintenance Average Duration IC Trunks
- Percent Repeat Troubles within 30 Days Resale POTS
- Percent Repeat Troubles within 30 Days Resale Design
- □ Percent Repeat Troubles within 30 Days UNE Loop and Port Combos
- Percent Repeat Troubles within 30 Days UNE Loops
- Percent Trunk Blockage
- LNP Disconnect Timeliness
- LNP Percent Missed Installation Appointment
- Coordinated Customer Conversions for UNE Loops
- Coordinated Customer Conversions for LNP
- Percent Missed Collocation Due Dates

VSEEMIII TIER-2 SUBMETRICS

- □ Percent Response Received within "X" seconds Pre-Order OSS
- OSS Interface Availability
- Order Process Percent Flow-Through (Mechanized only)
- Order Completion Interval (Dispatch only) Resale POTS
- Order Completion Interval (Dispatch only) Resale Design
- Order Completion Interval (No Dispatch only) UNE Loop and Port Combos
- □ Order Completion Interval ('w' code orders, Dispatch only) UNE Loops
- □ Order Completion Interval (Dispatch only) IC Trunks
- Percent Missed Installation Appointments Resale POTS
- Percent Missed Installation Appointments Resale Design
- Percent Missed Installation Appointments UNE Loop and Port Combos
- Percent Missed Installation Appointments UNE Loops
- Percent Provisioning Troubles within 4 Days Resale POTS
- Percent Provisioning Troubles within 4 Days Resale Design
- Percent Provisioning Troubles within 4 Days UNE Loop and Port Combos
- Percent Provisioning Troubles within 4 Days UNE Loops
- Customer Trouble Report Rate Resale POTS
- Customer Trouble Report Rate Resale Design
- Customer Trouble Report Rate UNE Loop and Port Combos
- Customer Trouble Report Rate UNE Loops
- Percent Missed Repair Appointments Resale POTS
- Percent Missed Repair Appointments Resale Design
- Percent Missed Repair Appointments UNE Loop and Port Combos
- Percent Missed Repair Appointments UNE Loops
- Maintenance Average Duration Resale POTS
- Maintenance Average Duration Resale Design
- Maintenance Average Duration UNE Loop and Port Combos
- Maintenance Average Duration UNE Loops
- Maintenance Average Duration IC Trunks
- Percent Repeat Troubles within 30 Days Resale POTS
- Percent Repeat Troubles within 30 Days Resale Design
- Percent Repeat Troubles within 30 Days UNE Loop and Port Combos
- Percent Repeat Troubles within 30 Days UNE Loops
- Billing Timeliness
- Billing Accuracy
- Usage Data Delivery Timeliness
- Usage Data Delivery Accuracy
- Percent Trunk Blockage
- LNP Disconnect Timeliness
- **LNP** Percent Missed Installation Appointment
- Coordinated Customer Conversions for UNE Loops
- Coordinated Customer Conversions for LNP
- Percent Missed Collocation Due Dates

VSEEMIII TIER-3 SUBMETRICS

- Percent Missed Installation Appointments Resale POTS
- Percent Missed Installation Appointments Resale Design
- Percent Missed Installation Appointments UNE Loop and Port Combos
- Percent Missed Installation Appointments UNE Loops
- Percent Missed Repair Appointments Resale POTS
- Percent Missed Repair Appointments Resale Design
- Percent Missed Repair Appointments UNE Loop and Port Combos
- Percent Missed Repair Appointments UNE Loops
- Billing Timeliness
- Billing Accuracy
- Percent Trunk Blockage

--**-**- '

Percent Missed Collocation Due Dates

| VSEEM III | MEASURES AND SUB-METRICS | RETAIL ANALOGUE | BENCH |
|---------------------------------------|---|--|--------------------------|
| | | Resale (x) and UNEs | MARK |
| Pre-Ordering | Percent Response Received within "X" seconds | Retail Analogue + 4 sec | |
| _ | OSS Interface Availability | × | |
| Ordering | Percent Flow-Through Service Request (Fully Mechanized only) | | 90% |
| | Firm Order Confirmation Timeliness (Mechanized only) | | 95% <u><</u> 4 hrs |
| | Reject Interval (Mechanized only) | | 95% <u><</u> 1 hrs |
| Provisioning | Order Completion Interval (Dispatch only) - Resale POTS | × | |
| | Order Completion Interval (Dispatch only) - Resale Design | X | |
| | Order Completion Interval (No Dispatch only) - UNE Loop & Port Combos | Retail Residence and Business | |
| | Order Completion Interval (Dispatch only) - UNE Loops | Design: Retail Design Dispatch 'w' Orders Non-Design: Retail Res, Bus Dispatch 'w' Orders | |
| | Order Completion Interval (Dispatch only) - IC Trunks | × | |
| | Percent Missed Installation Appointments – Resale POTS | × | |
| ····· | Percent Missed Installation Appointments – Resale Design | X | |
| · · · · · · · · · · · · · · · · · · · | Percent Missed Installation Appointments – UNE Loop and Port Combos | Retail Residence and Business | |
| | Percent Missed Installation Appointments – UNE Loops | Design: Retail Design ' Non-Design: Retail Res, Bus ¹ | |
| | Percent Provisioning Troubles within 4 Days - Resale POTS | X | |
| | Percent Provisioning Troubles within 4 Days - Resale Design | x | |
| <u></u> | Percent Provisioning Troubles within 4 Days - UNE Loop and Port Combos | Retail Residence and Business | |
| | Percent Provisioning Troubles within 4 Days - UNE Loops | Design: Retail Design ' Non-Design: Retail Res, Bus ¹ | |
| Maintenance | Customer Trouble Report Rate – Resale POTS | x | |
| | Customer Trouble Report Rate – Resale Design | X | |
| | Customer Trouble Report Rate - UNE Loop and Port Combos | Retail Residence and Business | |
| | Customer Trouble Report Rate - UNE Loops | Design: Retail Design ¹ Non-Design: Retail Res, Bus ¹ | |
| | Percent Missed Repair Appointments – Resale POTS | X | |
| | Percent Missed Repair Appointments - Resale Design | x | |
| | Percent Missed Repair Appointments - UNE Loop and Port Combos | Retail Residence and Business | + |
| | Percent Missed Repair Appointments - UNE Loops | Design: Retail Design ¹ Non-Design: Retail Res, Bus ¹ | - <u> </u> |

NOTES: ¹ The retail analog for UNE Non-Design is the average of all retail residence and retail business transactions for the particular month. The retail

analog for UNE Design is calculated similarly using retail residence, business and design results.

² UD = Under Development

| Maintenance | | | |
|----------------|---|--|---------------------------|
| Continued | Maintenance Average Duration – Resale POTS | x | |
| | Maintenance Average Duration – Resale Design | x | |
| | Maintenance Average Duration - UNE Loop and Port Combos | Retail Residence and Business | |
| | Maintenance Average Duration - UNE Loops | Design: Retail Design ¹ Non-Design: Retail Res, Bus ¹ | |
| | Maintenance Average Duration – IC Trunks | × | |
| | Percent Repeat Troubles within 30 Days - Resale POTS | X | |
| | Percent Repeat Troubles within 30 Days – Resale Design | X | |
| | Percent Repeat Troubles within 30 Days - UNE Loop and Port Combos | Retail Residence and Business | |
| | Percent Repeat Troubles within 30 Days - UNE Loops | Design: Retail Design ¹ Non-Design: Retail Res, Bus ¹ | |
| Billing | Invoice Accuracy | x | |
| | Mean Time To Deliver Invoices | x | 45 |
| | Usage Data Delivery Accuracy | X | of |
| | Usage Data Delivery Timeliness | X | 407 |
| Trunk Blockage | Trunk Group Service Report (Percent Trunk Blockage) | X | |
| LNP | Average Disconnect Timeliness Interval | | UD ² |
| | Percent Missed Installation Appointments | | UD ² |
| CC | Coordinated Customer Conversions – UNE Loop | | 95% <u>≤</u> 15min |
| Conversions | Coordinated Customer Conversions – LNP | | 95% <u><</u> 15 min |
| Collocation | % of Due Dates Missed | | <u>≤</u> 10% |

¹ The retail analog for UNE Non-Design is the average of all retail residence and retail business transactions for the particular month. NOTES: The retail

analog for UNE Design is calculated similarly using retail residence, business and design results. ² UD = Under Development

EXHIBIT C

Version 1Q00: 3/6/00

.

•

Statistical Methods for BellSouth Performance Measure Analysis

I. Necessary Properties for a Test Methodology

The statistical process for testing if competing local exchange carriers (CLECs) customers are being treat equally with BellSouth (BST) customers involves more than just a mathematical formula. Three key elements need to be considered before an appropriate decision process can be developed. These are

- the type of data,
- the type of comparison, and
- the type of performance measure.

Once these elements are determined a test methodology should be developed that complies with the following properties.

- <u>Like-to-Like Comparisons</u>. When possible, data should be compared at appropriate levels, e.g. wire center, time of month, dispatched, residential, new orders. The testing process should:
 - Identify variables that may affect the performance measure.
 - Record these important confounding covariates.
 - Adjust for the observed covariates in order to remove potential biases and to make the CLEC and the ILEC units as comparable as possible.
- <u>Aggregate Level Test Statistic</u>. Each performance measure of interest should be summarized by one overall test statistic giving the decision maker a rule that determines whether a statistically significant difference exists. The test statistic should have the following properties.
 - The method should provide a single overall index, on a standard scale.
 - If entries in comparison cells are exactly proportional over a covariate, the aggregated index should be very nearly the same as if comparisons on the covariate had not been done.
 - The contribution of each comparison cell should depend on the number of observations in the cell.
 - Cancellation between comparison cells should be limited.
 - The index should be a continuous function of the observations.
- <u>Production Mode Process</u>. The decision system must be developed so that it does not require intermediate manual intervention, i.e. the process must be a "black box."
 - Calculations are well defined for possible eventualities.
 - The decision process is an algorithm that needs no manual intervention.
 - Results should be arrived at in a timely manner.

÷

- The system must recognize that resources are needed for other performance measure-related processes that also must be run in a timely manner.
- The system should be auditable, and adjustable over time.
- Balancing. The testing methodology should balance Type I and Type II Error probabilities.
 - P(Type I Error) = P(Type II Error) for well defined null and alternative hypotheses.
 - The formula for a test's balancing critical value should be simple enough to calculate using standard mathematical functions, i.e. one should avoid methods that require computationally intensive techniques.

- Little to no information beyond the null hypothesis, the alternative hypothesis, and the number of observations should be required for calculating the balancing critical value.

In the following sections we describe appropriate testing processes that adhere as much as possible to the testing principles.

Measurement Types

The performance measures that will undergo testing are of three types:

- 1) means
- 2) proportions, and
- 3) rates

While all three have similar characteristics (a proportion is the average of a measure that takes on only the values of 0 or 1), a proportion or rate is derived from count data while a mean is generally an average of interval measurements.

II. Testing Methodology - The Truncated Z

Many covariates are chosen in order to provide deep comparison levels. In each comparison cell, a Z statistic is calculated. The form of the Z statistic may vary depending on the performance measure, but it should be distributed approximately as a standard normal, with mean zero and variance equal to one. Assuming that the test statistic is derived so that it is negative when the performance for the CLEC is worse than for the ILEC, a positive truncation is done – i.e. if the result is negative it is left alone, if the result is positive it is changed to zero. A weighted average of the truncated statistics is calculated where a cell weight depends on the volume of BST and CLEC orders in the cell. The weighted average is re-centered by the theoretical mean of a truncated distribution, and this is divided by the standard error of the weighted average. The standard error is computed assuming a fixed effects model.

Proportion Measures

For performance measures that are calculated as a proportion, in each adjustment cell, the truncated Z and the moments for the truncated Z can be calculated in a direct manner. In adjustment cells where proportions are not close to zero or one, and where the sample sizes are reasonably large, a normal approximation can be used. In this case, the moments for the truncated Z come directly from properties of the standard normal distribution. If the normal approximation is not appropriate, then the Z statistic is calculated from the hypergeometric distribution. In this case, the moments of the truncated Z are calculated exactly using the hypergeometric probabilities.

Rate Measures

The truncated Z methodology for rate measures has the same general structure for calculating the Z in each cell as proportion measures. For a rate measure, there are a fixed number of circuits or units for the CLEC, n_{2j} and a fixed number of units for BST, n_{1j} . Suppose that the performance measure is a "trouble rate." The modeling assumption is that the occurrence of a trouble is independent between units and the number of troubles in n circuits follows a Poisson distribution with mean λn where λ is the probability of a trouble in 1 circuit and n is the number of circuits.

In an adjustment cell, if the number of CLEC troubles is greater than 15 and the number of BST troubles is greater than 15, then the Z test is calculated using the normal approximation to the Poisson. In this case, the moments of the truncated Z come directly from properties of the standard normal distribution. Otherwise, if there are very few troubles, the number of CLEC troubles can be modeled using a binomial distribution with n equal to the total number of troubles (CLEC plus BST troubles.) In this case, the moments for the truncated Z are calculated explicitly using the binomial distribution.

.

Mean Measures

For mean measures, an adjusted t statistic is calculated for each like-to-like cell which has at least 7 BST and 7 CLEC transactions. A permutation test is used when one or both of the BST and CLEC sample sizes is less than 6. Both the adjusted t statistic and the permutation calculation are described in the technical appendix.

---- ·

APPENDIX TECHNICAL DESCRIPTION

Version 1Q00: 3/6/00

412 of 452

We start by assuming that any necessary trimming of the data is complete, and that the data are disaggregated so that comparisons are made within appropriate classes or adjustment cells that define "like" observations.

NOTATION AND EXACT TESTING DISTRIBUTIONS

Below, we have detailed the basic notation for the construction of the truncated z statistic. In what follows the word "cell" should be taken to mean a like-to-like comparison cell that has both one (or more) ILEC observation and one (or more) CLEC observation.

- L = the total number of occupied cells
- j = 1, ..., L; an index for the cells
- n_{1i} = the number of ILEC transactions in cell j
- n_{2i} = the number of CLEC transactions in cell j
- n_i = the total number transactions in cell j; $n_{1j} + n_{2j}$
- X_{ijk} = individual ILEC transactions in cell j; k = 1,..., n_{ij}
- X_{2jk} = individual CLEC transactions in cell j; k = 1,..., n_{2j}
- Y_{jk} = individual transaction (both ILEC and CLEC) in cell j

$$= \begin{cases} X_{1jk} & k = 1, K, n_{1j} \\ X_{2jk} & k = n_{1j} + 1, K, n_{j} \end{cases}$$

 $\Phi^{-1}(\cdot)$ = the inverse of the cumulative standard normal distribution function

For Mean Performance Measures the following additional notation is needed.

$$\overline{X}_{i_{j}} =$$
 the ILEC sample mean of cell j

$$\overline{X}_{i_{j}} =$$
 the CLEC sample mean of cell j

$$s_{1j}^{2} =$$
 the ILEC sample variance in cell j

$$s_{2j}^{2} =$$
 the CLEC sample variance in cell j

$$y_{jk} =$$
 a random sample of size n_{2j} from the set of Y_{j1} , K, $Y_{jn_{j}}$; $k = 1, ..., n_{2j}$

$$M_{j} =$$
 the total number of distinct pairs of samples of size n_{1j} and n_{2j} ;

$$\begin{pmatrix} n_{i} \end{pmatrix}$$

$$= \begin{pmatrix} n_j \\ n_{ij} \end{pmatrix}$$

The exact parity test is the permutation test based on the "modified Z" statistic. For large samples, we can avoid permutation calculations since this statistic will be normal (or Student's t) to a good approximation. For small samples, where we cannot avoid permutation calculations, we have found that the difference between "modified Z" and the textbook "pooled Z" is negligible. We therefore propose to use the permutation test based on pooled Z for small samples. This decision speeds up the permutation computations considerably, because for each permutation we need only compute the sum of the CLEC sample values, and not the pooled statistic itself.

A permutation probability mass function distribution for cell j, based on the "pooled Z" can be written as

$$PM(t) = P(\sum_{k} y_{jk} = t) = \frac{the number of samples that sum to t}{M_{j}}$$

and the corresponding cumulative permutation distribution is

$$CPM(t) = P(\sum_{k} y_{jk} \le t) = \frac{\text{the number of samples with sum} \le t}{M_{j}}.$$

For Proportion Performance Measures the following notation is defined

a_{1j}= the number of ILEC cases possessing an attribute of interest in cell j

a2j= the number of CLEC cases possessing an attribute of interest in cell j

 $a_j = the number of cases possessing an attribute of interest in cell j; <math>a_{1j} + a_{2j}$

The exact distribution for a parity test is the hypergeometric distribution. The hypergeometric probability mass function distribution for cell j is

$$HG(h) = P(H = h) = \begin{cases} \frac{\binom{n_{1j}}{h} \binom{n_{2j}}{a_j - h}}{\binom{n_j}{a_j}}, \max(0, a_j - n_{2j}) \le h \le \min(a_j, n_{1j}) \\ \binom{n_j}{a_j} \\ 0 & \text{otherwise} \end{cases}$$

and the cumulative hypergeometric distribution is

$$CHG(x) = P(H \le x) = \begin{cases} 0 & x < \max(0, a_j - n_{1j}) \\ \sum_{h=\max(0,a_j - n_{1j})}^{x} HG(h), & \max(0,a_j - n_{1j}) \le x \le \min(a_j, n_{2j}) \\ 1 & x > \min(a_j, n_{2j}) \end{cases}$$

For Rate Measures, the notation needed is defined as

- b_{1j} = the number of ILEC base elements in cell j
- b_{2j} = the number of CLEC base elements in cell j
- $b_j = the total number of base elements in cell j; <math>b_{1j} + b_{2j}$
- $\mathbf{E}_{ij} =$ the ILEC sample rate of cell j; n_{ij}/b_{ij}
- \mathbf{P}_{2j} = the CLEC sample rate of cell j; n_{2j}/b_{2j}
- q_i = the relative proportion of CLEC elements for cell j; b_{2j}/b_j

The exact distribution for a parity test is the binomial distribution. The binomial probability mass function distribution for cell j is

$$BN(k) = P(B = k) = \begin{cases} \binom{n_j}{k} q_j^k (1 - q_j)^{n_j - k}, & 0 \le k \le n_j \\ 0 & \text{otherwise} \end{cases}$$

and the cumulative binomial distribution is

$$CBN(x) = P(B \le x) = \begin{cases} 0 & x < 0\\ \sum_{k=0}^{x} BN(k), & 0 \le x \le n_{j}.\\ 1 & x > n_{j} \end{cases}$$

CALCULATING THE TRUNCATED Z

The general methodology for calculating an aggregate level test statistic is outlined below.

1. Calculate cell weights, W_j. A weight based on the number of transactions is used so that a cell which has a larger number of transactions has a larger weight. The actual weight formulae will depend on the type of measure.

Mean Measure

$$W_j = \sqrt{\frac{n_{ij}n_{2j}}{n_j}}$$

Proportion Measure

$$\mathbf{W}_{j} = \sqrt{\frac{\mathbf{n}_{2j}\mathbf{n}_{1j}}{\mathbf{n}_{j}} \cdot \frac{\mathbf{a}_{j}}{\mathbf{n}_{j}} \cdot \left(1 - \frac{\mathbf{a}_{j}}{\mathbf{n}_{j}}\right)}$$

Rate Measure

$$W_j = \sqrt{\frac{b_{1j}b_{2j}}{b_j} \cdot \frac{n_j}{b_j}}$$

- 2. In each cell, calculate a Z value, Z_j . A Z statistic with mean 0 and variance 1 is needed for each cell.
 - If $W_i = 0$, set $Z_i = 0$.
 - Otherwise, the actual Z statistic calculation depends on the type of performance measure.

Mean Measure

$$Z_j = \Phi^{-1}(\alpha)$$

where α is determine by the following algorithm.

__.

If $\min(n_{1j}, n_{2j}) > 6$, then determine α as

$$\alpha = P(t_{n_{ij}-t} \leq T_j),$$

that is, α is the probability that a t random variable with n_{1j} - 1 degrees of freedom, is less than

$$T_{j} = t_{j} + \frac{g}{6} \left(\frac{n_{1j} + 2n_{2j}}{\sqrt{n_{1j} n_{2j} (n_{1j} + n_{2j})}} \right) \left(t^{2} + \frac{n_{2j} - n_{1j}}{2n_{1j} + n_{2j}} \right),$$

where

$$t_{j} = \frac{\overline{X}_{1j} - \overline{X}_{2j}}{s_{1j}\sqrt{\frac{1}{n_{1j}} + \frac{1}{n_{2j}}}}$$

- and the coefficient g is an estimate of the skewness of the parent population, which we assume is the same in all cells. It can be estimated from the ILEC values in the largest cells. This needs to be done only once for each measure. We have found that attempting to estimate this skewness parameter for each cell separately leads to excessive variability in the "adjusted" t. We therefore use a single compromise value in all cells.
- Note, that t_j is the "modified Z" statistic. The statistic T_j is a "modified Z" corrected for the skewness of the ILEC data.

If $\min(n_{1j}, n_{2j}) \leq 6$, and

- a) $M_1 \le 1,000$ (the total number of distinct pairs of samples of size n_{11} and n_{21} is 1,000 or less).
 - Calculate the sample sum for all possible samples of size n_{2j}.
 - Rank the sample sums from smallest to largest. Ties are dealt by using average ranks.
 - Let R_0 be the rank of the observed sample sum with respect all the sample sums.

$$\alpha = 1 - \frac{R_0 - 0.5}{M_i}$$

b) $M_j > 1,000$

- Draw a random sample of 1,000 sample sums from the permutation distribution.
- Add the observed sample sum to the list. There is a total of 1001 sample sums. Rank the sample sums from smallest to largest. Ties are dealt by using average ranks.
- Let R₀ be the rank of the observed sample sum with respect all the sample sums.

$$\alpha = 1 - \frac{R_0 - 0.5}{1001}$$

Proportion Measure

$$Z_{j} = \frac{n_{j} a_{1j} - n_{1j} a_{j}}{\sqrt{\frac{n_{1j} n_{2j} a_{j} (n_{j} - a_{j})}{n_{j} - 1}}}$$

Version 1Q00: 3/6/00

416 of 452

Rate Measure

$$Z_{j} = \frac{n_{1j} - n_{j} q_{j}}{\sqrt{n_{j} q_{j} (1 - q_{j})}}.$$

3. Obtain a truncated Z value for each cell, Z_j^* . To limit the amount of cancellation that takes place between cell results during aggregation, cells whose results suggest possible favoritism are left alone. Otherwise the cell statistic is set to zero. This means that positive equivalent Z values are set to 0, and negative values are left alone. Mathematically, this is written as

$$Z_i^* = \min(0, Z_i).$$

- 4. Calculate the theoretical mean and variance of the truncated statistic under the null hypothesis of parity, $E(Z_j^*|H_0)$ and $Var(Z_j^*|H_0)$. In order to compensate for the truncation in step 3, an aggregated, weighted sum of the Z_j^* will need to be centered and scaled properly so that the final aggregate statistic follows a standard normal distribution.
 - If $W_j = 0$, then no evidence of favoritism is contained in the cell. The formulae for calculating $E(Z_j^* | H_0)$ and $Var(Z_j^* | H_0)$ cannot be used. Set both equal to 0.
 - If $\min(n_{1j}, n_{2j}) > 6$ for a mean measure, $\min\left\{a_{1j}\left(1 \frac{a_{1j}}{n_{1j}}\right), a_{2j}\left(1 \frac{a_{2j}}{n_{2j}}\right)\right\} > 9$ for a proportion measure, or $\min\left(n_{1j}, n_{2j}\right) > 15$ and $n_j q_j (1 - q_j) > 9$ for a rate measure then

$$E(Z_{j}^{*} | H_{0}) = -\frac{1}{\sqrt{2\pi}}$$
, and
 $Var(Z_{j}^{*} | H_{0}) = \frac{1}{2} - \frac{1}{2\pi}$.

• Otherwise, determine the total number of values for Z_j^* . Let z_{ji} and θ_{ji} , denote the values of Z_j^* and the probabilities of observing each value, respectively.

$$E(Z_{j}^{*} | H_{0}) = \sum_{i} \theta_{ji} z_{ji} \text{ ,and}$$

$$Var(Z_{j}^{*} | H_{0}) = \sum_{i} \theta_{ji} z_{ji}^{2} - \left[E(Z_{j}^{*} | H_{0})\right]^{2}.$$

The actual values of the z's and θ 's depends on the type of measure, and the sums in the equations are over all possible values of the index i.

Mean Measure

$$N_{j} = \min(M_{j}, 1, 000), \quad i = 1, K, N_{j}$$

$$z_{ji} = \min\left\{0, 1 - \Phi^{-1}\left(\frac{R_{i} - 0.5}{N_{j}}\right)\right\} \text{ where } R_{i} \text{ is the rank of sample sum i}$$

$$\theta_{j} = \frac{1}{N_{j}}$$

Proportion Measure

$$z_{ji} = \min\left\{0, \frac{n_{j} i - n_{ij} a_{j}}{\sqrt{\frac{n_{1j} n_{2j} a_{j} (n_{j} - a_{j})}{n_{j} - 1}}}\right\}, \quad i = \min(a_{j}, n_{2j}), K, \max(0, a_{j} - n_{ij})$$

$$\theta_{ij} = HG(i)$$

Rate Measure

$$z_{ji} = \min\left\{0, \frac{i - n_j q_j}{\sqrt{n_j q_j (1 - q_j)}}\right\}, \quad i = 0, K, n_j$$
$$\theta_{ji} = BN(i)$$

5. Calculate the aggregate test statistic, Z^{T} .

$$Z^{T} = \frac{\sum_{j} W_{j} Z_{j}^{*} - \sum_{j} W_{j} E(Z_{j}^{*} | H_{0})}{\sqrt{\sum_{j} W_{j}^{2} Var(Z_{j}^{*} | H_{0})}}$$

The Balancing Critical Value

There are four key elements of the statistical testing process:

- 1. the null hypothesis, H₀, that parity exists between ILEC and CLEC services
- 2. the alternative hypothesis, H_a, that the ILEC is giving better service to its own customers
- 3. the Truncated Z test statistic, Z^{T} , and
- 4. a critical value, c

The decision rule¹ is

| • | If | $Z^T \leq c$ | then | accept H _s . |
|---|----|--------------|------|-------------------------|
| • | If | $Z^T \ge c$ | then | accept H ₀ . |

There are two types of error possible when using such a decision rule:

¹ This decision rule assumes that a negative test statistic indicates poor service for the CLEC customer. If the opposite is true, then reverse the decision rule.

Type I Error:Deciding favoritism exists when there is, in fact, no favoritism.Type II Error:Deciding parity exists when there is, in fact, favoritism.

The probabilities of each type of each are:

Type I Error:
$$\alpha = P(Z^T < c \mid H_0).$$
Type II Error: $\beta = P(Z^T \ge c \mid H_a).$

We want a balancing critical value, $c_{\rm B}$, so that $\alpha = \beta$.

It can be shown that.

$$c_{B} = \frac{\sum_{j} W_{j} M(m_{j}, se_{j}) - \sum_{j} W_{j} \frac{-1}{\sqrt{2\pi}}}{\sqrt{\sum_{j} W_{j}^{2} V(m_{j}, se_{j})} + \sqrt{\sum_{j} W_{j}^{2} \left(\frac{1}{2} - \frac{1}{2\pi}\right)}}.$$

where

$$M(\mu, \sigma) = \mu \Phi(\frac{-\mu}{\sigma}) - \sigma \phi(\frac{-\mu}{\sigma})$$
$$V(\mu, \sigma) = (\mu^2 + \sigma^2) \Phi(\frac{-\mu}{\sigma}) - \mu \sigma \phi(\frac{-\mu}{\sigma}) - M(\mu, \sigma)^2$$

 $\Phi(\cdot)$ is the cumulative standard normal distribution function, and $\phi(\cdot)$ is the standard normal density function.

This formula assumes that Z_j is approximately normally distributed within cell j. When the cell sample sizes, n_{1j} and n_{2j} , are small this may not be true. It is possible to determine the cell mean and variance under the null hypothesis when the cell sample sizes are small. It is much more difficult to determine these values under the alternative hypothesis. Since the cell weight, W_j will also be small (see calculate weights section above) for a cell with small volume, the cell mean and variance will not contribute much to the weighted sum. Therefore, the above formula provides a reasonable approximation to the balancing critical value.

The values of m₁ and se_i will depend on the type of performance measure.

Mean Measure

For mean measures, one is concerned with two parameters in each cell, namely, the mean and variance. A possible lack of parity may be due to a difference in cell means, and/or a difference in cell variances. One possible set of hypotheses that capture this notion, and take into account the assumption that transaction are identically distributed within cells is:

$$\begin{split} H_{0}: \mu_{1j} &= \mu_{2j}, \ \sigma_{1j}^{2} = \sigma_{2j}^{2} \\ H_{a}: \mu_{2j} &= \mu_{1j} + \delta_{j} \cdot \sigma_{1j}, \ \sigma_{2j}^{2} = \lambda_{j} \cdot \sigma_{1j}^{2} \\ \end{split} \qquad \qquad \delta_{j} > 0, \ \lambda_{j} \geq 1 \ \text{and} \ j = 1, \dots, L. \end{split}$$

Under this form of alternative hypothesis, the cell test statistic Z_j has mean and standard error given by

Version 1Q00: 3/6/00

$$m_{j} = \frac{-\delta_{j}}{\sqrt{\frac{1}{n_{ij}} + \frac{1}{n_{2j}}}}, \text{ and}$$
$$se_{j} = \sqrt{\frac{\lambda_{j}n_{1j} + n_{2j}}{n_{1j} + n_{2j}}}$$

Proportion Measure

For a proportion measure there is only one parameter of interest in each cell, the proportion of transaction possessing an attribute of interest. A possible lack of parity may be due to a difference in cell proportions. A set of hypotheses that take into account the assumption that transaction are identically distributed within cells while allowing for an analytically tractable solution is:

These hypotheses are based on the "odds ratio." If the transaction attribute of interest is a missed trouble repair, then an interpretation of the alternative hypothesis is that a CLEC trouble repair appointment is ψ_j times more likely to be missed than an ILEC trouble.

Under this form of alternative hypothesis, the within cell asymptotic mean and variance of a_{1j} are given by²

$$E(a_{1j}) = n_j \pi_j^{(1)}$$

$$var(a_{1j}) = \frac{n_j}{\frac{1}{\pi_i^{(1)} + \frac{1}{\pi_i^{(2)}} + \frac{1}{\pi_j^{(3)}} + \frac{1}{\pi_j^{(4)}}}$$

where

Version 1Q00: 3/6/00

² Stevens, W. L. (1951) Mean and Variance of an entry in a Contingency Table. Biometrica, 38, 468-470.

.

$$\begin{aligned} \pi_{j}^{(1)} &= f_{j}^{(1)} \left(n_{j}^{2} + f_{j}^{(2)} + f_{j}^{(3)} - f_{j}^{(4)} \right) \\ \pi_{j}^{(2)} &= f_{j}^{(1)} \left(-n_{j}^{2} - f_{j}^{(2)} + f_{j}^{(3)} + f_{j}^{(4)} \right) \\ \pi_{j}^{(3)} &= f_{j}^{(1)} \left(-n_{j}^{2} + f_{j}^{(2)} - f_{j}^{(3)} + f_{j}^{(4)} \right) \\ \pi_{j}^{(4)} &= f_{j}^{(1)} \left(n_{j}^{2} \left(\frac{2}{\psi_{j}} - 1 \right) - f_{j}^{(2)} - f_{j}^{(3)} - f_{j}^{(4)} \right) \\ f_{j}^{(1)} &= \frac{1}{2n_{j}^{2} \left(\frac{1}{\psi_{j}} - 1 \right)} \\ f_{j}^{(2)} &= n_{j}n_{1j} \left(\frac{1}{\psi_{j}} - 1 \right) \\ f_{j}^{(3)} &= n_{j}a_{j} \left(\frac{1}{\psi_{j}} - 1 \right) \\ f_{j}^{(4)} &= \sqrt{n_{j}^{2} \left[4n_{1j} \left(n_{j} - a_{j} \right) \left(\frac{1}{\psi_{j}} - 1 \right) + \left(n_{j} + \left(a_{j} - n_{1j} \right) \left(\frac{1}{\psi_{j}} - 1 \right) \right)^{2} \right]} \end{aligned}$$

Recall that the cell test statistic is given by

$$Z_{j} = \frac{n_{j} a_{1j} - n_{tj} a_{j}}{\sqrt{\frac{n_{tj} n_{2j} a_{j} (n_{j} - a_{j})}{n_{j} - 1}}}.$$

Using the equations above, we see that Z_j has mean and standard error given by

$$m_{j} = \frac{n_{j}^{2} \pi_{j}^{(1)} - n_{1j} a_{j}}{\sqrt{\frac{n_{1j} n_{2j} a_{j} (n_{j} - a_{j})}{n_{j} - 1}}}, \text{ and}$$

$$se_{j} = \sqrt{\frac{n_{j}^{3}(n_{j} - 1)}{n_{1j} n_{2j} a_{j} (n_{j} - a_{j}) \left(\frac{1}{\pi_{j}^{(1)}} + \frac{1}{\pi_{j}^{(2)}} + \frac{1}{\pi_{j}^{(3)}} + \frac{1}{\pi_{j}^{(4)}}\right)}}.$$

Rate Measure

A rate measure also has only one parameter of interest in each cell, the rate at which a phenomenon is observed relative to a base unit, e.g. the number of troubles per available line. A possible lack of parity may be due to a difference in cell rates. A set of hypotheses that take into account the assumption that transaction are identically distributed within cells is:

$$\begin{split} H_0: \ r_{1j} &= r_{2j} \\ H_a: \ r_{2j} &= \epsilon_j r_{1j} \qquad \qquad \epsilon_j > 1 \ \text{and} \ j = 1, \dots, L. \end{split}$$

Given the total number of ILEC and CLEC transactions in a cell, n_j , and the number of base elements, b_{1j} and b_{2j} , the number of ILEC transaction, n_{1j} , has a binomial distribution from n_j trials and a probability of

Version 1Q00: 3/6/00

į

$$q_j^* = \frac{r_{ij}b_{ij}}{r_{ij}b_{ij} + r_{2j}b_{2j}}.$$

Therefore, the mean and variance of n_{1j}, are given by

$$E(n_{1j}) = n_j q_j^*$$

 $var(n_{1j}) = n_j q_j^* (1 - q_j^*)$

Under the null hypothesis

$$\mathbf{q}_{j}^{*} = \mathbf{q}_{j} = \frac{\mathbf{b}_{1j}}{\mathbf{b}_{j}},$$

but under the alternative hypothesis

$$q_{j}^{*} = q_{j}^{a} = \frac{b_{1j}}{b_{1j} + \varepsilon_{j}b_{2j}}.$$

Recall that the cell test statistic is given by

$$Z_{j} = \frac{n_{1j} - n_{j} q_{j}}{\sqrt{n_{j} q_{j} (1 - q_{j})}}.$$

Using the relationships above, we see that Z_i has mean and standard error given by

$$m_{j} = \frac{n_{j} \left(q_{j}^{a} - q_{j}\right)}{\sqrt{n_{j}q_{j}(1 - q_{j})}} = (1 - \varepsilon_{j})\sqrt{\frac{n_{j}b_{1j}b_{2j}}{b_{1j} + \varepsilon_{j}b_{2j}}}, \text{ and}$$

$$se_{j} = \sqrt{\frac{q_{j}^{a}(1 - q_{j}^{a})}{q_{j}(1 - q_{j})}} = \sqrt{\varepsilon_{j}} \frac{b_{j}}{b_{1j} + \varepsilon_{j}b_{2j}}.$$

Determining the Parameters of the Alternative Hypothesis

In this appendix we have indexed the alternative hypothesis of mean measures by two sets of parameters, λ_j and δ_j . Proportion and rate measures have been indexed by one set of parameters each, ψ_j and ε_j respectively. While statistical science can be used to evaluate the impact of different choices of these parameters, there is not much that an appeal to statistical principles can offer in directing specific choices. Specific choices are best left to telephony experts. Still, it is possible to comment on some aspects of these choices:

• <u>Parameter Choices for λ_j </u>. The set of parameters λ_j index alternatives to the null hypothesis that arise because there might be greater unpredictability or variability in the delivery of service to a CLEC customer over that which would be achieved for an otherwise comparable ILEC customer. While concerns about differences in the variability of service are important, it turns out that the truncated Z testing which is being recommended here is relatively insensitive to all but very large values of the λ_j . Put another way, reasonable differences in the values chosen here could make very little difference in the balancing points chosen.

Version 1Q00: 3/6/00

- <u>Parameter Choices for δ</u>. The set of parameters δ_j are much more important in the choice of the balancing point than was true for the λ_j. The reason for this is that they directly index differences in average service. The truncated Z test is very sensitive to any such differences; hence, even small disagreements among experts in the choice of the δ_j could be very important. Sample size matters here too. For example, setting all the δ_j to a single value δ_j = δ might be fine for tests across individual CLECs where currently in Louisiana the CLEC customer bases are not too different. Using the same value of δ for the overall state testing does not seem sensible, however, since the state sample would be so much larger.
- <u>Parameter Choices for ψ_i or ε_i</u>. The set of parameters ψ_i or ε_j are also important in the choice of the balancing point for tests of their respective measures. The reason for this is that they directly index increases in the proportion or rate of service performance. The truncated Z test is sensitive to such increases; but not as sensitive as the case of δ_j for mean measures. Sample size matters here as well. As with mean measures, using the same value of ψ or ε for the overall state testing does not seem sensible since the state sample would be so much larger.

The bottom line here is that beyond a few general considerations, like those given above, a principled approach to the choice of the alternative hypotheses to guard against, must come from elsewhere.

DECISION PROCESS

Once Z^T has been calculated, it is compared to the balancing critical value to determine if the ILEC is favoring its own customers over a CLEC's customers.

This critical value changes as the ILEC and CLEC transaction volume change. One way to make this transparent to the decision maker, is to report the difference between the test statistic and the critical value, $diff = Z^T - c_B$. If favoritism is concluded when $Z^T < c_B$, then the diff < 0 indicates favoritism.

This make it very easy to determine favoritism: a positive *diff* suggests no favoritism, and a negative *diff* suggests favoritism.

EXHIBIT D

Version 1Q00: 3/6/00

.....

BST VSEEM REMEDY PROCEDURE

TIER-1 CALCULATION FOR RETAIL ANALOGUES:

- 1. Calculate the overall test statistic for each CLEC; z^{T}_{CLEC1} (See Exhibit C)
- 2. Calculate the balancing critical value (${}^{C}_{B_{clect}}$) that is associated with the alternative hypothesis (for fixed parameters δ , ψ or ε). (See Exhibit C)
- 3. If the overall test statistic is equal to or above the balancing critical value, stop here. Otherwise, go to step 4.
- Calculate the Parity Gap by subtracting the value of step 2. from that of step 1.;
 z^T_{CLEC1} ^C_{B CLEC1}
- Calculate the Volume Proportion using a linear distribution with slope of ¼. This can be accomplished by taking the absolute value of the Parity Gap from step 4. divided by 4;
 ABS((z^T_{CLEC1} ^C<sub>B_{QLEC1}) / 4). All parity gaps equal or greater to 4 will result in a volume proportion of 100%.
 </sub>
- Calculate the Affected Volume by multiplying the Volume Proportion from step 5. by the Total CLEC₁ Volume in the negatively affected cell; where the cell value is negative. (See Exhibit C)
- 7. Calculate the payment to GNAPS by multiplying the result of step 6. by the appropriate dollar amount from the fee schedule.

So, GNAPS payment = Affected Volume_{CLEC1} * \$\$ from Fee Schedule

| | n _t | n _c | MIA | MIAc | \mathbf{z}^{T} CLEC1 | Св | Parity Gap | Volume | Affected Volume |
|-------|----------------|----------------|-------|-------|------------------------|-------|------------|----------------------|--------------------|
| State | 50000 | 600 | 9% | 16% | -1.92 | -0.21 | 1.71 | Proportion 0.4275 | VOIUMA |
| Cell | | | | | Z _{CLEC1} | | | | |
| 1 | | 150 | 0.091 | 0.112 | -1.994 | | | | 64 |
| 2 | | 75 | 0.176 | 0.098 | 0.734 | | | | |
| 3 | | 10 | 0.128 | 0.333 | -2.619 | | | | 4 |
| 4 | | 50 | 0.158 | 0.242 | -2.878 | | | | 21 |
| 5 | | 15 | 0.245 | 0.075 | 1.345 | | | | |
| 6 | | 200 | 0.156 | 0.130 | 0.021 | | | | |
| 7 | | 30 | 0.166 | 0.233 | -0.600 | | | | 13 |
| 8 | | 20 | 0.106 | 0.127 | -0.065 | | | | 9 |
| 9 | | 40 | 0.193 | 0.218 | -0.918 | | | | 17 |
| 10 | | 10 | 0.160 | 0.235 | -0.660 | | | | 4 |
| | | | | | | | | | 133 |

Example: GNAPS Missed Installation Appointments (MIA) for Resale POTS

where n_i = ILEC observations and n_c = GNAPS observations

Version 1Q00: 3/6/00

Payout for GNAPS is (133 units) * (\$100/unit) = <u>\$13,300</u> TIER-2 CALCULATION for RETAIL ANALOGUES:

- 1. Tier-2 is triggered by three monthly failures of any VSEEM submetric in the same quarter.
- 2. Calculate the overall test statistic for the CLEC Aggregate using all transactions from the calendar quarter; z^T_{CLECA}
- 3. Calculate the balancing critical value $\begin{pmatrix} C \\ B \\ cleat \end{pmatrix}$ that is associated with the alternative hypothesis (for fixed parameters δ , ψ or ε). (See Exhibit C)
- 4. If the overall test statistic is equal to or above the balancing critical value for the calendar quarter, stop here. Otherwise, go to step 5.
- Calculate the Parity Gap by subtracting the value of step 3. from that of step 2.;
 z^T_{CLECA} ^C_B α_{ECA}
- Calculate the Volume Proportion using a linear distribution with slope of ¼. This can be accomplished by dividing the Parity Gap from step 5. by 4; ABS((z^T_{CLECA} ^CB_{QECA}) / 4). All parity gaps equal or greater to 4 will result in a volume proportion of 100%.
- Calculate the Affected Volume by multiplying the Volume Proportion from step 6. by the Total CLEC_A Volume (CLEC Aggregate) in the negatively affected cell; where the cell value is negative (See Exhibit C).
- 8. Calculate the payment to State Designated Agency by multiplying the result of step 7. by the appropriate dollar amount from the fee schedule.

So, State Designated Agency payment = Affected Volume_{CLECA} * \$\$ from Fee Schedule

| State | n _i | n _c | MIA | MIAc | z^{T}_{CLECA} | C ₈ | Parity Gap | Volume Proportion | Affected Volume |
|----------|----------------|----------------|-------|-------|-----------------|----------------|------------|----------------------|--------------------|
| Quarter1 | 180000 | 2100 | 9% | 16% | -1.92 | -0.21 | 1.71 | 0.4275 | Volume |
| Cell | | <u> </u> | | | ZCLECA | | | | |
| 1 | | 500 | 0.091 | 0.112 | -1.994 | | | | 214 |
| 2 | | 300 | 0.176 | 0.098 | 0.734 | | | | |
| 3 | | 80 | 0.128 | 0.333 | -2.619 | | | | 34 |
| 4 | | 205 | 0.158 | 0.242 | -2.878 | | | | 88 |
| 5 | | 45 | 0.245 | 0.075 | 1.345 | | | | |
| 6 | | 605 | 0.156 | 0.130 | 0.021 | | | | |
| 7 | | 80 | 0.166 | 0.233 | -0.600 | | | | 34 |
| 8 | | 40 | 0.106 | 0.127 | -0.065 | | | | 17 |

Example: CLEC-A Missed Installation Appointments (MIA) for Resale POTS

Version 1Q00: 3/6/00

| 9 | 165 | 0.193 | 0.218 | -0,918 |
|----|-----|-------|-------|--------|
| 10 | 80 | 0.160 | 0.235 | -0.660 |

where $n_i \equiv ILEC$ observations and $n_C = CLEC-A$ observations

Payout for CLEC-A is (492 units) * (\$300/unit) = <u>\$147,600</u>

Tier-3

Tier-3 uses the monthly CLEC Aggregate results in a given State. Tier-3 is triggered when five of the twelve Tier-3 sub-metrics experience consecutive failures in a given calendar quarter. The table below displays a situation that would trigger a Tier-3 failure, and one that would not.

| | | | TIER-3 FAILU X = Mis | | NOT A TIER-3 FALURE X = Miss | | E |
|--|--------------------------------------|-----|-------------------------|-----|---------------------------------|-----|-----|
| Process | Measures | Jan | Feb | Mar | Jan | Feb | Mar |
| Percent Missed Installation Appointments | Resale POTS | X | Х | Х | × | | |
| | Resale Design | X | | | × | X | х |
| | UNE Loop & Port Combo | | X | | | | |
| | UNE Loops | X | × | X | | | |
| Percent Missed Report Appointments | Resale POTS | X | X | x | x | | X |
| | Resale Design | | x | X | | x | |
| | UNE Loop & Part Comba | | | | | X | X |
| | UNE Loops | | • | | Х | | |
| Billing | Billing Accuracy | X | X | x | | | |
| | Billing Timeliness | | | | X | x | X |
| Trunk Blockage | Percent Trunk Blockage | X | x | x | | | |
| Collocation | Percent Missed Collocation Due Dates | | | | | | |

Tier-3 is effective immediately after quarter results, and can only be lifted when two of the five failed sub-metrics show compliance for two consecutive months in the following quarter.

All tiers standalone, such that triggering Tier-3 will not cease payout of any Tier-1 or Tier-2 failures.

Version 1Q00: 3/6/00

71 34 492

TIER-1 CALCULATION FOR BENCHMARKS:

- 1. For each CLEC, with five or more observations, calculate monthly performance results for the State.
- 2. CLECs having observations (sample sizes) between 5 and 30 will use Table I below:

| Sample Size | Equivalent 90% | Equivalent 95% | Sample Size |
|----------------|-------------------|-------------------|----------------|
| | Benchmark | Benchmark | |
| 5 | 60.00% | 80.00% | 1 |
| 6 | 66.67% | 83.33% | 1 |
| 7 | 71.43% | 85.71% | 1 |
| 8 | 75.00% | 75.00% | 1 |
| 9 | 66.67% | 77.78% | 2 |
| 10 | 70.00% | 80.00% | 2 |
| 11 | 72.73% | 81.82% | 2 |
| 12 | 75.00% | 83.33% | 2 |
| 13 | 76.92% | 84.62% | 2 |
| 14 | 78.57% | 85.71% | 2 |
| 15 | 73.33% | 86.67% | 2 |
| | | | 2 |

| TABLE I | SMALL SAMPLE SIZE TABLE |
|---------|-------------------------|
| - | (95% Confidence) |

| Sample Size | Equivalent 90% Benchmark | Equivalent 95% Benchmark |
|----------------|--------------------------------|--------------------------------|
| 16 | 75.00% | 87.50% |
| 17 | 76.47% | 82.35% |
| 18 | 77.78% | 83.33% |
| 19 | 78.95% | 84.21% |
| 20 | 80.00% | 85.00% |
| 21 | 76.19% | 85.71% |
| 22 | 77.27% | 86.36% |
| 23 | 78,26% | 86.96% |
| 24 | 79.17% | 87.50% |
| 25 | 80.00% | 88.00% |
| 26 | 80.77% | 88.46% |
| 27 | 81.48% | 88.89% |
| 28 | 78.57% | 89.29% |
| 29 | 79.31% | 86.21% |
| 30 | 80.00% | 86.67% |

:

- 3. If the percentage (or equivalent percentage for small samples) is equal to or below the benchmark standard, stop here. Otherwise, go to step 4.
- 4. Determine the Volume Proportion by taking the difference between the benchmark and the actual performance result.
- 5. Calculate the Affected Volume by multiplying the Volume Proportion from step 4. by the Total CLEC₁ Volume.
- 6. Calculate the payment to GNAPS by multiplying the result of step 5. by the appropriate dollar amount from the fee schedule.

So, GNAPS payment = Affected Volume_{CLEC1} • \$\$ from Fee Schedule

Example: GNAPS Missed Installation Appointments (MIA) for UNE Loops

| | n _c | Benchmark | MIAc | Volume | Affected |
|-------|----------------|-----------|------|------------|----------|
| | | | | Proportion | Volume |
| State | 600 | 9% | 12% | .03 | 18 |

Payout for GNAPS is (18 units) • (\$400/unit) = <u>\$7,200</u>

TIER-1 CALCULATION FOR BENCHMARKS (IN THE FORM OF A TARGET):

- 1. For each, with five or more observations, CLEC calculate monthly performance results for the State.
- 2. CLECs having observations (sample sizes) between 5 and 30 will use Table I above.
- 3. Calculate the interval distribution based on the same data set used in step 1.
- 4. If the 'percent within' is equal to or exceeds the benchmark standard, stop here. Otherwise, go to step 5.
- 5. Determine the Volume Proportion by taking the difference between 100% and the actual performance result.
- 6. Calculate the Affected Volume by multiplying the Volume Proportion from step 5. by the Total CLEC1 Volume.
- 7. Calculate the payment to GNAPS by multiplying the result of step 6. by the appropriate dollar amount from the fee schedule.

So, GNAPS payment = Affected Volume_{CLEC1} * \$\$ from Fee Schedule

Example: GNAPS Reject Timeliness

| | n _c | Benchmark | Reject Timeliness _c | Volume Proportion | Affected Volume | |
|--|----------------|-------------------|--------------------------------|----------------------|--------------------|--|
| State | 600 | 95% within 1 hour | 93% within 1 hour | .07 | 42 | |
| Payout for GNAPS is (42 units) * (\$100/unit) = <u>\$4,200</u> | | | | | | |

···· ·

TIER-2 CALCULATIONS for BENCHMARKS:

Tier-2 calculations for benchmark measures are the same as the Tier-1 benchmark calculations except the CLEC Aggregate data having failed for three months in a given calendar quarter is being assessed.

Version 1Q00: 3/6/00

Attachment 9 Page 106

EXHIBIT E

Version 1Q00: 3/6/00

--- ·

Table-1

LIQUIDATED DAMAGES TABLE FOR TIER-1 MEASURES

| PER AFFECTED ITEM | | | | | | |
|--|---------|---------|---------|---------|---------|---------|
| | Month 1 | Month 2 | Month3 | Month4 | Month 5 | Month 6 |
| Ordering | \$40 | \$50 | \$60 | \$70 | \$80 | \$90 |
| Provisioning | \$100 | \$125 | \$175 | \$250 | \$325 | \$500 |
| Provisioning UNE (Coordinated Customer Conversions) | \$400 | \$450 | \$500 | \$550 | \$650 | \$800 |
| Maintenance and Repair | \$100 | \$125 | \$175 | \$250 | \$325 | \$500 |
| Maintenance and Repair UNE | \$400 | \$450 | \$500 | \$550 | \$650 | \$800 |
| LNP | \$150 | \$250 | \$500 | \$600 | \$700 | \$800 |
| IC Trunks | \$100 | \$125 | \$175 | \$250 | \$325 | \$500 |
| Collocation | \$5,000 | \$5,000 | \$5,000 | \$5,000 | \$5,000 | \$5,000 |

Table-2

VOLUNTARY PAYMENTS FOR TIER-2 MEASURES

| | Per Affected Item |
|------------------------------------|----------------------|
| OSS | \$20 |
| Pre-Ordering | \$20 |
| Ordering | \$60 |
| Provisioning | \$300 |
| UNE Provisioning | \$875 |
| (Coordinated Customer Conversions) | |
| Maintenance and Repair | \$300 |
| UNE Maintenance and Repair | \$875 |
| Billing | \$1.00 |
| LNP | \$500 |
| IC Trunks | \$500 |
| Collocation | \$15,000 |

1

.

for

Global Naps South, Inc. BellSouth Standard Interconnection Agreement

| Agreement Effective Date: | Agreement Expiration Date: |
|---------------------------|----------------------------|
| Account Manager: | Account Manager Tel No: |

| Attachment | Section | Version | Planned Activities |
|-------------------------|---------|---------|--------------------|
| Name/Number | Number | Date | |
| | | | |
| Terms/Conditions PartA | 1 | 2/29/00 | |
| | 2 | 2/29/00 | |
| | 3 | 2/29/00 | |
| | 4 | 2/29/00 | |
| | 5 | 2/29/00 | |
| | 6 | 2/29/00 | |
| | 7 | 2/29/00 | |
| | 8 | 2/29/00 | |
| | 9 | 2/29/00 | |
| | 10 | 2/29/00 | |
| | 11 | 2/29/00 | |
| | 12 | 2/29/00 | |
| | 13 | 2/29/00 | |
| | 14 | 2/29/00 | |
| | 15 | 2/29/00 | |
| | 16 | 2/29/00 | |
| | 17 | 2/29/00 | |
| | 18 | 2/29/00 | |
| | 19 | 2/29/00 | |
| | 20 | 2/29/00 | |
| | 21 | 2/29/00 | |
| | 22 | 2/29/00 | |
| | 23 | 2/29/00 | |
| | 24 | 2/29/00 | |
| | 25 | 2/29/00 | |
| | 26 | 2/29/00 | |
| Terms/Conditions Part B | | 2/29/00 | |

for

Global Naps South, Inc. BellSouth Standard Interconnection Agreement

| Attachment | Section | Version | Planned Activities |
|----------------------|-----------|---------|--------------------|
| Name/Number | Number | Date | |
| | | | |
| 1-Resale | 1 | 2/29/00 | |
| | 2 | 2/29/00 | |
| | 3 | 2/29/00 | |
| | 4 | 2/29/00 | |
| | 5 | 2/29/00 | |
| | 6 | 2/29/00 | |
| | 7 | 2/29/00 | |
| | 8 | 2/29/00 | |
| | 9 | 2/29/00 | |
| | 10 | 2/29/00 | |
| | 11 | 2/29/00 | |
| | 12 | 2/29/00 | |
| | 13 | 2/29/00 | |
| | Exhibit A | 2/29/00 | |
| | Exhibit B | 2/29/00 | |
| | Exhibit C | 2/29/00 | |
| | Exhibit D | 2/29/00 | |
| | Exhibit E | 2/29/00 | |
| | Exhibit F | 2/29/00 | |
| | Exhibit G | 2/29/00 | |
| | | 2/29/00 | |
| 2-Network Elements & | 1 | 2/29/00 | |
| Other Services | | | |
| | 2 | 2/29/00 | |
| | 3 | 2/29/00 | |
| | 4 | 2/29/00 | |
| | 5 | 2/29/00 | |
| | 6 | 2/29/00 | |
| | 7 | 2/29/00 | |
| | 8 | 2/29/00 | |
| | 9 | 2/29/00 | |

433 of 452

Version 1Q00:3/6/00

Attachment 10-Residence Page 2

for

Global Naps South, Inc. BellSouth Standard Interconnection Agreement

| Attachment | Section | Version | Planned Activities |
|-------------------------|-----------|---------|--------------------|
| Name/Number | Number | Date | |
| | | | |
| | 10 | 2/29/00 | |
| | 11 | 2/29/00 | |
| | 12 | 2/29/00 | |
| | 13 | 2/29/00 | |
| | I4 | 2/29/00 | |
| | 15 | 2/29/00 | |
| | 16 | 2/29/00 | |
| | 17 | 2/29/00 | |
| | Exhibit A | 2/29/00 | |
| | Exhibit B | 2/29/00 | |
| | Exhibit C | 2/29/00 | |
| 3-Local Interconnection | 1 | 2/29/00 | |
| | 2 | 2/29/00 | |
| | 3 | 2/29/00 | |
| | 4 | 2/29/00 | |
| | 5 | 2/29/00 | |
| | 6 | 2/29/00 | |
| | 7 | 2/29/00 | |
| | 8 | 2/29/00 | |
| | Exhibit A | 2/29/00 | |
| | Exhibit B | 2/29/00 | |
| | Exhibit C | 2/29/00 | |
| | Exhibit D | 2/29/00 | |
| | Exhibit E | 2/29/00 | |
| 4-Physical Collocation | 1 | 2/29/00 | |
| | 2 | 2/29/00 | |
| | 3 | 2/29/00 | |
| | 4 | 2/29/00 | |
| | 5 | 2/29/00 | |
| | 6 | 2/29/00 | |

.

for

Global Naps South, Inc. BellSouth Standard Interconnection Agreement

| Attachment | Section | Version | Planned Activities |
|-------------------------|-----------|---------|--------------------|
| Name/Number | Number | Date | |
| | | | |
| | 7 | 2/29/00 | |
| | 8 | 2/29/00 | |
| | 9 | 2/29/00 | |
| | 10 | 2/29/00 | |
| | 11 | 2/29/00 | |
| | 12 | 2/29/00 | |
| | 13 | 2/29/00 | |
| | 14 | 2/29/00 | |
| | Exhibit A | 2/29/00 | |
| | Exhibit B | 2/29/00 | |
| 5-Access to Numbers & | | 2/29/00 | |
| Number Portability | 1 | | |
| | 2 | 2/29/00 | |
| | 3 | 2/29/00 | |
| | 4 | 2/29/00 | |
| | 5 | 2/29/00 | |
| | 6 | 2/29/00 | |
| | 7 | 2/29/00 | |
| | 8 | 2/29/00 | |
| | Exhibit A | 2/29/00 | |
| 6-Ordering/Provisioning | 1 | 2/29/00 | |
| | 2 | 2/29/00 | |
| | 3 | 2/29/00 | |
| 7-Billing & Billing | | 2/29/00 | |
| Accuracy Certification | 1 | | |
| | 2 | 2/29/00 | |
| | 3 | 2/29/00 | |
| | 4 | 2/29/00 | |
| | 5 | 2/29/00 | |
| | 6 | 2/29/00 | |
| | 7 | 2/29/00 | |

| Attachment Name/Number | Section Number | Version Date | Planned Activities |
|---------------------------|-------------------|-----------------|--------------------|
| | Exhibit A | 2/29/00 | |
| 8-ROW/Conduits/PoleAtt | 1 | 2/29/00 | |
| 9-Perf Measurement | Pre-Ordering | 2/29/00 | |
| | Ordering | 2/29/00 | |
| | Provisioning | 2/29/00 | |
| | Maint/Repair | 2/29/00 | |
| | Billing | 2/29/00 | |
| | Opr Svcs/DA | 2/29/00 | |
| | E911 | 2/29/00 | |
| | Trunk Grp Perf | 2/29/00 | |
| | Collocation | 2/29/00 | |
| | Appendix A | 2/29/00 | |
| | Appendix B | 2/29/00 | |
| | Appendix C | 2/29/00 | |
| 10-Executive Summary | | 2/29/00 | |
| | | 2/29/00 | |
| 11-Disaster Recovery | | 2/29/00 | |
| | | 2/29/00 | |
| | | | |
| L | | | |

AGREEMENT IMPLEMENTATION TEMPLATE (Business)

for

Global Naps South, Inc. BellSouth Standard Interconnection Agreement

| Agreement Effective Date: | Agreement Expiration Date: |
|---------------------------|----------------------------|
| Account Manager: | Account Manager Tel No: |

| Attachment Name | Section No. | Version Date | Planned Activities |
|-------------------------|-------------|-----------------|--------------------|
| Terms/Conditions PartA | 1 | | |
| | 2 | | |
| | 3 | | |
| | 4 | | |
| | 5 | | |
| | 6 | | |
| | 7 | | |
| | 8 | | |
| | 9 | | |
| | 10 | | |
| | 11 | | |
| | 12 | | |
| | 13 | | |
| | 14 | | |
| | 15 | | |
| | 16 | | |
| | 17 | | |
| | 18 | | · · |
| | 19 | | |
| | 20 | | |
| | 21 | | |
| | 22 | | |
| | 23 | | |
| | 24 | | |
| | 25 | | |
| | 26 | | |
| Terms/Conditions Part B | | | |

437 of 452

AGREEMENT IMPLEMENTATION TEMPLATE (Business) for Global Naps South, Inc. BellSouth Standard Interconnection Agreement

,

| Attachment | Section No. | Version | Planned Activities |
|--|-------------|---------|--------------------|
| Name | | Date | |
| 1-Resale | 1 | ····· | |
| ···· | 2 | | |
| | 3 | | |
| | 4 | | |
| | 5 | | |
| | 6 | | |
| | 7 | | |
| ···· ····· | 8 | | |
| | 9 | | |
| | 10 | | |
| | 11 | | |
| | 12 | | |
| | 13 | | · |
| | Exhibit A | | |
| | Exhibit B | | |
| | Exhibit C | | |
| | Exhibit D | | |
| | Exhibit E | | |
| | Exhibit F | | |
| | Exhibit G | | |
| | Exhibit H | | |
| 2-Network Elements & Other Services | 1 | | i |
| | 2 | | |
| | 3 | | |
| · · · · · · · · · · · · · · · · · · · | 4 | | |
| | 5 | | |
| | 6 | | |
| | 7 | | |
| | 8 | | |
| | 9 | | |

AGREEMENT IMPLEMENTATION TEMPLATE (Business)

for

Global Naps South, Inc. BellSouth Standard Interconnection Agreement

| Attachment | Section No. | Version | Planned Activities |
|---------------------------------------|-------------|---------|--------------------|
| Name | | Date | |
| | 10 | | |
| | 11 | | |
| | 12 | | |
| | 13 | | |
| | 14 | | |
| | 15 | | |
| | 16 | | |
| | 17 | | |
| | Exhibit A | | |
| | Exhibit B | | |
| | Exhibit C | | |
| 3-Local Interconnection | 1 | | |
| | 2 | | |
| | 3 | | |
| | 4 | | |
| | 5 | | |
| | 6 | | |
| | 7 | | |
| | 8 | | |
| | Exhibit A | | |
| 4-Physical Collocation | 1 | | |
| | 2 | | |
| | 3 | | |
| · · · · · · · · · · · · · · · · · · · | 4 | | |
| | 5 | | |
| | 6 | | |
| | 7 | | |
| | 8 | | |
| | 9 | | |
| · · · · · · · · · · · · · · · · · · · | 10 | | |

AGREEMENT IMPLEMENTATION TEMPLATE (Business)

for

Global Naps South, Inc. BellSouth Standard Interconnection Agreement

| Attachment | Section No. | Version | Planned Activities |
|---|--------------|---------|--------------------|
| Name | | Date | |
| | 11 | | |
| | 12 | | |
| | 13 | | |
| | 14 | | |
| | Exhibit A | | |
| | Exhibit B | | |
| 5-Access to Numbers & | | | |
| Number Portability | 1 | | |
| | 2 | | |
| | 3 | | |
| | 4 | | |
| | 5 | | |
| | 6 | | |
| | 7 | | |
| | 8 | | |
| | Exhibit A | | |
| 6-Ordering/Provisioning | 1 | | |
| | 2 | | |
| | 3 | | |
| 7-Billing & Billing Accuracy Certification | | | |
| Accuracy Certification | 1 | | |
| | 2 | | |
| | 3 | | |
| | 4 | | |
| | 5 | | |
| | 6 | | |
| | 7 | | |
| | Exhibit A | | |
| 8-ROW/Conduits/PoleAtt | 1 | | |
| 9-Perf Measurement | Pre-Ordering | | |
| | Ordering | | |

440 of 452

.

AGREEMENT IMPLEMENTATION TEMPLATE (Business) for

Global Naps South, Inc. BellSouth Standard Interconnection Agreement

| Attachment Name | Section No. | Version Date | Planned Activities |
|--------------------|----------------|---------------------------------------|--------------------|
| | Provisioning | | |
| | Maint/Repair | | |
| | Billing | | |
| | Opr Svcs/DA | | |
| | E911 | · · · · · · · · · · · · · · · · · · · | |
| | Trunk Grp Perf | | |
| | Collocation | | |
| | Appendix A | | |
| | Appendix B | | |
| | Appendix C | | |

i

Attachment 11 Page 1

Attachment 11 BellSouth Disaster Recovery Plan

Version 1Q00:3/14/00

2000 BELLSOUTH

DISASTER RECOVERY PLANNING

For



Version 1Q00:3/14/00

----- ·*

(

CONTENTS

<u>PAGE</u>

| 1.0 Purpose | 4 | | | | |
|---|----|--|--|--|--|
| 2.0 Single Point of Contact | | | | | |
| 3.0 Identifying the Problem | 4 | | | | |
| 3.1 Site Control | 5 | | | | |
| 3.2 Environmental Concerns | 6 | | | | |
| 4.0 The Emergency Control Center (ECC) | 6 | | | | |
| 5.0 Recovery Procedures | 7 | | | | |
| 5.1 CLEC Outage | 7 | | | | |
| 5.2 BellSouth Outage | | | | | |
| 5.2.1 Loss of Central Office | 8 | | | | |
| 5.2.2 Loss of a Central Office with Serving Wire Center Functions | 8 | | | | |
| 5.2.3 Loss of a Central Office with Tandem Functions | 8 | | | | |
| 5.2.4 Loss of a Facility Hub | 9 | | | | |
| 5.3 Combined Outage (CLEC and BellSouth Equipment | | | | | |
| 6.0 T1 Identification Procedures | | | | | |
| 7.0 Acronyms | 10 | | | | |

Version 1Q00:3/14/00

····· ·

1.0 PURPOSE

In the unlikely event of a disaster occurring that affects BellSouth's long-term ability to deliver traffic to a Competitive Local Exchange Carrier (CLEC), general procedures have been developed to hasten the recovery process. Since each location is different and could be affected by an assortment of potential problems, a detailed recovery plan is impractical. However, in the process of reviewing recovery activities for specific locations, some basic procedures emerge that appear to be common in most cases.

These general procedures should apply to any disaster that affects the delivery of traffic for an extended time period. Each CLEC will be given the same consideration during an outage and service will be restored as quickly as possible.

This document will cover the basic recovery procedures that would apply to every CLEC.

2.0 SINGLE POINT OF CONTACT

When a problem is experienced, regardless of the severity, the BellSouth Network Management Center (NMC) will observe traffic anomalies and begin monitoring the situation. Controls will be appropriately applied to insure the sanity of BellSouth's network; and, in the event that a switch or facility node is lost, the NMC will attempt to circumvent the failure using available reroutes.

BellSouth's NMC will remain in control of the restoration efforts until the problem has been identified as being a long-term outage. At that time, the NMC will contact BellSouth's Emergency Control Center (ECC) and relinquish control of the recovery efforts. Even though the ECC may take charge of the situation, the NMC will continue to monitor the circumstances and restore traffic as soon as damaged network elements are revitalized.

The telephone number for the BellSouth Network Management Center in Atlanta, as published in Telcordia's National Network Management Directory, is 404-321-2516.

3.0 IDENTIFYING THE PROBLEM

During the early stages of problem detection, the NMC will be able to tell which CLECs are affected by the catastrophe. Further analysis and/or first hand observation will determine if the disaster has affected CLEC equipment only; BellSouth equipment only or a combination. The initial restoration activity will be largely determined by the equipment that is affected.

Once the nature of the disaster is determined and after verifying the cause of the problem, the NMC will initiate reroutes and/or transfers that are jointly agreed upon by the affected CLECs' Network Management Center and the BellSouth NMC. The type and percentage of controls used will depend upon available network capacity. Controls necessary to stabilize the situation will be invoked and the NMC will attempt to re-establish as much traffic as possible.

For long term outages, recovery efforts will be coordinated by the Emergency Control Center (ECC). Traffic controls will continue to be applied by the NMC until facilities are re-established. As equipment is made available for service, the ECC will instruct the NMC to begin removing the controls and allow traffic to resume.

3.1 SITE CONTROL

In the total loss of building use scenario, what likely exists will be a smoking pile of rubble. This rubble will contain many components that could be dangerous. It could also contain any personnel on the premises at the time of the disaster. For these reasons, the local fire marshal with the assistance of the police will control the site until the building is no longer a threat to surrounding properties and the companies have secured the site from the general public.

During this time, the majority owner of the building should be arranging for a demolition contractor to mobilize to the site with the primary objective of reaching the cable entrance facility for a damage assessment. The results of this assessment would then dictate immediate plans for restoration, both short term and permanent.

In a less catastrophic event, i.e., the building is still standing and the cable entrance facility is usable, the situation is more complex. The site will initially be controlled by local authorities until the threat to adjacent property has diminished. Once the site is returned to the control of the companies, the following events should occur.

An initial assessment of the main building infrastructure systems (mechanical, electrical, fire & life safety, elevators, and others) will establish building needs. Once these needs are determined, the majority owner should lead the building restoration efforts. There may be situations where the site will not be totally restored within the confines of the building. The companies must individually determine their needs and jointly assess the cost of permanent restoration to determine the overall plan of action.

Multiple restoration trailers from each company will result in the need for designated space and installation order. This layout and control is required to maximize the amount of restoration equipment that can be placed at the site, and the priority of placements.

Care must be taken in this planning to insure other restoration efforts have logistical access to the building. Major components of telephone and building equipment will need to be removed and replaced. A priority for this equipment must also be jointly established to facilitate overall site restoration. (Example: If the AC switchgear has sustained damage, this would be of the highest priority in order to regain power, lighting, and HVAC throughout the building.)

If the site will not accommodate the required restoration equipment, the companies would then need to quickly arrange with local authorities for street closures, rights of way or other possible options available.

3.2 ENVIRONMENTAL CONCERNS

In the worse case scenario, many environmental concerns must be addressed. Along with the police and fire marshal, the state environmental protection department will be on site to monitor the situation.

Items to be concerned with in a large central office building could include:

1. Emergency engine fuel supply. Damage to the standby equipment and the fuel handling equipment could have created "spill" conditions that have to be handled within state and federal regulations.

2. Asbestos containing materials that may be spread throughout the wreckage. Asbestos could be in many components of building, electrical, mechanical, outside plant distribution, and telephone systems.

3. Lead and acid. These materials could be present in potentially large quantities depending upon the extent of damage to the power room.

4. Mercury and other regulated compounds resident in telephone equipment.

5. Other compounds produced by the fire or heat.

Once a total loss event occurs at a large site, local authorities will control immediate clean up (water placed on the wreckage by the fire department) and site access.

At some point, the companies will become involved with local authorities in the overall planning associated with site clean up and restoration. Depending on the clean up approach taken, delays in the restoration of several hours to several days may occur.

In a less severe disaster, items listed above are more defined and can be addressed individually depending on the damage.

In each case, the majority owner should coordinate building and environmental restoration as well as maintain proper planning and site control.

4.0 THE EMERGENCY CONTROL CENTER (ECC)

The ECC is located in the Colonnade Building in Birmingham, Alabama. During an emergency, the ECC staff will convene a group of pre-selected experts to inventory the damage and initiate corrective actions. These experts have regional access to BellSouth's personnel and equipment and will assume control of the restoration activity anywhere in the nine-state area.

In the past, the ECC has been involve with restoration activities resulting from hurricanes, ice storms and floods. They have demonstrated their capabilities during these calamities as well as

Version 1Q00:3/14/00

during outages caused by human error or equipment failures. This group has an excellent record of restoring service as quickly as possible.

During a major disaster, the ECC may move emergency equipment to the affected location, direct recovery efforts of local personnel and coordinate service restoration activities with the CLECs. The ECC will attempt to restore service as quickly as possible using whatever means is available; leaving permanent solutions, such as the replacement of damaged buildings or equipment, for local personnel to administer.

Part of the ECC's responsibility, after temporary equipment is in place, is to support the NMC efforts to return service to the CLECs. Once service has been restored, the ECC will return control of the network to normal operational organizations. Any long-term changes required after service is restored will be made in an orderly fashion and will be conducted as normal activity.

5.0 RECOVERY PROCEDURES

The nature and severity of any disaster will influence the recovery procedures. One crucial factor in determining how BellSouth will proceed with restoration is whether or not BellSouth's equipment is incapacitated. Regardless of who's equipment is out of service, BellSouth will move as quickly as possible to aid with service recovery; however, the approach that will be taken may differ depending upon the location of the problem.

5.1 CLEC OUTAGE

For a problem limited to one CLEC (or a building with multiple CLECs), BellSouth has several options available for restoring service quickly. For those CLECs that have agreements with other CLECs, BellSouth can immediately start directing traffic to a provisional CLEC for completion. This alternative is dependent upon BellSouth having concurrence from the affected CLECs.

Whether or not the affected CLECs have requested a traffic transfer to another CLEC will not impact BellSouth's resolve to re-establish traffic to the original destination as quickly as possible.

5.2 BELLSOUTH OUTAGE

Because BellSouth's equipment has varying degrees of impact on the service provided to the CLECs, restoring service from damaged BellSouth equipment is different. The outage will probably impact a number of Carriers simultaneously. However, the ECC will be able to initiate immediate actions to correct the problem.

A disaster involving any of BellSouth's equipment locations could impact the CLECs, some more than others. A disaster at a Central Office (CO) would only impact the delivery of traffic to and from that one location, but the incident could affect many Carriers. If the Central Office is a Serving Wire Center (SWC), then traffic from the entire area to those Carriers served from that switch would also be impacted. If the switch functions as an Access Tandem, or there is a tandem in the building, traffic from every CO to every CLEC could be interrupted. A disaster that destroys a facility hub could disrupt various traffic flows, even though the switching equipment may be unaffected.

The NMC would be the first group to observe a problem involving BellSouth's equipment. Shortly after a disaster, the NMC will begin applying controls and finding re-routes for the

Version 1Q00:3/14/00

completion of as much traffic as possible. These reroutes may involve delivering traffic to alternate Carriers upon receiving approval from the CLECs involved. In some cases, changes in translations will be required. If the outage is caused by the destruction of equipment, then the ECC will assume control of the restoration.

5.2.1 Loss of a Central Office

When BellSouth loses a Central Office, the ECC will

- a) Place specialists and emergency equipment on notice;
- b) Inventory the damage to determine what equipment and/or functions are lost;

c) Move containcrized emergency equipment and facility equipment to the stricken area, if necessary;

- d) Begin reconnecting service for Hospitals, Police and other emergency agencies; and
- e) Begin restoring service to CLECs and other customers.

5.2.2 Loss of a Central Office with Serving Wire Center Functions

The loss of a Central Office that also serves as a Serving Wire Center (SWC) will be restored as described in section 5.2.1.

5.2.3 Loss of a Central Office with Tandem Functions

When BellSouth loses a Central Office building that serves as an Access Tandem and as a SWC, the ECC will

a) Place specialists and emergency equipment on notice;

b) Inventory the damage to determine what equipment and/or functions are lost;

c) Move containerized emergency equipment and facility equipment to the stricken area, if necessary;

d) Begin reconnecting service for Hospitals, Police and other emergency agencies;

e) Re-direct as much traffic as possible to the alternate access tandem (if available) for delivery to those CLECs utilizing a different location as a SWC;

f) Begin aggregating traffic to a location near the damaged building. From this location, begin re-establishing trunk groups to the CLECs for the delivery of traffic normally found on the direct trunk groups. (This aggregation point may be the alternate access tandem location or another CO on a primary facility route.)

g) Begin restoring service to CLECs and other customers.

5.2.4 Loss of a Facility Hub

Version 1Q00:3/14/00

In the event that BellSouth loses a facility hub, the recovery process is much the same as above. Once the NMC has observed the problem and administered the appropriate controls, the ECC will assume authority for the repairs. The recovery effort will include

- a) Placing specialists and emergency equipment on notice;
- b) Inventorying the damage to determine what equipment and/or functions are lost;
- c) Moving containerized emergency equipment to the stricken area, if necessary;
- d) Reconnecting service for Hospitals, Police and other emergency agencies; and

e) Restoring service to CLECs and other customers. If necessary, BellSouth will aggregate the traffic at another location and build temporary facilities. This alternative would be viable for a location that is destroyed and building repairs are required.

5.3 COMBINED OUTAGE (CLEC AND BELLSOUTH EQUIPMENT)

In some instances, a disaster may impact BellSouth's equipment as well as the CLECs'. This situation will be handled in much the same way as described in section 5.2.3. Since BellSouth and the CLECs will be utilizing temporary equipment, close coordination will be required.

6.0 T1 IDENTIFICATION PROCEDURES

During the restoration of service after a disaster, BellSouth may be forced to aggregate traffic for delivery to a CLEC. During this process, T1 traffic may be consolidated onto DS3s and may become unidentifiable to the Carrier. Because resources will be limited, BellSouth may be forced to "package" this traffic entirely differently then normally received by the CLECs. Therefore, a method for identifying the T1 traffic on the DS3s and providing the information to the Carriers is required.

.

7.0 ACRONYMS

| CO | - | Central Office (BellSouth) |
|------|---|---|
| DS3 | - | Facility that carries 28 T1s (672 circuits) |
| ECC | - | Emergency Control Center (BellSouth) |
| CLEC | - | Competitive Local Exchange Carrier |
| NMC | - | Network Management Center |
| SWC | - | Serving Wire Center (BellSouth switch) |
| T1 | - | Facility that carries 24 circuits |

_. ·

Hurricane Information

During a hurricane, BellSouth will make every effort to keep CLECs updated on the status of our network. Information centers will be set up throughout BellSouth Telecommunications. These centers are not intended to be used for escalations, but rather to keep the CLEC informed of network related issues, area damages and dispatch conditions, etc.

Hurricane-related information can also be found on line at <u>http://www.interconnection.bellsouth.com/network/disaster/dis_resp.htm</u>. Information concerning Mechanized Disaster Reports can also be found at this website by clicking on CURRENT MDR REPORTS or by going directly to <u>http://www.interconnection.bellsouth.com/network/disaster/mdrs.htm</u>.

BST Disaster Management Plan

BellSouth maintenance centers have geographical and redundant communication capabilities. In the event of a disaster removing any maintenance center from service another geographical center would assume maintenance responsibilities. The contact numbers will not change and the transfer will be transparent to the CLEC.

---- ·