# LAW OFFICES ROSE, SUNDSTROM & BENTLEY, LLP

**2548 BLAIRSTONE PINES DRIVE** TALLAHASSEE, FLORIDA 32301



FREDERICK L. ASCHAUER, JR. CHRIS H. BENTLEY, P.A. ROBERT C. BRANNAN DAVID F. CHESTER F. MARSHALL DETERDING LOUIN R. JENKINS, P.A. STEVEN T. MINDLIN, P.A. DAREN L. SHIPPY WILLIAM E. SUNDSTROM, P.A. DIANE D. TREMOR, P.A. JOHN L. WHARTON ROBERT M. C. ROSE, OF COUNSEL WAYNE L. SCHIEFELBEIN, OF COUNSEL

(850) 877-6555 FAX (850) 656-4029 www.rsbattorneys.com

**REPLY TO ALTAMONTE SPRINGS** 

March 30, 2005

# HAND DELIVERY

CENTRAL FLORIDA OFFICE 600 S. NORTH LAKE BLVD., SUITE 160 ALTAMONTE SPRINGS, FLORIDA 32701-6177 (407) 830-6331 FAX (407) 830-8522

MARTIN	S. FRIEDM	IAN, P.A.	بھی
VALERI	EL. LORD	and the second s	
	$\sim$	230 202	à
	61	30	<
	ц П С		$\overline{\mathbb{C}}$
	₹S	ř	
	Oz	3	، بند برا جز عر
		Ē	U.
		01	· · ·

Ms. Blanca Bayo Commission Clerk and Administrative Services Director Florida Public Service Commission 2540 Shumard Oak Boulevard Tallahassee, FL 32399

Docket No. 050211 - W5; North Sumter Utility Company, LLC's Application for RE: Amendment of Water and Wastewater Certificates in Sumter County, Florida Our File No.: 34078.07

Dear Ms. Bayo:

Enclosed for filing are the original and fifteen (15) copies of the Application of North Sumter Utility Company, LLC, for Amendment of its Water and Wastewater Certificates in Sumter County, Florida. Also enclosed is our check in the amount of \$2,000.00 representing the appropriate filing fee.

Should you have any questions regarding this filing, please do not hesitate to give me a call.

One Tariff Lerwardet	Very truly yours,
Ho ECR.	
RECEIVED & FILED	Imter man
FPSC-BUREAU OF RECORDS	
	MARTIN S. FRIEDMAN For the Firm
MSF/mp	
Enclosures	

Mr. John Wise (w/enclosure) cc:

DOCUMENT NUMPER

M:\1 ALTAMONTE\NORTH SUMTER UTILITY [34078]\(07) 2005 TERRITORY EXTENSION\PSC Clerk 01.ltr.wpd 03078 MAR 30 8

FPSC-COMMISSION CLED:

## MEMORANDUM



TO: LYNDA BREEN

FROM:

TRINA COLLINS

DATE: March 29, 2005

RE: North Sumter Utility Company, LLC's Application for Amendment of Water and Wastewater Certificates in Sumter County, Florida Our File No.: 34078.07

050211-65

Please enclose the check you are holding in the amount of \$2,000.00 in the abovereferenced matter before sealing this package that is to be hand delivered to Blanca Bayo at the PSC on the morning of Wednesday, March 30, 2005.

Thank you and please call me if you have any questions.

M:\1 ALTAMONTE\NORTH SUMTER UTILITY [34078](07) 2005 TERRITORY EXTENSION\Memo to Lynda Breen 01.wpd

## BEFORE THE FLORIDA PUBLIC SERVICE COMMISSION

IN RE: Application of NORTH SUMTER UTILITY COMPANY, LLC for amendment of water and wastewater certificates in Sumter County, Florida

Docket No. \_\_\_\_\_

# APPLICATION FOR AMENDMENT OF CERTIFICATES OF AUTHORIZATION

NORTH SUMTER UTILITY COMPANY, LLC ("Applicant"), by and through its undersigned attorneys, and pursuant to Section 367.045(2), Florida Statutes, and Rule 25-30.036, Florida Administrative Code, files this Application for Amendment of Water Certificate No. 618-W and Wastewater Certificate No. 532-S to extend its service area to include certain land in Sumter County, Florida, as described in this Application ("New Service Area"), and in support thereof states:

1. The exact name of the Applicant and the address of its principal business

offices are:

3

NORTH SUMTER UTILITY COMPANY, LLC 1020 Lake Sumter Landing The Villages, Florida 32162 PHONE: (352)753-2270

2. The name and address of the person authorized to receive notices and communications in respect to this application is:

Martin S. Friedman, Esquire Rose, Sundstrom & Bentley, LLP 600 S. North Lake Boulevard, Suite 160 Altamonte Springs, FL 32701 (407)830-6331 (407)830-8522 fax <u>mfriedman@rsbattorneys.com</u>

> DOCUMENT NUMBER DAT 03078 MAR 30 9 FPSC-COMMISSION CLER

3. The purpose of this Application is to extend the Applicant's certificated water and wastewater service areas to include the New Service Area described below.

4. As required by Rule 25-30.036, the Applicant provides the following information:

(a) The Applicant's complete name and address are as set out above.

(b) The Applicant is an established utility and has both the financial and technical ability to render reasonably sufficient, adequate and efficient service. The Applicant's most recent financial statements are attached hereto as Exhibit "A". A letter from The Villages of Lake-Sumter, Inc., an affiliate of the Applicant, agreeing to provide financial support along with that entity's balance sheet are attached hereto as Exhibit "B". With respect to the Applicant's technical ability, the plants and systems are operated by Operations Management International, Inc. The Utility's engineers are Farner, Barley and Associates, Inc. There are no outstanding Consent Orders or Notices of Violation from DEP. Its regulatory accountants are Cronin, Jackson, Nixon & Wilson, CPAs, and its attorneys are the law firm of Rose, Sundstrom & Bentley, LLP.

(c) To the best of the Applicant's knowledge, the provision by the Applicant of water and wastewater service to the New Service Area is consistent with the water and wastewater sections of the Sumter County Comprehensive Plan at the time this Application is filed, as approved by the Department of Community Affairs. Attached as Exhibit "C" is a letter from Jackson E. Sullivan, AICP, stating that the provision of water and wastewater service to the New Service Area is consistent with the goals, objectives and policies of the Sumter County Comprehensive Plan. (d) Documentary evidence of the Applicant's ownership of the properties on which its plants are constructed is attached as Exhibit "D".

¥

(e) A description of the New Service Area that the Applicant proposes to serve, using township, range and section references, is attached as Exhibit "E".

(f) One copy of each of the detailed water and wastewater system maps showing the lines, treatment facilities and the territory proposed to be served is attached hereto as Exhibit "F".

(g) The Applicant will not need to expand its wastewater treatment plant to serve the New Service Area. The method of effluent disposal will remain the same as for the current plant. Effluent will be disposed of via a public access reuse system that will irrigate golf courses within The Villages of Sumter. Rapid infiltration basins (RIBS) will be utilized as a back-up disposal method for effluent. The RIBs will be used only on limited occasions when the effluent does not meet public access reuse standards. Anticipated water and wastewater flows are shown on the tables provided with Exhibit "G".

(h) Not applicable. Please refer to (g) above.

(i) A map of the Applicant's certificated water and wastewater service area, and the New Service Area, showing township, range and section, is attached as Exhibit "H".

(j) The capacity of the existing lines and treatment facilities and the design capacity of the reuse system are as set out in the letter from Robert E. Farner, P.E. attached as Exhibit "I".

(k) The numbers and dates of permits issued by the Department of Environmental Protection are as shown on Exhibit "J".

3

(1) Attached as Exhibit "K" is a letter from John F. Wise providing a description of the proposed method of financing the construction. There will not be any impact on the Applicant's capital structure.

(m) In the New service Area, the Applicant will serve both residential and commercial customers. Residential customers will consist of conventionally built singlefamily detached and attached homes. The homes will be part of the Villages development, which is a retirement community being developed in Sumter, Lake and Marion Counties. Commercial facilities within the New Service area will be developed around Village Commercial Centers. The primary types of commercial customers anticipated to be served include offices, retail stores and restaurants. Additional supporting uses may include institutional/educational uses, medical facilities and recreational facilities. This Application is not intended to, nor will it, affect the type or quality of service already provided by the Applicant. The amendment of the Applicant's water and wastewater certificates for the purposes described in this Application will not interrupt, curtail or otherwise affect the provision of water and wastewater service to the Applicant's existing customers. The ERC total is based on 90 gallons per day for potable water and 90 gallons per day for wastewater. Using these values, the New Service Area will include 900 water ERCs and 900 wastewater ERCs.

(n) The amendment of the Applicant's certificated water and wastewater service areas for the purposes described in this Application will not have any impact on the Applicant's rates or service availability charges.

(o) Attached as Exhibit "L" to this Application are the original and two

4

copies of the revised water and wastewater tariff sheets reflecting the addition of the New Service Area. Copies of the revised tariff sheets are attached to each copy of the Application.

A

(p) Copies of the original water and wastewater certificates are attached as Exhibit "M". The original certificates have not been sent to the Utility after the Amendment in Docket No. 040704-WS.

(q) Rates for the Applicant were established by the Commission in Docket No. 010859-WS pursuant to Order No. PSC-02-0554-PAA-WS. They have not been changed since the original certificates were issued in this docket.

(r) In response to Section 367.045(2)(c), Florida Statutes, attached hereto as Exhibit "N" is an Affidavit that the Applicant has on file with the Commission a tariff and current annual report.

8. The approval of this Application is in the public interest because there is a need to provide water and wastewater service to the New Service Area to meet anticipated demand. It is in the public interest for the Applicant's water and wastewater certificates to be amended for this purpose.

**9.** Attached to this Application as Late Filed Exhibit "O" is an Affidavit that notice of the Application was given in accordance with Section 367.045(1)(a), Florida Statutes, and Rule 25-30.030, Florida Administrative Code, by regular mail to the following:

(1) the governing body of the municipality, county or counties in which the system or territory proposed to be served is located;

5

- (2) the privately owned water utility that holds a certificate granted by the Public Service Commission and that is located within the county in which the utility or the territory proposed to be served is located;
- (3) if any portion of the proposed territory is within one mile of a county boundary, the utility shall notice the privately owned utilities located in the bordering counties and holding a certificate granted by the Commission;
- (4) the regional planning council;
- (5) the Office of Public Counsel;
- (6) the Public Service Commission's Director of Records and Reporting;
- (7) the appropriate regional office of the Department of Environmental Protection; and
- (8) the appropriate water management district;

Copies of the Notice and a list of entities noticed shall accompany the affidavit.

10. Attached as Late filed Exhibit "P" is an Affidavit that notice of the Application was given in accordance with Rule 25-30.030, Florida Administrative Code, by regular mail or personal delivery to each property owner in the New Service Areas.

11. Attached as Late Filed Exhibit "Q" is an Affidavit that notice of the Application was published once a week in a newspaper of general circulation in the territory in accordance with Rule 25-30.030, Florida Administrative Code.

**12.** The New Service Area will serve an estimated 900 water ERCs and 900 wastewater ERCs. Therefore the appropriate filing fee is \$2,000 (\$1,000 for water and

\$1,000 for wastewater).

Respectfully submitted on this  $\frac{\mathcal{L}}{\mathcal{L}}$  day of  $\frac{\mathcal{L}}{\mathcal{L}}$  day of , 2005, by:

ROSE, SUNDSTROM & BENTLEY, LLP 600 S. North Lake Boulevard, Suite 160 Altamonte Springs, Florida 32701 Telephone: (407) 830-6331 Facsimile: (407) 830-8522

Endia Vandia By: \_ JUU

MARTIN S. FRIEDMAN VALERIE L. LORD For the Firm

M:\1 ALTAMONTE\NORTH SUMTER UTILITY [34078]\(07) 2005 TERRITORY EXTENSION\Application to Amend Certificates.wpd

# EXHIBIT "A"

. .

# FINANCIAL STATEMENTS

North Sumter Utility Company, L.L.C.

3 =

 $\{ j_i \}_{i \in I} \in \mathcal{C}_{i \in I}$ 

1.400 (MAR)

[**3**L

.

Financial Statements

December 31, 2004 and 2003

With Independent Auditors'

Report Thereon

# Cronin, Jackson, Nixon & Wilson CERTIFIED PUBLIC ACCOUNTANTS. P.A.

JAMES L. CARLSTEDT. C.P.A. JOHN H. CRONIN, JR., C.P.A. ROBERT H. JACKSON, C.P.A. ROBERT C. NIXON, C.P.A. JEANETTE SUNG, C.P.A. HOLLY M. TOWNER, C.P.A. REBECCA G. VOITLEIN, C.P.A. JAMES L. WILSON, C.P.A.

2560 GULF-TO-BAY BOULEVARD SUITE 200 CLEARWATER, FLORIDA 33765-4419 (727) 791-4020 FACSIMILE (727) 797-3602 e-Mail cpas@cinw.net

January 20, 2005

Independent Auditors' Report

To the Members North Sumter Utility Company, L.L.C. The Villages, Florida

We have audited the accompanying balance sheets of North Sumter Utility Company, L.L.C. as of December 31, 2004 and 2003, and the related statements of operations and cash flows for the years then ended. These financial statements are the responsibility of the Company's management. Our responsibility is to express an opinion on these statements based on our audits.

We conducted our audits in accordance with auditing standards generally accepted in the United States of America. Those standards require that we plan and perform the audit to obtain reasonable assurance about whether the financial statements are free of material misstatement. An audit includes examining, on a test basis, evidence supporting the amounts and disclosures in the financial statements. An audit also includes assessing the accounting principles used and significant estimates made by management, as well as evaluating the overall financial statement presentation. We believe that our audits provide a reasonable basis for our opinion.

In our opinion, the financial statements referred to above present fairly, in all material respects, the financial position of North Sumter Utility Company, L.L.C. as of December 31, 2004 and 2003 and the results of its operations and its cash flows for the years then ended in conformity with accounting principles generally accepted in the United States of America.

Cibin Jackson Nigon & Wilson CRONIN, JACKSON, NIXON & WILSON

## North Sumter Utility Company, L.L.C. Balance Sheet

December 31,

Assets	2004	2003
Utility plant: Utility plant in service, net of accumulated depreciation (Note 3) Construction work in progress (Note 3)	\$ 31,394,676 9,197,688	\$ 21,727,675 3,505,996
Current assets: Cash Accounts receivable customers Accounts receivable others Accounts receivable related companies Accrued interest receivable Meter inventory Prepaid insurance	40,592,364 413,986 108,347 29,600 14,702 49,095 30,640 646,370	25.233.671 27,200 9,316 141,259 529,087 1,195 14,367 30,095 752,519
Other assets: Restricted funds held by trustee for capital projects and repayment of debt (Note 4) Debt issuance costs, net of accumulated amortization of \$54,119 and \$25,994	2,345,446 532,183 2,877,629 \$ 44,116,363	<u>560,308</u> 3,104,431
Members' deficit, liabilities, and other credits		
Members' deficit	\$ (3,636,718)	\$ (1,036,105)
Liabilities: Long-term debt (Note 5)	22,710,000	22,985,000
Current liabilities: Accounts payable Due to The Villages of Lake-Sumter, Inc. Accrued interest payable Long term debt due in one year (Note 5)	171,409 13,890,545 393,076 275,000 14,730,030	440,699 5,176,612 395,871 165,000 6,178,182
Total liabilities	37,440,030	29,163,182
Other credits: Contributions in aid of construction, net of accumulated amortization of \$85,424 and \$6,662	10,313,051 \$ 44,116,363	963,544 \$ 29,090,621

## North Sumter Utility Company, L.L.C. Statement of Operations and Members' Deficit For the Year Ended December 31,

(CIN

Children of the second second

.

	2004	2003
Operating revenue:		
Water	\$ 282,233	\$ 8,116
Wastewater	416,660	7,934
	698,893	16,050
Operating expenses:		
Operation and maintenance	803,059	202,918
Depreciation and amortization	872,877	389,569
Taxes	193,843	14,575
	1,869,779	607,062
Net operating loss	1,170,886	591,012
Other (income) expense:		
Interest income	(29,561)	(35,652)
Interest expense	1,580,655	1,319,293
Amortization of debt issuance cost	28,125	23,642
Allowance for funds used during construction	(134,027)	(929,640)
	1,445,192	377,643
Net loss	2,616,078	968,655
Beginning members' deficit	1,036,105	67,450
Unrealized gain on investments	(15,465)	
Ending members' deficit	\$ 3,636,718	\$ 1,036,105

## North Sumter Utility Company, L.L.C. Statement of Cash Flows

٠

Щ,

Ļ

.

For the Year Ended December 31,

Cash flows from operating activities: Cash received from customers20042003Cash paid for interest\$ 599,662 \$ 6,734Cash paid for interest(1,532,371)Cash paid for interest on investments(37,333)Cash paid for taxes(1)32,943)Cash paid for taxes(1,319,551)Cash paid for utility plant in service and construction work in progress(15,805,848)Cash received for insuance of bonds(15,805,848)Cash received for insuance of bonds9,250,000Rod paid for custs of issuing bonds(165,000)Cash received for members(165,000)Cash received for members(165,000)Cash received for insuance of bonds9,250,000Rod paid for costs of issuing bonds(14,142Cash received for members(14,142Cash received from contributions in aid of construction9,428,269Of construction9,428,269Net cash provided by financing activities:18,191,344Cash at end of year\$ (2,616,078)Cash at end of year\$ (2,616,078)Mattements to reconcile net loss to net cash operating activities:Met loss134,027Adjustments to reconcile net loss to net cash ued in operating activities:Mattements to reconcile net loss to net cash operating activities:Mattements to reconcile net loss to net cash ued in operating activities:Mattements to reconcile net loss to net cash upper loss in accounts receivable customers (134,027)Mattements to reconcile net loss to net cash upper loss in accounts recei	For the rear Ended December	c 31,	
Cash received from customers\$ 59,822\$ 6,734Cash paid for interest(1,53,450)(1,132,731)Cash paid for taxes(16,7333)(218,989)Cash received for interest on investments(193,843)((14,575)Net cash used in operating activities:(193,843)((14,575)Cash flows from investing activities:(15,805,848)(18,019,809)Cash received for issuance of bonds(15,805,848)(18,019,809)Net cash used in investing activities:(15,805,848)(14,019,809)Cash flows from financing activities:(165,000)9,250,000Cash received for issuance of bonds(165,000)9,250,000Bond pricipal repayment(165,000)(274,315)Cash received for members214,1424,750,048Cash received from related company(8,713,933)4,559,666Cash advanced from related company8,713,9334,559,666Cash at provided by financing activities:18,191,44419,338,530Net cash provided by financing activities:18,191,44419,338,530Net (decrease) increase in cash396,786(830)Cash at beginning of year27,20028,030Cash at end of year\$ (2,616,078)\$ (968,655)Adjuttments to reconcile net loss to net cash29,031(9,316)Net cash at beginning of the loss to net cash214,12223,642AfUDC income(13,4027)(329,640)(34,728)Increase in accounts receivable customers(29,031)(9,316)Ibercase in accounts		2004	2003
Cash paid for interest(1,583,450)(1,127,57)Cash paid to suppliers(1,583,450)(1,127,57)Cash received for interest on investments(1,92,843)(14,572)Net cash used in operating activities(1,98,710)(1,135,551)Cash flows from investing activities:(15,805,848)(18,019,809)Cash paid for utility plant in service(15,805,848)(18,019,809)Net cash used in investing activities:(15,805,848)(18,019,809)Cash paid for cette of issuing bonds(16,000)(274,315)Cash received for members(165,000)(274,315)Cash received from members(165,000)(274,315)Cash received from members(16,000)(274,315)Cash advanced from related company(1,13,933)4,590,666Cash advanced from contributions in aid9,428,269970,206Net cash provided by financing activities:18,191,34419,338,530Net (decrease) increase in cash386,786(830)Cash at beginning of year27,20028,030Cash at end of year\$ (2,616,078)\$ (968,655)Adjuatments to reconcile net loss to net cash972,877389,559Adjuatments to reconcile net loss to net cash28,21523,642APUDC income(134,027)(134,027)(14,367)Increase in accounts receivable customers(2,795)186,922Increase in accounts receivable customers(2,795)186,922Increase in accounts receivable customers(2,13,19,551)Increase in accounts	Cash flows from operating activities:		
Cash paid for interest(1,53,450)(1,12,57)Cash paid for interest on investments(1,53,450)(1,12,57)Cash received for interest on investments(1,93,643)(14,575)Net cash used in operating activities:(1,98,710)(1,139,551)Cash flows from investing activities:(15,805,848)(18,019,809)Cash flows from financing activities:(15,805,848)(18,019,809)Net cash used in investing activities:(15,805,848)(18,019,809)Cash flows from financing activities:(15,805,848)(18,019,809)Cash flows from financing activities:(15,000)9,250,000Bond principal repayment(165,000)(274,315)Cash received for costs of issuing bonds(14,1424,750,048Cash received from contributions in aid9,428,269970,206Net cash provided by financing activities:18,191,34419,338,510Net cash provided by financing activities:18,191,34419,338,510Net decrease) increase in cash386,786(930)Cash at beginning of year27,20028,030Cash at end of year5413,9865Apubet increase in accounts receivable customers(2,75)186,655)Apubet increase in accounts receivable customers(2,75)186,652Apubet increase in meter inventory(34,728)(14,14,367)Increase in meter inventory(34,728)(34,728)Increase in meter inventory(34,728)(34,728)Increase in accounts payable operations(29,031)(54,	Cash received from customers	\$ 599,862	\$ 6,734
Cash paid to suppliers(837, 333)(216, 939, 950)Cash received for interest on investments(16, 054)39, 650Cash paid for taxes(133, 843)(14, 575)Net cash used in operating activities:(1, 993, 710)(1, 319, 551)Cash flows from investing activities:(15, 805, 848)(18, 019, 809)Net cash used in investing activities:(15, 805, 848)(18, 019, 809)Cash flows from financing activities:(15, 805, 848)(18, 019, 809)Cash received for issuance of bonds(165, 000)9, 250, 000Bond principal repayment(165, 000)(274, 315)Cash received from members(165, 000)(274, 315)Cash received from nembers(14, 750, 048)(14, 590, 666)Cash received from contributions in aid(14, 142)4, 750, 048Cash advanced from related company(113, 191, 344)19, 338, 530Net cash provided by financing activities:18, 191, 34419, 338, 530Net (decrease) increase in cash396, 786(830)Cash at beginning of year27, 20028, 030Cash at end of year54, 123, 98627, 200Reconciliation of net loss to net cash provided by operating activities:672, 877369, 569Maynetts to reconcile net loss to net cash used in operating activities:672, 877369, 569Maynetts to reconcile net loss to net cash used in operating activities:672, 877369, 569Maynetts to reconcile net loss to net cash used in operating activities:672, 877369, 569<	Cash paid for interest	(1, 583, 450)	
Cash received for interest on investments16,05439,650Cash paid for taxes(193,843)(14,575)Net cash used in operating activities(1.998,710)(1,315,551)Cash flows from investing activities:(1.908,710)(1,315,551)Cash flows from financing activities:(15,805,848)(18,019,809)Net cash used in investing activities:(15,805,848)(18,019,809)Cash flows from financing activities:(165,000)(274,315)Cash received for issuance of bonds(165,000)(274,315)Cash received from members(165,000)(274,315)Cash received from members(165,000)(274,315)Cash received from related company(14,1424,750,048Cash received from related company(14,1424,750,048Cash provided by financing activities:18,191,14419,318,530Net cash provided by financing activities:18,191,14419,318,530Net (decrease) increase in cash386,766(830)Cash at beginning of year27,20028,030Cash at end of year5 (2,616,078)(968,655)Adjustments to reconcile net loss to net cash57,27,389,569Net cash used in operating activities:97,031)(9,316)Decrease in accounts receivable customers(99,031)(9,316)Decrease in increase in accrued interest payable(14,728)(14,167)Increase in accounts receivable customers(99,031)(9,316)Decrease in increase in accrued interest payable(13,507)3,992<	Cash paid to suppliers		
Cash paid for taxes(193, 843)(14, 575)Net cash used in operating activities(1,998, 710)(1,319, 551)Cash flows from investing activities:Cash paid for utility plant in service and construction work in progress(15,805,948)(18,019,809)Net cash used in investing activities(15,805,848)(18,019,809)Cash flows from financing activities:(15,805,848)(18,019,809)Cash received for insuance of bonds Bond principal repayment(165,000)9,250,000Cash received from members(165,000)(274,315)Cash received from members51,415Cash received from netwriter for interest reinbursement51,415Cash advanced from related company8,713,9334,590,666Cash at baginning of year27,20028,030Cash at beginning of year27,20028,030Cash at end of year\$ (2,616,078)\$ (968,655)Adjustments to reconcile net loss to net cash used in operating activities:\$ (2,616,078)\$ (968,655)Adjustments to reconcile net loss to net cash used in operating activities:\$ (2,616,078)\$ (968,655)Adjustments to reconcile net loss to net cash used in operating activities:\$ (134,027)(192,640)Increase in accounts receivable customers (Decrease) increase in accrued interest payable (Decrease) increase in accrued interest payable (Decrease) increase in accrued interest receivable\$ (13,027)\$ (2,95,10)Increase in meter inventory Increase in accounts receivable customers (Decrease) in accrued interest receivable\$ (13,50,22)\$			
Net Cash used in operating activities(1,998,710)(1,319,551)Cash flows from investing activities: Cash paid for utility plant in service and construction work in progress(15,805,848)(18,019,809)Net cash used in investing activities: Cash received for insuance of bonds Bond principal repayment Cash paid for costs of insuing bonds Cash received from members Cash received from underwriter for interest reinbursement9,250,000Cash advanced from related company Cash received from contributions in aid of construction9,14,1424,750,048Cash advanced from contributions in aid of construction9,428,269970,206Net cash provided by financing activities:18,191,34419,338,530Net (decrease) increase in cash366,786(830)Cash at end of year27,20028,030Cash at end of year872,877389,569Met loss28,12523,642Augustments to reconcils net loss to net cash used in operating activities:872,877389,569Amortization of het loss to net cash used in operating activities:872,877389,569Amortization of debt issuance costs Amortization of debt issuance costs (134,027)(34,729)(34,326)Increase in accounts receivable customers (10ecrease) increase in accrued interest payable (27,795)(27,95)186,922Increase in metage in accounts receivable customers (134,027)(34,327)(32,964)Increase in metage in accrued interest receivable (27,95)(35,92)(36,95)Increase in interease in accrued interest receivable (27,95)<			
Cash flows from investing activities: Cash paid for utility plant in service and construction work in progress(15,805,848)(18,019,809)Net cash used in investing activities: Cash received for insuance of bonds Bond principal repayment Cash received from members9,250,000Cash paid for costs of issuing bonds Cash received from members(165,000)Cash vibdrawn from restricted funds Cash vibdrawn from restricted funds214,142Cash vibdrawn from restricted funds Cash vibdrawn from restricted funds Cash received from contributions in aid of construction9,428,269Net cash provided by financing activities: Net (decrease) increase in cash18,191,244Net (decrease) increase in cash366,786Cash at end of year\$ 413,986Pepreciation of net loss to net cash provided by operating activities: Depreciation and amortization Amoutization feet insuance costs Adjustments to reconcile net loss to net cash used in operating activities: Depreciation and amortization Amoutization feet insuance costs (22,616,078) \$ (968,655)Adjustments to reconcile net loss to net cash used in operating activities: Depreciation and amortization Amoutization feet insuance costs (22,616,078) \$ (968,655)Adjustments to reconcile net loss to net cash used in operating activities: Depreciation and amortization Increase in accounts receivable customers (124,027) (329,640)Increase in accounts receivable customers (Decrease) increase in accrued interest payable Increase in prepaid insurance (24,725) (36,029)Increase in prepaid insurance (140,027)Increase in prepaid insurance (143,507)Increase in in operati	Cubir puta for build	(1)5,045)	(14,575)
Cash paid for utility plant in service and construction work in progress(15,805,848)(18,019,809)Net cash used in investing activities(15,805,848)(18,019,809)Cash flows from financing activities: Cash received for issuance of bonds Bond principal repayment9,250,000Cash paid for costs of issuing bonds Cash received from members9,250,000Cash received from members Cash received from underwriter for interest relimbursement214,1424,750,048Cash received from contributions in aid of construction9,428,269970,206Net cash provided by financing activities:18,191,34419,338,530Net (decrease) increase in cash396,786(830)Cash at end of year\$ 413,98627,200Reconciliation of net loss to net cash provided by operating activities:872,877389,569Muttrating activities: Depreciation and amortization Increase in accounts receivable customers (134,027)(928,640)Mortization of debt issuance costs Adjustments to reconcile net loss to net cash used in operating activities:(134,027)(929,640)Increase in accounts receivable customers Increase in accounts receivable customers Increase in accounts receivable customers Increase in prepaid insurance (134,027)(13,30,05)Net cash used in operating activities99(13,67)Net cash used in operating activities99(13,67)Net cash used in operating activities(13,99,710)\$ (1,319,551)Net cash used in operating activities99(13,507)Net cash used in operating activities	Net cash used in operating activities	(1,998,710)	(1,319,551)
Cash paid for utility plant in service and construction work in progress(15,805,848)(18,019,809)Net cash used in investing activities(15,805,848)(18,019,809)Cash flows from financing activities: Cash received for issuance of bonds Bond principal repayment9,250,000Cash paid for costs of issuing bonds Cash received from members9,250,000Cash received from members Cash withdrawn from restricted funds Cash received from underwriter for interest reimbursement214,1424,750,048Cash received from contributions in aid of construction9,428,269970,206Net cash provided by financing activities: operating activities:18,191,14419,338,530Net (decrease) increase in cash386,786(830)Cash at end of year\$ 413,986\$ 27,200Reconciliation of net loss to net cash provided by operating activities: Net loss672,877389,569Adjustments to reconcile net loss to net cash used in operating activities: Depreciation and amortization Increase in accounts receivable customers (134,027)(928,655)Adjustments to reconcile net loss to net cash used in operating activities: Depreciation and amortization Increase in accounts receivable customers (134,027)(9,316)Increase in accounts receivable customers Increase in prepaid insurance Increase in prepaid insurance Increase in prepaid insurance Increase in prepaid insurance (134,027)\$ (1,319,551)Net cash used in operating activities\$ 99,031) (9,316)(9,316,030)Increase in invertory Increase in increase) Increase in increase in accrued intere	o the Characterization and the black		
and construction work in progress(15,805,848)(18,019,809)Net cash used in investing activities(15,805,848)(18,019,809)Cash flows from financing activities: Cash received for issuance of bonds Bond principal repayment(165,000)Cash precived from members(165,000)Cash received from members(165,000)Cash received from members510Cash received from netwriter for interest reimbursement51,415Cash advanced from contributions in aid of construction9,428,269Met cash provided by financing activities:18,191,344Net (decrease) increase in cash386,786Cash at end of year27,200Reconciliation of net loss to net cash used in operating activities:\$ (2,616,078) \$ (968,655)Adjustments to reconcile net loss to net cash used in operating activities:\$ (2,616,078) \$ (968,655)Adjustments to reconcile net loss to net cash used in operating activities:\$ (2,616,078) \$ (968,655)Adjustments to reconcile net loss to net cash used in operating activities:\$ (2,616,078) \$ (968,655)Adjustments to reconcile net loss to net cash used in operating activities:\$ (2,616,078) \$ (968,655)Adjustments to reconcile net loss to net cash used in operating activities:\$ (2,616,078) \$ (968,655)Adjustments to reconcile net loss to net cash used in operating activities:\$ (2,797) 389,569Anortization of debt issuance costs\$ (2,795) 186,922Active as in meter inventory Increase in accounts payable operations Decrease (increase) in accrued interest payable (13,007)\$ (1,319	-		
Net cash used in investing activities(15,805,848)(18,019,809)Cash flows from financing activities: Cash received for issuance of bonds Dond principal repayment9,250,000Cash received from members Cash received from underwriter for interest reimbursement214,1424,750,048Cash vanced from contributions in aid of construction9,428,269970,206Net cash provided by financing activities:18,191,34419,338,530Net cash provided by financing activities:18,191,34419,338,530Net (decrease) increase in cash386,786(830)Cash at end of year27,20028,030Reconciliation of net loss to net cash provided by operating activities:\$12,125Depreciation and amortization Adjustments to reconcile net loss to net cash used in operating activities:\$12,267Depreciation and amortization (Decrease) increase in accounts receivable customers (134,027)\$12,36,520Increase in accounts receivable customers (124,027)(99,031)(9,316)(Decrease) increase in accrued interest payable (12,795)\$13,652\$3,642AVUDC income(134,027)(929,640)Increase in accounts receivable customers (134,027)\$99,031)(9,316)(Decrease) increase in accrued interest payable (12,795)\$13,652Increase in meter inventory Increase in integrable operations Decrease (increase) in accrued interest receivable (13,507)\$1,939,559Net cash used in operating activities\$99,031)\$1,316,3251Net cash used in operating activities\$14,929,7100<			
Cash flows from financing activities: Cash received for issuance of bonds Bond principal repayment Cash paid for costs of issuing bonds Cash received from members Cash received from underwriter for interest relimbursement(165,000) (274,315) S10 Cash received from underwriter for interest relimbursementCash advanced from related company Cash received from contributions in aid of construction9,428,269 970,206Net cash provided by financing activities: Cash at beginning of year18,191,344 27,200Cash at end of year\$ 413,986 27,200Reconciliation of net loss to net cash used in operating activities: Depreciation and amortization AfUDC income\$ (2,616,078) (929,640)Increase in accounts receivable customers (Decrease) increase in accrued interest payable (Decrease) increase in accrued interest payable (134,027)(99,031) (929,640)Increase in meter inventory Increase in meter inventory Increase in accrued interest payable (134,027)(14,367) (34,369)Net cash used in operating activities\$ (1,998,710) (13,507)\$ (1,319,551)Net cash used in operating activities\$ (1,998,710) (\$ (1,319,551)\$ (1,319,551)	and construction work in progress	(15,805,848)	(18,019,809)
Cash received for issuance of bonds9,250,000Bond principal repayment(165,000)Cash paid for costs of issuing bonds(274,315)Cash received from members510Cash received from underwriter for214,142interest reinbursement51,415Cash advanced from contributions in aid9,428,269of construction9,428,269Net cash provided by financing activities:_18,191,344Increase in cash396,786Cash at beginning of year27,200Cash at end of year\$ 413,986Vectoring activities:\$ (2,616,078)Net cash norcile net loss to net cash\$ (2,616,078)Net cash at end of year\$ (2,616,078)Cash at end of debt issuance costs\$ (2,616,078)April Depreciation and amortization872,877April Depreciation and amortization872,877April Decrease in accounts receivable customers(99,031)(134,027)(922,640)Increase in accounts receivable customers(99,031)(9,031)(9,316)(Decrease) increase in accrued interest payable(2,755)10 recease in accounts payable operations99928,391Decrease (increase) in accrued interest receivable(134,027)(34,728)(14,367)(36,095)Increase in accounts payable operations99928,391Decrease (increase) in accrued interest receivable(13,507)3,998Net cash used in operating activities\$ (1,998,710)S (1,319,551)\$ (1,319,	Net cash used in investing activities	(15,805,848)	(18,019,809)
Cash received for issuance of bonds9,250,000Bond principal repayment(165,000)Cash paid for costs of issuing bonds(274,315)Cash received from members510Cash received from underwriter for214,142interest reinbursement51,415Cash advanced from contributions in aid9,428,269of construction9,428,269Net cash provided by financing activities:_18,191,344Increase in cash396,786Cash at beginning of year27,200Cash at end of year\$ 413,986Vectoring activities:\$ (2,616,078)Net cash norcile net loss to net cash\$ (2,616,078)Net cash at end of year\$ (2,616,078)Cash at end of debt issuance costs\$ (2,616,078)April Depreciation and amortization872,877April Depreciation and amortization872,877April Decrease in accounts receivable customers(99,031)(134,027)(922,640)Increase in accounts receivable customers(99,031)(9,031)(9,316)(Decrease) increase in accrued interest payable(2,755)10 recease in accounts payable operations99928,391Decrease (increase) in accrued interest receivable(134,027)(34,728)(14,367)(36,095)Increase in accounts payable operations99928,391Decrease (increase) in accrued interest receivable(13,507)3,998Net cash used in operating activities\$ (1,998,710)S (1,319,551)\$ (1,319,			
Bond principal repayment(165,000)Cash paid for costs of issuing bonds(274,315)Cash received from members510Cash withdrawn from restricted funds214,142Cash received from underwriter for51,415Cash advanced from related company8,713,933Cash received from contributions in aid9,428,269of construction9,428,269Net cash provided by financing activities:18,191,34419,338,510Net (decrease) increase in cash386,786Cash at beginning of year27,200Cash at end of year\$ 413,986Cash at end of year\$ (2,616,078)Perconciliation of net loss to net cash provided by operating activities:Net loss\$ (2,616,078)Adjustments to reconcile net loss to net cash used in operating activities:Depreciation and amortization872,877Amortization of debt issuance costs28,125AfUDC income(134,027)Increase in accounts receivable customers (Decrease) increase in accrued interest payable (2,795)Increase in accounts payable operations Decrease (increase) in accrued interest payable (2,795)Net cash used in operating activitiesMet cash used in operating activitiesSignalMet cash used in operating activitiesSignalCash at end of yearCash at end of yearCash at end of yearSignalCash at end of yearSignalCash at end of yearSignalCash at end of year <tr< td=""><td></td><td></td><td></td></tr<>			
Cash paid for costs of issuing bonds(274,315)Cash received from members510Cash withdrawn from restricted funds214,142Cash withdrawn from restricted funds214,142Cash withdrawn from restricted funds214,142Cash advanced from related company8,713,933Cash advanced from related company8,713,933AftDC9,428,269Of construction9,428,269Net cash provided by financing activities:18,191,344Net (decrease) increase in cash386,786Cash at beginning of year27,200Cash at end of year27,200Cash at end of year\$ (2,616,078) \$ (968,655)Adjustments to reconcile net loss to net cash872,877used in operating activities:872,877Depreciation and amortization872,877AFUDC income(134,027)Increase in accounts receivable customers(99,031)(9,9,031)(9,316)(Decrease) increase in accrued interest payable(2,795)Increase in meter inventory(34,728)Increase in accounts payable operations99928,391999Decrease (increase) in accrued interest payable(13,507)Astrose in accounts payable operations99928,391999Decrease (increase) in accrued interest receivable(13,507)Astrose in accounts payable operations99928,391999Decrease (increase) in accrued interest receivable(13,507)Astrose in prepaid insurance(13,507)			9,250,000
Cash received from members510Cash withdrawn from restricted funds214,1424,750,048Cash received from underwriter for interest reimbursement51,415Cash advanced from related company8,713,9334,550,666Cash received from contributions in aid of construction9,428,269970,206Net cash provided by financing activities:18,191,34419,338,530Net (decrease) increase in cash386,786(830)Cash at beginning of year27,20028,030Cash at end of year\$ 413,986\$ 27,200Reconciliation of net loss to net cash provided by operating activities:\$ (2,616,078)\$ (968,655)Adjustments to reconcile net loss to net cash used in operating activities:\$ 214,142(9,389,569Depreciation and amortization\$ 72,877389,569Amoutization of debt issuance costs28,12523,642AFUDC income(134,027)(929,640)Increase in accounts receivable customers(99,031)(9,316)(Decrease) increase in accrued interest payable(2,795)186,922Increase in accounts payable operations99928,391Decrease (increase) in accrued interest receivable(13,507)3,998Net cash used in operating activities\$ (1,998,710)\$ (1,319,551)The accompanying notes are an integral		(165,000)	
Cash withdrawn from restricted funds214,1424,750,048Cash received from underwriter for interest reimbursement51,415Cash advanced from related company8,713,9334,590,666Cash received from contributions in aid of construction9,428,269970,206Net cash provided by financing activities:18,191,34419,338,530Net (decrease) increase in cash386,786(830)Cash at beginning of year27,20028,030Cash at end of year\$ 413,98627,200Reconciliation of net loss to net cash provided by operating activities: Net loss\$ (2,616,078)\$ (968,655)Adjustments to reconcile net loss to net cash used in operating activities: Depreciation and amortization (Decrease) increase in accounts receivable customers (Decrease) increase in accrued interest payable (Decrease) increase in accrued interest payable (Decrease) in prepaid insurance (134,027)(9,316) (9,316) (9,316)Increase in accounts payable operations Decrease (increase) in accrued interest receivable (13,507)999 3,998Net cash used in operating activities Increase in accounts payable operations Decrease (increase) in accrued interest receivable (13,507)\$ (1,319,551)Net cash used in operating activities\$ (1,998,710) \$ (1,319,551)\$ (1,319,551)			(274,315)
Cash received from underwriter for interest reimbursement51,415Cash advanced from related company8,713,933Cash received from contributions in aid9,428,269of construction9,428,269Net cash provided by financing activities:18,191,344Net cash provided by financing activities:18,191,344Net (decrease) increase in cash386,786Cash at beginning of year27,200Cash at end of year\$ 413,986Reconciliation of net loss to net cash provided by operating activities:Net loss\$ (2,616,078)Adjustments to reconcile net loss to net cash used in operating activities:Depreciation and amortization872,877ApruDC income(134,027)Increase in accounts receivable customers (124,728)(Decrease) increase in accrued interest payable (1crease in prepaid insurance (134,027)Increase in accounts payable operations (1crease in accounts payable operations (1crease in accounts payable operations (13,507)Net cash used in operating activities (1,319,551)Net cash used in operating activities (11,319,551)Net cash used in operating activitiesThe accompanying notes are an integral	Cash received from members		510
Cash received from underwriter for interest reimbursement51,415Cash advanced from contributions in aid5,713,933Of construction9,428,269Net cash provided by financing activities:18,191,34419,338,530Net (decrease) increase in cash306,786Cash at beginning of year27,200Cash at end of year\$ 413,986Cash at end of year\$ (2,616,078)Net loss\$ (2,616,078)Net loss\$ (2,616,078)Adjustments to reconcile net loss to net cash used in operating activities:Depreciation and amortization672,877Aprox (134,027)(929,640)Increase in accounts receivable customers(99,031)(Decrease) increase in accrued interest payable(2,795)Increase in meter inventory(34,728)(14,367)(14,367)Increase in accounts payable operations99928,391999Decrease (increase) in accrued interest receivable(33,095)Increase in accounts payable operations999Seconds (13,507)3,998Net cash used in operating activities(1,998,710)Seconds (13,507)3,998Net cash used in operating activities(1,998,710)The accompanying notes are an integral	Cash withdrawn from restricted funds	214,142	4,750,048
Cash advanced from related company Cash received from contributions in aid of construction8,713,9334,590,666Cash received from contributions in aid of construction9,428,269970,206Net cash provided by financing activities: Net (decrease) increase in cash18,191,34419,338,530Cash at beginning of year27,20028,030Cash at end of year\$ 413,986\$ 27,200Reconciliation of net loss to net cash provided by operating activities: Net loss\$ (2,616,078)\$ (968,655)Adjustments to reconcile net loss to net cash used in operating activities: Depreciation and amortization AFUDC income872,877 (14,367)389,569 (2,795)Increase in accounts receivable customers (Decrease) increase in accrued interest payable (Decrease) in crease in accrued interest payable (2,795)(14,367) (14,367)Increase in meter inventory Decrease (increase) in accrued interest receivable (13,507)(14,367) (14,367)Net cash used in operating activities (Increase in accounts payable operations Decrease (increase) in accrued interest receivable (13,507)\$ (1,319,551)Net cash used in operating activities\$ (1,998,710) (1,319,551)\$ (1,319,551)The accompanying notes are an integral	Cash received from underwriter for		
Cash advanced from related company Cash received from contributions in aid of construction8,713,9334,590,666Net cash provided by financing activities:18,191,34419,338,530Net (decrease) increase in cash386,786(830)Cash at beginning of year27,20028,030Cash at end of year\$ 413,98627,200Reconciliation of net loss to net cash provided by operating activities:\$ (2,616,078)\$ (968,655)Adjustments to reconcile net loss to net cash used in operating activities:872,877389,569Depreciation and amortization (Decrease) increase in accounts receivable customers (Decrease) increase in accounts receivable customers (Decrease) increase in accounts payable operations Decrease in meter inventory Increase in meter inventory Decrease (increase) in accrued interest receivable Decrease (increase) in accrued interest receivable (34,728)(14,367)Net cash used in operating activities (134,007)99926,391Decrease (increase) in accrued interest receivable (134,507)3,998Net cash used in operating activities (134,507)\$ (1,319,551)The accompanying notes are an integral	interest reimbursement		51,415
Cash received from contributions in aid of construction9,428,269970,206Net cash provided by financing activities:18,191,34419,338,530Net (decrease) increase in cash386,786(830)Cash at beginning of year27,20028,030Cash at end of year\$ 413,986\$ 27,200Reconciliation of net loss to net cash provided by operating activities: Net loss\$ (2,616,078)\$ (968,655)Adjustments to reconcile net loss to net cash used in operating activities: Depreciation and amortization872,877389,569Amortization of debt issuance costs28,12523,642AFUDC income(134,027)(929,640)Increase in accounts receivable customers (Decrease) increase in accrued interest payable Increase in meter inventory Increase in accounts payable operations Decrease (increase) in accrued interest receivable(34,728)(14,367)Net cash used in operating activities Decrease (increase) in accrued interest receivable Increase in accounts payable operations Decrease (increase) in accrued interest receivable99928,391Decrease (increase) in accrued interest receivable Increase (increase) in accrued interest receivable(13,507)3,998Net cash used in operating activities\$ (1,998,710)\$ (1,319,551)The accompanying notes are an integral	Cash advanced from related company	8,713,933	
Net cash provided by financing activities:18.191.34419.338.530Net (decrease) increase in cash386,786(830)Cash at beginning of year27,20028,030Cash at end of year\$ 413,986\$ 27,200Reconciliation of net loss to net cash provided by operating activities:\$ (2,616,078)\$ (968,655)Adjustments to reconcile net loss to net cash used in operating activities:\$ (2,616,078)\$ (968,655)Adjustments to reconcile net loss to net cash used in operating activities:\$ 72,877389,569Amortization of debt issuance costs872,877389,569Amortization of debt issuance costs(134,027)(929,640)Increase in accounts receivable customers (Decrease) increase in accrued interest payable (2,795)(14,367)Increase in meter inventory Decrease (increase) in accrued interest receivable(545) (30,095)(3,095)Increase in accounts payable operations Decrease (increase) in accrued interest receivable99 (28,39128,391 (31,507)Net cash used in operating activities\$ (1,998,710)\$ (1,319,551)The accompanying notes are an integral\$ (1,319,551)		, , , ,	-,,
Net (decrease) increase in cash386,786(830)Cash at beginning of year27,20028,030Cash at end of year\$ 413,986\$ 27,200Reconciliation of net loss to net cash provided by operating activities: Net loss\$ (2,616,078)\$ (968,655)Adjustments to reconcile net loss to net cash used in operating activities: Depreciation and amortization Amortization of debt issuance costs\$ (2,616,078)\$ (968,655)Adjustments to reconcile net loss to net cash used in operating activities: Depreciation and amortization Amortization of debt issuance costs\$ 872,877389,569Amortization of debt issuance costs28,12523,642AFUDC income(134,027)(929,640)Increase in accounts receivable customers (Decrease) increase in accrued interest payable (Decrease) in meter inventory Increase in meter inventory (34,728)(14,367)Increase in accounts payable operations (99) Decrease (increase) in accrued interest receivable (13,507)\$ (1,319,551)Net cash used in operating activities\$ (1,998,710)\$ (1,319,551)The accompanying notes are an integral\$ (1,319,551)		9,428,269	970,206
Net (decrease) increase in cash386,786(830)Cash at beginning of year27,20028,030Cash at end of year\$ 413,986\$ 27,200Reconciliation of net loss to net cash provided by operating activities: Net loss\$ (2,616,078)\$ (968,655)Adjustments to reconcile net loss to net cash used in operating activities: Depreciation and amortization Amortization of debt issuance costs\$ (2,616,078)\$ (968,655)Adjustments to reconcile net loss to net cash used in operating activities: Depreciation and amortization Amortization of debt issuance costs\$ 872,877389,569Amortization of debt issuance costs28,12523,642AFUDC income(134,027)(929,640)Increase in accounts receivable customers (Decrease) increase in accrued interest payable (Decrease) in meter inventory Increase in meter inventory (34,728)(14,367)Increase in accounts payable operations (99) Decrease (increase) in accrued interest receivable (13,507)\$ (1,319,551)Net cash used in operating activities\$ (1,998,710)\$ (1,319,551)The accompanying notes are an integral\$ (1,319,551)			
Cash at beginning of year27,20028,030Cash at end of year\$ 413,986\$ 27,200Reconciliation of net loss to net cash provided by operating activities: Net loss\$ (2,616,078)\$ (968,655)Adjustments to reconcile net loss to net cash used in operating activities: Depreciation and amortization Amortization of debt issuance costs AFUDC income\$ 72,877389,569Increase in accounts receivable customers (Decrease) increase in accrued interest payable Increase in prepaid insurance Increase in accounts payable operations Decrease (increase) in accrued interest receivable(34,728) (14,367) (14,367) (30,095)(9,316) (9,316) (9,316) (9,316) (9,316) (9,316) (14,367) (14,367) (14,367) (13,507)\$ (1,319,551)Net cash used in operating activities\$ (1,998,710) \$ (1,319,551)\$ (1,319,551)\$ (1,319,551)	Net cash provided by financing activities:	18,191,344	19,338,530
Cash at end of year\$ 413,986\$ 27,200Reconciliation of net loss to net cash provided by operating activities: Net loss\$ (2,616,078)\$ (968,655)Adjustments to reconcile net loss to net cash used in operating activities: Depreciation and amortization\$ 72,877389,569Amortization of debt issuance costs28,12523,642AFUDC income(134,027)(929,640)Increase in accounts receivable customers (Decrease) increase in accrued interest payable (Decrease) in accrued interest payable (10,728)(14,367)Increase in prepaid insurance (10,728)(14,367)Increase in accounts payable operations Decrease (increase) in accrued interest receivable(13,507)Net cash used in operating activities\$ (1,998,710)The accompanying notes are an integral	Net (decrease) increase in cash	386,786	(830)
Reconciliation of net loss to net cash provided by operating activities: Net loss\$ (2,616,078)\$ (968,655)Adjustments to reconcile net loss to net cash used in operating activities: Depreciation and amortization\$ 72,877389,569Amortization of debt issuance costs28,12523,642AFUDC income(134,027)(929,640)Increase in accounts receivable customers(99,031)(9,316)(Decrease) increase in accrued interest payable(2,795)186,922Increase in prepaid insurance(34,728)(14,367)Increase in accounts payable operations99928,391Decrease (increase) in accrued interest receivable(13,507)3,998Net cash used in operating activities\$ (1,998,710)\$ (1,319,551)The accompanying notes are an integral	Cash at beginning of year	27,200	28,030
operating activities: Net loss\$ (2,616,078) \$ (968,655)Adjustments to reconcile net loss to net cash used in operating activities: Depreciation and amortization872,877389,569Amortization of debt issuance costs28,12523,642AFUDC income(134,027)(929,640)Increase in accounts receivable customers (Decrease) increase in accrued interest payable Increase in meter inventory Increase in prepaid insurance Decrease (increase) in accrued interest receivable(34,728)Increase in accounts payable operations Decrease (increase) in accrued interest receivable999 (13,507)28,391 (14,367)Net cash used in operating activities\$ (1,998,710)\$ (1,319,551)The accompanying notes are an integral\$ (1,998,710)\$ (1,319,551)	Cash at end of year	\$ 413,986	\$ 27,200
operating activities: Net loss\$ (2,616,078) \$ (968,655)Adjustments to reconcile net loss to net cash used in operating activities: Depreciation and amortization872,877389,569Amortization of debt issuance costs28,12523,642AFUDC income(134,027)(929,640)Increase in accounts receivable customers (Decrease) increase in accrued interest payable Increase in meter inventory Increase in prepaid insurance Decrease (increase) in accrued interest receivable(34,728)Increase in accounts payable operations Decrease (increase) in accrued interest receivable999 (13,507)28,391 (14,367)Net cash used in operating activities\$ (1,998,710)\$ (1,319,551)The accompanying notes are an integral\$ (1,998,710)\$ (1,319,551)			
Net loss\$ (2,616,078)\$ (968,655)Adjustments to reconcile net loss to net cash used in operating activities: Depreciation and amortization872,877389,569Amortization of debt issuance costs28,12523,642AFUDC income(134,027)(929,640)Increase in accounts receivable customers (Decrease) increase in accrued interest payable Increase in meter inventory Increase in prepaid insurance Decrease (increase) in accrued interest receivable(34,728)Increase in accounts payable operations Decrease (increase) in accrued interest receivable99928,391Net cash used in operating activities\$ (1,998,710)\$ (1,319,551)The accompanying notes are an integral11			
Adjustments to reconcile net loss to net cash used in operating activities: Depreciation and amortization872,877389,569Amortization of debt issuance costs28,12523,642AFUDC income(134,027)(929,640)Increase in accounts receivable customers(99,031)(9,316)(Decrease) increase in accrued interest payable(2,795)186,922Increase in meter inventory(34,728)(14,367)Increase in prepaid insurance(545)(30,095)Increase in accounts payable operations99928,391Decrease (increase) in accrued interest receivable(13,507)3,998Net cash used in operating activities\$ (1,998,710)\$ (1,319,551)The accompanying notes are an integral	•		
used in operating activities:872,877389,569Amortization of debt issuance costs28,12523,642AFUDC income(134,027)(929,640)Increase in accounts receivable customers(99,031)(9,316)(Decrease) increase in accrued interest payable(2,795)186,922Increase in meter inventory(34,728)(14,367)Increase in prepaid insurance(545)(30,095)Increase in accounts payable operations99928,391Decrease (increase) in accrued interest receivable(13,507)3,998Net cash used in operating activities\$ (1,998,710)\$ (1,319,551)The accompanying notes are an integral		\$ (2,616,078)	\$ (968,655)
Amortization of debt issuance costs28,12523,642AFUDC income(134,027)(929,640)Increase in accounts receivable customers(99,031)(9,316)(Decrease) increase in accrued interest payable(2,795)186,922Increase in meter inventory(34,728)(14,367)Increase in prepaid insurance(545)(30,095)Increase in accounts payable operations99928,391Decrease (increase) in accrued interest receivable(13,507)3,998Net cash used in operating activities\$ (1,998,710)\$ (1,319,551)The accompanying notes are an integral			
Amortization of debt issuance costs28,12523,642AFUDC income(134,027)(929,640)Increase in accounts receivable customers(99,031)(9,316)(Decrease) increase in accrued interest payable(2,795)186,922Increase in meter inventory(34,728)(14,367)Increase in prepaid insurance(545)(30,095)Increase in accounts payable operations99928,391Decrease (increase) in accrued interest receivable(13,507)3,998Net cash used in operating activities\$ (1,998,710)\$ (1,319,551)The accompanying notes are an integral	-	872,877	389,569
AFUDC income(134,027)(929,640)Increase in accounts receivable customers(99,031)(9,316)(Decrease) increase in accrued interest payable(2,795)186,922Increase in meter inventory(34,728)(14,367)Increase in prepaid insurance(545)(30,095)Increase in accounts payable operations99928,391Decrease (increase) in accrued interest receivable(13,507)3,998Net cash used in operating activities\$ (1,998,710)\$ (1,319,551)The accompanying notes are an integral	Amortization of debt issuance costs	28,125	23,642
(Decrease) increase in accrued interest payable(2,795)186,922Increase in meter inventory(34,728)(14,367)Increase in prepaid insurance(545)(30,095)Increase in accounts payable operations99928,391Decrease (increase) in accrued interest receivable(13,507)3,998Net cash used in operating activities\$ (1,998,710)\$ (1,319,551)The accompanying notes are an integral	AFUDC income		
(Decrease) increase in accrued interest payable(2,795)186,922Increase in meter inventory(34,728)(14,367)Increase in prepaid insurance(545)(30,095)Increase in accounts payable operations99928,391Decrease (increase) in accrued interest receivable(13,507)3,998Net cash used in operating activities\$ (1,998,710)\$ (1,319,551)The accompanying notes are an integral	Increase in accounts receivable suctores	(00, 000)	10 000
Increase in meter inventory(34,728)(14,367)Increase in prepaid insurance(545)(30,095)Increase in accounts payable operations99928,391Decrease (increase) in accrued interest receivable(13,507)3,998Net cash used in operating activities\$ (1,998,710)\$ (1,319,551)The accompanying notes are an integral			
Increase in prepaid insurance (545) (30,095) Increase in accounts payable operations 999 28,391 Decrease (increase) in accrued interest receivable (13,507) 3,998 Net cash used in operating activities \$ (1,998,710) \$ (1,319,551) The accompanying notes are an integral			-
Increase in accounts payable operations99928,391Decrease (increase) in accrued interest receivable(13,507)3,998Net cash used in operating activities\$ (1,998,710)\$ (1,319,551)The accompanying notes are an integral	*		
Decrease (increase) in accrued interest receivable (13,507) 3,998 Net cash used in operating activities \$ (1,998,710) \$ (1,319,551) The accompanying notes are an integral			
Net cash used in operating activities \$ (1,998,710) \$ (1,319,551) The accompanying notes are an integral		999	
The accompanying notes are an integral	Decrease (increase) in accrued interest receivable	(13,507)	3,998
	Net cash used in operating activities	\$ (1,998,710)	\$ (1,319,551)
	The accompanying notes are an in part of these financial states		

The accompanying notes are an integral part of these financial statements

#### North Sumter Utility Company, L.L.C. Notes to the Financial Statements December 31, 2004

#### Note 1 - Organization:

North Sumter Utility Company, L.L.C. (The Company) was organized in 2001 and began operations in 2002. The Company provides water and wastewater utility services within its service territory to the residents of The Villages of Lake-Sumter, Inc. (The Villages). The Company and The Villages are under common control and are related parties. At December 31, 2004, The Company has 3,063 water and 3,033 wastewater customers.

The Company is regulated by the Florida Public Service Commission, (PSC) which establishes the rates and other charges The Company is permitted to bill its customers.

#### Note 2 - Summary of significant accounting policies:

A summary of the major accounting and reporting policies followed by The Company in the preparation of the accompanying financial statements is set forth below:

#### A. <u>Regulatory authority</u>

The accounting records of The Company are maintained in accordance with the Uniform System of Accounts prescribed by the National Association of Regulatory Utility Commissioners, as adopted by the Florida Public Service Commission, and conform in all material respects to generally accepted accounting principles.

#### B. <u>Utility plant</u>

Utility plant constructed by The Company is recorded at the original cost of construction. Such cost includes labor, materials, and indirect charges, such as engineering. In addition, The Company capitalizes interest costs on borrowings used for the construction of utility plant at the rate approved by the PSC, which was 7.99 percent in 2003 and 2004.

Water distribution lines and wastewater collection lines are purchased from The Villages. These lines are recorded at the cost to that Company.

For financial reporting purposes, depreciation of utility plant is computed on a straight-line method using estimated average service lives ranging from 5 to 45 years.

The cost of repairs and maintenance is charged to expense while the cost of renewals and betterments is capitalized. When assets are retired or otherwise disposed of, the original cost of such assets and the related cost of removal, less salvage, are charged to accumulated depreciation.

## Note 2 - Summary of significant accounting policies (continued):

#### C <u>Income taxes</u>

£

The Company is treated as a partnership for federal income tax purposes and does not incur income taxes. Instead, its earnings and losses are included in the personal returns of the members and taxed depending on their personal tax situations. The financial statements do not reflect a provision for income taxes.

#### D Short-term, long-term, and restricted investments

Investments consist primarily of money market accounts and United States government obligations. Investments in debt and equity securities are classified and accounted for as securities available for sale and as such they are reported at fair market value with unrealized gains and losses, if any, reported separately in the members' equity section of the balance sheet.

#### E. <u>Contributions in aid of construction</u>

Contributions in aid of construction (CIAC) consist of service availability charges required to connect to the water or wastewater system. CIAC is amortized using the straight-line method over the useful lives of the related assets and recorded as a reduction of utility plant depreciation expense.

#### F. <u>Revenue</u>

The Company bills for services on a monthly cycle basis and accrues for services rendered but unbilled based on estimated usage from the latest billing to the end of the month.

#### G. Deferred charges

Debt issuance costs are amortized over the life of the related debt using the interest method.

#### H <u>Cash equivalents</u>

The Company considers all highly liquid investments with a maturity of three months or less when acquired to be cash equivalents.

#### I. <u>Use of estimates</u>

The preparation of financial statements in conformity with generally accepted accounting principles requires management to make estimates and assumptions that affect the reported amounts of assets and liabilities and disclosure of contingent assets and liabilities at the date of the financial statements, and the reported amount of revenue and expenses during the reporting period. Actual results could differ from these estimates.

#### Note 3 - Utility plant in service:

1 K

Utility plant in service consisted of the following at December 31:

	2004	2003
Water plant and distribution lines	\$7,993,635	\$ 4,612,163
Wastewater treatment plant and collection lines	24,599,959	17,362,791
Land	149,996	149,996
	32,743,590	22,124,950
Accumulated depreciation	(1,348,914)	(397.275)
	<u>\$ 31,394,676</u>	\$ 21,727,675

At December 31, 2004 Construction Work In Process (CWIP) totaled \$9,197,688 and consisted of collection and distribution lines. At December 31, 2003 CWIP totaled \$3,505,996 inclusive of lines and the water and wastewater plants.

Capitalized interest totaled \$134,027 in 2004 and \$929,640 in 2003.

Note 4 - Restricted funds:

The Company's restricted funds at December 31, are invested in U.S. Government Money Market Funds and held by the Bond Trustee. These investments are restricted for the following purposes:

	 2004	 2003
Interest reserve	\$ 409,058	\$ 650,108
Principal reserve	1,867,582	1,852,765
Redemption reserve	 68,806	 41,250
	\$ 2,345,446	\$ 2,544,123

#### Note 5 - Long-term debt:

Long-term debt consisted of the following at December 3	1,	
	2004	2003
2002 Series Industrial Development Revenue Bonds at an annual interest rate of 6.8%, payable through October 2032.	\$ 13,735,000	\$ 13,900,000
2003 Series Industrial Development Revenue Bonds at an annual interest rate of 6.9%, payable through October		
2034.	9,250,000	9,250,000
	22,985,000	23,150,000
Amount due in one year	275,000	165,000
Amount due after one year	\$ 22,710,000	\$ 22,985,000

All Company assets, revenue, and receipts are pledged as collateral under the mortgage indenture of the Industrial Development Revenue Bonds. The Villages of Lake Sumter, Inc., a developer and affiliated company, has entered into a Payment Agreement with the Trustee under the indenture and an Operating Expense Agreement with The Company, which are collectively referred to as the Guaranty. Under the Payment Agreement, the Developer has guaranteed the payment of deficits of principal, premium, and interest on the Bonds and any amounts necessary to satisfy the Reserve Fund Requirement. Pursuant to the Operating Expense Payment Agreement, the Developer has guaranteed the payment of operational deficits of the Utility.

The principal maturities of long-term debt outstanding at December 31, 2004, are as follows:

2005	\$ 275,000
2006	290,000
2007	315,000
2008	335,000
2009	360,000
Thereafter	21,410,000

#### \$22,985,000

The Series 2002 and 2003 Bonds maturing on or after October 1, 2009 are subject to optional redemption upon the exercise by The Company of its election to prepay all or a part of the loan installments, pursuant to the Loan Agreement in whole on any date and in part on any interest payment date, at the redemption price of 100 percent plus accrued interest from the most recent interest payment date to the redemption date.

#### Note 6 - Related party transactions:

The Company has entered into an operating agreement with The Villages. Members of The Company are stockholders and/or employees of The Villages. The Villages provide management and accounting services to The Company in the form of customer billing and general financial record-keeping. Total expense under this agreement was \$88,520 in 2004 and \$1,285 in 2003 and was based on customer count. As explained in Note 5, The Villages has also entered into an Operating Expense Agreement with The Company guaranteeing the payment of its operations deficits.

The Villages is developing a retirement community known as The Villages. The Company's utility service area includes a portion of this development. As The Villages completes its water distribution and wastewater collection systems, they are sold to The Company. During 2004, \$8,705,333 of lines were purchased by The Company from The Villages. During 2003, \$7,997,481 of lines were purchased by The Company from The Villages.

One of the members of The Company is also a member of a law firm advising The Company. During 2004 and 2003 legal fees of \$3,498 and \$26,111 were paid to this firm, respectively.

During 2004 and 2003 The Villages was a customer of The Company and purchased water and wastewater services totaling \$164,646 and \$6,253, respectively.

During 2004 and 2003 The Villages paid contributions in aid of construction fees to The Company totaling \$2,574,946 and \$435,662, respectively.

# EXHIBIT "B"

£ #

LETTER FROM THE VILLAGES REGARDING FINANCIAL SUPPORT



Accounting

1020 Lake Sumter Landing • The Villages, Florida 3216 352-753-6270 • FAX: 352-753-6253

March 18, 2005

Florida Public Service Commission 2540 Shumard Oak Boulevard Tallahassee, FL 32399-0850

Reference: North Sumter Utility Company, L.L.C.

Dear Sir,

North Sumter Utility Company, L.L.C. ("NSU") has filed and received its original water and wastewater utility certificates. NSU is currently filing for an extension of its service territory. NSU is an affiliate of The Villages of Lake-Sumter, Inc. ("The Villages") through common ownership. The Villages is a real estate developer that will develop the property upon which NSU is proposing to extend providing water and sewer utilities.

The purpose of this letter is to inform you that The Villages will make the financial and operating commitment necessary for NSU to be successful in providing water and wastewater facilities to the residents of The Villages development within the existing NSU service territory and the expansion service territory. I have enclosed a copy of the December 31, 2004 financial statement for The Villages. The Villages has the ability to provide the financial support and operating support necessary for NSU to be successful.

Please contact me should you have any questions.

Very truly yours,

John F. Wise

Vice President Finance

JFW/lct L0145

### THE VILLAGES OF LAKE-SUMTER, INC. CONSOLIDATED BALANCE SHEETS DECEMBER 31,2004 AND 2003 (See accompanying review report of KPMG LLP)

4 E

ASSETS	2004	2003
Current Assets:		
Cash and cash equivalents	\$ 66,381,664	29,566,479
Restricted cash	4,261,792	5,350,358
Accounts and notes receivable, less allowance		
for doubtful accounts of \$714,250 in 2004 and		
\$786,000 in 2003	12,162,322	7,454,842
Inventories	327,590,845	272,716,697
Prepaid expenses	786,347	422,947
Total current assets	411,182,970	315,511,323
Property, plant and equipment, net of accumulated		
depreciation	475,553,535	332,268,675
Restricted funds held by Trustee for capital		
projects and repayment of debt	5,573,236	20,169,662
Land held for future development and sale	50,221,560	34,778,437
Due from affiliates	22,742,477	11,115,203
Other assets	31,315,538	24,335,278
	\$996,589,316	738,178,578
	Ş990,509,510	
LIABILITIES AND SHAREHOLDERS' EQUITY		
Current Liabilities:		
Customer deposits	42,184,010	35,537,856
Accounts payable	24,382,791	29,357,772
Accrued expenses	10,141,176	17,983,618
Unearned revenues	7,170,815	5,446,142
Due to affiliates	4,259,668	5,911,893
Other current liabilities	107,424,705	72,591,813
Current installments of long-term debt	16,811,919	12,127,589
Total current liabilities	212,375,084	178,956,683
	<u> </u>	
	010 000 000	100 000 000
Long-term debt, less current installments	212,260,655	187,756,726
Shareholders' Equity:		
Common stock:		
Voting - \$100 par value, 100 shares		
authorized, 50.84 shares issued	5,084	5,084
Non-Voting - \$100 par value, 5,000 shares	-,	
authorized issued and outstanding	500,000	500,000
Additional paid-in capital	38,032,319	25,904,587
Retained earnings	540,243,507	351,882,831
Less 29.68 shares of treasury stock, at cost	(6,827,333)	(6,827,333)
Total shareholders' equity	571,953,577	371,465,169
	\$996,589,316	738,178,578

Commitments and contingencies (Notes 4 and 8)

# EXHIBIT "C"

i 4

# LETTER FROM CARLTON FIELDS REGARDING CONSISTENCY WITH SUMTER COUNTY COMPREHENSIVE PLAN

MIAMI ORLANDO ST. PETERSBURG

ATLANTA

TALLAHASSEE

TAMPA WEST PALM BEACH

ATTORNEYS AT LAW

Jackson E. Sullivan, AICP Senior Governmental Consultant jsullivan@carltonfields.com

Carlton Fields

215 S. Monroe Street, Suite 500 Tallahassee, Florida 32301-1866 P.O. Drawer 190 Tallahassee, Florida 32302-0190

850.224.1585 850.222.0398 fax www.carltonfields.com

VIA U.S. MAIL

March 14, 2005

John Arnett, III Vice-President The Villages of Lake-Sumter, Inc. 1071 Canal Street The Villages, Florida 32162

# **Re:** Consistency of PSC Application for North Sumter Utility Company Service Area with Sumter County Comprehensive Plan

Dear Mr. Arnett:

I have reviewed the map of areas I through L to be included in NSU's PSC application to provide water and sewer service to an area between of CR 466 and CR 466A in Sumter County relative to consistency with the Comprehensive Plan for Sumter County.

The Sumter County Comprehensive has been approved by the Department of Community Affairs pursuant to Section 163.3177, F.S. and Chapter 9J-5, F.A.C. and found to be consistent with State statutes, the State Comprehensive Plan and the Withlacoochee Strategic Regional Policy Plan. I have also reviewed the Future Land Use element and the Sanitary Sewer and Potable Water sub-elements of the Sumter County Comprehensive Plan dealing with water and sewer utilities and to the best of my knowledge, the provision of water and sewer service as described in the PSC application is consistent with the goals, objectives and policies of the Sumter County Comprehensive Plan.

If I can provide you with additional information, please don't hesitate to contact me.

Sincerely

Willion G. Sullid-

Jackson E. Sullivan, AICP Senior Governmental Consultant

JES/bno

TAL#539887.1

# EXHIBIT "D"

1

EVIDENCE OF LAND OWNERSHIP

THIS INSTRUMENT PREPARED BY/GETURN TO: Steven M. Roy/jac. McLin & Burnsed P.A. P.O. Box 1299 The Villages, Florida 32159

Parcel Identification No.

3.00

.70

21.00 DOC 6.00 CC.

# WARRANTY DEED

30.70 THIS INDENTURE made this day of April, 2004, between THE VILLAGES OF LAKE-SUMTER, INC, a Florida corporation whose address is 1100 Main Street, The Villages, Florida 32159, Grantor, and North Sumter Utility Company, LLC, whose address is 1100 Main Street, The Villages, Florida 32159, Grantee,

WITNESSETH, that said Grantor, for and in consideration of the sum of TEN AND NO/100 DOLLARS (\$10.00), and other good and valuable considerations to said Grantor in hand paid by Grantee, the receipt whereof is hereby acknowledged, has granted, bargained and sold to the said Grantee, and Grantee's heirs and assigns forever, the property described in attached Exhibit "A", situate and being in Sumter County, Florida:

Subject to restrictions, reservations, easements and limitations of record, if any, provided that this shall not serve to reimpose same, zoning ordinances, and taxes for the current year and subsequent years. Said Grantor does hereby fully warrant the title to said land, and will defend that same against the lawful claims of all persons whomsoever.

"Grantor" and "Grantee" are used for singular or plural, as context requires.

IN WITNESS WHEREOF, the Grantor has hereunto set Grantor's hand and seal the day and year first above written.

Signed, sealed and delivered

in our presen

Doris A. Parón Printed Name

Printed Name

## **STATE OF FLORIDA COUNTY OF LAKE**

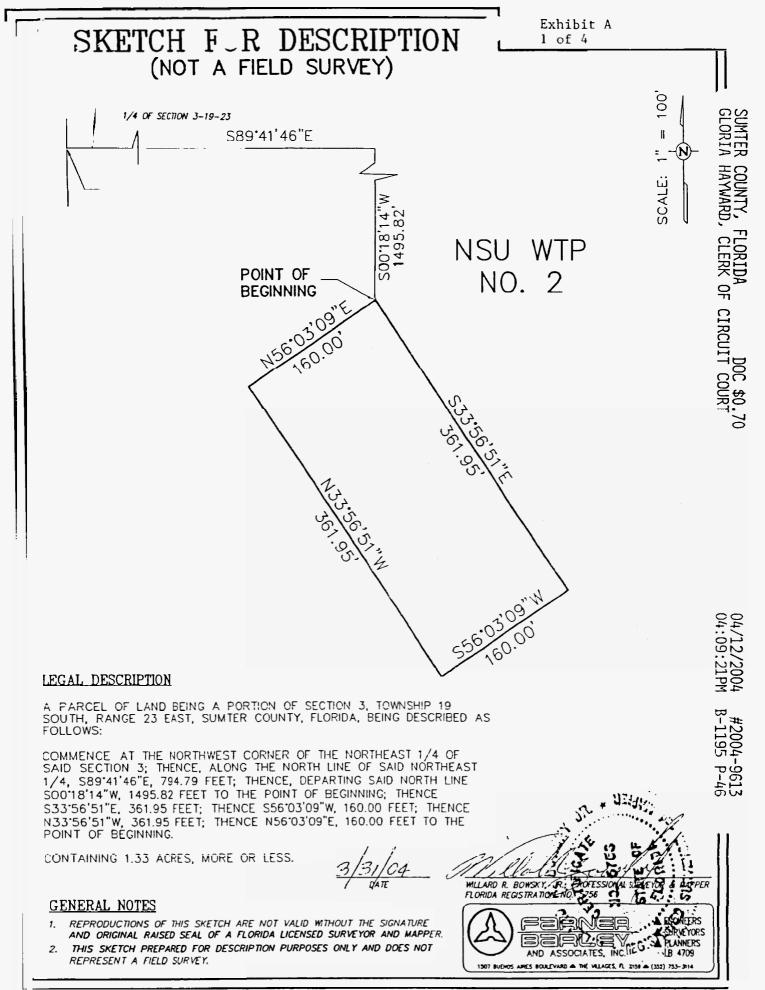
The foregoing instrument was acknowledged before me this day of April, 2004, Martin L. Dzuro, the Vice President of and on behalf of The Villages of Lake-Sumter, Inc., a Florida corporation for the purposes expressed herein, who did not take an oath.

A VARA.

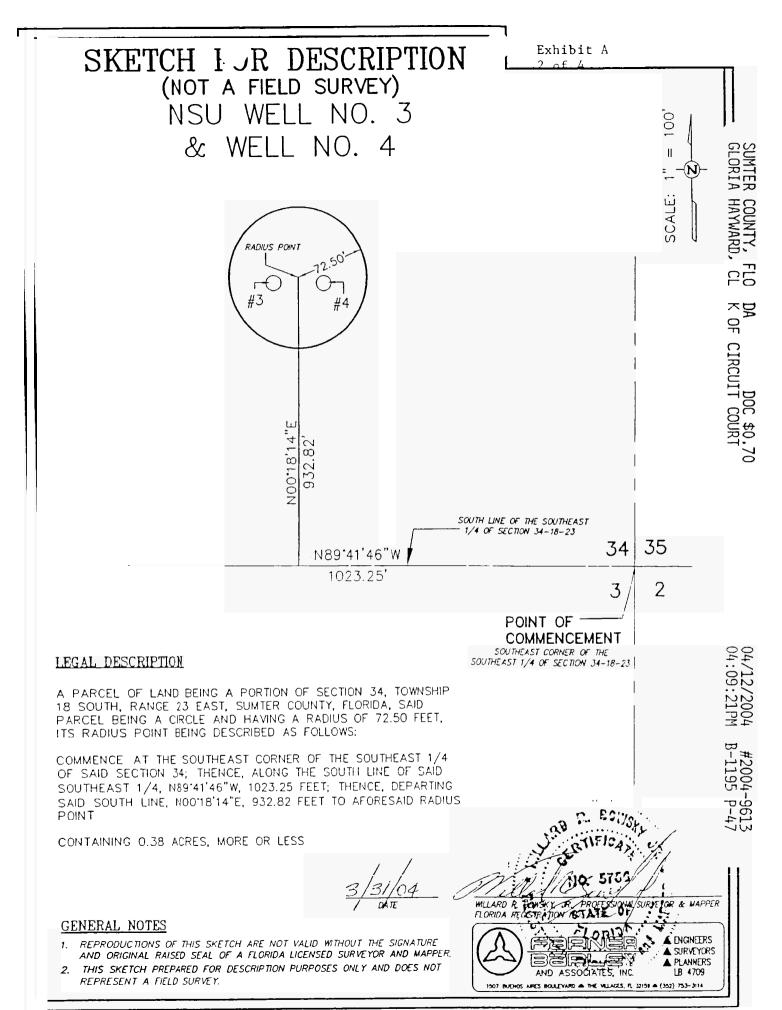
SUMTER COUNTY, FLORIDA DOC \$0.70 GLORIA HAYWARD, CLERK OF CIRCUIT COURT

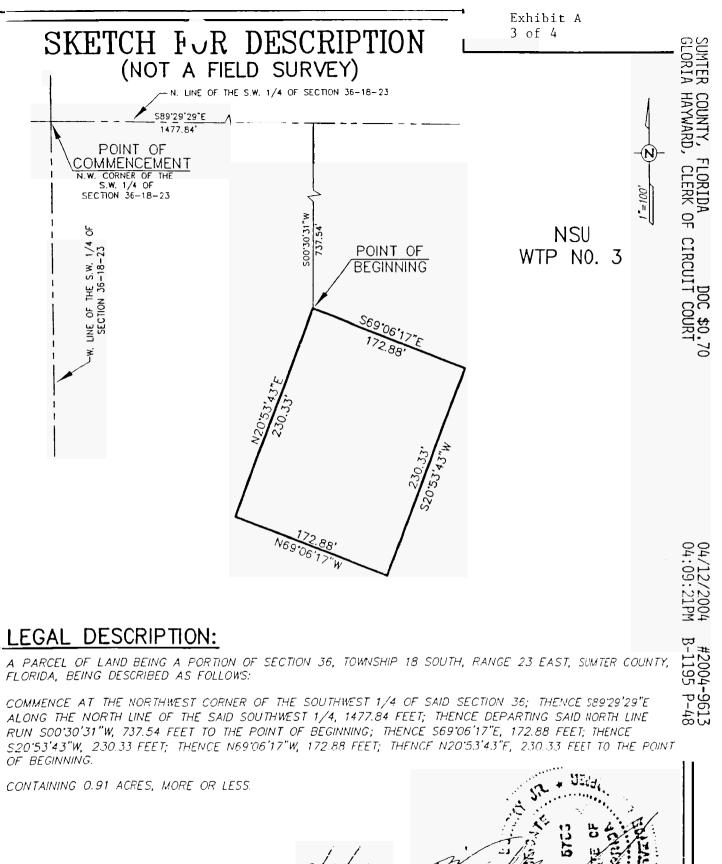
THE VILLAGES OF LAKE-SUMTER, INC., a Florida corporation

By: Vice-President iro.



09-26-2002 921141.XXX






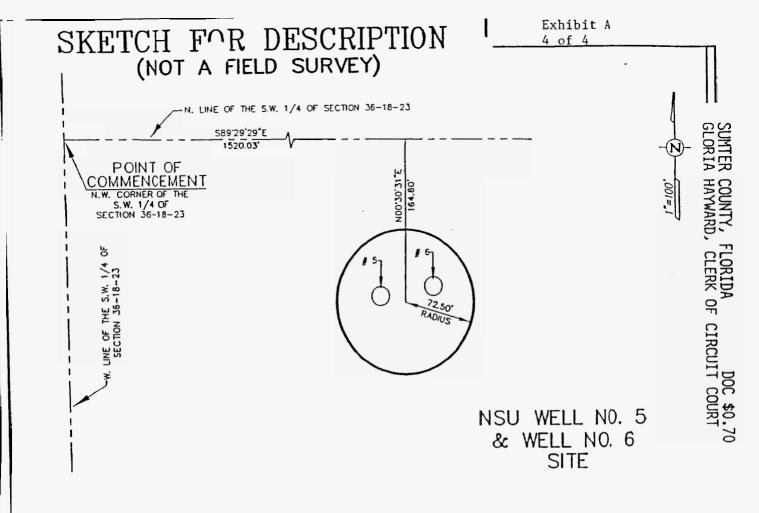
GENERAL NOTES

1. REPRODUCTIONS OF THIS SKETCH ARE NOT VALID WITHOUT THE SIGNATURE AND ORIGINAL RAISED SEAL OF A FLORIDA LICENSED SURVEYOR AND MAPPER.

2. THIS SKETCH PREPARED FOR DESCRIPTION PURPOSES ONLY AND DOES NOT REPRESENT A FIELD SURVEY.



S:\SUMTER\SITEPLANS\NSUWTP #3 (fka NSU-WTP2)\SURVEY\SKETCH\SEC 36 -WTP N0.2 - GST SITE.dwg




# LEGAL DESCRIPTION:

A PARCEL OF LAND BEING A PORTION OF SECTION 36, TOWNSHIP 18 SOUTH, RANGE 23 EAST, SUMTER COUNTY, FLORIDA, SAID PARCEL BEING A CIRCLE AND HAVING A RADIUS OF 72.50 FEET, ITS RADIUS POINT BEING LOCATED AS FOLLOWS:

COMMENCE AT THE NORTHWEST CORNER OF THE SOUTHWEST 1/4 OF SAID SECTION 36; THENCE S89'29'29"E ALONG THE NORTH LINE OF THE SAID SOUTHWEST 1/4, 1520.03 FEET; THENCE DEPARTING SAID NORTH LINE RUN SOO'30'31"W, 164.80 FEET TO SAID RADIUS POINT.

CONTAINING 0.38 ACRES, MORE OR LESS.



09/

/2004 :21.PM

GENERAL NOTES

- 1. REPRODUCTIONS OF THIS SKETCH ARE NOT VALID WITHOUT THE SIGNATURE AND ORIGINAL RAISED SEAL OF A FLORIDA LICENSED SURVEYOR AND MAPPER.
- 2. THIS SKETCH PREPARED FOR DESCRIPTION PURPOSES ONLY AND DOES NOT REPRESENT A FIELD SURVEY.

S:\SUMTER\SITEPLANSWSU-WTP2\SURVEY\SKETCH\SEC 36 -WTP NO.2 - WELL SITE.dwg, 11/26/2003 07:55:19 AM, kdty-25-2003 921141.742

THIS INSTRUMENT PREPARED BY/RETURN TO: Steven M. Roy/ahs McLin, Burnsed, Morrison, Johnson, Newman & Roy, P.A. Post Office Box 1299 Leesburg, Florida 32158-1299

Dooun gbi CELORIA R. HAYWARD, CLERK CHACUT COUNT SOUTER COUN Johnson

SUMTER CO, FL, GLORIA HAYWARD - CLEHK CINCUII COURT INSTR: 2001

10014

2

30 pie 2.00 41.20

9.00

150

RN

100

Parcel Identification No.

WARRANTY DEED

THIS INDENTURE made this <u>16</u> day of October, 2001, between H. Gary Morse and R. Dewey Burnsed as Trustees of the Jennifer Boone Irrevocable Trust, under Agreement dated the 12<sup>th</sup> day of December, 1986, a onethird undivided interest; H. Gary Morse and R. Dewey Burnsed as Trustees of the Mark G. Morse Irrevocable Trust, under Agreement dated the 12" day of December, 1986, a one-third undivided interest, and H. Gary Morse and R. Dewey Burnsed, as Trustee of the Tracy Mathews Irrevocable Trust, under Agreement dated the 12th day of December, 1986, a one-third undivided interest, as tenants in common, whose address is 1100 Main Street. The Villages, Florida 32159 and The Villages of Lake-Sumter, Inc; whose address is 1100 Main Street, The Villages, Florida 32159 Grantors, and North Sumter Utility Company, L.L.C., whose address is 1100 Main Street, The Villages, Florida 32159, Grantee.

WITNESSETH, that said Grantor, for and in consideration of the sum of TEN AND NO/100DOLLARS (\$10.00), and other good and valuable considerations to said Grantor in hand paid by Grantee, the receipt whereof is hereby acknowledged, has granted, bargained and sold to the said Grantee, and Grantee's heirs and assigns forever, the following described land, situate and being in Sumter County, Florida, to-wit: 315-003

#### See attached Exhibit A

Subject to restrictions, reservations, easements and limitations of record, if any, provided that this shall not serve to reimpose same, zoning ordinances, and taxes for the current year and subsequent years. Said Grantor does hereby fully warrant the title to said land, and will defend that same against the lawful claims of all persons whomsoever.

"Grantor" and "Grantee" are used for singular or plural, as context requires.

IN WITNESS WHEREOF, the Grantor has hereunto set Grantor's hand and seal the day and year first above written

WITTNESSES TO ALL: 6 Printed Name

Doris A. Pardo Printed Name

STATE OF FLORIDA COUNTY OF LAKE

H.Gary Morse and R. Dewey Burgsed as Prustees of the Jennifer Boone Irrevocable Trust, under Agreement dated the 12" day of December, 1986; and as Trustees of the Mark G. Morse Irrevocable Trust, under Agreement dated the 12th day of December, 1986, and as Trustees of the Tracy MathewsIrrevocable Trust, under Agreement dated the 12th day of December, 1986

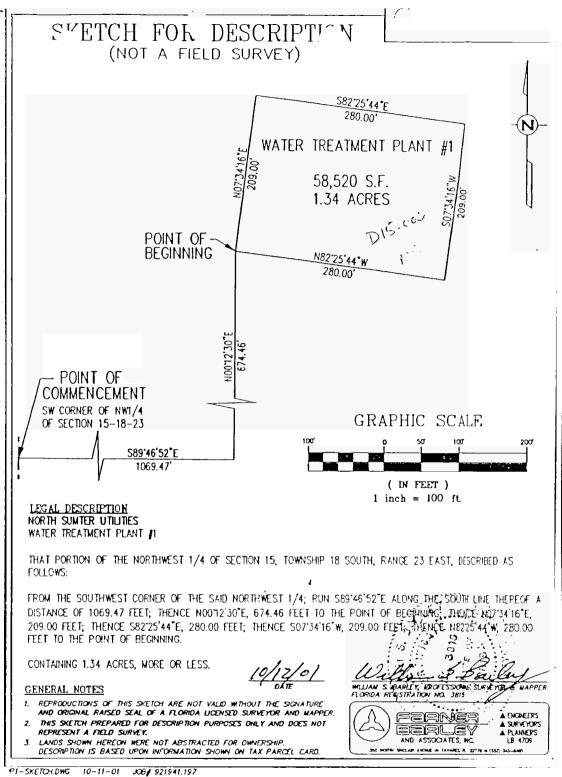
KE-SUMER, INC. THE VILL R١ 10hn ce President

The foregoing instrument was acknowledged before me this 64 day of October, 2001, by hhn Parker, the Vice President of and on behalf of The Villages of Lake-Sumter, Inc..; and by H. Gary Morse and R. DeweyBurnsed as Trustees of the Jennifer Boone Irrevocable Trust, under Agreement dated the 12th day of December, 1986; and asTrustees of the Mark G. Morse Irrevocable Trust, under Agreement dated the 12th day of December, 1986, and as Trustees of the Tracy Mathews Irrevocable Trust, under Agreement dated the 12th day of December, 1986.

110 NOTARY PUBLIC - STATE OF FLORIDA (Signature of Notary Public) Dorls A. Pardo (Print Name of Notary Public) My Commission Expires: 7/29/05

Serial/Commission Number # DOD18368 Personally Known <u>or</u> Produced Identification Type of Identification Produced:







ExN. Rec 13.00 2.00 THIS INSTRUMENT PREPARED BY/RETURN TO: Dec 1022.00 Steven M. Roy/ahs McLin, Burnsed, Morrison, Johnson, Newman & Roy, P.A Post Office Box 1299 Leesburg, Florida 32158-1299 1037.00 3.00 Parcel Identification No 104 0.00

TF

Int

C

Occusionation Sta  $\infty$ ntunoible CLIAKWYLS & ALFO ID CLEF CIRCUIT COLIFIT DUMTER COUNTY FL BY/

#### WARRANTY DEED

THIS INDENTURE made this  $\frac{164}{10}$  day of October, 2001, between PM3, Ltd. a Florida limited partnership, whose address is 1100 Main Street, The Villages, Florida 32159, Grantor, and North Sumter Utility Company, L.L.C., whose address is 1100 Main Street, The Villages, Florida 32159, Grantee,

WITNESSETH, that said Grantor, for and in consideration of the sum of TEN AND NO/100 DOLLARS (\$10.00), and other good and valuable considerations to said Grantor in hand paid by Grantee, the receipt whereof is hereby acknowledged, has granted, bargained and sold to the said Grantee, and Grantee's heirs and assigns forever, the following described land, situate and being in Sumter County, Florida, to-wit: **b26-001** b35-001

#### See attached Exhibit A

Subject to restrictions, reservations, easements and limitations of record, if any, provided that this shall not serve to reimpose same, zoning ordinances, and taxes for the current year and subsequent years. Said Grantor does hereby fully warrant the title to said land, and will defend that same against the lawful claims of all persons whomsoever.

"Grantor" and "Grantee" are used for singular or plural, as context requires

IN WITNESS WHEREOF, the Grantor has hereunto set Grantor's hand and seal the day and year first above written.

Signed, sealed and delivered in our presence: Rebecco By: Tarker, Íohn Rebecca Billings Printed Name Doris A. Pardo

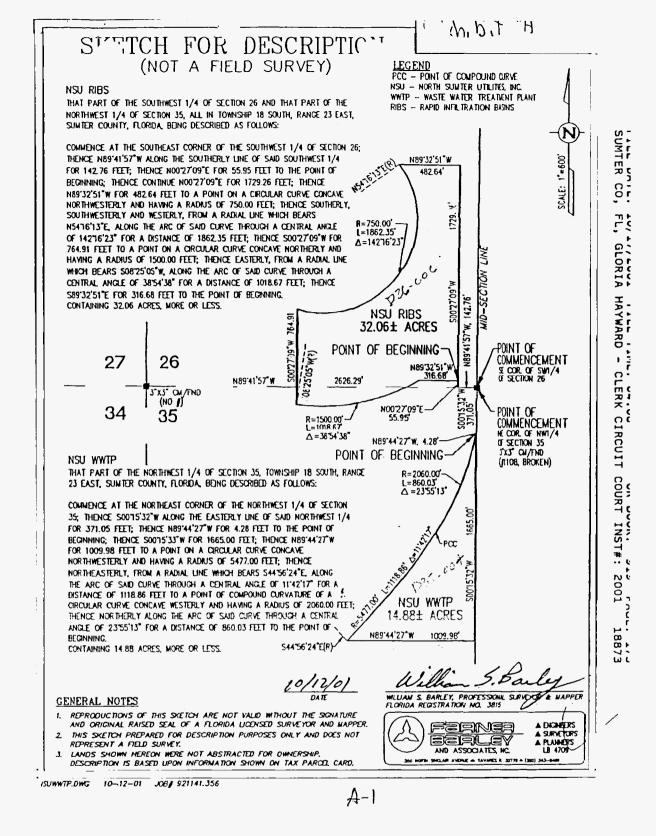
Printed Name

STATE OF FLORIDA COUNTY OF LAKE

PM3, Ltd., a Florida limited partnership, By: PM3, Inc, a Boridacorporation, its General Partner Vice President

The foregoing instrument was acknowledged before me this Leth day of October, 2001, by John Parker\_\_\_\_\_, the Vice President of PM3. Inc., a Florida comporting on behalf of PM3 Ltd. a Florida limited partnership, its General Partner

Rebecca Billing	(Notary Seal)
(Signature of Notary Public) Rebecca Bilings	
(Print Name of Notary Public) My Commission Expires: <u>12-10-200</u> ス	
Serial/Commission Number Personally Known or Produced Identification Type of Identification Produced:	



9.00 15.40 THIS INSTRUMENT PREPARED BY/RETURN TO: Steven M. Roy/may McLin, Burnsed, Morrison, Johnson, 28.90 Newman & Roy, P.A. tothice Box 1299 course Florido 82150-1290 Lady Lake, FC

Parcel Identification No. DI5003

сc

201

11

C

#### WARRANTY DEED

Documentery Su

GLORIA R. HAYWARD, CLERK CIRCUIT COURT PUNITER COUNTY N

THIS INDENTURE made this day of January, 2002, between H. Gary Morse and R. Dewey Burnsed as Trustees of the Jennifer Boone Irrevocable Trust, under Agreement dated the 12" day of December, 1986, a one-third undivided interest; H. Gary Morse and R. Dewey Burnsed as Trustees of the Mark G. Morse Irrevocable Trust, under Agreement dated the 12" day of December, 1986, a one-third undivided interest, and H. Gary Morse and R. Dewey Burnsed, as Trustee of the Tracy Mathews Irrevocable Trust, under Agreement dated the 12th day of December, 1986, a one-third undivided interest, as tenants in common, whose address is 1100 Main Street. The Villages, Florida 32159, and The Villages of Lake-Sumter, Inc; whose address is 1100 Main Street, The Villages, Florida 32159 (the "Grantor"), and North Sumter Utility Company, L.L.C., whose address is 1100 Main Street, The Villages, Florida 32159,("Grantee").

WITNESSETH, that said Grantor, for and in consideration of the sum of TEN AND NO/100 DOLLARS (\$10.00), and other good and valuable considerations to said Grantor in hand paid by Grantee, the receipt whereof is hereby acknowledged, has granted, bargained and sold to the said Grantee, and Grantee's heirs and assigns forever, the following described land, situate and being in Sumter County, Florida, to-wit:

#### See attached Exhibit A

Subject to restrictions, reservations, easements and limitations of record, if any, provided that this shall not serve to reimpose same, zoning ordinances, and taxes for the current year and subsequent years. Said Grantor does hereby fully warrant the title to said land, and will defend that same against the lawful claims of all persons whomsoever.

"Grantor" and "Grantee" are used for singular or plural, as context requires.

IN WITNESS WHEREOF, the Grantor has hereunto set Grantor's hand and seal the day and year first above written.

WITNESSES TO ALL:

Print Name Doris A. Pardo

m 10 R. Dewey Burnsed as Trustees of

ord writes

- Ci-

5.40

H.Cary Morse and the Jennifer Boone Irrevocable Trust, under Agreement dated the 12th day of December, 1986; and as Trustees of the Mark G. Morse Irrevocable Trust, under Agreement dated the 12" day of December, 1986, and as Trustees of the Tracy Mathews Irrevocable Trust, under Agreement dated the 12" day of December, 1986

OF LAKE-SUMTER, INC. THE V **FE** By: Parke vice President

STATE OF FLORIDA COUNTY OF LAKE

The foregoing instrument was acknowledged before me this 24 day of January, 2002, by John Parker, the Vice President of and on behalf of The Villages of Lake-Sumter, Inc.; and by H. Gary Morse and R. Dewey Burnsed as Trustees of the Jenni fer Boone Irrevocable Trust, under Agreement dated the 12th day of December, 1986; and as Trustees of the Mark G. Morse Irrevocable Trust, under Agreement dated the 12<sup>th</sup> day of December, 1986, and as Trustees of the Tracy Mathews Irrevocable Trust, under Agreement dated the 12th day of December, 1986.

Rebecca Billings	(No
NOTARY PUBLIC - STATE OF FLORIDA	
(Signature of Notary Public)	
Rebecca Billings	
(Print Name of Notary Public)	
My Commission Expires: <u>12-10-202</u>	
Serial/Commission Number	
Personally Known or Produced Identification Type of Identification Produced:	
· · · · · · · · · · · · · · · · · · ·	

otary Seal)



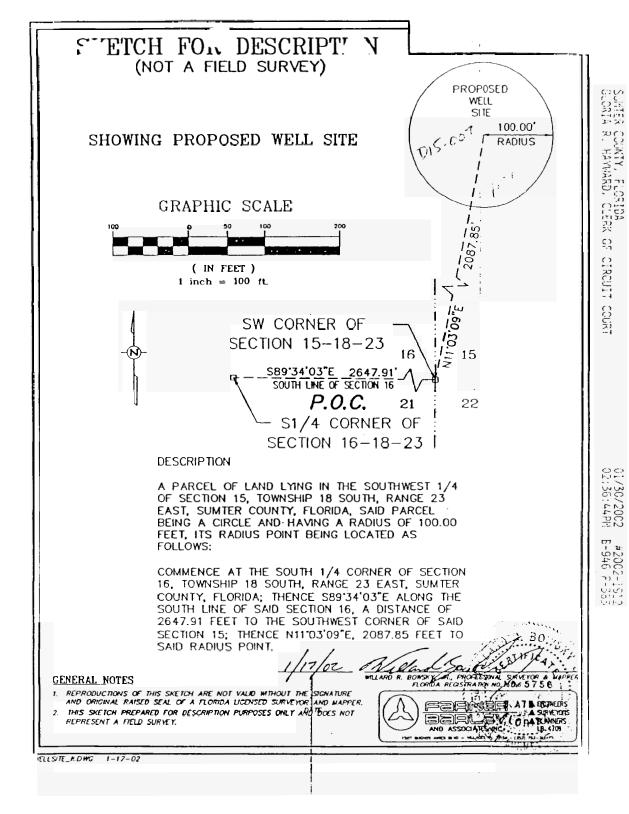
COLVY, FLORIDA F. BYYMARL, CLERK OF CIRT

ه. . . ۲ - ۰

3

ξī,

G.\User\TR\VLS\NSU-LLC 011291\Deed.wpd/December 27, 2001



. .

### EXHIBIT "E"

. .

#### DESCRIPTION OF AREA PROPOSED TO BE SERVED

#### NORTH SUMTER UTILITY COMPANY FLORIDA PUBLIC SERVICE COMMISSION SERVICE AREA EXPANSION AREAS "I" THROUGH "L" MARCH 2005

#### DESCRIPTION: (AREA "I")

( **4** 

A PORTION OF SECTION 21, TOWNSHIP 18 SOUTH, RANGE 23 EAST, SUMTER COUNTY, FLORIDA, BEING DESCRIBED AS FOLLOWS:

THE SOUTHEAST 1/4 OF SAID SECTION 21 LYING NORTH OF LAKE MIONA, LESS THE EAST 751.44 FEET AND LESS THE NORTH 33.00 FEET FOR C.R. 472, TOGETHER WITH THE EAST 330.00 FEET OF THE SOUTHWEST 1/4 OF SAID SECTION 21, LYING NORTH OF LAKE MIONA, LESS THE NORTH 33.00 FEET FOR C.R. 472.

DESCRIPTION: (AREA "J")

A PORTION OF SECTION 28, TOWNSHIP 18 SOUTH, RANGE 23 EAST, SUMTER COUNTY, FLORIDA, BEING DESCRIBED AS FOLLOWS.

COMMENCE AT THE SOUTHEAST CORNER OF THE WEST 1/2 OF THE NORTHEAST 1/4 OF SAID SECTION 28; THENCE N00°00'52"W ALONG THE EAST LINE OF THE WEST 1/2 OF THE NORTHEAST 1/4 OF SAID SECTION 28 A DISTANCE OF 661.98 FEET TO THE POINT OF BEGINNING; THENCE \$89°55'20"W, 375.24 FEET; THENCE N38°08'20"W, 522.75 FEET; THENCE N64°39'00"W, 653.77 FEET; THENCE S89°55'40"W, 137.86 FEET; THENCE S00°04'20"E, 100.00 FEET; THENCE S89°55'40"W, 160.00 FEET; THENCE N14°15'00"W, 207.74 FEET; THENCE N52°34'00"W, 16.40 FEET; THENCE N79°10'00"E, 61.27 FEET; THENCE N05°32'35"W, 146.48 FEET; THENCE S79°10'00"W, 19.88 FEET; THENCE N06°31'14"W, 50.14 FEET; THENCE N12°30'00"W, 181.34 FEET; THENCE N87°57'20"W, 140.62 FEET; THENCE N32°03'34"W, 163.04 FEET; THENCE N36°53'24"W, 60.28 FEET; THENCE N29°33'25"W, 140.06 FEET; THENCE N45°27'38"W, 110.80 FEET; THENCE N40°19'43"E, 200.96 FEET; THENCE N59°29'17"E, 123.77 FEET; THENCE N56°34'45"E, 158.95 FEET; THENCE N64°07'45"E, 230.23 FEET: THENCE S71°57'03"E. 87.70 FEET: THENCE S24°37'52"E. 216.66 FEET: THENCE S20°00'03"E, 229.00 FEET; THENCE S21°37'47"E, 141.70 FEET; THENCE S48°11'31"E, 103.51 FEET; THENCE S82°47'11"E, 137.66 FEET; THENCE N78°51'59"E, 66.43 FEET; THENCE N89°03'36"E, 79.81 FEET; THENCE N83°45'14"E, 212.06 FEET; THENCE S86°15'00"E, 192.21 FEET; THENCE N79°29'35"E. 445.60 FEET TO THE EAST LINE OF THE WEST 1/2 OF THE NORTHEAST 1/4 OF SAID SECTION 28: THENCE \$00°00'52E ALONG SAID EAST LINE 1.425.50 FEET TO THE POINT OF BEGINNING.

DESCRIPTION: (AREA "K")

THE SOUTHEAST 1/4 OF THE NORTHEAST 1/4 OF SECTION 3, TOWNSHIP 19 SOUTH, RANGE 23 EAST, LESS RIGHT-OF-WAY FOR COUNTY ROAD 466A, SUMTER COUNTY, FLORIDA.

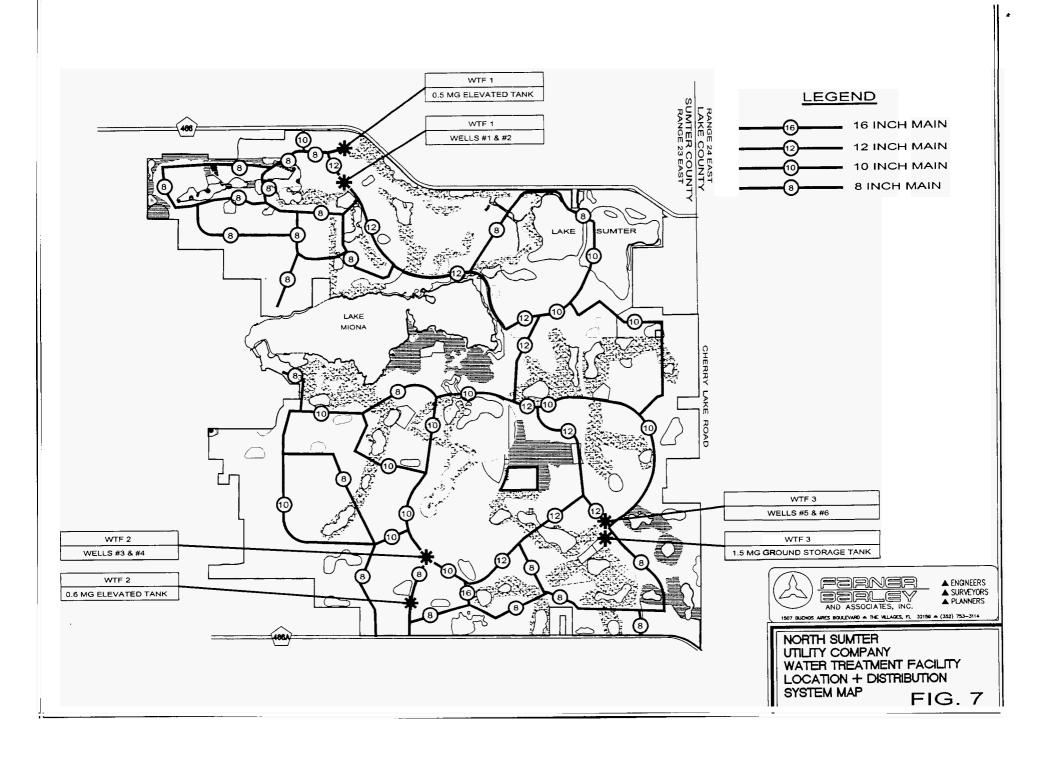
DESCRIPTION: (AREA "L")

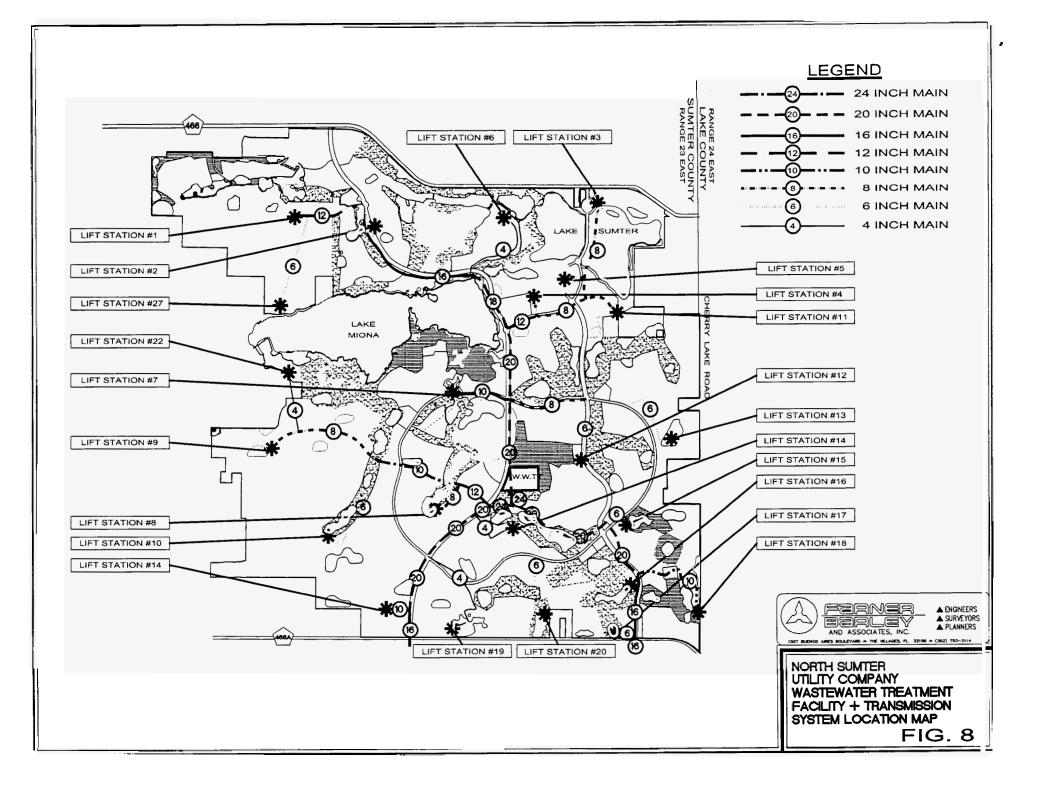
THE SOUTH 928.13 FEET OF THE WEST 248.05 FEET OF THE EAST 3/4 OF THE EAST 1/2 OF THE SOUTHEAST 1/4 OF THE NORTHEAST 1/4 OF SECTION 2, TOWNSHIP 19 SOUTH, RANGE 23 EAST, SUMTER COUNTY, FLORIDA, LESS THE RIGHT-OF-WAY FOR COUNTY ROAD 466A.

#### EXHIBIT "F"

٠ \*

#### DETAILED SYSTEM MAPS





#### EXHIBIT "G"

4 **•** 

#### ANTICIPATED WATER AND WASTEWATER FLOW

Year	Annual Home Sales	Avg. Annual Residential Connections (D.U.)	Residential Demand ADD (MGD)	Commercial Connections	Commercial Demand ADD (MGD)	New Home Construction Demands (MGD)	Unaccounted Losses (MGD)	ADD (MGD)	MDD (MGD)	PHD (MGD)
2003	210	105	0.009	3	0.002	0.003	0.001	0.015	0.038	0.053
2004	3,000	1,710	0.154	45	0.028	0.037	0.018	0.237	0.593	0.830
2005	4,000	5,210	0.469	137	0.084	0.049	0.055	0.658	1.644	2.301
2006	4,000	9,210	0.829	242	0.147	0.049	0.098	1.123	2.807	3.930
2007	4,000	13,210	1.189	348	0.211	0.049	0.140	1.589	3.973	5.562
2008	4,000	17,210	1.549	453	0.271	0.049	0.182	2.051	5.128	7.179
2009	1,765	20,093	1.808	529	0.316	0.022	0.212	2.359	5.896	8.255
2010	500	21,225	1.910	559	0.338	0.006	0.225	2.479	6.198	8.677
2011	0	21,475	1.933	565	0.342	0.000	0.227	2.502	6.256	8.758

TABLE A NSU WATER DEMAND PROJECTIONS

NOTES: Average Annual Residential Connections = Cumulative Annual Home Sales for all prior years +50% of current year home sales. Average Daily Water Demand (ADD) per residential dwelling unit (gpd/du) =90

 $MDD = ADD \times 2.5$ 

PHD = ADD X 3.5

Commercial connections based upon historical data.

Commercial demands based upon Chapter 64-6 F.A.C.

Home construction based upon 4,500 gallons per home. These demands by the Villages based upon historical water usage within the Development.

Year	Annual Home Sales	Avg. Annual Residential Connections (D.U.)	Residential Flow AADF (MGD)	Commercial Connections	Commercial Flow AADF (MGD)	Total AADF (MGD)	MMADF (MGD)	BOD (LB/DAY)	T.S.S. (LB/DAY)
2003	210	105	0.009	3	0.002	0.011	0.014	36	48
2004	3,000	1,710	0.154	45	0.024	0.178	0.222	557	742
2005	4,000	5,210	0.469	137	0.072	0.541	0.676	1,693	2,257
2006	4,000	9,210	0.829	242	0.126	0.955	1.194	2,988	3,984
2007	4,000	13,210	1.189	348	0.181	1.370	1.712	4,287	5,716
2008	4,000	17,210	1.549	453	0.232	1.781	2.226	5,573	7,431
2009	1,765	20,093	1.808	529	0.271	2.079	2.599	6,507	8,676
2010	500	21,225	1.910	559	0.289	2.199	2.749	6,882	9,176
2011	0	21,475	1.933	565	0.293	2.226	2.782	6,965	9,287

TABLE B NSU WASTEWATER FLOW AND LOAD PROJECTIONS (CUMMULATIVE VALUES)

NOTES:

AADF = 52.6 GPCD =

GPD/D.U. for Residential

MMDF = AADF X 1.25

Commercial connections based upon historical data.

Commercial Flows based upon Chapter 64E-6 F.A.C., Estimated Sewage Flows

90

BOD (lb/day) projected at mg/I @ MMADF 300 400

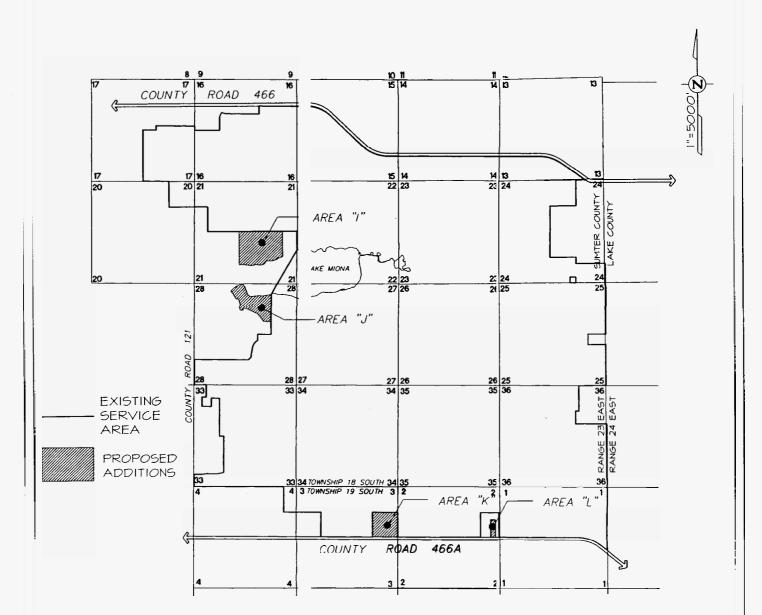
TSS (lb/day) projected at

mg/I @ MMADF

#### EXHIBIT "H"

4 ¥

#### WATER AND WASTEWATER SERVICE AREA MAP



NORTH SUMTER UTILITY COMPANY FLORIDA PUBLIC SERVICE COMMISSION SERVICE AREA EXPANSION AREAS "I" THROUGH "L" MARCH, 2005



#### EXHIBIT "I"

• \*

### CAPACITY OF EXISTING LINES, CAPACITY OF TREATMENT FACILITIES AND DESIGN CAPACITY OF PROPOSED EXTENSION



VIA HAND DELIVERY

March 18, 2005

Mr. Trey Arnett GRANT AND DZURO 1071 Canal Street The Villages, FL 32162

#### RE: NORTH SUMTER UTILITY COMPANY - PSC RESPONSE

Dear Mr. Arnett:

Enclosed please find the following with regards to the above referenced project:

#### Question No. 9

# A statement describing the capacity of the existing lines, capacity of the treatment facilities and design capacity of the proposed extension.

Based upon the information provided by North Sumter Utility Company, the present day water and wastewater flows consume approximately 53% of the NSU water system capacity and 33% of the NSU WWTF capacity. See attached Exhibit "A". (Please note that upon completion of NSU WTP #3, anticipated for May, 2005, system capacity will increase to 8.0 mgd, and present day consumption of water system capacity will be 19%).

Based on the above information and flows tabulated in Exhibit "A" it is evident that sufficient water and wastewater system capacity is available for the new areas anticipated to be served by the North Sumter Utility Company.

With regards to existing lines within the service area, sufficient capacity is available to accommodate the proposed new service area.

Should you have any questions regarding this matter, please feel free to contact our office.

Sincerely,

FARNER, BARLEY & ASSOCIATES, INC.

Robert A. Ern Jr., P.E. Director of Engineering - Tavares Office rern@farnerbarley.com

RAE/tt Enclosures cc: Mr. Gary Moyer, The Villages (w/encl.)

H:\stacey\WordPerfect\VILLAGES\NSU WTF #2 - 710\NSU # 2 Question 9.wpd

### EXHIBIT "A"

### **NSU WATER SYSTEM**

CURRENT MAX. DAY FLOWS (MGD)	CURRENT MAX. DAY CAPACITIES (MGD)	ANTICIPATED MAX. DAY DEMAND OF NEW AREA (MGD)
1.529	2.88	0.2025

System currently at 53% of permitted capacity.

### **NSU WASTEWATER SYSTEM**

CURRENT FLOWS	CURRENT CAPACITIES	ANTICIPATED DEMAND
(MGD)	(MGD)	OF NEW AREA (MGD)
0.490*	1.50	0.1013

System currently at 33% of permitted capacity.

Prepared by:

4

Zh

Robert A. Ern, Jr., P.E. #54013

EXHIBIT "J"

۰

PERMITS

NSU Water Treatment Facilities	Permit Number	Date of Issue	Date Cleared
Elevated Storage Tank	0192674-001-DS/C	02/12/02	05/12/03
Water Treatment Facility #1 & Wellhouse #1 (Wells 1 & 2)	0192674-002-WC/17	11/01/02	05/12/03
Water Treatment Facility #2 (Wells 3 & 4 & Elev. Tank #2)	0192674-092-WC/MA	03/23/04	
Water Treatment Facility #3 (Well Site & Plant Site)	0192674-098-WC/12	05/10/04	
Water Distribution	Permit Number	Date of Issue	Date Cleared
	0192674-003-DS/C	01/08/03	07/30/03
Belvedere Boulevard Buena Vista Boulevard (South) - Ph I & C.R. 472	0192674-003-DS/C	01/27/03	07/31/03
Buena Vista BlvdPh II, Morse BlvdPh I & Stillwater Tr.	0192674-005-DS/C	03/06/03	04/22/04
Lynnhaven Lane	0192674-006-DS/C	02/18/03	10/31/03
Arnold Palmer Signature Country Club	0192674-009-DS/C	02/28/03	10/13/03
Units 74 & 75 and Broyhill Villas	0192674-007-DS/C	03/07/03	06/30/03
Sumter Landing Town Center (Lk. Sumter Landing)	0192674-008-DS/C	03/05/03	03/18/04
Cherry Hill Villas	0192674-010-DS/C	04/08/03	07/29/03
Inglewood Villas	192674-011-DS/C	04/08/03	07/29/03
Unit 81	192674-014-DS/C	04/21/03	07/29/03
Ezell Villas	192674-015-DS/C	04/15/03	09/11/03
Unit 72	192674-012-DS/C	04/21/03	09/11/03
Unit 77 and Belvedere NR & Pimlico VR Clifton Villas	192674-013-DS/C 0192674-016-DS/C	04/21/03	09/30/03
Unit 76	0192674-017-DS/C	05/02/03	05/20/04
Hialeah Villas	0192674-018-DS/C	05/02/03	08/05/03
Mariposa Way	0192674-019-DS/C	05/13/03	00,00,00
Arlington Villas	0192674-020-DS/C	05/16/03	09/19/03
Latrobe Villas	0192674-021-DS/C	05/30/03	12/16/03
Unit 71	0192674-023-DS/C	05/28/03	12/16/03
Unit 80	0192674-022-DS/C	05/30/03	09/24/03
Unit 78	0192674-024-DS/C	05/30/03	10/13/03
Unit 79	0192674-026-DS/C	06/04/03	11/06/03
Belmont Villas	0192674-025-DS/C	06/04/03	11/13/03
Unit 73	0192674-027-DS/C	06/23/03	12/16/03 09/12/03
Heritage Villas Unit 70	0192674-028-DS/C 0192674-029-DS/C	06/24/03	12/20/04
Unit 102	0192674-030-DS/C	07/10/03	12/23/03
Clayton Villas	0192674-031-DS/C	07/10/03	10/31/03
Rainey Villas	0192674-033-DS/C	07/11/03	10/31/03
Unit 103	0192674-034-DS/C	07/11/03	11/13/03
Bellamy Villas	0192674-032-DS/C	07/10/03	11/13/03
Unit 84	0192674-035-DS/C	07/11/03	10/31/03
Buena Vista Blvd Ph III, Part 1	0192674-036-DS/C	08/07/03	09/15/04
Unit 82	0192674-037-DS/C	08/08/03	12/05/03
Jasper Villas	0192674-038-DS/C	08/19/03	12/05/03
Unit 83	0192674-039-DS/C	08/15/03	10/29/03
Unit 85 Unit 86	0192674-041-DS/C 0192674-040-DS/C	09/05/03	02/02/04
Swainwood Villas & Churchill Downs VR	0192674-040-DS/C	09/10/03	01/23/04
Bailey Trail - Phase I	0192674-043-DS/C	10/02/03	06/16/04
Unit 89	0192674-045-DS/C	10/06/03	01/07/04
Collington Villas	0192674-044-DS/C	10/07/03	01/07/04
Unit 88	0192674-046-DS/C	10/06/03	01/07/04
Southern Oak Villas	0192674-047-DS/C	10/16/03	07/27/04
Unit 87	0192674-048-DS/C	10/16/03	06/23/04
Lime Grove (f/k/a Allamanda) Villas	0192674-049-DS/C	10/27/03	07/29/04
Mount Pleasant Villas	0192674-050-DS/C	10/27/03	07/27/04
Unit 90	0192674-052-DS/C	11/05/03	03/16/04
Buena Vista Blvd Ph III, Part 2 BVB - Ph III, Part 2 Modification App. 3/10/05	0192674-051-DS/C	10/29/03	PART.: 09/13/04
Bailey Ridge Villas	0192674-053-DS/C	11/05/03	07/29/04
Unit 96	0192674-054-DS/C	11/06/03	07/29/04
Unit 93 & Hisbiscus Village Rec. Center	0192674-055-DS/C	11/13/03	05/11/04
Unit 95	0192674-056-DS/C	11/17/03	05/06/04

. .

Water Distribution (Continued)	Permit Number	Date of Issue	Date Cleared
St. Charles Place - Phase I	0192674-057-DS/C	11/18/03	01/12/05
Laurel Manor Rec. Center & Office Park	0192674-059-DS/C	11/17/03	
Laurel Manor Office Park - 4" Water Main Modification	0192674-097-DS/MM	03/29/04	05/05/04
Hickory Grove Villas	0192674-058-DS/C	11/17/03	05/11/04
Units 91 & 92	0192674-060-DS/C	12/09/03	05/04/04
Eagle Ridge Villas Mount Vernon Villas	0192674-061-DS/C	11/26/03	07/27/04
Bailey Trail - Phase II	0192674-067-DS/C 0192674-062-DS/C	12/05/03	07/27/04 08/30/04
Lake Miona Regional Rec. Center	0192674-068-DS/C	12/18/03	00/30/04
Sullivan Villas	0192674-064-DS/C	12/01/03	07/29/04
Unit 99	0192674-065-DS/C	12/05/03	07/29/04
Unit 94	0192674-066-DS/C	12/05/03	05/04/04
Lake Shore Cottages	0192674-068-DS/C	12/18/03	03/22/04
Odell Street - Phase I	0192674-071-DS/C	12/30/03	08/30/04
Unit 97	0192674-070-DS/C	01/07/04	07/29/04
Chesterfield Villas	0192674-069-DS/C	12/30/03	07/29/04
Morse Blvd Phase II	0192674-072-DS/C	01/13/04	PART.: 03/1/05
Unit 98	0192674-073-DS/C	01/14/04	07/29/04
Canal Street - Phase I	0192674-074-DS/C 0192674-075-DS/C	01/08/04	08/30/04
Unit 100	0192674-075-DS/C	01/08/04	07/29/04 07/07/04
Richmond Villas	0192674-077-DS/C	02/06/04	09/16/04
Units 106 & 107	0192674-079 (no DS/C listed)	02/09/04	09/15/04
Canal Street Village Rec. Center	0192674-078-DS/C	02/09/04	09/16/04
Unit 114	0192674-081-DS/C	02/11/04	12/20/04
Kaylee Villas	0192674-080-DS/C	02/11/04	01/12/05
Kaylee Villas Modification	0192674-127-DS/MM	12/15/04	FOR BOTH
Odell Circle - Phase II	0192674-085-DS/C	03/11/04	01/25/05
Stillwater Trail - Phase II	0192674-083-DS/C	02/16/04	12/20/04
Canal Street - Phase II	0192674-082-DS/C	02/18/04	
Morse Blvd Phase III	0192674-084-DS/C	02/24/04	
Units 111& 125 and Caroline Postal Park & NR	0192674-086-DS/C	02/26/04	PART.: 09/21/04
Unit 112 Unit 113	0192674-087-DS/C	03/05/04	12/20/04
Unit 105 - West	0192674-090-DS/C 0192674-089-DS/C	03/05/04	10/00/04
Unit 105 - East	0192674-089-DS/C	03/05/04	12/02/04
Mallory Hill Golf Maintenance Facility	0192674-091-DS/C	03/05/04	09/16/04
Bonita Blvd.	0192674-093-DS/C	03/15/04	03/10/04
Key Largo/Hemingway Golf Maintenance Facility			
Villages Public Safety Dept. #5 (@ Bonita Blvd.)		- Markette	t al tod - Lidha - Prixe - Li
Katherine Villas	0192674-094-DS/C	02/11/04	
Mallory Hill Country Club	0192674-095-DS/C	03/25/04	02/09/05
Units 108 & 109, Stillwater Villas, Virginia Vine Villas	0192674-096-DS/C	03/25/04	PART.: 02/16/05
and Virginia Trace Postal Park & NR		er (* els. ) Andrik in State en en els.	
Unit 110 & Elizabeth Villas	0192674-099-DS/C	04/05/04	
Unit 117 Unit 116	0192674-100-DS/C	04/16/04	
Emmalee Villas	0192674-101-DS/C 0192674-102-DS/C	04/29/04	
Alexa Villas	0192674-102-DS/C	05/03/04	
Unit 123	0192674-104-DS/C	05/06/04	
Carlton Villas	0192674-105-DS/C	05/17/04	
Janeann Villas	0192674-106-DS/C	06/10/04	
Unit 122, Newport Villas, Largo PP & NRC, & Bacall VRC	0192674-109-DS/C	06/16/04	
Natalie Villas	0192674-107-DS/C	06/10/04	
Unit 115	0192674-108-DS/C	06/16/04	
The Villages Library	0192674-110-DS/C	07/07/04	
Unit 120	0192674-111-DS/C	07/07/04	
Unit 124	0192674-112-DS/C	07/09/04	
Duval Golf Course Pump Station	0192674-113-DS/C	07/27/04	
Canal Street - PH III	0192674-114-DS/C	08/31/04	
Unit 142 & Unit 145	0192674-116-DS/C	09/15/04	
Rosedale Villas & Crestwood Villas Hampton Villas	0192674-115-DS/C 0192674-117-DS/C	09/22/04	
Unit 119	0192674-117-DS/C 0192674-118-DS/C	09/22/04	
Unit 141 and Bonita Villas	0192674-119-DS/C	09/22/04	
	010201 + 113-0010	03/22/04	

4

Water Distribution (Continued)	Permit Number	Date of Issue	Date Cleared
Unit 126	0192674-120-DS/C	10/07/04	
Unit 101	0192674-121-DS/C	10/12/04	
Unit 104	0192674-122-DS/C	10/22/04	
Madison Villas	0192674-123-DS/C	10/22/04	
Odell Circle PH V	0192674-124-DS/C	11/05/04	
Cherry Vale Villas	0192674-125-DS/C	10/22/04	
Oak Bend Villas	0192674-126-DS/C	10/28/04	
Mallory Square PP & NRC	Waiver Request Made 11-17-04		
Coconut Cove VRC	Waiver Request Made 11-17-04		
Lake Sumter Landing Professional Plaza	0192674-128-DS/C	01/24/05	
Unit 127	0192674-129-DS/C	01/24/05	
Unit 146	0192674-130-DS/C	01/25/05	
Holly Hill Villas	0192674-135-DS/C	01/25/05	
Unit 147	0192674-131-DS/C	02/02/05	
Allandale Villas	0192674-133-DS/C	02/02/05	
Sandhill Villas	0192674-134-DS/C	02/02/05	
Grovewood Villas	0192674-132-DS/C	01/25/05	
Unit 121	0192674-138-DS/C	03/16/05	
Tanglewood Villas	0192674-136-DS/C	03/10/05	
Bob Evans Restaurant (C.R. 466)	Waiver Request Made 02/01/05		
Oleander Villas App. 03/11/05			

Notice of Intent to Use General Permit

¥ 1

NSU Wastewater Treatment Facilities	Permit Number	Date of Issue	Date Cleared NO FINAL
Wastewater Treatment Facility	FLA-281581 (001-DW1P/NP)	04/19/02	PART: 07/03/03
Wastewater Treatment Facility Mod. (RIB's) / (R002)	FLA281581-002-DW1/MR	08/05/03	
Wastewater Treatment Facility Mod. (Wildwood Effluent)	FLA281581-003-DW1/MR	02/25/04	
Wastewater Treatment Facility Mod.			
(Re-use Master Plan Permit) - Replaces 4/18/02 FLA2815	08/23/04		

#### Wastewater Collection Permit Number Date of Issue Date Cleared Belvedere Boulevard CS60-0207383-001 01/14/03 07/24/03 Buena Vista Boulevard (South) - Ph I & C.R. 472 CS60-0207383-002 01/14/03 07/24/03 Buena Vista Blvd. Ph II, Morse Blvd.-Ph I & Stillwater Tr. CS60-0207383-003 02/25/03 08/04/03 Lynnhaven Lane CS60-0207383-004 02/25/03 12/02/03 Arnold Palmer Signature Country Club CS60-0207383-005 02/25/03 10/14/03 Units 74 & 75 and Broyhill Villas CS60-0207383-006 04/01/03 08/18/03 Sumter Landing Town Center (Lake Sumter Landing) CS60-0207383-007 03/31/03 04/20/04 Cherry Hill Villas CS60-0207383-008 04/14/03 10/10/03 Inglewood Villas CS60-0207383-009 04/14/03 10/10/03 Unit 81 CS60-0207383-012 04/08/03 10/09/03 Ezell Villas CS60-0207383-013 04/09/03 11/12/03 Unit 72 CS60-0207383-011 04/08/03 02/17/04 Unit 77, Belvedere NR & Pimlico VR CS60-0207383-010 04/24/03 12/10/03 **Clifton Villas** CS60-0207383-014 05/19/03 08/19/03 Unit 76 CS60-0207383-015 05/30/03 09/29/03 **Hialeah Villas** CS60-0207383-016 05/29/03 12/18/03 Mariposa Way Ltr. Confirming Waiver 5/6/03 None Required N/A Arlington Villas CS60-0207383-018 06/16/03 12/18/03 Latrobe Villas CS60-0207383-019 05/29/03 01/28/04 Unit 71 CS60-0207383-020 07/08/03 01/28/04 Unit 80 CS60-0207383-021 06/27/03 10/06/03 Unit 78 CS60-0207383-023 06/23/03 12/18/03 Unit 79 CS60-0207383-024 07/08/03 01/27/04 **Belmont Villas** CS60-0207383-025 07/02/03 02/18/04 Unit 73 CS60-0207383-026 07/21/03 02/10/04 Heritage Villas CS60-0207383-027 08/08/03 10/14/03 Unit 70 CS60-0207383-028 07/28/03 03/08/04 Unit 102 CS60-0207383-34 08/07/03 02/17/04 Clayton Villas CS60-0207383-031 07/10/03 12/17/03 Rainey Villas CS60-0207383-029 07/11/03 12/17/03 CS60-0207383-032 Unit 103 08/05/03 12/11/03 **Bellamy Villas** CS60-0207383-033 08/05/03 12/11/03 Unit 84 CS60-0207383-030 07/11/03 09/16/03 Buena Vista Blvd. - Ph III, Part 1 CS60-0207383-035 09/05/03 06/23/04 Unit 82 CS60-0207383-036 09/05/03 12/11/03 Jasper Villas CS60-0207383-037 08/22/03 12/24/03 Unit 83 09/05/03 CS60-0207383-038 02/19/04 Unit 85 CS60-0207383-039 10/03/03 02/09/04 Unit 86 CS60-0207383-040 10/03/03 02/09/04 Swainwood Villas & Churchill Downs VR CS60-0207383-041 10/13/03 02/09/04 Bailey Trail - Phase I CS60-0207383-042 11/06/03 10/11/04 Unit 89 CS60-0207383-043 10/29/03 01/27/04 Collington Villas CS60-0207383-044 10/29/03 01/28/04 Unit 88 CS60-0207383-045 11/17/03 01/27/04 Unit 87 CS60-0207383-046 11/17/03 07/02/04 Southern Oak Villas CS60-0207383-047 11/19/03 07/29/04 Lime Grove (f/k/a Allamanda) Villas CS60-0207383-048 11/21/03 07/28/04

	CS60-0207383-050	12/18/03	
App. 3/10/05			
	CS60-0207383-052	12/24/03	07/29/04
	CS60-0207383-053	12/18/03	07/27/04
	CS60-0207383-054	12/24/03	06/17/04
	App. 3/10/05	App. 3/10/05 CS60-0207383-052 CS60-0207383-053	App. 3/10/05 2/24/03   CS60-0207383-052 12/24/03   CS60-0207383-053 12/18/03

CS60-0207383-049

CS60-0207383-059

11/21/03

12/12/03

Unit 90

Mount Pleasant Villas

07/28/04

05/12/04

Wastewater Collection (continued)	Permit Number	Date of Issue	Date Cleared
Unit 95	CS60-0207383-055	12/18/03	07/27/04
St. Charles Place - Phase I	CS60-0207383-057	01/13/04	07/07/04
Laurel Manor Rec. Center & Office Park	CS60-0207383-056	12/08/03	06/21/04
Mod. to Laurel Manor Office Park only - General Permit	CS60-0207383-093	04/20/04	06/18/04
Hickory Grove Villas	CS60-0207383-058	12/24/03	06/17/04
Units 91 & 92	CS60-0207383-059	12/24/03	06/17/04
Eagle Ridge Villas Mount Vernon Villas	CS60-0207383-60 CS60-0207383-064	01/13/04 12/24/03	08/18/04 07/28/04
Lake Miona Regional Rec. Center*	CS60-0207383-132	03/03/05	01120/04
Sullivan Villas	CS60-0207383-062	12/31/03	07/27/04
Unit 99	CS60-0207383-063	12/31/03	07/27/04
Unit 94	CS60-0207383-065	01/14/04	06/17/04
Lake Shore Cottages	CS60-0207383-066	01/16/04	04/01/04
Odell Circle - Phase I	CS60-0207383-069	01/26/04	11/15/04
Unit 97	CS60-0207383-068	01/28/04	08/18/04
Chesterfield Villas	CS60-0207383-067	01/16/04	08/18/04
Unit 98	CS60-0207383-070	02/05/04	08/18/04
Canal Street - Phase I	CS60-0207383-071	02/05/04	12/15/04
Edgefield Villas	CS60-0207383-072	02/05/04	08/20/04
Unit 100	CS60-0207383-073	02/24/04	08/20/04
Richmond Villas	CS60-0207383-074	03/01/04	09/24/04
Units 106 & 107	CS60-0207383-076	03/22/04	12/16/04
Canal Street Village Rec. Center	CS60-0207383-075	03/10/04	12/6/004
Unit 114	CS60-0207383-078	04/14/04	01/05/05
Kaylee Villas	CS60-0207383-077	03/22/04	01/11/05
Stillwater Trail - Phase II	CS60-0207383-079	03/22/04	01/11/05
Canal Street - Phase II	CS60-0207383-080	03/22/04	
Morse Blvd Phase III	CS60-0207383-081	03/25/04	
Odell Circle - Phase II	CS60-0207383-082	03/25/04	
Units 111, 125 & Caroline Postal Park & NR	CS60-0207383-083	04/13/04	PART .: 01/5/05
Unit 112	CS60-0207383-084	04/13/04	01/06/05
Unit 113	CS60-0207383-087	04/15/04	
Unit 105 - West	CS60-0207383-085	04/12/04	01/03/05
Unit 105 - East	CS60-0207383-086	04/14/04	01/05/05
Mallory Hill Golf Maintenance Facility	CS60-0207383-088	04/16/04	11/18/04
Bonita Blvd., Key Largo/Hemingway GMF,			
Villages Public Safety Dept. #5	CS60-0207383-089	04/22/04	03/09/05
Katherine Villas	CS60-0207383-090	04/22/04	10/07/04
Mallory Hill Country Club Units 108 & 109, Stillwater Villas, Virginia Vine Villas	CS60-0207383-091	04/22/04	12/07/04
	000000000000000000000000000000000000000	05/07/04	
and Virginia Trace Postal Park & NR Unit 110 & Elizabeth Villas	CS60-0207383-092 CS60-0207383-094	05/12/04	
Unit 117	CS60-0207383-095	06/11/04	
Unit 116	CS60-0207383-097	06/07/04	
Emmalee Villas	CS60-0207383-096	06/07/04	·····
Alexa Villas	CS60-0207383-098	00,01104	
Unit 123	CS60-0207383-099		
Carlton Villas	CS60-0207383-100		
Unit 122, Newport Villas & Villages of Largo PP & NRC	CS60-0207383-102	07/14/04	· · · ·
Janeann Villas	CS60-0207383-101	07/14/04	
Unit 115	CS60-0207383-104	07/16/04	
Natalie Villas	CS60-0207383-103	07/14/04	
The Villages Library	APP. TO BE WITHDRAWN	WITHDRAWN 10/18/04	N/A
Unit 120	CS60-0207383-106	08/12/04	
Unit 124	CS60-0207383-107	07/30/04	
Canal Street - PH III	CS60-0207383-108	09/16/04	
Unit 142 & Unit 145 App. 8/13/04	CS60-0207383-109	10/15/04	
Rosedale Villas & Crestwood Villas App. 8/13/04	CS60-0207383-110	10/27/04	
Hampton Villas	CS60-0207383-112	10/14/04	
Unit 119	CS60-0207383-111	10/15/04	
Unit 141 and Bonital Villas	CS60-0207383-113	10/14/04	
Unit 126	CS60-0207383-114	10/26/04	
Unit 101	CS60-0207383-115	10/29/04	
Unit 104	CS60-0207383-116	11/08/04	

\*

Wastewater Collection (continued)	Permit Number	Date of Issue	Date Cleared
Madison Villas	CS60-0207383-117	11/08/04	
Odell Circle PH V	CS60-0207383-118	11/08/04	
Cherry Vale Villas	CS60-0207383-119	11/24/04	03/08/05
Oak Bend Villas	CS60-0207383-120	11/23/04	
Lake Sumter Landing Professional Plaza*	CS60-0207383-121	12/23/05	
Unit 127	CS60-0207383-122	02/10/05	
Unit 146	CS60-0207383-123	01/21/05	
Unit 147	CS60-0207383-124	01/21/05	
Allandale Villas	CS60-0207383-125	01/21/05	
Sandhill Villas	CS60-0207383-126	02/10/05	
Grovewood Villas	CS60-0207383-127	02/01/05	
Holly Hill Villas	CS60-0207383-128	02/10/05	
Unit 121	CS60-0207383-129	02/16/05	
Tanglewood Villas App. 01/14/05			
Bob Evans	Ltr. Confirming Waiver 2/25/05	None Required	N/A
Oleander Villas App. 03/11/05		the second s	

Notice of Intent to Use General Permit

•

### EXHIBIT "K"

• •

#### METHOD OF FINANCING

North Sumter Utility, L.L. C. 1020 Lake Sumter Landing The Villages, FL 32162

March 18, 2004

Florida Public Service Commission 2540 Shumard Oak Boulevard Tallahassee, FL 32399-0850

Reference: North Sumter Utility Company, L.L.C. ("NSU")

Dear Sir,

NSU has financed and intends to finance the construction of its potable water and wastewater utility system with funds from the following three sources.

- 1. Debit financing NSU has issued \$23,150,000 of debt in the form of tax exempt bond financing. These funds were used to construct a substantial portion of the existing NSU facilities.
- 2. CIAC collections NSU will collect main extension charges for residential water in the amount of \$839 per hookup and for residential sewer in the amount of \$1,461 per hookup. These collections of CIAC will become substantial. At December 31, 2004 there were 2,889 residential hookups and it is anticipated that NSU will hookup approximately 4,000 residential homes per year beginning in 2005 and each year through build-out.
- 3. Loans from its affiliate The Villages of Lake-Sumter, Inc. has agreed to provide financial assistance to NSU in order for NSU to be able to expand and meet its financial obligations.

Please contact me should you need further information.

Very truly yours,

John F. Wise Treasurer

JFW/lct L0144

### EXHIBIT "L"

\* 4

## **REVISED TARIFF PAGES**

WATER TARIFF

t 1.

#### TERRITORY SERVED

CERTIFICATE NUMBER - 618 - W

COUNTY - Sumter

COMMISSION ORDER(s) APPROVING TERRITORY SERVED -

<u>Order Number</u>	Date Issued	Docket Number	<u>Filing Type</u>
PSC-02-0554-PAA-WS	April 23, 2002	010859-WS	Original Certificate
PSC-03-0768-FOF-WS	June 27,2003	021036-WS	Amendment
PSC-04-1123-FOF-WS	November 15, 2004	040704-WS	Amendment
PSC-05			Amendment

(Continued to Sheet No. 3.1)

H. G. MORSE ISSUING OFFICER

FIRST REVISED SHEET NO. 3.7 CANCELS ORIGINAL SHEET NO. 3.7

NAME OF COMPANY: NORTH SUMTER UTILITY COMPANY, LLC

WATER TARIFF (Continued from Sheet No. 3.6)

DESCRIPTION: (AREA "F")

THE NORTH 370.00 FEET OF THE SOUTH 420.00 FEET OF THE EAST 210.00 FEET OF THE SOUTHWEST 1/4 OF THE NORTHWEST 1/4 OF SECTION 2, TOWNSHIP 19 SOUTH, RANGE 23 EAST, SUMTER COUNTY, FLORIDA.

AND

DESCRIPTION: (AREA "G")

A PORTION OF THE WEST 1/2 OF THE SOUTHEAST 1/4 OF THE SOUTHWEST 1/4 OF SECTION 24, TOWNSHIP 18 SOUTH, RANGE 23 EAST, SUMTER COUNTY, FLORIDA, BEING DESCRIBED AS FOLLOWS.

BEGIN AT THE SOUTHEAST CORNER OF THE WEST 1/2 OF THE SOUTHEAST 1/4 OF THE SOUTHWEST 1/4 OF SAID SECTION 24; THENCE S89°45'06"W ALONG THE SOUTH LINE OF THE SOUTHWEST 1/4 OF SAID SECTION 24 A DISTANCE OF, 661.20 FEET TO THE WEST LINE OF THE SOUTHEAST 1/4 OF THE SOUTHWEST 1/4OF SAID SECTION 24; THENCE N00°17'53"E ALONG SAID WEST LINE 852.05 FEET; THENCE DEPARTING SAID WEST LINE N82°03'38"E, 668.64 FEET TO THE EAST LINE OF THE WEST 1/2 OF THE SOUTHEAST 1/4 OF THE SOUTHWEST 1/4 OF THE SOUTHEAST 1/4 OF THE SOUTHWEST 1/4 OF THE SOUTHWEST 1/4 OF THE SOUTHEAST 1/4 OF THE SOUTHEAST 1/4 OF THE SOUTHWEST 1/4 OF SAID SECTION 24; THENCE SO0°19'58"W ALONG SAID EAST LINE 941.54 FEET TO THE POINT OF BEGINNING.

AND

DESCRIPTION: (AREA "H")

A PORTION OF THE EAST 1/2 OF THE SOUTHEAST 1/4 OF THE SOUTHWEST 1/4 OF SECTION 24, TOWNSHIP 18 SOUTH, RANGE 23 EAST, SUMTER COUNTY, FLORIDA, BEING DESCRIBED AS FOLLOWS.

BEGIN AT THE NORTHEAST CORNER OF THE SOUTHEAST 1/4 OF THE SOUTHWEST 1/4 OF SAID SECTION 24; THENCE S00°22'03"W ALONG THE EAST LINE OF THE SOUTHWEST 1/4 OF SAID SECTION 24 A DISTANCE OF 148.51 FEET; THENCE DEPARTING SAID EAST LINE S67°34'11"W, 104.50 FEET; THENCE S69°49'06"W, 132.79 FEET; THENCE S72°10'36"W, 180.95 FEET; THENCE S74°43'06"W, 67.79 FEET; THENCE S74°19'34"W, 212.14 FEET TO THE WEST LINE OF THE EAST 1/2 OF THE SOUTHEAST 1/4 OF THE SOUTHWEST 1/4 OF SAID SECTION 24; THENCE N00°19'58"E ALONG SAID WEST LINE 361.16 FEET TO THE NORTH LINE OF THE SOUTHEAST 1/4 OF THE SOUTHWEST 1/4 OF SAID SECTION 24; THENCE N89°41'18"E ALONG SAID NORTH LINE, 662.01 FEET TO THE POINT OF BEGINNING.

(Continued to Sheet No. 3.8)

H. G. MORSE ISSUING OFFICER

WATER TARIFF (Continued from Sheet No. 3.7)

DESCRIPTION: (AREA "I")

A PORTION OF SECTION 21, TOWNSHIP 18 SOUTH, RANGE 23 EAST, SUMTER COUNTY, FLORIDA, BEING DESCRIBED AS FOLLOWS:

THE SOUTHEAST 1/4 OF SAID SECTION 21 LYING NORTH OF LAKE MIONA, LESS THE EAST 751.44 FEET AND LESS THE NORTH 33.00 FEET FOR C.R. 472, TOGETHER WITH THE EAST 330.00 FEET OF THE SOUTHWEST 1/4 OF SAID SECTION 21, LYING NORTH OF LAKE MIONA, LESS THE NORTH 33.00 FEET FOR C.R. 472.

DESCRIPTION: (AREA "J")

A PORTION OF SECTION 28, TOWNSHIP 18 SOUTH, RANGE 23 EAST, SUMTER COUNTY, FLORIDA, BEING DESCRIBED AS FOLLOWS.

COMMENCE AT THE SOUTHEAST CORNER OF THE WEST 1/2 OF THE NORTHEAST 1/4 OF SAID SECTION 28; THENCE N00°00'52"W ALONG THE EAST LINE OF THE WEST 1/2 OF THE NORTHEAST 1/4 OF SAID SECTION 28 A DISTANCE OF 661.98 FEET TO THE POINT OF BEGINNING; THENCE S89°55'20"W, 375.24 FEET; THENCE N38°08'20"W, 522.75 FEET; THENCE N64°39'00"W, 653.77 FEET; THENCE S89°55'40"W, 137.86 FEET; THENCE S00°04'20"E, 100.00 FEET; THENCE S89°55'40"W, 160.00 FEET; THENCE N14°15'00"W, 207.74 FEET; THENCE N52°34'00"W, 16.40 FEET; THENCE N79°10'00"E, 61.27 FEET; THENCE N05°32'35"W, 146.48 FEET; THENCE S79°10'00"W, 19.88 FEET; THENCE N06°31'14"W, 50.14 FEET; THENCE N12°30'00"W, 181.34 FEET: THENCE N87°57'20"W, 140.62 FEET: THENCE N32°03'34"W, 163.04 FEET: THENCE N36°53'24"W, 60.28 FEET; THENCE N29°33'25"W, 140.06 FEET; THENCE N45°27'38"W, 110.80 FEET; THENCE N40°19'43"E, 200.96 FEET; THENCE N59°29'17"E, 123.77 FEET; THENCE N56°34'45"E, 158.95 FEET; THENCE N64°07'45"E, 230.23 FEET; THENCE S71°57'03"E, 87.70 FEET; THENCE S24°37'52"E, 216.66 FEET; THENCE S20°00'03"E, 229.00 FEET; THENCE S21°37'47"E, 141.70 FEET; THENCE S48°11'31"E, 103.51 FEET; THENCE S82°47'11"E, 137.66 FEET; THENCE N78°51'59"E, 66.43 FEET; THENCE N89°03'36"E, 79.81 FEET; THENCE N83°45'14"E, 212.06 FEET; THENCE S86°15'00"E, 192.21 FEET; THENCE N79°29'35"E, 445.60 FEET TO THE EAST LINE OF THE WEST 1/2 OF THE NORTHEAST 1/4 OF SAID SECTION 28; THENCE S00°00'52E ALONG SAID EAST LINE 1,425.50 FEET TO THE POINT OF BEGINNING.

(Continued to Sheet No. 3.9)

H. G. MORSE ISSUING OFFICER

PRESIDENT \_\_\_\_\_\_ TITLE

WATER TARIFF (Continued from Sheet No. 3.8)

DESCRIPTION: (AREA "K")

•

THE SOUTHEAST 1/4 OF THE NORTHEAST 1/4 OF SECTION 3, TOWNSHIP 19 SOUTH, RANGE 23 EAST, LESS RIGHT-OF-WAY FOR COUNTY ROAD 466A, SUMTER COUNTY, FLORIDA.

DESCRIPTION: (AREA "L")

THE SOUTH 928.13 FEET OF THE WEST 248.05 FEET OF THE EAST 3/4 OF THE EAST 1/2 OF THE SOUTHEAST 1/4 OF THE NORTHEAST 1/4 OF SECTION 2, TOWNSHIP 19 SOUTH, RANGE 23 EAST, SUMTER COUNTY, FLORIDA, LESS THE RIGHT-OF-WAY FOR COUNTY ROAD 466A

H. G. MORSE ISSUING OFFICER

PRESIDENT \_\_\_\_\_

#### SECOND REVISED SHEET NO. 3.0 CANCELS FIRST REVISED SHEET NO. 3.0

NAME OF COMPANY: <u>NORTH SUMTER UTILITY COMPANY, LLC</u> WASTEWATER TARIFF

#### TERRITORY SERVED

CERTIFICATE NUMBER - 532-S

<u>COUNTY</u> - SUMTER

q K

COMMISSION ORDER(s) APPROVING TERRITORY SERVED -

<u>Order Number</u>	Date Issued	<u>Docket Number</u>	<u>Filing Type</u>
PSC-02-0554-PAA-WS	April 23, 2002	010859-WS	Original Certificate
PSC-03-0768-FOF-WS	June 27,2003	021036-WS	Amendment
PSC-04-1123-FOF-WS	November 15, 2004	040704-WS	Amendment
PSC-05			Amendment

(Continued to Sheet No. 3.1)

H. G. MORSE ISSUING OFFICER

PRESIDENT\_\_\_\_\_ TITLE

WASTEWATER TARIFF

(Continued from Sheet No. 3.6)

DESCRIPTION: (AREA "F")

THE NORTH 370.00 FEET OF THE SOUTH 420.00 FEET OF THE EAST 210.00 FEET OF THE SOUTHWEST 1/4 OF THE NORTHWEST 1/4 OF SECTION 2, TOWNSHIP 19 SOUTH, RANGE 23 EAST, SUMTER COUNTY, FLORIDA.

AND

DESCRIPTION: (AREA "G")

A PORTION OF THE WEST 1/2 OF THE SOUTHEAST 1/4 OF THE SOUTHWEST 1/4 OF SECTION 24, TOWNSHIP 18 SOUTH, RANGE 23 EAST, SUMTER COUNTY, FLORIDA, BEING DESCRIBED AS FOLLOWS.

BEGIN AT THE SOUTHEAST CORNER OF THE WEST 1/2 OF THE SOUTHEAST 1/4 OF THE SOUTHWEST 1/4 OF SAID SECTION 24; THENCE S89°45'06"W ALONG THE SOUTH LINE OF THE SOUTHWEST 1/4 OF SAID SECTION 24 A DISTANCE OF, 661.20 FEET TO THE WEST LINE OF THE SOUTHEAST 1/4 OF THE SOUTHWEST 1/4OF SAID SECTION 24; THENCE N00°17'53"E ALONG SAID WEST LINE 852.05 FEET; THENCE DEPARTING SAID WEST LINE N82°03'38"E, 668.64 FEET TO THE EAST LINE OF THE WEST 1/2 OF THE SOUTHEAST 1/4 OF THE SOUTHWEST 1/4 OF SAID SECTION 24; THENCE SO0°19'58"W ALONG SAID EAST LINE 941.54 FEET TO THE POINT OF BEGINNING.

AND

DESCRIPTION: (AREA "H")

A PORTION OF THE EAST 1/2 OF THE SOUTHEAST 1/4 OF THE SOUTHWEST 1/4 OF SECTION 24, TOWNSHIP 18 SOUTH, RANGE 23 EAST, SUMTER COUNTY, FLORIDA, BEING DESCRIBED AS FOLLOWS.

BEGIN AT THE NORTHEAST CORNER OF THE SOUTHEAST 1/4 OF THE SOUTHWEST 1/4 OF SAID SECTION 24; THENCE S00°22'03"W ALONG THE EAST LINE OF THE SOUTHWEST 1/4 OF SAID SECTION 24 A DISTANCE OF 148.51 FEET; THENCE DEPARTING SAID EAST LINE S67°34'11"W, 104.50 FEET; THENCE S69°49'06"W, 132.79 FEET; THENCE S72°10'36"W, 180.95 FEET; THENCE S74°43'06"W, 67.79 FEET; THENCE S74°19'34"W, 212.14 FEET TO THE WEST LINE OF THE EAST 1/2 OF THE SOUTHEAST 1/4 OF THE SOUTHWEST 1/4 OF SAID SECTION 24; THENCE N00°19'58"E ALONG SAID WEST LINE 361.16 FEET TO THE NORTH LINE OF THE SOUTHEAST 1/4 OF THE SOUTHWEST 1/4 OF SAID SECTION 24; THENCE N00°19'58"E ALONG SAID SECTION 24; THENCE N08°41'18"E ALONG SAID NORTH LINE, 662.01 FEET TO THE POINT OF BEGINNING.

(Continued to Sheet No. 3.8)

<u>H. G. MORSE</u> ISSUING OFFICER

WASTEWATER TARIFF

(Continued from Sheet No. 3.7)

#### DESCRIPTION: (AREA "I")

A PORTION OF SECTION 21, TOWNSHIP 18 SOUTH, RANGE 23 EAST, SUMTER COUNTY, FLORIDA, BEING DESCRIBED AS FOLLOWS:

THE SOUTHEAST 1/4 OF SAID SECTION 21 LYING NORTH OF LAKE MIONA, LESS THE EAST 751.44 FEET AND LESS THE NORTH 33.00 FEET FOR C.R. 472, TOGETHER WITH THE EAST 330.00 FEET OF THE SOUTHWEST 1/4 OF SAID SECTION 21, LYING NORTH OF LAKE MIONA, LESS THE NORTH 33.00 FEET FOR C.R. 472.

DESCRIPTION: (AREA "J")

A PORTION OF SECTION 28, TOWNSHIP 18 SOUTH, RANGE 23 EAST, SUMTER COUNTY, FLORIDA, BEING DESCRIBED AS FOLLOWS.

COMMENCE AT THE SOUTHEAST CORNER OF THE WEST 1/2 OF THE NORTHEAST 1/4 OF SAID SECTION 28; THENCE N00°00'52"W ALONG THE EAST LINE OF THE WEST 1/2 OF THE NORTHEAST 1/4 OF SAID SECTION 28 A DISTANCE OF 661.98 FEET TO THE POINT OF BEGINNING; THENCE S89°55'20"W, 375.24 FEET; THENCE N38°08'20"W, 522.75 FEET; THENCE N64°39'00"W, 653.77 FEET; THENCE S89°55'40"W, 137.86 FEET: THENCE S00°04'20"E, 100.00 FEET; THENCE S89°55'40"W, 160.00 FEET; THENCE N14°15'00"W, 207.74 FEET; THENCE N52°34'00"W, 16.40 FEET; THENCE N79°10'00"E, 61.27 FEET; THENCE N05°32'35"W, 146.48 FEET; THENCE S79°10'00"W, 19.88 FEET; THENCE N06°31'14"W, 50.14 FEET; THENCE N12°30'00"W, 181.34 FEET: THENCE N87°57'20"W, 140.62 FEET; THENCE N32°03'34"W, 163.04 FEET; THENCE N36°53'24"W, 60.28 FEET; THENCE N29°33'25"W, 140.06 FEET; THENCE N45°27'38"W, 110.80 FEET; THENCE N40°19'43"E, 200.96 FEET; THENCE N59°29'17"E, 123.77 FEET; THENCE N56°34'45"E, 158.95 FEET; THENCE N64°07'45"E, 230.23 FEET; THENCE S71°57'03"E, 87.70 FEET; THENCE S24°37'52"E, 216.66 FEET; THENCE S20°00'03"E, 229.00 FEET; THENCE S21°37'47"E, 141.70 FEET; THENCE S48°11'31"E, 103.51 FEET; THENCE S82°47'11"E, 137.66 FEET; THENCE N78°51'59"E, 66.43 FEET; THENCE N89°03'36"E, 79.81 FEET; THENCE N83°45'14"E, 212.06 FEET; THENCE S86°15'00"E, 192.21 FEET; THENCE N79°29'35"E, 445.60 FEET TO THE EAST LINE OF THE WEST 1/2 OF THE NORTHEAST 1/4 OF SAID SECTION 28; THENCE S00°00'52E ALONG SAID EAST LINE 1.425.50 FEET TO THE POINT OF BEGINNING.

(Continued to Sheet No. 3.9)

H. G. MORSE ISSUING OFFICER

WASTEWATER TARIFF

د ۲

(Continued from Sheet No. 3.8)

#### DESCRIPTION: (AREA "K")

THE SOUTHEAST 1/4 OF THE NORTHEAST 1/4 OF SECTION 3, TOWNSHIP 19 SOUTH, RANGE 23 EAST, LESS RIGHT-OF-WAY FOR COUNTY ROAD 466A, SUMTER COUNTY, FLORIDA.

#### DESCRIPTION: (AREA "L")

THE SOUTH 928.13 FEET OF THE WEST 248.05 FEET OF THE EAST 3/4 OF THE EAST 1/2 OF THE SOUTHEAST 1/4 OF THE NORTHEAST 1/4 OF SECTION 2, TOWNSHIP 19 SOUTH, RANGE 23 EAST, SUMTER COUNTY, FLORIDA, LESS THE RIGHT-OF-WAY FOR COUNTY ROAD 466A

H. G. MORSE ISSUING OFFICER

### EXHIBIT "M"

۴

### COPIES OF WATER AND WASTEWATER CERTIFICATES

#### FLORIDA PUBLIC SERVICE COMMISSION

Certificate Number

618 - W

Upon consideration of the record it is hereby ORDERED that authority be and is hereby granted to:

North Sumter Utility Company, L.L.C.

Whose principal address is:

1100 Main Street The Villages, FL 32159-7719 (Sumter County)

to provide water service in accordance with the provision of Chapter 367, Florida Statutes, the Rules, Regulations and Orders of this Commission in the territory described by the Orders of this Commission.

This Certificate shall remain in force and effect until suspended, cancelled or revoked by Orders of this Commission.

ORDER PSC-02-0179-FOF-WS ORDER ORDER ORDER ORDER DOCKET 010859-WS DOCKET DOCKET DOCKET DOCKET

BY ORDER OF THE FLORIDA PUBLIC SERVICE COMMISSION

Commission Clerk and Administrative Services Director

#### FLORIDA PUBLIC SERVICE COMMISSION

Certificate Number

532 - S

Upon consideration of the record it is hereby ORDERED that authority be and is hereby granted to:

North Sumter Utility Company, L.L.C.

Whose principal address is:

1100 Main Street The Villages, FL 32159-7719 (Sumter County)

to provide wastewater service in accordance with the provision of Chapter 367, Florida Statutes, the Rules, Regulations and Orders of this Commission in the territory described by the Orders of this Commission.

This Certificate shall remain in force and effect until suspended, cancelled or revoked by Orders of this Commission.

ORDER PSC-02-0179-FOF-WS ORDER ORDER ORDER ORDER DOCKET 010859-WS DOCKET DOCKET DOCKET DOCKET

BY ORDER OF THE FLORIDA PUBLIC SERVICE COMMISSION

Commission Clerk and Administrative Services Director

#### EXHIBIT "N"

### AFFIDAVIT OF CURRENT ANNUAL REPORT AND TARIFFS

#### <u>AFFIDAVIT</u>

#### STATE OF FLORIDA

#### COUNTY OF SEMINOLE

Before me, the undersigned authority, authorized to administer oaths and take acknowledgments, personally appeared MARTIN S. FRIEDMAN, ESQUIRE, who, after being duly sworn on oath, did depose on oath and say that he is the attorney for NORTH SUMTER UTILITY COMPANY, LLC, that NORTH SUMTER UTILITY COMPANY, LLC has a Tariff on file with the Public Service Commission; and that on March 29, 2005, he verified on the Public Service Commission's website that NORTH SUMTER UTILITY COMPANY, LLC, has a current Annual Report on file.

FURTHER AFFIANT SAYETH NAUGHT.

MARTIN S. FRIEDMAN

Sworn to and subscribed before me this 2005, by MARTIN S. FRIEDMAN, who is personally known to me.



D. Michele Parks Y COMMISSION # DD152693 EXPIRES September 24, 2006 BONDED THRU TROY FAIN INSURANCE INC PRINTED NAME: \_\_\_\_\_ NOTARY PUBLIC My Commission Expires:

EXHIBIT "N"

### EXHIBIT "O"

\*\*

#### AFFIDAVIT OF MAILING NOTICE TO GOVERNMENTAL ENTITIES

(To be late filed)

#### EXHIBIT "P"

r +

#### AFFIDAVIT OF MAILING NOTICE TO PROPERTY OWNERS

(To be late filed)

## EXHIBIT "Q"

Ĕ

## AFFIDAVIT OF PUBLISHING NOTICE IN NEWSPAPER

(To be late filed)