ORIGINAL

RUTLEDGE, ECENIA, PURNELL & HOFFMAN

PROFESSIONAL ASSOCIATION ATTORNEYS AND COUNSELORS AT LAW

STEP	PHEN A. ECENIA		DOST OFFICE BOY FEE	22202 0551	R. DAVID PR	RESCOTT	
	ARD M. ELLIS		POST OFFICE BOX 551 215 SOUTH MONROE STR		HAROLD F. >	K. PURNEL	L .
	NETH A. HOFFMAN		TALLAHASSEE, FLORID		MARSHA E.	RULE	
LORE	ENA A. HOLLEY				GARY R. RU	TLEDGE	
MICH	IAEL G. MAIDA		TELEPHONE (850)	681-6788	MAGGIE M.	SCHULTZ	
	TIN P. McDONNELL EPHEN MENTON	received with filing and f al for deposit. Fiscal to the mation to Records	TELEPHONE (850)	681-6515	GOVERNME PARSONS B		ISULTANTS
	to Fisc	al for deposit. Fiscal tall for deposit. Fiscal tall for deposit.	Manambar 1 2	006	MARGARET		JNI
	qeboa	- seto forward	de de de la	000			
	Info	SM CONTRACTOR WILLIAM	December 1, 2				
	Ms. Blanca l	Bayo, Director		HAND DEL	IVERY		
		Clerk and Admin	istrative Services				
		ic Service Commis					
		rd Oak Boulevard				9	\Box
		Conference Cente			يانحام		武
	Room 110	Comerciae Cent	<i>7</i> 1		$\stackrel{\sim}{\Box}$	330	m
		TT 22200 0050			\Box	1	***************************************
	ramanassee,	FL 32399-0850			T = 0		
	_				ERK		
	Re:	Docket No. 060	368-WS			ö	
	Dear Ms. Ba	iyo:			7.7970	ē	SS
		osed for filing in the the following doc		ocket on behalf of Aqua Util	ities Flor	ida, In	ic.
	1. or Revised S Invested Cha	Service Availabili		r's Application for Increased Approval of Allowance for			
CMP							
COM 5	2.			ll, Rate and Engineering l			
COM 7	Requirement	ts ("MFRs") in acco	ordance with Rule 25-3	30.437, Florida Administrativ	re Code ar	nd For	m
CTR	PSC-ECR19	 A Table of Cont 	ents to the MFRs is a	ttached hereto as Exhibit A t	o this let	ter.	
ECR							
EUR	3.	One copy of a	detailed map for each	n water and wastewater syst	em, show	ving tl	ne
GCL 2	location and	size of each system	n's distribution and co	ollection lines, plant sites and	I the loca	tion ar	ıd
OPC				, included in Volume 5 to the			
,			Administrative Code;	,		,	
RCA _			zammonan (c code,				
SCR	4.	-		IFRs containing the addition	_		_
SGA		- '	-30.440(2)-(10), Flori	da Administrative Code, are a	ilso inclu	ded wi	th
i.	the MFRs fil	led herewith;					
SEC _	5.	Two copies of	Volume 7 to the MFI	Rs containing Schedule E-14	4 entitled	l Billi	าฮ
OTH	٥.	I WO COPIOS OI	· STATIO / TO THE IVII I	as sometime concurred.	· OHUHOU		' 5

Analysis Schedules, as required by Rule 25-30.437(4), Florida Administrative DOG MENT NUMBER - DATE

OTH

RUTLEDGE, ECENIA, PURNELL & HOFFMAN

Ms. Blanca Bayo, Director Page 2 December 1, 2006

- 6. Sixteen copies of the Prefiled Direct Testimony and Exhibits of AUF witnesses Robert M. Griffin, Gerard P. Connolly, Jr., Jack Schreyer, John M. Lihvarcik, Stephen Anzaldo, Gary C. White and John F. Guastella; and
- 7. The filing fees of \$9,000.00 for AUF's Application for Increased Rates and \$4,500.00 for AUF's Application for Increased or Revised Service Availability Charges and for Approval of AFPI Charges.

A copy of AUF's Petition has been mailed on this date to the Chief Executive Officer of the governing body of each municipality and county within the service areas included in this rate request. Each copy of AUF's Petition provided to such Chief Executive Officers is accompanied by a statement that a copy of the MFRs when accepted by the Commission can be obtained from AUF upon request, as required by Rule 25-22.0407(2), Florida Administrative Code.

Pursuant to Rule 25-30.4345(2), Florida Administrative Code, a copy of AUF's Application for Increased or Revised Service Availability Charges and for Approval of AFPI Charges has been provided at AUF's official headquarters and business offices in the State of Florida, as well as at a county library in each county included in this docket.

Please acknowledge receipt of these documents by stamping the extra copy of this letter "filed" and returning the copy to me.

Thank you for your assistance with this filing.

Sincerely,

Kenneth A. Hoffman

KAH/rl Enclosures

cc:

Kathy L. Pape, Esq.

Roseanne Gervasi, Esq.

Katherine Fleming, Esq.

Aquautilities\Bayo.dec 01 06

AQUA UTILITIES FLORIDA, INC. 12/1/06 RATE REQUEST FILING FLORIDA DOCKET # 060368 WS

SUMMARY OF ORGANIZATION OF VOLUMES, BOOKS, PAGES, AND CONTENTS FOR MFR's FILED WITH THE FLORIDA PUBLIC SERVICE COMMISSION

VOLUME #	#BOOKS PER VOLUME	#PAGES BOOK	#BOUND BOOKS	CONTENTS	
1	1	167	58	MFR Schedules A through G for each individual filing	
2	1	10	15	County Summary for MFR Schedules A1 & 2, B1 & 2, D1, E1, E13S and E13W	
3	1	59	1	AFPI	
4	1	21	1	Service Availability	
5	2	109	@	Additional Engineering Information System Maps	
6				Additional Engineering Information - All Other Data excluding System Maps	
Bk1	1	239	1	Department of Environmental Protection Permits - All Water Systems	
Bk 2A	1	257	1	Department of Environmental Protection Permits - Wastewater Systems - Arredondo to Palm Terrace	
Bk 2B	1	206	1	Department of Environmental Protection Permits - Wastewater Systems - Park Manor to Village Water - Wastewater	
Bk3	1	180	1	Drinking Water Quality Reports and DEP Notices	
Bk4	1	67	1	Vehicles Leased, Field Employees Duties and Responsibilities, DEP Violations and Consent Orders	
7				Bill Analysis - Schedule E-14 details	
BK 1	1	201	1	Bill Analysis - Schedule E-14 details - Arredondo to Orange Hill/ Sugar Creek	
Bk 2	1	203	1	Bill Analysis - Schedule E-14 details - Palm Port to Zephyr Shores	

:\USERS\KEN\AQUACHART.wpd



ORIGINAL

BEFORE THE FLORIDA PUBLIC SERVICE COMMISSION

In re: Application for increase in water)
And wastewater rates in Alachua, Brevard,)
Highlands, Lake, Lee, Marion, Orange, Palm	Docket No. 060368-WS
Beach, Pasco, Polk, Putnam, Seminole,	Filed: December 1, 2006
Sumter, Volusia, and Washington Counties)
by AquaSource Utility, Inc. d/b/a Aqua)
Utilities Florida, Inc., Arredondo Utility)
Company, Inc. d/b/a Aqua Utilities)
Florida, Inc., Jasmine Lakes Utilities)
Corporation d/b/a Aqua Utilities)
Florida, Inc., Crystal River Utilities, Inc.)
d/b/a Aqua Utilities Florida, Inc., Ocala)
Oaks Utilities, Inc. d/b/a Aqua Utilities)
Florida, Inc. and Aqua Utilities Florida, Inc.)

APPLICATION OF AQUA UTILITIES FLORIDA, INC. FOR INCREASED RATES, INCREASED OR REVISED SERVICE AVAILABILITY CHARGES, AND FOR APPROVAL OF ALLOWANCE FOR FUNDS PRUDENTLY INVESTED CHARGES

Aqua Utilities Florida, Inc. (hereinafter referred to as "AUF" or "Applicant"), by and through its undersigned counsel and pursuant to Sections 367.081, 367.082, and 367.101, Florida Statutes, and Rules 25-30.434, 25-30.436, and 25-30.565, Florida Administrative Code, hereby files this Application for increased rates and increased service availability charges for its systems in Alachua, Brevard, Highlands, Lake, Lee, Marion, Orange, Palm Beach, Pasco, Polk, Putnam, Seminole, Sumter, Volusia, and Washington Counties, and for approval of allowance for funds prudently invested ("AFPI") charges for certain systems located in Highlands, Lake, Polk, Putnam, Seminole, Sumter, and Washington Counties.

I. <u>APPLICANT INFORMATION</u>

1. The name of the Applicant as it appears on the Applicant's certificates and mailing address of the Applicants is:

DOCUMENT NUMBER-DATE

1 1 0 3 4 DEC -1 8

EPSC-COMMISSION CLERK

Aqua Utilities Florida, Inc. 6960 Professional Parkway East Sarasota, Florida 34240 (941) 907-7400 (Telephone) (941) 907-7401 (Facsimile)

2. The names and addresses of the Applicant's authorized representatives

Kenneth A. Hoffman, Esquire Marsha E. Rule, Esquire Rutledge, Ecenia, Purnell & Hoffman, P.A. P.O. Box 551 Tallahassee, FL 32302-0551 (850) 681-6788 (Telephone) (850) 681-6515 (Facsimile)

-and-

are:

Kathy L. Pape Vice President, Treasurer and Rate Counsel Aqua America, Inc. 762 West Lancaster Avenue Bryn Mawr, PA 19010 (610) 645-1142 (Telephone) (610) 519-0989 (Facsimile)

3. AUF was incorporated on July 2, 2003 under the laws of the State of Florida and is currently authorized to conduct business in the State of Florida. AUF is a wholly-owned subsidiary of its parent company, Aqua America, Inc., ("Aqua America," formerly Philadelphia Suburban Company). Aqua America is based in Bryn Mawr, Pennsylvania and is the largest publicly traded water and wastewater utility based in the United States providing service to more than 800,000 customers in thirteen states. Aqua America's address is:

¹ AUF was originally incorporated as Aqua America Florida, Inc. but changed its name to Aqua Utilities Florida, Inc. on November 17, 2003.

Aqua America, Inc. 762 West Lancaster Avenue Bryn Mawr, PA 19010 (610) 645-1142 (Telephone) (610) 519-0989 (Facsimile)

- 4. AUF provides water and wastewater service in eighty service areas (56 water and 24 wastewater service areas) in 15 counties pursuant to certificates issued by the Commission. As a result of a recent corporate reorganization, AUF became the sole share holder of the eighty Commission-regulated water and wastewater systems that are the subject of this Application. AUF's corporate reorganization was acknowledged by the Commission in Order No. PSC-06-0973-FOF-WS issued November 22, 2006, in Docket No. 060643-WS, effective November 22, 2006.
- 5. Attached hereto as **Exhibit** "A" is a list of each system organized by county showing with the number of the last Commission docket and Order in which the rates for each system were previously established and/or approved by the Commission.
- 6. Attached hereto as **Exhibit "B"** is a list of addresses of each location within each county affected by this Application where the Application and supporting documents will be available for customer inspection during the time the rate case is pending. A copy of this Application and supporting documents will also be made available for public inspection at AUF's local offices during regular business hours at the following addresses:

Aqua Utilities Florida, Inc. 6960 Professional Parkway East Sarasota, Florida 34240 (941) 907-7400 Aqua Utilities Florida, Inc. 1100 Thomas Avenue Leesburg, Florida 34748 (352) 787-0980

7. An affidavit signed by John M. Lihvarcik, the Vice President and Chief Operating Officer of AUF, stating that the Applicant will comply with the noticing

requirements set forth in Rules 25-22.0407 and 25-30.4345, Florida Administrative Code, for applications for water and wastewater rate increases, increased or revised service availability charges, and approval of AFPI charges is attached hereto as **Exhibit "C"**.

- 8. AUF requests that this Application be scheduled for a formal administrative hearing rather than the Proposed Agency Action procedure outlined in Section 367.081(8), Florida Statutes.
- 9. Two checks in the amount of \$9,000 and \$4,500 accompany this Application as the filing fees required by Section 367.091(6), Florida Statutes, and Rule 25-30.020, Florida Administrative Code, for AUF's requests for increased water and wastewater rates and increased or revised service availability charges, respectively.
- 10. Except as may be specifically identified herein, AUF does not know of any manner in which this Application deviates from the policies, procedures or guidelines prescribed by relevant rules.
- 11. There has been no new land recorded on AUF's books since rate base was last established for each of the eighty systems through various Commission Orders.

II. APPLICATION FOR INCREASE IN RATES

- 12. Sixteen copies of AUF's Financial, Rate and Engineering Minimum Filing Requirements ("MFRs"), in accordance with Rule 25-30.437, Florida Administrative Code and Form PSC/ECR 19, have been filed contemporaneously herewith. Attached hereto as **Exhibit "D"** is an Index to the MFRs.
- 13. Sixteen copies of the Direct Testimonies of AUF's witnesses Robert M. Griffin, Gerard P. Connolly, Jr., Jack Schreyer, John M. Lihvarcik, Stephen Anzaldo, Gary C. White and John F. Guastella filed in support of this Application and MFRs in

accordance with Rule 25-30.436(2), Florida Administrative Code, have been filed contemporaneously herewith.

- 14. One copy of a detailed map per water and wastewater system, showing the location and size of each system's distribution and collection lines, its plant sites, and the location and respective classification of each system's customers, are labeled Volume V to the MFRs and filed herewith pursuant to Rule 25-30.440(1), Florida Administrative Code.
- 15. Two copies of Volume VI to the MFRs containing the Additional Engineering Information required by Rule 25-30.440(2) (10), Florida Administrative Code, are included with the MFRs filed herewith.
- 16. Two copies of Volume VII to the MFRs containing Schedule E-14, entitled Billing Analysis Schedules as required by Rule 25-30.437(4), Florida Administrative Code, are included with the MFRs filed herewith.

III. INTERIM RATES

17. Pursuant to Section 367.082, Florida Statutes, AUF also seeks the authority to collect interim rates until the effective date of the Commission's Final Order on AUF's Application for increase in rates. AUF's request for interim rates is based on the historic test year ended December 31, 2005. In accordance with Rule 25-30.437(5), Florida Administrative Code, included with the MFRs filed herewith, AUF has submitted schedules reflecting rate base, cost of capital, and net operating income on an historical basis, with schedules of all adjustments thereto, supporting the granting of interim rates. These schedules demonstrate that AUF is earning below its range of reasonable return as calculated in accordance with Section 367.082(5), Florida Statutes, AUF hereby waives

the 60-day statutory requirement for the Commission to rule on its request for interim rates up to and until February 13, 2007.

IV. SERVICE AVAILABILITY AND AFPI CHARGES

- 18. Pursuant to Section 367.101, Florida Statutes and Rules 25-30.565 and 25-30.434, Florida Administrative Code, AUF also requests the approval of increased or revised service availability charges for all of the systems included in this Application, and AFPI charges for certain systems located in Highlands, Lake, Polk, Putnam, Seminole, Sumter, and Washington Counties.
- 19. Attached hereto as **Exhibit** "E" is a list of each system organized by county, along with the number of the last Commission docket and Order, if any, in which the service availability charges for each system was previously established and/or approved by the Commission. Attached hereto as **Exhibit** "F" is a list of each system included in this application wherein the establishment of an AFPI charge is being requested, organized by county, along with the number of the last Commission docket and Order, if any, in which an AFPI charge was previously established and/or approved by the Commission.
- 20. Pursuant to the noticing requirements set forth in Rule 25-30.4345, upon filing this Application, AUF has published a notice of its Application for the establishment of AFPI charges and/or increased service availability charges in a newspaper of general circulation in the service areas included in the Application. AUF has also mailed a notice of its Application for the establishment of AFPI charges and/or increased service availability charges to all persons in the service areas included in the Application who have filed a written request for service or who have been provided a

written estimate for service within the 12 calendar months prior to the month this Application is filed. Attached hereto as **Exhibit "G"** are copies of these mailed notices. AUF will provide copies of the published notice to the Commission upon receiving confirmation of each publication.

- 21. The information and schedules required by Rule 25-30.434, Florida Administrative Code, in support of AUF's request for the establishment of AFPI charges, are contained in Volume III of the MFRs filed herewith. The prefiled direct testimony of AUF witness John F. Guastella filed herewith, explains the basis for the requested establishment of AFPI charges.
- 22. The information and schedules AUF's request for increased service availability charges, are contained in Volume IV of the MFRs filed herewith. The prefiled direct testimony of AUF witness John F. Guastella filed herewith explains the basis for and supports the requested changes in charges and conditions.
- 23. A copy of this Application and the supporting exhibits for an increase in service availability charges and for establishment of AFPI charges shall be made available for public inspection at AUF's local office located in Sarasota, Florida, during the office's regular posted business hours, as well as at each location listed in Exhibit "B."

WHERFORE, AUF respectfully requests that the Commission:

- A. Accept jurisdiction of this Application for increased rates, service availability charges and establishment of AFPI charges;
 - B. Approve the collection of interim rates as requested herein;
- C. Approve final increased rates, service availability charges and establishment of AFPI charges as requested herein;

D. Grant such further relief as the Commission deems fair, just, equitable and appropriate.

Respectfully submitted this 1st day of December, 2006.

Kenneth A. Hoffman, Esquire

Marsha E. Rule, Esquire

Rutledge, Ecenia, Purnell & Hoffman, P.A.

P.O. Box 551

Tallahassee, Florida 32302-0551

(850) 681-6788 (Telephone)

(850) 681-6515 (Facsimile)

-and-

Kathy L. Pape Vice President, Treasurer and Rate Counsel Aqua America, Inc. 762 West Lancaster Avenue Bryn Mawr, PA 19010 (610) 645-1142 (Telephone) (610) 519-0989 (Facsimile)

Attorneys for Aqua Utilities Florida, Inc.

CERTIFICATE OF SERVICE


I HEREBY CERTIFY that a copy of the foregoing Application of Aqua Utilities, Florida, Inc. for Increased Rates, Increased or Revised Service Availability Charges, and for Approval of Allowance for Funds Prudently Invested Charges has been furnished by Hand Delivery to the following this 1st day of December, 2006:

Roseanne Gervasi, Esq.
Office of General Counsel
Florida Public Service Commission
2540 Shumard Oak Boulevard
Tallahassee, Florida 32399-0850

Katherine Fleming, Esq.
Office of General Counsel
Florida Public Service Commission
2540 Shumard Oak Boulevard
Tallahassee, Florida 32399-0850

Kenneth A. Hoffman, Esq

SYSTEM BY COUNTY	COMMISSION DOCKET	COMMISSION ORDER	
ALACHUA COUNTY			
Arredondo Farms – water	951234-WS	PSC-96-0728-FOF-WS	
Arredondo Farms – wastewater	951234-WS	PSC-96-0728-FOF-WS	
Arredondo Estates – water	951234-WS	PSC-96-0728-FOF-WS	
BREVARD COUNTY			
Kingswood – water	950495-WS	PSC-96-1320-FOF-WS	
Oakwood – water	950495-WS	PSC-96-1320-FOF-WS	
HIGHLANDS			
Leisure Lakes – water	950495-WS	PSC-96-1320-FOF-WS	
Leisure Lakes – wastewater	950495-WS	PSC-96-1320-FOF-WS	
Lake Josephine – water	950020-WS	PSC-95-1044-FOF-WU	
Sebring Lakes – water	960517-WS	PSC-96-1389-FOF-WS	
LAKE COUNTY			
Carlton Village – water	950495-WS	PSC-96-1320-FOF-WS	
East Lake Harris Estates – water	950495-WS	PSC-96-1320-FOF-WS	
Fern Terrace – water	950495-WS	PSC-96-1320-FOF-WS	
JS - 48 Estates – water	941107-WU	PSC-95-0474-FOF-WU	
Friendly Center – water	950495-WS	PSC-96-1320-FOF-WS	
Grand Terrace – water	950495-WS	PSC-96-1320-FOF-WS	
Haines Creek – water	870008-WU	Order No.18000	
Hobby Hills – water	950495-WS	PSC-96-1320-FOF-WS	
Holiday Haven – water	950495-WS	PSC-96-1320-FOF-WS	
Holiday Haven – wastewater	950495-WS	PSC-96-1320-FOF-WS	
Imperial Mobile Terrace – water	950495-WS	PSC-96-1320-FOF-WS	
JS - Kings Cove – water	940496-WS	PSC-95-0129-FOF-WS	
JS - Kings Cove – wastewater	940496-WS	PSC-95-0129-FOF-WS	
Morningview – water	950495-WS	PSC-96-1320-FOF-WS	
Morningview – wastewater	950495-WS	PSC-96-1320-FOF-WS	
Palms Mobile Home Park – water	950495-WS	PSC-96-1320-FOF-WS	
Picciola Island - water	950495-WS	PSC-96-1320-FOF-WS	
Piney Woods – water	950495-WS	PSC-96-1320-FOF-WS	
Quail Ridge – water	950495-WS	PSC-96-1320-FOF-WS	
Ravenswood – water	950636-WU	PSC-95-1165-FOF-WU	
Silver Lake Estates/Western	950495-WS	PSC-96-1320-FOF-WS	
Shores – water			
Skycrest – water	950495-WS	PSC-96-1320-FOF-WS	



Stone Mountain – water	950495-WS	PSC-96-1320-FOF-WS
JS - Summit Chase - water	981779-WS	PSC-99-2115-PAA-WS
		(Transfer Order)
JS - Summit Chase – wastewater	981779-WS	PSC-99-2115-PAA-WS
		(Transfer Order)
Valencia Terrace – water	950495-WS	PSC-96-1320-FOF-WS
Valencia Terrace – wastewater	950495-WS	PSC-96-1320-FOF-WS
Venetian Village – water	950495-WS	PSC-96-1320-FOF-WS
Venetian Village – wastewater	950495-WS	PSC-96-1320-FOF-WS
LEE COUNTY		
South Seas – wastewater	881518-SU	Order No. 22094
MARION COUNTY		
Ocala Oaks – water	981907-WU	PSC-99-2499-FOF-WU
		(Transfer Order)
ORANGE COUNTY		
Tangerine – water	950495-WS	PSC-96-1320-FOF-WS
PALM BEACH COUNTY		
Lake Osborne Estates – water	950641-WU	PSC-96-0357-FOF-WU
PASCO COUNTY		
Jasmine Lakes – water	920148-WS	PSC-93-1675-FOF-WS
Jasmine Lakes – wastewater	950495-WS	PSC-96-1320-FOF-WS
Palm Terrace – water	950495-WS	PSC-96-1320-FOF-WS
Palm Terrace – wastewater	950495-WS	PSC-96-1320-FOF-WS
Zephyr Shores – water	950495-WS	PSC-96-1320-FOF-WS
Zephyr Shores – wastewater	950495-WS	PSC-96-1320-FOF-WS
POLK COUNTY		
Gibsonia Estates – water	950495-WS	PSC-96-1320-FOF-WS
Lake Gibson Estates – water	950495-WS	PSC-96-1320-FOF-WS
Lake Gibson Estates – wastewater	950495-WS	PSC-96-1320-FOF-WS
Orange Hill/Sugar Creek – water	950495-WS	PSC-96-1320-FOF-WS
Rosalie Oaks – water	961014-WS	PSC-98-0371-FOF-WS
		(Order granting Grandfather Certificates)
Rosalie Oaks – wastewater	961014-WS	PSC-98-0371-FOF-WS
1000000		(Order granting Grandfather Certificates)

Village Water – water	960989-WS	PSC-96-1568-FOF-WS
_		(Order granting Grandfather
		Certificates)
Village Water – wastewater	960989-WS	PSC-96-1568-FOF-WS
		(Order granting Grandfather
		Certificates)
PUTNAM COUNTY		
Beecher's Point – water	950495-WS	PSC-96-1320-FOF-WS
Beecher's Point – wastewater	950495-WS	PSC-96-1320-FOF-WS
Hermits Cove – water	950495-WS	PSC-96-1320-FOF-WS
Interlachen Lakes Estates – water	950495-WS	PSC-96-1320-FOF-WS
Park Manor – wastewater	950495-WS	PSC-96-1320-FOF-WS
Palm Port – water	950495-WS	PSC-96-1320-FOF-WS
Palm Port – water	950495-WS	PSC-96-1320-FOF-WS
Pomona Park – water	950495-WS	PSC-96-1320-FOF-WS
River Grove – water	950495-WS	PSC-96-1320-FOF-WS
Silver Lake Oaks – water	950495-WS	PSC-96-1320-FOF-WS
Silver Lake Oaks – water	950495-WS	PSC-96-1320-FOF-WS
St. Johns Highlands – water	950495-WS	PSC-96-1320-FOF-WS
Welaka/Saratoga Harbour – water	950495-WS	PSC-96-1320-FOF-WS
Wootens – water	 	
wootens – water	950495-WS	PSC-96-1320-FOF-WS
SEMINOLE COUNTY		
Chuluota – water	950495-WS	PSC-96-1320-FOF-WS
Chuluota – wastewater	950495-WS	PSC-96-1320-FOF-WS
Florida Central Commerce Park -	950495-WS	PSC-96-1320-FOF-WS
wastewater		
Harmony Homes – water	950495-WS	PSC-96-1320-FOF-WS
SUMTER COUNTY		
The Woods – water	960643-WS	PSC-97-0312-FOF-WS
The Woods Water		(Transfer Order)
The Woods – wastewater	960643-WS	PSC-97-0312-FOF-WS
THE WEST WASTERNAME.	300013 115	(Transfer Order)
		(Transfer Grace)
VOLUSIA COUNTY		
Jungle Den – water	950495-WS	PSC-96-1320-FOF-WS
Jungle Den – wastewater	950495-WS	PSC-96-1320-FOF-WS
Tomoka – water	950495-WS	PSC-96-1320-FOF-WS

_	
950495-WS	PSC-96-1320-FOF-WS
950495-WS	PSC-96-1320-FOF-WS

Locations within each County where Application and Supporting MFRs will be Available for Public Inspection

AUF CORPORATE OFFICES

Aqua Utilities Florida, Inc. 6960 Professional Parkway East Sarasota, Florida 34240 (941) 907-7400

Aqua Utilities Florida, Inc. 1100 Thomas Avenue Leesburg, Florida 34748 (352) 787-0980

COUNTY LIBRARIES

ALACHUA COUNTY

Headquarters Library 401 East University Avenue Gainesville, FL 32601 (352) 334-3900

BREVARD COUNTY

Central Brevard Library and Reference Center 308 Forrest Avenue Cocoa, FL 32922 (321) 868-1104

HIGHLANDS COUNTY

319 W. Center Avenue Sebring, FL 33870 (863) 402-6716

LAKE COUNTY

Lake County Library 312 W. Main Street Tavares, FL 32778 (352) 253-6180



Locations within each County where Application and Supporting MFRs will be Available for Public Inspection

LEE COUNTY

Ft. Myers – Lee County Library 2050 Central Avenue Fort Meyers, FL 33901 (239) 479-4633

MARION COUNTY

Marion County Public Library 2720 East Silver Springs Boulevard Ocala, FL 34470 (352) 671-8551

ORANGE COUNTY

Orange County Library System 101 E. Central Boulevard Orlando, FL 32801 (407) 835-7323

PALM BEACH COUNTY

Palm Beach County Library 3650 Summit Boulevard West Palm Beach, FL 33406 (561) 233-2600

PASCO COUNTY

Pasco County Library – Regency Park Branch 9701 Little Road New Port Richey, FL 34654 (727) 861-3049

POLK COUNTY

Polk County Library City Hall – 228 South Massachusetts Avenue Lakeland, FL 33801 (863) 834-6000

PUTNAM COUNTY

Putnam County Library 601 College Road Palatka, FL 32177 (386) 329-0126

Locations within each County where Application and Supporting MFRs will be Available for Public Inspection

SEMINOLE COUNTY

Seminole County Library 1101 East First Street Sanford, FL 32771 (407) 665-0311

SUMTER COUNTY

Clark Maxwell Library 1405 CR 526-A Sumterville, FL 33585 (352) 568-3074

VOLUSIA COUNTY

Daytona Beach Regional Library 105 E. Magnolia Avenue, Daytona Beach 32114 (386) 257-6036

WASHINGTON COUNTY

Washington County Library 1444 Jackson Avenue Chipley, FL 32428 (850) 638-1314

BEFORE THE PUBLIC SERVICE COMMISSION

In re: Application for increase in water
And wastewater rates in Alachua, Brevard,
Highlands, Lake, Lee, Marion, Orange, Palm)
Beach, Pasco, Polk, Putnam, Seminole,
Sumter, Volusia, and Washington Counties
byAquaSource Utility, Inc. d/b/a Aqua
Utilities Florida, Inc., Arredondo Utility
Company, Inc. d/b/a Aqua Utilities
Florida, Inc., Jasmine Lakes Utilities
Corporation d/b/a Aqua Utilities
Florida, Inc., Crystal River Utilities, Inc.
d/b/aAqua Utilities Florida, Inc.,
Ocala Oaks Utilities, Inc. d/b/a Aqua
Utilities Florida, Inc.,

Docket No. 060368 - WS Filed: December 1, 2006

AFFIDAVIT

STATE OF FLORIDA: COUNTY OF


BEFORE ME, the undersigned authority, personally appeared John M. Lihvarcik, who after being duly sworn, deposes and says:

- 1. That I, John M. Lihvarcik, am the Vice President and Chief Operating Officer of Aqua Utilities Florida, Inc.
- 2. That I hereby affirm that Aqua Utilities Florida, Inc. will comply with the noticing requirements set forth in Rules 25-22.0407 and 25-30.4345, Florida Administrative Code, for applications for water and wastewater rate increases, increased or revised service availability charges, and approval of Allowance for Funds Prudently Invested charges.
 - 3. Further Affiant sayeth not.

Name: John M. Lihvarcik

Title: Vice President and Chief Operating Officer

of Aqua Utilities Florida, Inc.



STATE OF FLORIDA: COUNTY OF :

Subscribed and sworn to before me this 17th day of November, 2006, by John M. L. hvare J (who is personally known to me.

Notary Public's

's Signature

NANCY L GUTH

MY COMMISSION # DD 189020

EXPIRES: June 9,2007


Name of Notary Public

AQUA UTILITIES FLORIDA, INC. 12/1/06 RATE REQUEST FILING FLORIDA DOCKET # 060368 WS

SUMMARY OF ORGANIZATION OF VOLUMES, BOOKS, PAGES, AND CONTENTS FOR MFR's FILED WITH THE FLORIDA PUBLIC SERVICE COMMISSION


VOLUME #	#BOOKS PER VOLUME	#PAGES BOOK	#BOUND BOOKS	CONTENTS	
1	1	167	58	MFR Schedules A through G for each individual filing	
2	1	10	15	County Summary for MFR Schedules A1 & 2, B1 & 2, D1, E1, E13S and E13W	
3	1	59	1	AFPI	
4	1	21	1	Service Availability	
5	2	109	@	Additional Engineering Information System Maps	
6				Additional Engineering Information - All Other Data excluding System Maps	
Bk1	1	239	1	Department of Environmental Protection Permits - All Water Systems	
Bk 2A	1	257	1	Department of Environmental Protection Permits - Wastewater Systems - Arredondo to Palm Terrace	
Bk 2B	1	206	1	Department of Environmental Protection Permits - Wastewater Systems - Park Manor to Village Water - Wastewater	
Bk3	1	180	1	Drinking Water Quality Reports and DEP Notices	
Bk4	1	67	1	Vehicles Leased, Field Employees Duties and Responsibilities, DEP Violations and Consent Orders	
7				Bill Analysis - Schedule E-14 details	
BK 1	1	201	1	Bill Analysis - Schedule E-14 details - Arredondo to Orange Hill/ Sugar Creek	
Bk 2	1	203	1	Bill Analysis - Schedule E-14 details - Palm Port to Zephyr Shores	

F:\USERS\KEN\AQUACHART.wpd



Commission Docket and Order Establishing Service Availability Charges for Each System

SYSTEM BY COUNTY	COMMISSION DOCKET	COMMISSION ORDER
ALACHUA COUNTY		
Arredondo Farms – water	951234-WS	PSC-96-0728-FOF-WS
Arredondo Farms – wastewater	951234-WS	PSC-96-0728-FOF-WS
Arredondo Estates – water	951234-WS	PSC-96-0728-FOF-WS
BREVARD COUNTY		
Kingswood – water	950495-WS	PSC-96-1320-FOF-WS
Oakwood – water	950495-WS	PSC-96-1320-FOF-WS
HIGHLANDS		
Leisure Lakes – water	950495-WS	PSC-96-1320-FOF-WS
Leisure Lakes – wastewater	950495-WS	PSC-96-1320-FOF-WS
Lake Josephine – water		
Sebring Lakes – water	960517-WS	PSC-96-1389-FOF-WS
LAKE COUNTY		
Carlton Village – water	950495-WS	PSC-96-1320-FOF-WS
East Lake Harris Estates – water	950495-WS	PSC-96-1320-FOF-WS
Fern Terrace – water	950495-WS	PSC-96-1320-FOF-WS
JS - 48 Estates – water	941107-WU	PSC-95-0474-FOF-WU
Friendly Center – water	950495-WS	PSC-96-1320-FOF-WS
Grand Terrace – water	950495-WS	PSC-96-1320-FOF-WS
Haines Creek – water	870008-WU	Order No.18000
Hobby Hills – water	950495-WS	PSC-96-1320-FOF-WS
Holiday Haven – water	950495-WS	PSC-96-1320-FOF-WS
Holiday Haven – wastewater	950495-WS	PSC-96-1320-FOF-WS
Imperial Mobile Terrace – water	950495-WS	PSC-96-1320-FOF-WS
JS - Kings Cove – water		
JS - Kings Cove – wastewater		
Morningview – water	950495-WS	PSC-96-1320-FOF-WS
Morningview – wastewater	950495-WS	PSC-96-1320-FOF-WS
Palms Mobile Home Park – water	950495-WS	PSC-96-1320-FOF-WS
Picciola Island – water	950495-WS	PSC-96-1320-FOF-WS
Piney Woods – water	950495-WS	PSC-96-1320-FOF-WS
Quail Ridge – water	950495-WS	PSC-96-1320-FOF-WS
Ravenswood – water	921101-WS	PSC-93-0901-FOF-WS
Silver Lake Estates/Western	950495-WS	PSC-96-1320-FOF-WS
Shores – water		
Skycrest – water	950495-WS	PSC-96-1320-FOF-WS



Commission Docket and Order Establishing Service Availability Charges for Each System


Stone Mountain – water	950495-WS	PSC-96-1320-FOF-WS
JS - Summit Chase – water		
JS - Summit Chase – wastewater		
Valencia Terrace – water	950495-WS	PSC-96-1320-FOF-WS
Valencia Terrace – wastewater	950495-WS	PSC-96-1320-FOF-WS
Venetian Village – water	950495-WS	PSC-96-1320-FOF-WS
Venetian Village – wastewater	950495-WS	PSC-96-1320-FOF-WS
LEE COUNTY		
South Seas – wastewater		
MARION COUNTY		
Ocala Oaks – water	960408-WU	PSC-1001-FOF-WU
ORANGE COUNTY		
Tangerine – water	950495-WS	PSC-96-1320-FOF-WS
PALM BEACH COUNTY		
Lake Osborne Estates – water		
PASCO COUNTY		
Jasmine Lakes – water	920148-WS	PSC-93-1675-FOF-WS
Jasmine Lakes – wastewater	950495-WS	PSC-96-1320-FOF-WS
Palm Terrace – water	950495-WS	PSC-96-1320-FOF-WS
Palm Terrace – wastewater	950495-WS	PSC-96-1320-FOF-WS
Zephyr Shores – water	950495-WS	PSC-96-1320-FOF-WS
Zephyr Shores – wastewater	950495-WS	PSC-96-1320-FOF-WS
POLK COUNTY		
Gibsonia Estates – water	950495-WS	PSC-96-1320-FOF-WS
Lake Gibson Estates – water	950495-WS	PSC-96-1320-FOF-WS
Lake Gibson Estates – wastewater	950495-WS	PSC-96-1320-FOF-WS
Orange Hill/Sugar Creek - water	950495-WS	PSC-96-1320-FOF-WS
Rosalie Oaks – water	961014-WS	PSC-98-0371-FOF-WS
		(Order granting Grandfather
		Certificates)
Rosalie Oaks – wastewater	961017-WS	PSC-98-0371-FOF-WS
	1	(Order granting Grandfather
		Certificates)
Village Water – water	960989-WS	PSC-96-1568-FOF-WS
		(Order granting Grandfather
		Certificates)

Commission Docket and Order Establishing Service Availability Charges for Each System


Village Water – wastewater	960989-WS	PSC-96-1568-FOF-WS (Order granting Grandfather Certificates)
PUTNAM COUNTY		
Beecher's Point – water	950495-WS	PSC-96-1320-FOF-WS
Beecher's Point – wastewater	950495-WS	PSC-96-1320-FOF-WS
Hermits Cove – water	950495-WS	PSC-96-1320-FOF-WS
Interlachen Lakes Estates – water	950495-WS	PSC-96-1320-FOF-WS
Park Manor – wastewater	950495-WS	PSC-96-1320-FOF-WS
Palm Port – water	950495-WS	PSC-96-1320-FOF-WS
Palm Port – wastewater	950495-WS	PSC-96-1320-FOF-WS
Pomona Park – water	950495-WS	PSC-96-1320-FOF-WS
River Grove – water	950495-WS	PSC-96-1320-FOF-WS
Silver Lake Oaks – water	950495-WS	PSC-96-1320-FOF-WS
Silver Lake Oaks – wastewater	950495-WS	PSC-96-1320-FOF-WS
St. Johns Highlands – water	950495-WS	PSC-96-1320-FOF-WS
Welaka/Saratoga Harbour – water	950495-WS	PSC-96-1320-FOF-WS
Wootens – water	950495-WS	PSC-96-1320-FOF-WS
SEMINOLE COUNTY		
Chuluota – water	950495-WS	PSC-96-1320-FOF-WS
Chuluota – wastewater	950495-WS	PSC-96-1320-FOF-WS
Florida Central Commerce Park –	950495-WS	PSC-96-1320-FOF-WS
wastewater		
Harmony Homes – water	950495-WS	PSC-96-1320-FOF-WS
SUMTER COUNTY		
The Woods – water	960643-WS	PSC-97-0312-FOF-WS
		(Transfer Order)
The Woods – wastewater	960643-WS	PSC-97-0312-FOF-WS
		(Transfer Order)
VOLUSIA COUNTY		
Jungle Den – water	950495-WS	PSC-96-1320-FOF-WS
Jungle Den – wastewater	950495-WS	PSC-96-1320-FOF-WS
Tomoka – water	950495-WS	PSC-96-1320-FOF-WS
WASHINGTON COUNTY		
Sunny Hills – water	950495-WS	PSC-96-1320-FOF-WS
Sunny Hills – wastewater	950495-WS	PSC-96-1320-FOF-WS

Commission Docket and Order (if any) Establishing AFPI for Each System Included in Request for Establishment of an AFPI charge

SYSTEM BY COUNTY	COMMISSION DOCKET	COMMISSION ORDER	
HIGHLANDS			
Leisure Lakes – water	N/A		
Leisure Lakes – wastewater	950495-WS	PSC-96-1320-FOF-WS	
Lake Josephine – water	750175 116	150 70-1320-1 01 - W5	
Sebring Lakes – water	N/A		
LAKE COUNTY			
Carlton Village – water	N/A		
Picciola Island – water	N/A		
Piney Woods – water	N/A		
Stone Mountain – water	N/A		
ORANGE COUNTY			
Tangerine – water	N/A		
POLK COUNTY			
Village Water – water	N/A		
Village Water – wastewater	N/A		
PUTNAM COUNTY	 		
Hermits Cove – water	950495-WS	PSC-96-1320-FOF-WS	
Interlachen Lakes Estates – water	950495-WS	PSC-96-1320-FOF-WS	
Pomona Park – water	N/A		
St. Johns Highlands – water	N/A		
Welaka/Saratoga Harbour – water	950495-WS	PSC-96-1320-FOF-WS	
Wootens – water	N/A		
SEMINOLE COUNTY			
Chuluota – wastewater	950495-WS	PSC-96-1320-FOF-WS	
SUMTER COUNTY			
The Woods – water	N/A		
The Woods – wastewater	N/A		
WASHINGTON COUNTY			
Sunny Hills – water	950495-WS	PSC-96-1320-FOF-WS	
Sunny Hills – wastewater	950495-WS	PSC-96-1320-FOF-WS	



Docket No. 060368-WS Alachua County Gainesville Sun



Notice of Application for Increase in Service Availability Charges

Pursuant to Section 367.101, Florida Statutes, and in accordance with Rules 25-30.4345 and 25-30.565, Florida Administrative Code, Aqua Utilities Florida, Inc. ("AUF"), P.O. Box 490310, Leesburg, Florida 34749, telephone 352-435-4027, is providing notice on this 1st day of December 2006, of its Application to increase its Service Availability Charges ("SAC") for new Arredondo Estates and Arredondo Farms water and wastewater customers in Alachua County, Florida. AUF's Application for an increase in SAC was filed with the Florida Public Service Commission on December 1, 2006.

The requested SAC is to pay for growth in the utility's system. Please note that the requested charges are to be paid by new, not existing customers. The existing and proposed SAC is as follows:

`		Arredondo Water	
		Exisiting	Proposed
Service Installation Charge	3/4"	\$0.00	\$251.00
(Service Line Size)	1"	Actual Costs	\$278.00
	1 1/2"	Actual Costs	\$403.00
	2"	Actual Costs	\$513.00
	Over 2"	Actual Costs	Actual Costs
Meter Installation Fee	5/8"	\$110.00	\$138.00
(Meter Size)	3/4"	Actual Costs	\$138.00
	1"	Actual Costs	\$138.00
	1 1/2"	Actual Costs	\$274.00
	2"	Actual Costs	\$430.00
	Over 2"	Actual Costs	Actual Costs
Meter With Built-in Backflow Preventer - All Meter Sizes		Actual Costs	Actual Costs
Stand Along Backflow Prevention Device - All Types			Actual Costs
Plant/System Capacity Charge		\$0.00	\$700.00
Per Gallon Equivalent (1)	I		\$2.00
Main Extension Charge		\$0.00	\$446.00
Per Foot Equivalent (2)			\$5.37
(1) Per Gallon Equivalent is based upon average usage of 350	 	1	
gallons per day per ERC, under proposed rates			
(2) Per Foot Equivalent is based upon 83 feet per lot, under proposed rates			

		Arredondo Sewer	
		Exisiting	Proposed
Service Installation Charge	4"	Actual Costs	\$1,500.00
	Over 4"	Actual Costs	Actual Costs
Plant/System Capacity Charge		\$0.00	\$1,300.00
Per Gallon Equivalent (1)			\$4.64
Main Extension Charge		\$0.00	\$480.00
Per Foot Equivalent (2)			\$5.78
(1) Per Gallon Equivalent is based upon average usage of 280 gallons per day per ERC, under proposed rates			
(2) Per Foot Equivalent is based upon 83 feet per lot, under proposed rates			

A copy of the Application is available for public inspection during normal business hours at the following location: Headquarters Library, 401 East University Avenue, Gainesville, Florida, 32601. Any comments concerning the proposed charges are to be addressed to the Florida Public Service Commission, Director of the Division of Commission Clerk and Administrative Services at 2540 Shumard Oak Boulevard, Tallahassee, Florida 32399-0870.

Docket No. 060368-WS Brevard County Florida Today

Notice of Application for Increase in Service Availability Charges

Pursuant to Section 367.101, Florida Statutes, and in accordance with Rules 25-30.4345 and 25-30.565, Florida Administrative Code, Aqua Utilities Florida, Inc. ("AUF"), P.O. Box 490310, Leesburg, Florida 34749, telephone 352-435-4027, is providing notice on this 1st day of December 2006, of its Application to increase its Service Availability Charges ("SAC") for new **Kingswood and Oakwood water customers in Brevard County, Florida.** AUF's Application for an increase in SAC was filed with the Florida Public Service Commission on December 1, 2006.

The requested SAC is to pay for growth in the utilities' systems. Please note that the requested charges are to be paid by new, not existing customers. The existing and proposed SAC is as follows:

		Kingswood/Oakwood Wate	
		Exisiting	Proposed
Service Installation Charge	3/4"	\$143.00	\$251.00
(Service Line Size)	1"	\$154.00	\$278.00
	1 1/2"	\$202.50	\$403.00
	2"	\$245.00	\$513.00
	Over 2"	Actual Costs	Actual Costs
Meter Installation Fee	5/8"	\$90.00	\$138.00
(Meter Size)	3/4"	\$110.00	\$138.00
	1"	\$140.00	\$138.00
	1 1/2"	\$300.00	\$274.00
	2"	\$385.00	\$430.00
	Over 2"	Actual Costs	Actual Costs
Meter With Built-in Backflow Preventer - All Meter Sizes		Actual Costs	Actual Costs
Stand Along Backflow Prevention Device - All Types		Actual Costs	Actual Costs
Plant/System Capacity Charge		\$700.00	\$700.00
Per Gallon Equivalent (1)			\$2.00
Main Extension Charge		\$446.00	\$446.00
Per Foot Equivalent (2)			\$5.37
(1) Per Gallon Equivalent is based upon average usage of 350			_
gallons per day per ERC, under proposed rates			
(2) Per Foot Equivalent is based upon 83 feet per lot, under			
proposed rates	<u> </u>		

A copy of the Application is available for public inspection during normal business hours at the following location: Central Brevard Library and Reference Center, 308 Forrest Avenue, Cocoa, Florida 32922. Any comments concerning the proposed charges are to be addressed to the Florida Public Service Commission, Director of the Division of Commission Clerk and Administrative Services at 2540 Shumard Oak Boulevard, Tallahassee, Florida 32399-0870.

Docket No. 060368-WS Highlands County Highlands Today

Notice of Application for Increase in Service Availability Charges and Approval of Allowance for Funds Prudently Invested Charges

Pursuant to Section 367.101, Florida Statutes, and in accordance with Rules 25-30.4345, 25-30.565 and 25-30.434, Florida Administrative Code, Aqua Utilities Florida, Inc. ("AUF"), P.O. Box 490310, Leesburg, Florida 34749, telephone 352-435-4027, is providing notice on this 1st day of December 2006, of its Application to increase its Service Availability Charges ("SAC") and for approval of Allowance for Funds Prudently Invested ("AFPI") charges for new Leisure Lakes water and wastewater customers in Highlands County, Florida. AUF's Application for an increase in SAC and for approval of AFPI charges was filed with the Florida Public Service Commission on December 1, 2006.

The requested SAC and AFPI charges are to pay for growth in the utility's system. Please note that the requested charges are to be paid by new, not existing customers. The AFPI charge is applied to new customers as they connect to the company's facilities and begin receiving service. The chart below delineates the one time charge to be paid. The existing and proposed AFPI charges are as follows:

	EXISTING	PROPOSED (Water)				
Month		Year 1	Year 2	Year 3	Year 4	Year 5
1		\$2.04	\$26.58	\$52.66	\$80.38	\$109.87
2		\$4.07	\$28.74	\$54.95	\$82.82	\$112.47
3		\$6.11	\$30.90	\$57.25	\$85.27	\$115.07
4	N	\$8.14	\$33.07	\$59.55	\$87.71	\$117.68
5	Ö	\$10.18	\$35.23	\$61.85	\$90.15	\$120.28
6		\$12.21	\$37.39	\$64.15	\$92.60	\$122.88
7	N	\$14.25	\$39.55	\$66.44	\$95.04	\$125.48
8	E	\$16.28	\$41.71	\$68.74	\$97.49	\$128.09
9		\$18.32	\$43.87	\$71.04	\$99.93	\$130.69
10		\$20.35	\$46.04	\$73.34	\$102.38	\$133.29
11		\$22.39	\$48.20	\$75.63	\$104.82	\$135.90
12		\$24.42	\$50.36	\$77.93	\$107.27	\$138.50

	EXISTING	PROPOSED (Sewer)				
	289.00					
Month		Year 1	Year 2	Year 3	Year 4	Year 5
1		\$7.08	\$92.29	\$180.36	\$271.49	\$365.91
2		\$14.16	\$99.61	\$187.93	\$279.33	\$374.05
3		\$21.24	\$106.93	\$195.50	\$287.18	\$382.18
4		\$28.33	\$114.25	\$203.07	\$295.02	\$390.32
5		\$35.41	\$121.56	\$210.65	\$302.87	\$398.46
6		\$42.49	\$128.88	\$218.22	\$310.71	\$406.59
7		\$49.57	\$136.20	\$225.79	\$318.55	\$414.73
8		\$56,65	\$143.52	\$233.36	\$326.40	\$422.87
9		\$63,73	\$150.84	\$240.93	\$334.24	\$431.01
10		\$70.81	\$158.15	\$248.50	\$342.09	\$439.14
11		\$77.90	\$165.47	\$256.07	\$349.93	\$447.28
12		\$84.98	\$172.79	\$263.64	\$357.77	\$455.42

The existing and proposed SAC is as follows:

		Leisure Lal	kes Water
		Exisiting	Proposed
Service Installation Charge	3/4"	\$143.00	\$251.00
(Service Line Size)	1"	\$154.00	\$278.00
	1 1/2"	\$202.50	\$403.00
	2"	\$245.00	\$513.00
	Over 2"	Actual Costs	Actual Costs
Meter Installation Fee	5/8"	\$90.00	\$138.00
(Meter Size)	3/4"	\$110.00	\$138.00
	1"	\$140.00	\$138.00
	1 1/2"	\$300.00	\$274.00
	2"	\$385.00	\$430.00
	Over 2"	Actual Costs	Actual Costs
Meter With Built-in Backflow Preventer - All Meter Sizes		Actual Costs	Actual Costs
Stand Along Backflow Prevention Device - All Types		Actual Costs	Actual Costs
Plant/System Capacity Charge		\$700.00	\$700.00
Per Gallon Equivalent (1)			\$2.00
Main Extension Charge		\$446.00	\$446.00
Per Foot Equivalent (2)			\$5.37
(1) Per Gallon Equivalent is based upon average usage of 350 gallons per day per ERC, under proposed rates			
(2) Per Foot Equivalent is based upon 83 feet per lot, under proposed rates			

		Leisure Lakes Sewer	
		Exisiting	Proposed
Service Installation Charge			
Per Connection (Unpaved)	4"	\$170.00	
Per Connection (Unpaved)	6"	\$227.00	
Per Connection (Paved)	4"	\$548.00	
Per Connection (Paved)	6"	\$605.00	
	4"		\$1,500.00
	Over 4"		Actual Costs
Plant/System Capacity Charge		\$1,300.00	\$1,300.00
Per Gallon Equivalent (1)			\$4.64
Main Extension Charge		\$480.00	\$480.00
Per Foot Equivalent (2)			\$5.78
(1) Per Gallon Equivalent is based upon average usage of 280 gallons per day per ERC, under proposed rates			
(2) Per Foot Equivalent is based upon 83 feet per lot, under proposed rates			

Copies of the applications are available for public inspection during normal business hours at the following location: Highlands County Library System – Main, 319 W. Center Avenue, Sebring, Florida, 33870. Any comments concerning the proposed charges are to be addressed to the Florida Public Service Commission, Director of the Division of Commission Clerk and Administrative Services at 2540 Shumard Oak Boulevard, Tallahassee, Florida 32399-0870.

Notice of Application for Increase in Service Availability Charges

Pursuant to Section 367.101, Florida Statutes, and in accordance with Rules 25-30.4345 and 25-30.565, Florida Administrative Code, Aqua Utilities Florida, Inc. ("AUF"), P.O. Box 490310, Leesburg, Florida 34749, telephone 352-435-4027, is providing notice on this 1st day of December 2006, of its Application to increase its Service Availability Charges ("SAC") for new Lake Josephine water customers in Highlands County, Florida. AUF's Application for an increase in SAC was filed with the Florida Public Service Commission on December 1, 2006.

The requested SAC is to pay for growth in the utility's system. Please note that the requested charges are to be paid by new, not existing customers. The existing and proposed SAC is as follows:

		Lake Josephine Water	
		Exisiting	Proposed
Service Installation Charge	3/4"	\$0.00	\$251.00
(Service Line Size)	1"	Actual Costs	\$278.00
	1 1/2"	Actual Costs	\$403.00
	2"	Actual Costs	\$513.00
	Over 2"	Actual Costs	Actual Costs
Meter Installation Fee	5/8"	\$0.00	\$138.00
(Meter Size)	3/4"	\$0.00	\$138.00
· · · · · · · · · · · · · · · · · · ·	1"	\$0.00	\$138.00
	1 1/2"	\$0.00	\$274.00
	2"	\$0.00	\$430.00
	Over 2"	\$0.00	Actual Costs
Meter With Built-in Backflow Preventer - All Meter Sizes		Actual Costs	Actual Costs
Stand Along Backflow Prevention Device - All Types			Actual Costs
Plant/System Capacity Charge		\$600.00	\$700.00
Per Gallon Equivalent (1)			\$2.00
Main Extension Charge		\$0.00	\$446.00
Per Foot Equivalent (2)			\$5.37
(1) Per Gallon Equivalent is based upon average usage of 350			
gallons per day per ERC, under proposed rates	-		
(2) Per Foot Equivalent is based upon 83 feet per lot, under proposed rates			

A copy of the Application is available for public inspection during normal business hours at the following location: Highlands County Library System – Main, 319 W. Center Avenue, Sebring, Florida, 33870. Any comments concerning the proposed charges are to be addressed to the Florida Public Service Commission, Director of the Division of Commission Clerk and Administrative Services at 2540 Shumard Oak Boulevard, Tallahassee, Florida 32399-0870.

Notice of Application for Increase in Service Availability Charges and Approval of Allowance for Funds Prudently Invested Charges

Pursuant to Section 367.101, Florida Statutes, and in accordance with Rules 25-30.4345 and 25-30.565, Florida Administrative Code, Aqua Utilities Florida, Inc. ("AUF"), P.O. Box 490310, Leesburg, Florida 34749, telephone 352-435-4027, is providing notice on this 1st day of December 2006, of its Application to increase its Service Availability Charges ("SAC") for new Sebring Lakes water customers in Highlands County, Florida. AUF's Application for an increase in SAC was filed with the Florida Public Service Commission on December 1, 2006.

The requested SAC is to pay for growth in the utility's system. Please note that the requested charges are to be paid by new, not existing customers. The existing and proposed SAC is as follows:

		Sebring Lakes Water		
		Exisiting	Proposed	
Service Installation Charge	3/4"	\$0.00	\$251.00	
(Service Line Size)	1"		\$278.00	
	1 1/2"		\$403.00	
	2"		\$513.00	
	Over 2"	Actual Costs	Actual Costs	
Meter Installation Fee	5/8"	\$500.00	\$138.00	
(Meter Size)	3/4"		\$138.00	
	1"	500+excess 3/4" meter cost	\$138.00	
	1 1/2"		\$274.00	
	2"		\$430.00	
	Over 2"	Actual Costs	Actual Costs	
Meter With Built-in Backflow Preventer - All Meter Sizes		Actual Costs	Actual Costs	
Stand Along Backflow Prevention Device - All Types			Actual Costs	
Plant/System Capacity Charge		\$0.00	\$700.00	
Per Gallon Equivalent (1)			\$2.00	
Main Extension Charge		Actual Cost	\$446.00	
Per Foot Equivalent (2)	-		\$5.37	
(1) Per Gallon Equivalent is based upon average usage of 350				
gallons per day per ERC, under proposed rates	 -			
(2) Per Foot Equivalent is based upon 83 feet per lot, under proposed rates				

Copies of the applications are available for public inspection during normal business hours at the following location: Highlands County Library System – Main, 319 W. Center Avenue, Sebring, Florida, 33870. Any comments concerning the proposed charges are to be addressed to the Florida Public Service Commission, Director of the Division of Commission Clerk and Administrative Services at 2540 Shumard Oak Boulevard, Tallahassee, Florida 32399-0870.

Docket No. 060368-WS Lee County The New Press

Pursuant to Section 367.101, Florida Statutes, and in accordance with Rules 25-30.4345 and 25-30.565, Florida Administrative Code, Aqua Utilities Florida, Inc. ("AUF"), P.O. Box 490310, Leesburg, Florida 34749, telephone 352-435-4027, is providing notice on this 1st day of December 2006, of its Application to increase its Service Availability Charges for new South Seas wastewater customers in Lee County, Florida. AUF's Application for an increase in SAC was filed with the Florida Public Service Commission on December 1, 2006.

The requested SAC is to pay for growth in the utility's system. Please note that the requested charges are to be paid by new, not existing customers. The existing and proposed SAC is as follows:

		South Seas Sewer	
		Exisiting	Proposed
Service Installation Charge	4"		\$1,500.00
	Over 4"		Actual Costs
Plant/System Capacity Charge		\$1,500.00	\$1,300.00
Per Gallon Equivalent (1)			\$4.64
Main Extension Charge		\$0.00	\$480.00
Per Foot Equivalent (2)			\$5.78
(1) Per Gallon Equivalent is based upon average usage of 280 gallons per day per ERC, under proposed rates			
(2) Per Foot Equivalent is based upon 83 feet per lot, under			
proposed rates			

Docket No. 060368-WS Lake County The Daily Commercial

Pursuant to Section 367.101, Florida Statutes, and in accordance with Rules 25-30.4345 and 25-30.565, Florida Administrative Code, Aqua Utilities Florida, Inc. ("AUF"), P.O. Box 490310, Leesburg, Florida 34749, telephone 352-435-4027, is providing notice on this 1st day of December 2006, of its Application to increase its Service Availability Charges ("SAC") for new Holiday Haven, Morningview, Valencia Terrace and Venetian Village water and wastewater customers in Lake County, Florida. AUF's Application for an increase in SAC was filed with the Florida Public Service Commission on December 1, 2006.

The requested SAC is to pay for growth in the utilities' systems. Please note that the requested charges are to be paid by new, not existing customers. The existing and proposed SAC is as follows:

	T	Wat	er
		Exisiting	Proposed
Service Installation Charge	3/4"	\$143.00	\$251.00
(Service Line Size)	1"	\$154.00	\$278.00
	1 1/2"	\$202.50	\$403.00
	2"	\$245.00	\$513.00
	Over 2"	Actual Costs	Actual Costs
Meter Installation Fee	5/8"	\$90.00	\$138.00
(Meter Size)	3/4"	\$110.00	\$138.00
	1"	\$140.00	\$138.00
	1 1/2"	\$300.00	\$274.00
	2"	\$385.00	\$430.00
	Over 2"	Actual Costs	Actual Costs
Meter With Built-in Backflow Preventer - All Meter Sizes		Actual Costs	Actual Costs
Stand Along Backflow Prevention Device - All Types		Actual Costs	Actual Costs
Plant/System Capacity Charge		\$700.00	\$700.00
Per Gallon Equivalent (1)			\$2.00
Main Extension Charge		\$446.00	\$446.00
Per Foot Equivalent (2)			\$5.37
(1) Per Gallon Equivalent is based upon average usage of 350			
gallons per day per ERC, under proposed rates			
(2) Per Foot Equivalent is based upon 83 feet per lot, under proposed rates			

		Sev	ver
		Exisiting	Proposed
Service Installation Charge			
Per Connection (Unpaved)	4"	\$170.00	
Per Connection (Unpaved)	6"	\$227.00	
Per Connection (Paved)	4"	\$548.00	
Per Connection (Paved)	6"	\$605.00	
	4"		\$1,500.00
	Over 4"		Actual Costs
Plant/System Capacity Charge		\$1,300.00	\$1,300.00
Per Gallon Equivalent (1)			\$4.64
Main Extension Charge		\$480.00	\$480.00
Per Foot Equivalent (2)			\$5.78
(1) Per Gallon Equivalent is based upon average usage of 280 gallons per day per ERC, under proposed rates			
(2) Per Foot Equivalent is based upon 83 feet per lot, under proposed rates			

Pursuant to Section 367.101, Florida Statutes, and in accordance with Rules 25-30.4345 and 25-30.565, Florida Administrative Code, Aqua Utilities Florida, Inc. ("AUF"), P.O. Box 490310, Leesburg, Florida 34749, telephone 352-435-4027, is providing notice on this 1st day of December 2006, of its Application to increase its Service Availability Charges ("SAC") for new Haines Creek water customers in Lake County, Florida. AUF's Application for an increase in SAC was filed with the Florida Public Service Commission on December 1, 2006.

The requested SAC is to pay for growth in the utility's system. Please note that the requested charges are to be paid by new, not existing customers. The existing and proposed SAC is as follows:

		Haines Cre	ek Water
		Exisiting	Proposed
Service Installation Charge	3/4"	\$0.00	\$251.00
(Service Line Size)	1"	Actual Costs	\$278.00
	1 1/2"	Actual Costs	\$403.00
	2"	Actual Costs	\$513.00
	Over 2"	Actual Costs	Actual Costs
Meter Installation Fee	5/8"	\$90.00	\$138.00
(Meter Size)	3/4"	Actual Costs	\$138.00
	1"	Actual Costs	\$138.00
	1 1/2"	Actual Costs	\$274.00
	2"	Actual Costs	\$430.00
	Over 2"	Actual Costs	Actual Costs
Meter With Built-in Backflow Preventer - All Meter Sizes		Actual Costs	Actual Costs
Stand Along Backflow Prevention Device - All Types			Actual Costs
Plant/System Capacity Charge		\$0.00	\$700.00
Per Gallon Equivalent (1)			\$2.00
Main Extension Charge		\$0.00	\$446.00
Per Foot Equivalent (2)			\$5.37
(1) Per Gallon Equivalent is based upon average usage of 350			
gallons per day per ERC, under proposed rates		 	
(2) Per Foot Equivalent is based upon 83 feet per lot, under proposed rates			

Pursuant to Section 367.101, Florida Statutes, and in accordance with Rules 25-30.4345 and 25-30.565, Florida Administrative Code, Aqua Utilities Florida, Inc. ("AUF"), P.O. Box 4903 10, Leesburg, Florida 34749, telephone 352-435-4027, is providing notice on this 1st day of December 2006, of its Application to increase its Service Availability Charges ("SAC") for new JS – 48 Estates water customers in Lake County, Florida. AUF's Application for an increase in SAC was filed with the Florida Public Service Commission on December 1, 2006.

The requested SAC is to pay for growth in the utility's system. Please note that the requested charges are to be paid by new, not existing customers. The existing and proposed SAC is as follows:

	JS - 48 Est	ates Water
	Exisiting	Proposed
3/4"	\$0.00	\$251.00
1"	Actual Costs	\$278.00
1 1/2"	Actual Costs	\$403.00
2"	Actual Costs	\$513.00
Over 2"	Actual Costs	Actual Costs
	\$100.00	\$138.00
3/4"	Actual Costs	\$138.00
1"	Actual Costs	\$138.00
1 1/2"	Actual Costs	\$274.00
2"	Actual Costs	\$430.00
Over 2"	Actual Costs	Actual Costs
	Actual Costs	Actual Costs
		Actual Costs
	\$125.O0	\$700.00
		\$2.00
	\$200. O 0	\$446.00
		\$5.37
 		
	1" 1 1/2" 2" Over 2" 5/8" 3/4" 1" 1 1/2" 2"	Susiting 3/4" \$0.00

Pursuant to Section 367.101, Florida Statutes, and in accordance with Rules 25-30.4345 and 25-30.565, Florida Administrative Code, Aqua Utilities Florida, Inc. ("AUF"), P.O. Box 490310, Leesburg, Florida 34749, telephone 352-435-4027, is providing notice on this 1st day of December 2006, of its Application to increase its Service Availability Charges ("SAC") for new JS - Kings Cove water and wastewater customers in Lake County, Florida. AUF's Application for an increase in SAC was filed with the Florida Public Service Commission on December 1, 2006.

The requested SAC is to pay for growth in the utility's system. Please note that the requested charges are to be paid by new, not existing customers. The existing and proposed SAC is as follows:

		JS - King's (Cove Water
		Exisiting	Proposed
Service Installation Charge	3/4"	\$0.00	\$251.00
(Service Line Size)	1"	Actual Costs	\$278.00
	1 1/2"	Actual Costs	\$403.00
	2"	Actual Costs	\$513.00
	Over 2"	Actual Costs	Actual Costs
Meter Installation Fee	5/8"	\$100.00	\$138.00
(Meter Size)	3/4"	\$100.00	\$138.00
	1"	\$100.00	\$138.00
	1 1/2"	Actual Costs	\$274.00
	2"	Actual Costs	\$430.00
	Over 2"	Actual Costs	Actual Costs
Meter With Built-in Backflow Preventer - All Meter Sizes		Actual Costs	Actual Costs
Stand Along Backflow Prevention Device - All Types			Actual Costs
Plant/System Capacity Charge		\$300.00	\$700.00
Per Gallon Equivalent (1)			\$2.00
Main Extension Charge		\$500.00	\$446.00
Per Foot Equivalent (2)			\$5.37
(1) Per Gallon Equivalent is based upon average usage of 350	 		
gallons per day per ERC, under proposed rates			
(2) Per Foot Equivalent is based upon 83 feet per lot, under proposed rates			

		JS - King's Cove Sewer		
		Exisiting	Proposed	
Service Installation Charge	4"	Actual Costs	\$1,500.00	
	Over 4"	Actual Costs	Actual Costs	
Plant/System Capacity Charge		\$300.00	\$1,300.00	
Per Gallon Equivalent (1)			\$4.64	
Main Extension Charge	}	\$1,000.00	\$480.00	
Per Foot Equivalent (2)			\$5.78	
(1) Per Gallon Equivalent is based upon average usage of 280 gallons per day per ERC, under proposed rates				
(2) Per Foot Equivalent is based upon 83 feet per lot, under proposed rates				

Pursuant to Section 367.101, Florida Statutes, and in accordance with Rules 25-30.4345, 25-30.565 and 25-30.434, Florida Administrative Code, Aqua Utilities Florida, Inc. ("AUF"), P.O. Box 490310, Leesburg, Florida 34749, telephone 352-435-4027, is providing notice on this 1st day of December 2006, of its Application to increase its Service Availability Charges ("SAC") for new JS – Summit Chase water and wastewater customers in Lake County, Florida. AUF's Application for an increase in SAC was filed with the Florida Public Service Commission on December 1, 2006.

The requested SAC is to pay for growth in the utility's system. Please note that the requested charges are to be paid by new, not existing customers. The existing and proposed SAC is as follows:

		JS - Summit (Chase Water
		Exisiting	Proposed
Service Installation Charge	3/4"	\$0.00	\$251.00
(Service Line Size)	1"		\$278.00
	1 1/2"		\$403.00
	2"		\$513.00
	Over 2"	Actual Costs	Actual Costs
Meter Installation Fee	5/8"	\$75.00	\$138.00
(Meter Size)	3/4"	Actual Costs	\$138.00
	1"	Actual Costs	\$138.00
	1 1/2"	Actual Costs	\$274.00
	2"	Actual Costs	\$430.00
	Over 2"	Actual Costs	Actual Costs
Meter With Built-in Backflow Preventer - All Meter Sizes		Actual Costs	Actual Costs
Stand Along Backflow Prevention Device - All Types			Actual Costs
Plant/System Capacity Charge		\$100.00	\$700.00
Per Gallon Equivalent (1)			\$2.00
Main Extension Charge		\$0.00	\$446.00
Per Foot Equivalent (2)	 		\$5.37
(1) Per Gallon Equivalent is based upon average usage of 350 gallons per day per ERC, under proposed rates			
(2) Per Foot Equivalent is based upon 83 feet per lot, under proposed rates			

		JS - Summit Chase Sewe	
		Exisiting	Proposed
Service Installation Charge	4"	Actual Costs	\$1,500.00
	Over 4"	Actual Costs	Actual Costs
Plant/System Capacity Charge		\$350.00	\$1,300.00
Per Gallon Equivalent (1)			\$4.64
Main Extension Charge		\$0.00	\$480.00
Per Foot Equivalent (2)			\$5.78
(1) Per Gallon Equivalent is based upon average usage of 280 gallons per day per ERC, under proposed rates			
(2) Per Foot Equivalent is based upon 83 feet per lot, under proposed rates			

Pursuant to Section 367.101, Florida Statutes, and in accordance with Rules 25-30.4345 and 25-30.565, Florida Administrative Code, Aqua Utilities Florida, Inc. ("AUF"), P.O. Box 490310, Leesburg, Florida 34749, telephone 352-435-4027, is providing notice on this 1st day of December 2006, of its Application to increase its Service Availability Charges ("SAC") for new Ravenswood water customers in Lake County, Florida. AUF's Application for an increase in SAC was filed with the Florida Public Service Commission on December 1, 2006.

The requested SAC is to pay for growth in the utility's system. Please note that the requested charges are to be paid by new, not existing customers. The existing and proposed SAC is as follows:

		Ravenswo	od Water
		Exisiting	Proposed
Service Installation Charge	3/4"	\$100.00	\$251.00
(Service Line Size)	1"	Actual Costs	\$278.00
	1 1/2"	Actual Costs	\$403.00
	2"	Actual Costs	\$513.00
	Over 2"	Actual Costs	Actual Costs
Meter Installation Fee	5/8"	\$100.00	\$138.00
(Meter Size)	3/4"	Actual Costs	\$138.00
	1"	Actual Costs	\$138.00
	1_1/2"	Actual Costs	\$274.00
	2"	Actual Costs	\$430.00
	Over 2"	Actual Costs	Actual Costs
Meter With Built-in Backflow Preventer - All Meter Sizes		Actual Costs	Actual Costs
Stand Along Backflow Prevention Device - All Types			Actual Costs
Plant/System Capacity Charge		\$0.00	\$700.00
Per Gallon Equivalent (1)			\$2.00
Main Extension Charge		\$0.00	\$446.00
Per Foot Equivalent (2)			\$5.37
(1) Per Gallon Equivalent is based upon average usage of 350			
gallons per day per ERC, under proposed rates			
(2) Per Foot Equivalent is based upon 83 feet per lot, under proposed rates			

Notice of Application for Approval of Allowance for Funds Prudently Invested Charges

Pursuant to Section 367.101, Florida Statutes, and in accordance with Rules 25-30.4345, 25-30.565 and 25-30.434, Florida Administrative Code, Aqua Utilities Florida, Inc. ("AUF"), P.O. Box 490310, Leesburg, Florida 34749, telephone 352-435-4027, is providing notice on this 1st day of December 2006, of its Application for approval of Allowance for Funds Prudently Invested ("AFPI") charges for new **Carlton Village, Picciola Island, Piney Woods and Stone Mountain water customers in Lake County, Florida.** AUF's Application for approval of AFPI charges was filed with the Florida Public Service Commission on December 1, 2006.

The requested AFPI charges are to pay for growth in the utilities' systems. Please note that the requested charges are to be paid by new, not existing customers. The AFPI charge is applied to new customers as they connect to the company's facilities and begin receiving service. The chart below delineates the one time charge to be paid. The existing and proposed AFPI charges are as follows:

	EXISTING		PROPOSED - Carlton Village				
Month	•	Year 1	Year 2	Year 3	Year 4	Year 5	
1		\$3.84	\$50.16	\$98.97	\$150.46	\$204.83	
2		\$7.69	\$54.21	\$103.24	\$154.97	\$209.59	
3		\$11.53	\$58.26	\$107.51	\$159.48	\$214.36	
4	N	\$15.37	\$62.31	\$111.78	\$163.98	\$219.12	
5	F ' '	\$19.21	\$66.36	\$116.05	\$168.49	\$223.89	
6		\$23.06	\$70.41	\$120.32	\$173.00	\$228.66	
7	N	\$26.90	\$74.46	\$124.59	\$177.51	\$233.42	
8	E	\$30.74	\$78.51	\$128.87	\$182.02	\$238.19	
9		\$34.59	\$82.55	\$133.14	\$186.53	\$242.95	
10		\$38.43	\$86.60	\$137.41	\$191.04	\$247.72	
11		\$42.27	\$90.65	\$141.68	\$195.55	\$252.49	
12		\$46.11	\$94.70	\$145.95	\$200.06	\$257.25	

	EXISTING	PROPOSED - Picciola Island				
Month		Year 1	Year 2	Year 3	Year 4	Year 5
1		\$1.84	\$24.03	\$47.47	\$72.27	\$98.54
2		\$3.68	\$25.97	\$49.53	\$74.45	\$100.85
3		\$5.52	\$27.92	\$51.59	\$76.63	\$103.15
4		\$7.36	\$29.86	\$53.64	\$78.81	\$105.46
5		\$9.20	\$31.80	\$55.70	\$80.99	\$107.77
6		\$11.04	\$33.75	\$57.76	\$83.16	\$110.08
7	N [\$12.88	\$35.69	\$59.81	\$85,34	\$112.38
8	E [\$14.72	\$37.64	\$61.87	\$87.52	\$114.69
9		\$16.56	\$39.58	\$63.93	\$89.70	\$117.00
10		\$18.40	\$41.53	\$65.98	\$91.87	\$119.31
11		\$20.24	\$43.47	\$68.04	\$94.05	\$121.62
12		\$22.08	\$45.42	\$70.10	\$96.23	\$123.92

	EXISTING		PROPOSED - Piney Woods				
Month		Year 1	Year 2	Year 3	Year 4	Year 5	
1		\$1.91	\$24.87	\$49.09	\$74.66	\$101.70	
2		\$3.81	\$26.88	\$51.21	\$76.91	\$104.08	
3		\$5.72	\$28.89	\$53.33	\$79.15	\$106.45	
4		\$7.62	\$30.90	\$55.45	\$81.39	\$108.82	
5	N N	\$9.53	\$32.91	\$57.58	\$83.63	\$111.20	
6		\$11.43	\$34.92	\$59.70	\$85.88	\$113.57	
7	N	\$13.34	\$36.93	\$61.82	\$88.12	\$115.94	
8	E	\$15.24	\$38.93	\$63.94	\$90.36	\$118.32	
9		\$17.15	\$40.94	\$66.06	\$92.60	\$120.69	
10		\$19.05	\$42.95	\$68.18	\$94.84	\$123.06	
11		\$20.96	\$44.96	\$70.30	\$97.09	\$125.44	
12		\$22.86	\$46.97	\$72.42	\$99.33	\$127.81	

	EXISTING	PROPOSED - Stone Mountain				
Month		Year 1	Year 2	Year 3	Year 4	Year 5
1		\$1.66	\$21.73	\$42.93	\$65.36	\$89.11
2		\$3.33	\$23.49	\$44.79	\$67.33	\$91.20
3		\$4.99	\$25.25	\$46.65	\$69.30	\$93.29
4	N	\$6.66	\$27.00	\$48.51	\$71.27	\$95.38
5	0	\$8.32	\$28.76	\$50.37	\$73.24	\$97.46
6	N	\$9.99	\$30.52	\$52.23	\$75.21	\$99.55
7	E	\$11.65	\$32.28	\$54.09	\$77.18	\$101.64
8		\$13.31	\$34.04	\$55.95	\$79.15	\$103.73
9		\$14.98	\$35.80	\$57.81	\$81.12	\$105.82
10		\$16.64	\$37.55	\$59.67	\$83.09	\$107.90
11		\$18.31	\$39.31	\$61.53	\$85.06	\$109.99
12		\$19.97	\$41.07	\$63.39	\$87.03	\$112.08

Pursuant to Section 367.101, Florida Statutes, and in accordance with Rules 25-30.4345 and 25-30.565, Florida Administrative Code, Aqua Utilities Florida, Inc. ("AUF"), P.O. Box 490310, Leesburg, Florida 34749, telephone 352-435-4027, is providing notice on this 1st day of December 2006, of its Application to increase its Service Availability Charges ("SAC") for new **Carlton Village, Picciola Island, Piney Woods and Stone Mountain water customers in Lake County, Florida.** AUF's Application for an increase in SAC was filed with the Florida Public Service Commission on December 1, 2006.

The requested SAC is to pay for growth in the utilities' systems. Please note that the requested charges are to be paid by new, not existing customers. The existing and proposed SAC is as follows:

		Wa	ter
		Exisiting	Proposed
Service Installation Charge	3/4"	\$143.00	\$251.00
(Service Line Size)	1"	\$154.00	\$278.00
	1 1/2"	\$202.50	\$403.00
	2"	\$245.00	\$513.00
	Over 2"	Actual Costs	Actual Costs
Meter Installation Fee	5/8"	\$90.00	\$138.00
(Meter Size)	3/4"	\$110.00	\$138.00
	1"	\$140.00	\$138.00
	1 1/2"	\$300.00	\$274.00
	2"	\$385.00	\$430.00
	Over 2"	Actual Costs	Actual Costs
Meter With Built-in Backflow Preventer - All Meter Sizes		Actual Costs	Actual Costs
Stand Along Backflow Prevention Device - All Types		Actual Costs	Actual Costs
Plant/System Capacity Charge		\$700.00	\$700.00
Per Gallon Equivalent (1)			\$2.00
Main Extension Charge		\$446.00	\$446.00
Per Foot Equivalent (2)			\$5.37
(1) Per Gallon Equivalent is based upon average usage of 350			
gallons per day per ERC, under proposed rates	ļ		
(2) Per Foot Equivalent is based upon 83 feet per lot, under proposed rates			

Pursuant to Section 367.101, Florida Statutes, and in accordance with Rules 25-30.4345 and 25-30.565, Florida Administrative Code, Aqua Utilities Florida, Inc. ("AUF"), P.O. Box 490310, Leesburg, Florida 34749, telephone 352-435-4027, is providing notice on this 1st day of December 2006, of its Application to increase its Service Availability Charges ("SAC") for new East Lake Harris Estates, Fern Terrace, Friendly Center, Grand Terrace, Hobby Hills, Imperial Mobile Terrace, Palms Mobile Home Park, Quail Ridge, Silver Lake Estates/Western Shores and Skycrest water customers in Lake County, Florida. AUF's Application for an increase in SAC was filed with the Florida Public Service Commission on December 1, 2006.

The requested SAC is to pay for growth in the utilities' systems. Please note that the requested charges are to be paid by new, not existing customers. The existing and proposed SAC is as follows:

		Wate	r
		Exisiting	Proposed
Service Installation Charge	3/4"	\$143.00	\$251.00
(Service Line Size)	1"	\$154.00	\$278.00
	1 1/2"	\$202.50	\$403.00
	2"	\$245.00	\$513.00
	Over 2"	Actual Costs	Actual Costs
Meter Installation Fee	5/8"	\$90.00	\$138.00
(Meter Size)	3/4"	\$110.00	\$138.00
	1"	\$140.00	\$138.00
	1 1/2"	\$300.00	\$274.00
	2"	\$385.00	\$430.00
	Over 2"	Actual Costs	Actual Costs
Meter With Built-in Backflow Preventer - All Meter Sizes		Actual Costs	Actual Costs
Stand Along Backflow Prevention Device - All Types		Actual Costs	Actual Costs
Plant/System Capacity Charge		\$700.00	\$700.00
Per Gallon Equivalent (1)			\$2.00
Main Extension Charge		\$446.00	\$446.00
Per Foot Equivalent (2)			\$5.37
(1) Per Gallon Equivalent is based upon average usage of 350			
gallons per day per ERC, under proposed rates			
(2) Per Foot Equivalent is based upon 83 feet per lot, under	+ -		
proposed rates	11		

Docket No. 060368-WS Marion County The Star Banner

Pursuant to Section 367.101, Florida Statutes, and in accordance with Rules 25-30.4345 and 25-30.565, Florida Administrative Code, Florida Administrative Code, Aqua Utilities Florida, Inc. ("AUF"), P.O. Box 490310, Leesburg, Florida 34749, telephone 352-435-4027, is providing notice on this 1st day of December 2006, of its Application to increase its Service Availability Charges ("SAC") for new Ocala Oaks water customers in Marion County, Florida. AUF's Application for an increase in SAC was filed with the Florida Public Service Commission on December 1, 2006.

The requested SAC is to pay for growth in the utility's system. Please note that the requested charges are to be paid by new, not existing customers. The existing and proposed SAC is as follows:

		Ocala Oal	ks Water
		Exisiting	Proposed
Service Installation Charge	3/4"	\$0.00	\$251.00
(Service Line Size)	1"		\$278.00
	1 1/2"		\$403.00
	2"		\$513.00
	Over 2"		Actual Costs
Meter Installation Fee	5/8"	\$100.00	\$138.00
(Meter Size)	3/4"	Actual Costs	\$138.00
	1"	Actual Costs	\$138.00
	1 1/2"	Actual Costs	\$274.00
	2"	Actual Costs	\$430.00
	Over 2"	Actual Costs	Actual Costs
Meter With Built-in Backflow Preventer - All Meter Sizes		Actual Costs	Actual Costs
Stand Along Backflow Prevention Device - All Types			Actual Costs
Plant/System Capacity Charge		\$430.00	\$700.00
Per Gallon Equivalent (1)			\$2.00
Main Extension Charge		\$0.00	\$446.00
Per Foot Equivalent (2)			\$5.37
(1) Per Gallon Equivalent is based upon average usage of 350			
gallons per day per ERC, under proposed rates	_		
(2) Per Foot Equivalent is based upon 83 feet per lot, under proposed rates			

Docket No. 060368-WS Orange County The Orlando Sentinel

Notice of Application for Increase in Service Availability Charges and Approval of Allowance for Funds Prudently Invested Charges

Pursuant to Section 367.101, Florida Statutes, and in accordance with Rules 25-30.4345 and 25-30.565, Florida Administrative Code, Aqua Utilities Florida, Inc. ("AUF"), P.O. Box 490310, Leesburg, Florida 34749, telephone 352-435-4027, is providing notice on this 1st day of December 2006, of its Application to increase its Service Availability Charges ("SAC") and for approval of Allowance for Funds Prudently Invested ("AFPI") charges for new Tangerine water customers in Orange County, Florida. AUF's Application for an increase in SAC and for approval of AFPI charges was filed with the Florida Public Service Commission on December 1, 2006.

The requested SAC and AFPI charges are to pay for growth in the utility's system. Please note that the requested charges are to be paid by new, not existing customers. The AFPI charge is applied to new customers as they connect to the company's facilities and begin receiving service. The chart below delineates the one time charge to be paid. The existing and proposed AFPI charges are as follows:

	EXISTING	PROPOSED				
Month		Year 1	Year 2	Year 3	Year 4	Year 5
1		\$5.68	\$74.16	\$146.72	\$223.70	\$305.44
2		\$11.36	\$80.17	\$153.10	\$230.47	\$312.65
3		\$17.04	\$86.19	\$159.48	\$237.25	\$319.85
4	N	\$22.71	\$92.21	\$165.86	\$244.03	\$327.05
5	0 2	\$28.39	\$98.22	\$172.25	\$250.80	\$334.26
6	N O	\$34.07	\$104.24	\$178.63	\$257.58	\$341.46
7	E	\$39.75	\$110.26	\$185.01	\$264.36	\$348.66
8	-	\$45.43	\$116.27	\$191.39	\$271.13	\$355.87
9		\$51.11	\$122.29	\$197.77	\$277.91	\$363.07
10		\$56.78	\$128.30	\$204.16	\$284.69	\$370.28
11		\$62.46	\$134.32	\$210.54	\$291.46	\$377.48
12		\$68.14	\$140.34	\$216.92	\$298.24	\$384.68

The existing and proposed SAC is as follows:

		Tangerine Water	
		Exisiting	Proposed
Service Installation Charge	3/4"	\$100.00	\$251.00
(Service Line Size)	1"	Actual Costs	\$278.00
	1 1/2"	Actual Costs	\$403.00
	2"	Actual Costs	\$513.00
	Over 2"	Actual Costs	Actual Costs
Meter Installation Fee	5/8"		\$138.00
(Meter Size)	3/4"		\$138.00
	1"		\$138.00
	1 1/2"		\$274.00
	2"		\$430.00
	Over 2"		Actual Costs
Meter With Built-in Backflow Preventer - All Meter Sizes		Actual Costs	Actual Costs
Stand Along Backflow Prevention Device - All Types			Actual Costs
Plant/System Capacity Charge		\$64.00	\$700.00
Per Gallon Equivalent (1)			\$2.00
Main Extension Charge		\$36.00	\$446.00
Per Foot Equivalent (2)			\$5.37
(1) Per Gallon Equivalent is based upon average usage of 350		-	
gallons per day per ERC, under proposed rates	ļ		
(2) Per Foot Equivalent is based upon 83 feet per lot, under proposed rates			

Docket No. 060368-WS Palm Beach County The Palm Beach Post

Pursuant to Section 367.101, Florida Statutes, and in accordance with Rules 25-30.4345 and 25-30.565, Florida Administrative Code, Aqua Utilities Florida, Inc. ("AUF"), P.O. Box 490310, Leesburg, Florida 34749, telephone 352-435-4027, is providing notice on this 1st day of December 2006, of its Application to increase its Service Availability Charges ("SAC") for new Lake Osborne Estates water customers in Palm Beach County, Florida. AUF's Application for an increase in SAC was filed with the Florida Public Service Commission on December 1, 2006.

The requested SAC is to pay for growth in the utility's system. Please note that the requested charges are to be paid by new, not existing customers. The existing and proposed SAC is as follows:

	T	Lake Osborne I	Estates Water
		Exisiting	Proposed
Service Installation Charge	3/4"	\$100.00	\$251.00
(Service Line Size)	1"	\$150.00	\$278.00
	1 1/2"	\$175.00	\$403.00
	2"	\$250.00	\$513.00
	Over 2"		Actual Costs
Meter Installation Fee	5/8"	\$0.00	\$138.00
(Meter Size)	3/4"	\$0.00	\$138.00
	1"	\$0.00	\$138.00
	1 1/2"	\$0.00	\$274.00
	2"	\$0.00	\$430.00
	Over 2"	\$0.00	Actual Costs
Meter With Built-in Backflow Preventer - All Meter Sizes		Actual Costs	Actual Costs
Stand Along Backflow Prevention Device - All Types			Actual Costs
Plant/System Capacity Charge		\$0.00	\$700.00
Per Gallon Equivalent (1)			\$2.00
Main Extension Charge		\$0.00	\$446.00
Per Foot Equivalent (2)			\$5.37
(1) Per Gallon Equivalent is based upon average usage of 350			
gallons per day per ERC, under proposed rates			
(2) Per Foot Equivalent is based upon 83 feet per lot, under proposed rates			

Docket No. 060368-WS Polk County The Ledger

Notice of Application for Increase in Service Availability Charges and Approval of Allowance for Funds Prudently Invested Charges

Pursuant to Section 367.101, Florida Statutes, and in accordance with Rules 25-30.4345, 25-30.565 and 25-30.434, Florida Administrative Code, Aqua Utilities Florida, Inc. ("AUF"), P.O. Box 490310, Leesburg, Florida 34749, telephone 352-435-4027, is providing notice on this 1st day of December 2006, of its Application to increase its Service Availability Charges ("SAC") and for approval of Allowance for Funds Prudently Invested ("AFPI") charges for new Village Water customers in Polk County, Florida. AUF's Application for an increase in SAC and for approval of AFPI charges was filed with the Florida Public Service Commission on December 1, 2006.

The requested SAC and AFPI charges are to pay for growth in the utility's system. Please note that the requested charges are to be paid by new, not existing customers. The AFPI charge is applied to new customers as they connect to the company's facilities and begin receiving service. The chart below delineates the one time charge to be paid. The existing and proposed AFPI charges are as follows:

	EXISTING	PROPOSED (Sewer)				
Month		Year 1	Year 2	Year 3	Year 4	Year 5
1		\$39.01	\$509.32	\$1,005.40	\$1,529.45	\$2,083.80
2		\$78.03	\$550.46	\$1,048.86	\$1,575.42	\$2,132.49
3		\$117.04	\$591.61	\$1,092.33	\$1,621.39	\$2,181.18
4		\$156.06	\$632.76	\$1,135.79	\$1,667.35	\$2,229.87
5	N	\$195.07	\$673.91	\$1,179.25	\$1,713.32	\$2,278.56
6	-	\$234.08	\$715.06	\$1,222.71	\$1,759.29	\$2,327.25
7	NE	\$273.10	\$756.20	\$1,266.17	\$1,805.26	\$2,375.94
8		\$312.11	\$797.35	\$1,309.63	\$1,851.23	\$2,424.63
9		\$351.13	\$838.50	\$1,353.09	\$1,897.20	\$2,473.32
10		\$390.14	\$879.65	\$1,396.55	\$1,943.17	\$2,522.00
11		\$429.16	\$920.79	\$1,440.02	\$1,989.14	\$2,570.69
12		\$468.17	\$961.94	\$1,483.48	\$2,035.11	\$2,619.38

The existing and proposed SAC is as follows:

		Village Water	
		Exisiting	Proposed
Customer Connection (Tap-in Charge)			
5/8" x 3/4" - Residential service		\$200.00	\$251.00
5/8" x 3/4" - General service		\$650.00	\$251.00
1"		\$1,660.00	\$278.00
1 1/2"		\$3,680.00	\$403.00
2"		\$6,500.00	\$513.00
4"		\$27,600.00	Actual Cost
Over 2"			Actual Cost
Meter Installation Fee	5/8"	Actual Cost	\$138.00
(Meter Size)	3/4"	Actual Cost	\$138.00
	1"	Actual Cost	\$138.00
	1 1/2"	Actual Cost	\$274.00
	2"	Actual Cost	\$430.00
	Over 2"	Actual Cost	Actual Cost
Meter With Built-in Backflow Preventer - All Meter Sizes		Actual Cost	Actual Cost
Stand Along Backflow Prevention Device - All Types			Actual Cost
Plant/System Capacity Charge		\$0.00	\$700.00
Per Gallon Equivalent (1)			\$2.00
Main Extension Charge		Actual Cost	\$446.00
Per Foot Equivalent (2)			\$5.37
(1) Per Gallon Equivalent is based upon average usage of 350			
gallons per day per ERC, under proposed rates			
(2) Per Foot Equivalent is based upon 83 feet per lot, under proposed rates			

		Village Wate	er Sewer
		Exisiting	Proposed
Customer Connection (Tap-in Charge)			
5/8" x 3/4" - Residential		\$600.00	
5/8" x 3/4" - General		\$900.00	
1"		\$2,600.00	····
1 1/2"		\$6,000.00	
2"		\$10,900.00	
Over 2"		\$48,000.00	
Service Installation Charge	411		04.500.00
	4"		\$1,500.00
	Over 4"		Actual Cost
Plant/System Capacity Charge		\$0.00	\$1,300.00
Per Gallon Equivalent (1)			\$4.64
Main Extension Charge		Actual Cost	\$480.00
Per Foot Equivalent (2)			\$5.78
(1) Per Gallon Equivalent is based upon average usage of 280 gallons per day per ERC, under proposed rates			
200 gamono por day per Ervo, undor proposed rates			
(2) Per Foot Equivalent is based upon 83 feet per lot, under proposed rates			

Pursuant to Section 367.101, Florida Statutes, and in accordance with Rules 25-30.4345 and 25-30.565, Florida Administrative Code, Aqua Utilities Florida, Inc. ("AUF"), P.O. Box 490310, Leesburg, Florida 34749, telephone 352-435-4027, is providing notice on this 1st day of December 2006, of its Application to increase its Service Availability Charges ("SAC") for new Gibsonia Estates, Lake Gibson Estates and Orange Hill/Sugar Creek water and Lake Gibson Estates wastewater customers in Polk County, Florida. AUF's Application for an increase in SAC was filed with the Florida Public Service Commission on December 1, 2006.

The requested SAC is to pay for growth in the utilities' systems. Please note that the requested charges are to be paid by new, not existing customers. The exiting and proposed SAC is as follows:

		Water	
		Exisiting	Proposed
Service Installation Charge	3/4"	\$143.00	\$251.00
(Service Line Size)	1"	\$154.00	\$278.00
	1 1/2"	\$202.50	\$403.00
	2"	\$245.00	\$513.00
	Over 2"	Actual Costs	Actual Costs
Meter Installation Fee	5/8"	\$90.00	\$138.00
(Meter Size)	3/4"	\$110.00	\$138.00
	1"	\$140.00	\$138.00
	1 1/2"	\$300.00	\$274.00
	2"	\$385.00	\$430.00
	Over 2"	Actual Costs	Actual Costs
Meter With Built-in Backflow Preventer - All Meter Sizes		Actual Costs	Actual Costs
Stand Along Backflow Prevention Device - All Types		Actual Costs	Actual Costs
Plant/System Capacity Charge		\$700.00	\$700.00
Per Gallon Equivalent (1)			\$2.00
Main Extension Charge		\$446.00	\$446.00
Per Foot Equivalent (2)			\$5.37
(1) Per Gallon Equivalent is based upon average usage of 350	 		
gallons per day per ERC, under proposed rates			
(2) Per Foot Equivalent is based upon 83 feet per lot, under proposed rates			

		Lake Gibson E	states Sewer
		Exisiting	Proposed
Service Installation Charge			
Per Connection (Unpaved)	4"	\$170.00	
Per Connection (Unpaved)	6"	\$227.00	
Per Connection (Paved)	4"	\$548.00	
Per Connection (Paved)	6"	\$605.00	
	4"		\$1,500.00
	Over 4"		Actual Costs
Plant/System Capacity Charge		\$1,300.00	\$1,300.00
Per Gallon Equivalent (1)			\$4.64
Main Extension Charge		\$480.00	\$480.00
Per Foot Equivalent (2)			\$5.78
(1) Per Gallon Equivalent is based upon average usage of 280 gallons per day per ERC, under proposed rates			
(2) Per Foot Equivalent is based upon 83 feet per lot, under proposed rates			

Pursuant to Section 367.101, Florida Statutes, and in accordance with Rules 25-30.4345 and 25-30.565, Florida Administrative Code, Aqua Utilities Florida, Inc. ("AUF"), P.O. Box 490310, Leesburg, Florida 34749, telephone 352-435-4027, is providing notice on this 1st day of December 2006, of its Application to increase its Service Availability Charges ("SAC") for new Rosalie Oaks water and wastewater customers in Polk County, Florida. AUF's Application for an increase in SAC was filed with the Florida Public Service Commission on December 1, 2006.

The requested SAC is to pay for growth in the utility's system. Please note that the requested charges are to be paid by new, not existing customers. The existing and proposed SAC is as follows:

		Rosalie Oa	ks Water
		Exisiting	Proposed
Service Installation Charge	3/4"	\$200.00	\$251.00
(Service Line Size)	1"	\$330.00	\$278.00
	1 1/2"	\$330.00	\$403.00
	2"	\$1,000.00	\$513.00
	Over 2"		Actual Costs
Meter Installation Fee	5/8"	\$200.00	\$138.00
(Meter Size)	3/4"		\$138.00
	1"	\$200.00	\$138.00
	1 1/2"	\$200.00	\$274.00
	2"	\$600.00	\$430.00
	Over 2"		Actual Costs
Meter With Built-in Backflow Preventer - All Meter Sizes		Actual Costs	Actual Costs
Stand Along Backflow Prevention Device - All Types			Actual Costs
Plant/System Capacity Charge		\$0.00	\$700.00
Per Gallon Equivalent (1)			\$2.00
Main Extension Charge		\$0.00	\$446.00
Per Foot Equivalent (2)			\$5.37
(1) Per Gallon Equivalent is based upon average usage of 350			
gallons per day per ERC, under proposed rates			
(2) Per Foot Equivalent is based upon 83 feet per lot, under proposed rates			

		Rosalie Oaks Sewer		
		Exisiting	Proposed	
Customer Connection (Tap-in Charge)				
5/8" x 3/4"		\$600.00		
1"		\$600.00		
1 1/2"		\$600.00		
2"		\$600.00		
Over 2"		Actual Cost		
Service Installation Charge				
	4"	Actual Cost	\$1,500.00	
	Over 4"	Actual Cost	Actual Cost	
Plant/System Capacity Charge		\$450.00	\$1,300.00	
Per Gallon Equivalent (1)			\$4.64	
Main Extension Charge		\$50.00	\$480.00	
Per Foot Equivalent (2)			\$5.78	
(1) Per Gallon Equivalent is based upon average usage of 280 gallons per day per ERC, under proposed rates				
(2) Per Foot Equivalent is based upon 83 feet per lot, under proposed rates				

Docket No. 060368-WS
Putnam County
The Daily News

Notice of Application for Approval of Allowance for Funds Prudently Invested Charges

Pursuant to Section 367.101, Florida Statutes, and in accordance with Rules 25-30.4345, 25-30.565 and 25-30.434, Florida Administrative Code, Aqua Utilities Florida, Inc. ("AUF"), P.O. Box 490310, Leesburg, Florida 34749, telephone 352-435-4027, is providing notice on this 1st day of December 2006, of its Application for approval of Allowance for Funds Prudently Invested ("AFPI") charges for new Hermits Cove, Interlachen Lake/Park Manor, Pomona Park, St. John's Highlands, Weleka/Saratoga Harbour and Wootens water customers in Putnam County, Florida. AUF's Application for an increase in SAC and for approval of AFPI charges was filed with the Florida Public Service Commission on December 1, 2006.

The requested SAC and AFPI charges are to pay for growth in the utilities' systems. Please note that the requested charges are to be paid by new, not existing customers. The AFPI charge is applied to new customers as they connect to the company's facilities and begin receiving service. The chart below delineates the one time charge to be paid. The existing and proposed AFPI charges are as follows:

	EXISTING		PROPOSED - Hermits Cove			
	215.00					
Month		Year 1	Year 2	Year 3	Year 4	Year 5
1		\$2.64	\$34.46	\$68.04	\$103.54	\$141.09
2		\$5.28	\$37.25	\$70.99	\$106.65	\$144.39
3		\$7.92	\$40.03	\$73.93	\$109.76	\$147.69
4		\$10.56	\$42.82	\$76.87	\$112.88	\$150.99
5		\$13.20	\$45.60	\$79.82	\$115.99	\$154.29
6		\$15.84	\$48.39	\$82.76	\$119.11	\$157.59
7		\$18.48	\$51.17	\$85.70	\$122.22	\$160.89
8		\$21.12	\$53.96	\$88.65	\$125.34	\$164.19
9		\$23.76	\$56.74	\$91.59	\$128.45	\$167.49
10		\$26.40	\$59.53	\$94.53	\$131.56	\$170.79
11		\$29.04	\$62.31	\$97.48	\$134.68	\$174.09
12		\$31.68	\$65.10	\$100.42	\$137.79	\$177.39

	EXISTING	PROPOSED - Interlachen Lake/Park Ma				
	44.13					
Month		Year 1	Year 2	Year 3	Year 4	Year 5
1		\$1.05	\$13.73	\$26.94	\$40.69	\$55.05
2		\$2.11	\$14.83	\$28.08	\$41.89	\$56.29
3		\$3.16	\$15.93	\$29.22	\$43.08	\$57.54
4		\$4.21	\$17.02	\$30.36	\$44.27	\$58.78
5		\$5.27	\$18.12	\$31.50	\$45.46	\$60.03
6		\$6.32	\$19.22	\$32.65	\$46.65	\$61.28
7		\$7.37	\$20.31	\$33.79	\$47.84	\$62.52
8		\$8.43	\$21.41	\$34.93	\$49.04	\$63.77
9		\$9.48	\$22.50	\$36.07	\$50.23	\$65.01
10		\$10.53	\$23.60	\$37.22	\$51.42	\$66.26
11		\$11.59	\$24.70	\$38.36	\$52.61	\$67.50
12		\$12.64	\$25.79	\$39.50	\$53.80	\$68.75

	EXISTING	PROPOSED - Pomona Park				
Month		Year 1	Year 2	Year 3	Year 4	Year 5
1		\$7.01	\$91.54	\$180.85	\$275.32	\$375.36
2		\$14.02	\$98.95	\$188.68	\$283.61	\$384.15
3		\$21.03	\$106.36	\$196.52	\$291.91	\$392.94
4	l N	\$28.05	\$113.76	\$204.35	\$300.20	\$401.74
5		\$35.06	\$121.17	\$212.19	\$308.50	\$410.53
6	0	\$42.07	\$128.58	\$220.02	\$316.79	\$419.32
7		\$49.08	\$135.98	\$227.85	\$325.09	\$428.12
8		\$56.09	\$143.39	\$235.69	\$333.38	\$436.91
9		\$63.10	\$150.80	\$243.52	\$341.68	\$445.70
10		\$70.11	\$158.20	\$251.35	\$349.97	\$454.49
11		\$77.12	\$165.61	\$259.19	\$358.27	\$463.29
12		\$84.14	\$173.02	\$267.02	\$366.56	\$472.08

	EXISTING	PR	PROPOSED - St. John's Highlands			
Month		Year 1	Year 2	Year 3	Year 4	Year 5
1		\$0.62	\$8.13	\$15.96	\$24.13	\$32.67
2		\$1.25	\$8.78	\$16.64	\$24.84	\$33.41
3		\$1.87	\$9.43	\$17.32	\$25.55	\$34.15
4		\$2.49	\$10.08	\$18.00	\$26.26	\$34.89
5	N	\$3.12	\$10.73	\$18.68	\$26.97	\$35.63
6		\$3.74	\$11.38	\$19.35	\$27.67	\$36.37
7	<u>N</u>	\$4.37	\$12.03	\$20.03	\$28.38	\$37.11
8	E	\$4.99	\$12.68	\$20.71	\$29.09	\$37.85
9		\$5.61	\$13.33	\$21.39	\$29.80	\$38.59
10		\$6.24	\$13.98	\$22.07	\$30.51	\$39.33
11		\$6.86	\$14.63	\$22.75	\$31.22	\$40.07
12		\$7.48	\$15.28	\$23.42	\$31.93	\$40.81

	EXISTING	PRO	PROPOSED - Weleka/Saratoga Harbour			
	700.00					
Month		Year 1	Year 2	Year 3	Year 4	Year 5
1		\$3.20	\$41.73	\$82.57	\$125.92	\$171.95
2		\$6.39	\$45.12	\$86.17	\$129.73	\$176.01
3		\$9.59	\$48.50	\$89.76	\$133.55	\$180.06
4		\$12.78	\$51.89	\$93.35	\$137.36	\$184.12
5		\$15.98	\$55.28	\$96.95	\$141.18	\$188.18
6		\$19.17	\$58.66	\$100.54	\$145.00	\$192.24
7		\$22.37	\$62.05	\$104.13	\$148.81	\$196.29
8		\$25.56	\$65.44	\$107.73	\$152.63	\$200.35
9		\$28.76	\$68.82	\$111.32	\$156.44	\$204.41
10		\$31.95	\$72.21	\$114.91	\$160.26	\$208.46
11		\$35.15	\$75.60	\$118.51	\$164.08	\$212.52
12		\$38.34	\$78.98	\$122.10	\$167.89	\$216.58

	EXISTING		PROPOSED - Wootens					
Month		Year 1	Year 2	Year 3	Year 4	Year 5		
1		\$0.57	\$7.41	\$14.68	\$22.41	\$30.65		
2		\$1.13	\$8.01	\$15.32	\$23.10	\$31.38		
3		\$1.70	\$8.61	\$15.96	\$23.78	\$32.11		
4	,, [\$2.27	\$9.22	\$16.60	\$24.46	\$32.83		
5	N I	\$2.84	\$9.82	\$17.24	\$25.14	\$33.56		
6		\$3.40	\$10.42	\$17.88	\$25.83	\$34.29		
7	½	\$3.97	\$11.02	\$18.53	\$26.51	\$35.02		
8		\$4.54	\$11.63	\$19.17	\$27.19	\$35.74		
9	1 1	\$5.10	\$12.23	\$19.81	\$27.87	\$36.47		
10	1 1	\$5.67	\$12.83	\$20.45	\$28.56	\$37.20		
11		\$6.24	\$13.43	\$21.09	\$29.24	\$37.93		
12		\$6.81	\$14.04	\$21.73	\$29.92	\$38.65		

Pursuant to Section 367.101, Florida Statutes, and in accordance with Rules 25-30.4345 and 25-30.565, Florida Administrative Code, Aqua Utilities Florida, Inc. ("AUF"), P.O. Box 490310, Leesburg, Florida 34749, telephone 352-435-4027, is providing notice on this 1st day of December 2006, of its Application to increase its Service Availability Charges ("SAC") for new Beecher's Point, Hermits Cove, Interlachen Lake/Park Manor, Palm Port, Pomona Park, River Grove, Silver Lake Oaks, St. John's Highlands, Weleka/Saratoga Harbour and Wootens water and Beecher's Point, Interlachen Lake/Park Manor, Palm Port and Silver Lake Oaks wastewater customers in Putnam County, Florida. AUF's Application for an increase in SAC was filed with the Florida Public Service Commission on December 1, 2006.

The requested SAC is to pay for growth in the utilities' systems. Please note that the requested charges are to be paid by new, not existing customers. The existing and proposed SAC is as follows:

		Water	
		Exisiting	Proposed
Service Installation Charge	3/4"	\$143.00	\$251.00
(Service Line Size)	1"	\$154.00	\$278.00
	1 1/2"	\$202.50	\$403.00
	2"	\$245.00	\$513.00
	Over 2"	Actual Costs	Actual Costs
Meter Installation Fee	5/8"	\$90.00	\$138.00
(Meter Size)	3/4"	\$110.00	\$138.00
	1"	\$140.00	\$138.00
	1 1/2"	\$300.00	\$274.00
	2"	\$385.00	\$430.00
	Over 2"	Actual Costs	Actual Costs
Meter With Built-in Backflow Preventer - All Meter Sizes		Actual Costs	Actual Costs
Stand Along Backflow Prevention Device - All Types		Actual Costs	Actual Costs
Plant/System Capacity Charge		\$700.00	\$700.00
Per Gallon Equivalent (1)			\$2.00
Main Extension Charge		\$446.00	\$446.00
Per Foot Equivalent (2)			\$5.37
(1) Per Gallon Equivalent is based upon average usage of 350			
gallons per day per ERC, under proposed rates			
(2) Per Foot Equivalent is based upon 83 feet per lot, under proposed rates			

		Sewer	
		Exisiting	Proposed
Service Installation Charge			
Per Connection (Unpaved)	4"	\$170.00	
Per Connection (Unpaved)	6"	\$227.00	
Per Connection (Paved)	4"	\$548.00	
Per Connection (Paved)	6"	\$605.00	
	4"		\$1,500.00
	Over 4"		Actual Costs
Plant/System Capacity Charge		\$1,300.00	\$1,300.00
Per Gallon Equivalent (1)			\$4.64
Main Extension Charge		\$480.00	\$480.00
Per Foot Equivalent (2)			\$5.78
(1) Per Gallon Equivalent is based upon average usage of 280 gallons per day per ERC, under proposed rates			
(2) Per Foot Equivalent is based upon 83 feet per lot, under proposed rates			

Docket No. 060368-WS
Pasco County
The Suncoast News
The Zephyrhills News

Pursuant to Section 367.101, Florida Statutes, and in accordance with Rules 25-30.4345, 25-30.565 and 25-30.434, Florida Administrative Code, Aqua Utilities Florida, Inc. ("AUF"), P.O. Box 490310, Leesburg, Florida 34749, telephone 352-435-4027, is providing notice on this 1st day of December 2006, of its Application to increase its Service Availability Charges ("SAC") for new **Palm Terrace and Zephyr Shores water and wastewater customers in Pasco County, Florida.** AUF's Application for an increase in SAC was filed with the Florida Public Service Commission on December 1, 2006.

The requested SAC is to pay for growth in the utilities' systems. Please note that the requested charges are to be paid by new, not existing customers. The existing and proposed SAC is as follows:

		Palm Terrace/Zephyr	Shores Water
		Exisiting	Proposed
Service Installation Charge	3/4"	\$143.00	\$251.00
(Service Line Size)	1"	\$154.00	\$278.00
	1 1/2"	\$202.50	\$403.00
	2"	\$245.00	\$513.00
	Over 2"	Actual Costs	Actual Costs
Meter Installation Fee	5/8"	\$90.00	\$138.00
(Meter Size)	3/4"	\$110.00	\$138.00
	1"	\$140.00	\$138.00
	1 1/2"	\$300.00	\$274.00
	2"	\$385.00	\$430.00
	Over 2"	Actual Costs	Actual Costs
Meter With Built-in Backflow Preventer - All Meter Sizes		Actual Costs	Actual Costs
Stand Along Backflow Prevention Device - All Types		Actual Costs	Actual Costs
Plant/System Capacity Charge		\$700.00	\$700.00
Per Gallon Equivalent (1)			\$2.00
Main Extension Charge		\$446.00	\$446.00
Per Foot Equivalent (2)			\$5.37
(1) Per Gallon Equivalent is based upon average usage of 350			
gallons per day per ERC, under proposed rates	ļ		
(2) Per Foot Equivalent is based upon 83 feet per lot, under proposed rates			

		Palm Terrace/Zephyr Shores Sew		
		Exisiting	Proposed	
Service Installation Charge				
Per Connection (Unpaved)	4"	\$170.00		
Per Connection (Unpaved)	6"	\$227.00		
Per Connection (Paved)	4"	\$548.00		
Per Connection (Paved)	6"	\$605.00		
	4"		\$1,500.00	
	Over 4"		Actual Costs	
Plant/System Capacity Charge		\$1,300.00	\$1,300.00	
Per Gallon Equivalent (1)			\$4.64	
Main Extension Charge		\$480.00	\$480.00	
Per Foot Equivalent (2)			\$5.78	
(1) Per Gallon Equivalent is based upon average usage of 280 gallons per day per ERC, under proposed rates				
(2) Per Foot Equivalent is based upon 83 feet per lot, under proposed rates				

Pursuant to Section 367.101, Florida Statutes, and in accordance with Rules 25-30.4345 and 25-30.565, Florida Administrative Code, Aqua Utilities Florida, Inc. ("AUF"), P.O. Box 490310, Leesburg, Florida 34749, telephone 352-435-4027, is providing notice on this 1st day of December 2006, of its Application to increase its Service Availability Charges ("SAC") for new Jasmine Lakes water and wastewater customers in Pasco County, Florida. AUF's Application for an increase in SAC was filed with the Florida Public Service Commission on December 1, 2006.

The requested SAC is to pay for growth in the utility's system. Please note that the requested charges are to be paid by new, not existing customers. The existing and proposed SAC is as follows:

	T	Jasmine Lakes Water	
		Exisiting	Proposed
Service Installation Charge	3/4"	\$10.00	\$251.00
	1"	\$10.00	\$278.00
	1 1/2"		\$403.00
	2"		\$513.00
	Over 2"		Actual Cost
Meter Installation Fee	5/8"		\$138.00
(Meter Size)	3/4"		\$138.00
	1"		\$138.00
	1 1/2"		\$274.00
	2"		\$430.00
	Over 2"		Actual Cost
Meter With Built-in Backflow Preventer - All Meter Sizes			Actual Cost
5/8" x 3/4" metered service		\$205.00	
1" metered service		\$290.00	
1-1/2" metered service		\$395.00	
2" metered service		\$490.00	
Over 2" metered service		At cost	
Stand Along Backflow Prevention Device - All Types		Actual Cost	Actual Cost
Plant/System Capacity Charge		\$0.00	\$700.00
Per Gallon Equivalent (1)			\$2.00
Main Extension Charge		\$0.00	\$446.00
Per Foot Equivalent (2)			\$5.37
(1) Per Gallon Equivalent is based upon average usage of 350	-		
gallons per day per ERC, under proposed rates	ļ		
(2) Per Foot Equivalent is based upon 83 feet per lot, under	 	 	
proposed rates			

		Jasmine Lak	es Sewer
		Exisiting	Proposed
Backflow Prevention Device		\$205.00	
5/8" x 3/4	l"	\$290.00	_
1	11	\$395.00	
1 1/2	2"	\$490.00	
2	2"	Actual Cost	
Over 2	2"		
Service Installation Charge	4"	Actual Cost	\$1,500.00
	Over 4"	Actual Cost	Actual Cost
Blant/Sustam Conseit Change			A
Plant/System Capacity Charge			\$1,300.00
Per Gallon Equivalent (1)			4.64
Main Extension Charge			\$480.00
Per Foot Equivalent (2)			\$5.78
(1) Per Gallon Equivalent is based upon average usage of	 		
280 gallons per day per ERC, under proposed rates			
(2) Per Foot Equivalent is based upon 83 feet per lot, under			
proposed rates			

Docket No. 060368-WS Seminole County The Orlando Sentinel

Pursuant to Section 367.101, Florida Statutes, and in accordance with Rules 25-30.4345 and 25-30.565, Florida Administrative Code, Aqua Utilities Florida, Inc. ("AUF"), P.O. Box 490310, Leesburg, Florida 34749, telephone 352-435-4027, is providing notice on this 1st day of December 2006, of its Application to increase its Service Availability Charges ("SAC") for new Harmony Homes water and Florida Central Commerce Park wastewater customers in Seminole County, Florida. AUF's Application for an increase in SAC was filed with the Florida Public Service Commission on December 1, 2006.

The requested SAC is to pay for growth in the utilities' systems. Please note that the requested charges are to be paid by new, not existing customers. The existing and proposed SAC is as follows:

		Harmony Homes Water	
		Exisiting	Proposed
Service Installation Charge	3/4"	\$143.00	\$251.00
(Service Line Size)	1"	\$154.00	\$278.00
	1 1/2"	\$202.50	\$403.00
	2"	\$245.00	\$513.00
	Over 2"	Actual Costs	Actual Costs
Meter Installation Fee	5/8"	\$90.00	\$138.00
(Meter Size)	3/4"	\$110.00	\$138.00
	1"	\$140.00	\$138.00
	1 1/2"	\$300.00	\$274.00
	2"	\$385.00	\$430.00
	Over 2"	Actual Costs	Actual Costs
Meter With Built-in Backflow Preventer - All Meter Sizes		Actual Costs	Actual Costs
Stand Along Backflow Prevention Device - All Types		Actual Costs	Actual Costs
Plant/System Capacity Charge		\$700.00	\$700.00
Per Gallon Equivalent (1)			\$2.00
Main Extension Charge		\$446.00	\$446.00
Per Foot Equivalent (2)			\$5.37
(1) Per Gallon Equivalent is based upon average usage of 350	1		
gallons per day per ERC, under proposed rates			
(2) Per Foot Equivalent is based upon 83 feet per lot, under proposed rates			

		Florida Central Commerce Park Sew		
		Exisiting	Proposed	
Service Installation Charge				
Per Connection (Unpaved)	4"	\$170.00		
Per Connection (Unpaved)	6"	\$227.00		
Per Connection (Paved)	4"	\$548.00		
Per Connection (Paved)	6"	\$605.00		
	4"		\$1,500.00	
	Over 4"		Actual Costs	
DI 1/0 1 0 1 1 1 1 1 1 1 1 1 1 1 1 1 1 1 1		0.00000		
Plant/System Capacity Charge		\$1,300.00	\$1,300.00	
Per Gallon Equivalent (1)			\$4.64	
Main Extension Charge		\$480.00	\$480.00	
Per Foot Equivalent (2)			\$5.78	
(1) Per Gallon Equivalent is based upon average usage of 280 gallons per day per ERC, under proposed rates				
(2) Per Foot Equivalent is based upon 83 feet per lot, under proposed rates				

Notice of Application for Increase in Service Availability Charges and Approval of Allowance for Funds Prudently Invested Charges

Pursuant to Section 367.101, Florida Statutes, and in accordance with Rules 25-30.4345, 25-30.565 and 25-30.434, Florida Administrative Code, Aqua Utilities Florida, Inc. ("AUF"), P.O. Box 490310, Leesburg, Florida 34749, telephone 352-435-4027, is providing notice on this 1st day of December 2006, of its Application to increase its Service Availability Charges ("SAC") and for approval of Allowance for Funds Prudently Invested ("AFPI") charges for new Chuluota water and wastewater customers in Seminole County, Florida. AUF's Application for an increase in SAC and for approval of AFPI charges was filed with the Florida Public Service Commission on December 1, 2006.

The requested SAC and AFPI charges are to pay for growth in the utility's system. Please note that the requested charges are to be paid by new, not existing customers. The AFPI charge is applied to new customers as they connect to the company's facilities and begin receiving service. The chart below delineates the one time charge to be paid. The existing and proposed AFPI charges are as follows:

	EXISTING	PROPOSED				
Month		Year 1	Year 2	Year 3	Year 4	Year 5
11		\$49.98	\$652.31	\$1,286.18	\$1,954.21	\$2,659.24
2		\$99.95	\$704.90	\$1,341.59	\$2,012.69	\$2,721.03
3		\$149.93	\$757.48	\$1,397.01	\$2,071.16	
4	N	\$199.91	\$810.07	\$1,452.42	\$2,129.64	\$2,844.62
5	0	\$249.88	\$862.66	\$1,507.84	\$2,188.12	\$2,906.41
6	N	\$299.86	\$915.25	\$1,563.25	\$2,246.59	\$2,968.21
7	E	\$349.84	\$967.83	\$1,618.66	\$2,305.07	\$3,030.00
88		\$399.82	\$1,020.42	\$1,674.08	\$2,363.54	\$3,091.79
9		\$449.79	\$1,073.01	\$1,729.49	\$2,422.02	\$3,153.58
10		\$499.77	\$1,125.59		\$2,480.50	\$3,215.38
11		\$549.75	\$1,178.18	\$1,840.32	\$2,538.97	\$3,277.17
12		\$599.72	\$1,230.77	\$1,895.73	\$2,597.45	\$3,338.96

The existing and proposed SAC is as follows:

		Chuluota Water	
		Exisiting	Proposed
Service Installation Charge	3/4"	\$143.00	\$251.00
(Service Line Size)	1"	\$154.00	\$278.00
	1 1/2"	\$202.50	\$403.00
	2"	\$245.00	\$513.00
	Over 2"	Actual Costs	Actual Costs
Meter Installation Fee	5/8"	\$90.00	\$138.00
(Meter Size)	3/4"	\$110.00	\$138.00
	1"	\$140.00	\$138.00
	1 1/2"	\$300.00	\$274.00
	2"	\$385.00	\$430.00
	Over 2"	Actual Costs	Actual Costs
Meter With Built-in Backflow Preventer - All Meter Sizes		Actual Costs	Actual Costs
Stand Along Backflow Prevention Device - All Types		Actual Costs	Actual Costs
Plant/System Capacity Charge		\$700.00	\$700.00
Per Gallon Equivalent (1)			\$2.00
Main Extension Charge		\$446.00	\$446.00
Per Foot Equivalent (2)			\$5.37
(1) Par Callan Equivalent is based upon every constant of 250	 		
(1) Per Gallon Equivalent is based upon average usage of 350			ĺ
gallons per day per ERC, under proposed rates	 	 	
(2) Per Foot Equivalent is based upon 83 feet per lot, under proposed rates			

		Chuluota	Sewer
		Exisiting	Proposed
Service Installation Charge			
Per Connection (Unpaved)	4"	\$170.00	
Per Connection (Unpaved)	6"	\$227.00	
Per Connection (Paved)	4"	\$548.00	
Per Connection (Paved)	6"	\$605.00	
	4"		\$1,500.00
	Over 4"		Actual Costs
Plant/System Capacity Charge		\$1,300.00	\$1,300.00
Per Gallon Equivalent (1)			\$4.64
Main Extension Charge		\$480.00	\$480.00
Per Foot Equivalent (2)			\$5.78
(1) Per Gallon Equivalent is based upon average usage of 280 gallons per day per ERC, under proposed rates			
(2) Per Foot Equivalent is based upon 83 feet per lot, under			
proposed rates			

Docket No. 060368-WS Sumter County The Sumter County Times

Notice of Application for Increase in Service Availability Charges and Approval of Allowance for Funds Prudently Invested Charges

Pursuant to Section 367.101, Florida Statutes, and in accordance with Rules 25-30.4345, 25-30.565 and 25-30.434, Florida Administrative Code, Aqua Utilities Florida, Inc. ("AUF"), P.O. Box 490310, Leesburg, Florida 34749, telephone 352-435-4027, is providing notice on this 1st day of December 2006, of its Application to increase its Service Availability Charges ("SAC") and for approval of Allowance for Funds Prudently Invested ("AFPI") charges for new The Woods water customers in Sumter County, Florida. AUF's Application for an increase in SAC and for approval of AFPI charges was filed with the Florida Public Service Commission on December 1, 2006.

The requested SAC and AFPI charges are to pay for growth in the utility's system. Please note that the requested charges are to be paid by new, not existing customers. The AFPI charge is applied to new customers as they connect to the company's facilities and begin receiving service. The chart below delineates the one time charge to be paid. The existing and proposed AFPI charges are as follow:

	Existing	PROPOSED				
Month		Year 1	Year 2	Year 3	Year 4	Year 5
1		\$0.87	\$11.41	\$22.60	\$34.48	\$47.12
2		\$1.75	\$12.34	\$23.58	\$35.53	\$48.23
3		\$2.62	\$13.27	\$24.57	\$36.57	\$49.35
4	N	\$3.50	\$14.20	\$25.55	\$37.62	\$50.46
5	0	\$4,37	\$15.12	\$26.54	\$38.67	\$51.57
6	N	\$5.24	\$16.05	\$27.52	\$39.72	\$52.69
7	E	\$6.12	\$16.98	\$28.51	\$40.76	\$53.80
8		\$6.99	\$17.91	\$29.49	\$41.81	\$54.92
9	}	\$7.87	\$18.83	\$30.48	\$42.86	\$56.03
10		\$8.74	\$19.76	\$31.46	\$43.91	\$57.15
11		\$9.61	\$20.69	\$32.45	\$44.95	\$58.26
12		\$10.49	\$21.61	\$33.43	\$46.00	\$59.38

The existing and proposed SAC is as follows:

		The Woods Water	
		Exisiting	Proposed
Service Installation Charge	3/4"	\$0.00	\$251.00
(Service Line Size)	1"		\$278.00
	1 1/2"		\$403.00
	2"		\$513.00
	Over 2"	Actual Costs	Actual Costs
Meter Installation Fee	5/8"	\$0.00	\$138.00
(Meter Size)	3/4"		\$138.00
	1"		\$138.00
	1 1/2"		\$274.00
	2"		\$430.00
	Over 2"		Actual Costs
Meter With Built-in Backflow Preventer - All Meter Sizes		Actual Costs	Actual Costs
Stand Along Backflow Prevention Device - All Types			Actual Costs
Plant/System Capacity Charge		\$0.00	\$700.00
Per Gallon Equivalent (1)			\$2.00
Main Extension Charge		\$0.00	\$446.00
Per Foot Equivalent (2)			\$5.37
(1) Per Gallon Equivalent is based upon average usage of 350			
gallons per day per ERC, under proposed rates			
(2) Per Foot Equivalent is based upon 83 feet per lot, under proposed rates			

Docket No. 060368-WS Volusia County Daytona Beach News

Pursuant to Section 367.101, Florida Statutes, and in accordance with Rules 25-30.4345 and 25-30.565, Florida Administrative Code, Aqua Utilities Florida, Inc. ("AUF"), P.O. Box 490310, Leesburg, Florida 34749, telephone 352-435-4027, is providing notice on this 1st day of December 2006, of its Application to increase its Service Availability Charges ("SAC") for new **Jungle Den water and wastewater customers and Tomoka/Twin Rivers water customers in Volusia County, Florida.** AUF's Application for an increase in SAC was filed with the Florida Public Service Commission on December 1, 2006.

The requested SAC is to pay for growth in the utilities' systems. Please note that the requested charges are to be paid by new, not existing customers. The existing and proposed SAC is as follows:

		Jungle Den and Tomoka/Twin Rivers Wa		
		Exisiting	Proposed	
Service Installation Charge	3/4"	\$143.00	\$251.00	
(Service Line Size)	1"	\$154.00	\$278.00	
	1 1/2"	\$202.50	\$403.00	
	2"	\$245.00	\$513.00	
	Over 2"	Actual Costs	Actual Costs	
Meter Installation Fee	5/8"	\$90.00	\$138.00	
(Meter Size)	3/4"	\$110.00	\$138.00	
	1"	\$140.00	\$138.00	
	1 1/2"	\$300.00	\$274.00	
	2"	\$385.00	\$430.00	
	Over 2"	Actual Costs	Actual Costs	
Meter With Built-in Backflow Preventer - All Meter Sizes		Actual Costs	Actual Costs	
Stand Along Backflow Prevention Device - All Types		Actual Costs	Actual Costs	
Plant/System Capacity Charge		\$700.00	\$700.00	
Per Gallon Equivalent (1)			\$2.00	
Main Extension Charge		\$446.00	\$446.00	
Per Foot Equivalent (2)			\$5.37	
(1) Per Gallon Equivalent is based upon average usage of 350				
gallons per day per ERC, under proposed rates				
(2) Per Foot Equivalent is based upon 83 feet per lot, under proposed rates				

		Jungle De	en Sewer
		Exisiting	Proposed
Service Installation Charge	ĺ		
Per Connection (Unpaved)	4"	\$170.00	
Per Connection (Unpaved)	6"	\$227.00	
Per Connection (Paved)	4"	\$548.00	
Per Connection (Paved)	6"	\$605.00	
	4"		\$1,500.00
	Over 4"		Actual Costs
		\$1,300.00	\$1,300.00
Per Gallon Equivalent (1)			\$4.64
Main Extension Charge		\$480.00	\$480.00
Per Foot Equivalent (2)			\$5.78
(1) Per Gallon Equivalent is based upon average usage of 280 gallons per day per ERC, under proposed rates			
(2) Per Foot Equivalent is based upon 83 feet per lot, under proposed rates			

Docket No. 060368-WS Washington County The Washington County News

Notice of Application for Increase in Service Availability Charges and Approval of Allowance for Funds Prudently Invested Charges

Pursuant to Section 367.101, Florida Statutes, and in accordance with Rules 25-30.4345, 25-30.565 and 25-30.434, Florida Administrative Code, Aqua Utilities Florida, Inc. ("AUF"), P.O. Box 490310, Leesburg, Florida 34749, telephone 352-435-4027, is providing notice on this 1st day of December 2006, of its Application to increase its Service Availability Charges ("SAC") and for approval of Allowance for Funds Prudently Invested ("AFPI") charges for new Sunny Hills water and wastewater customers in Washington County, Florida. AUF's Application for an increase in SAC and for approval of AFPI charges was filed with the Florida Public Service Commission on December 1, 2006.

The requested SAC and AFPI charges are to pay for growth in the utility's system. Please note that the requested charges are to be paid by new, not existing customers. The AFPI charge is applied to new customers as they connect to the company's facilities and begin receiving service. The chart below delineates the one time charge to be paid. The existing and proposed AFPI charges are as follows:

	EXISTING	PROPOSED (Water)				
	403.02					
Month		Year 1	Year 2	Year 3	Year 4	Year 5
1		3.36	43.80	86.43	131.39	178.90
2		6.71	47.34	90.16	135.33	183.06
3		10.07	50.87	93.89	139.27	187.23
4		13.42	54.41	97.61	143.21	191.39
5		16.78	57.95	101.34	147.15	195.56
6		20.13	61.48	105.07	151.09	199.73
7		23.49	65.02	108.80	155.03	203.89
8		26.85	68.55	112.53	158.97	208.06
9		30.20	72.09	116.26	162.91	212.22
10		33.56	75.62	119.99	166.85	216.39
11		36.91	79.16	123.72	170.79	220.56
12		40.27	82.70	127.45	174.73	224.72

	EXISTING	PROPOSED (Sewer)				
	932.66					
Month		Year 1	Year 2	Year 3	Year 4	Year 5
1		\$10.54	\$137.47	\$269.27	\$406.35	\$549.10
2		\$21.09	\$148.42	\$280.66	\$418.20	\$561.46
3		\$31.63	\$159.36	\$292.04	\$430.05	\$573.82
4		\$42.17	\$170.31	\$303.42	\$441.91	\$586.18
5		\$52.72	\$181.26	\$314.81	\$453.76	\$598.55
6		\$63.26	\$192.21	\$32 6.19	\$465.61	\$610.91
7		\$73.80	\$203.15	\$337.57	\$477.47	\$623.27
8		\$84.35	\$214.10	\$348.96	\$489.32	\$635.63
9		\$94.89	\$225.05	\$360.34	\$501.18	\$647.99
10		\$105.44	\$236.00	\$371.72	\$513.03	\$660.35
11		\$115.98	\$246.94	\$383.11	\$524.88	\$672.72
12		\$126.52	\$257.89	\$394.49	\$536.74	\$685.08

The existing and proposed SAC is as follow:

		Sunny Hills Water	
		Exisiting	Proposed
Service Installation Charge	3/4"	\$143.00	\$251.00
(Service Line Size)	1"	\$154.00	\$278.00
	1 1/2"	\$202.50	\$403.00
	2"	\$245.00	\$513.00
	Over 2"	Actual Costs	Actual Costs
Meter Installation Fee	5/8"	\$90.00	\$138.00
(Meter Size)	3/4"	\$110.00	\$138.00
	1"	\$140.00	\$138.00
	1 1/2"	\$300.00	\$274.00
	2"	\$385.00	\$430.00
	Over 2"	Actual Costs	Actual Costs
Meter With Built-in Backflow Preventer - All Meter Sizes		Actual Costs	Actual Costs
Stand Along Backflow Prevention Device - All Types		Actual Costs	Actual Costs
Plant/System Capacity Charge		\$700.00	\$700.00
Per Gallon Equivalent (1)			\$2.00
Main Extension Charge		\$446.00	\$446.00
Per Foot Equivalent (2)			\$5.37
(1) Per Gallon Equivalent is based upon average usage of 350 gallons per day per ERC, under proposed rates			
galions per day per Livo, under proposed rates			
(2) Per Foot Equivalent is based upon 83 feet per lot, under proposed rates			

		Sunny Hil	ls Sewer
		Exisiting	Proposed
Service Installation Charge			
Per Connection (Unpaved)	4"	\$170.00	
Per Connection (Unpaved)	6"	\$227.00	
Per Connection (Paved)	4"	\$548.00	
Per Connection (Paved)	6"	\$605.00	
	4"		\$1,500.00
	Over 4"		Actual Costs
Plant/System Capacity Charge		\$1,300.00	\$1,300.00
Per Gallon Equivalent (1)			\$4.64
Main Extension Charge		\$480.00	\$480.00
Per Foot Equivalent (2)			\$5.78
(1) Per Gallon Equivalent is based upon average usage of			
280 gallons per day per ERC, under proposed rates			
(2) Per Foot Equivalent is based upon 83 feet per lot, under proposed rates			