FPSC FORM 423-1(A)

MONTHLY REPORT OF COST AND QUALITY OF FUEL FOR ELECTRIC PLANTS

ORIGIN, VOLUME, DELIVERED PRICE AND AS RECEIVED QUALITY

1. REPORTING MONTH:

02/2009

SPECIFIED CONFIDENTIAL

3 NAME, TITLE, TELEPHONE NUMBER OF CONTACT PERSON CONCERNING DATA SUBMITTED ON THIS FORM. Jill Allyson Senior Business Financial Analyst (919) 546-7949

2. REPORTING COMPANY:

FLORIDA POWER CORPORATION

SIGNATURE OF OFFICIAL SUBMITTED REPORT:

Denise Hards

Lead Business Financial Analyst

CONFIDER WM 3.5.12

5 DATE COMPLETED

03/30/2009

		-112-0	distanti vice altresi	talls all the strength the		The width of Henri	-110-						EFFECTIVE	TRANSPORT			
							INVOICE	INVOICE		NET	NET	QUALITY	PURCHASE	TO	ADDITIONAL	OTHER	DELIVERED
LIN			DELIVERY	DELIVERY	TYP	VOLUME	PRICE	AMOUNT	DISCOUNT	AMOUNT	PRICE	ADJUST	PRICE	TERMINAL	TRANSPORT	CHARGES	PRICE
NO	PLANT NAME	SUPPLIER NAME	LOCATION	DATE	OIL	(Bbls)	(\$/Bbls)	(\$)	(\$)	(\$)	(\$/Bbls)	(\$/Bbis)	(\$/Bbls)	(\$/Bbls)	(\$/Bbls)	(\$/Bbls)	(\$/Bbls)
(a)	(b)	(c)	(d)	(e)	(f)	(9)	(h)	(i)	(i)	(k)	(1)	(m)	(n)	(0)	(p)	(Q)	(r)
1	Avon Park Peakers	Transfer Facility	FOB PLANT	02/2009		1,783	\$0.13	\$223.94	\$0.00	\$223.94	\$0.13	\$0.00	\$3.23	\$0.00	\$3.23	\$0.00	\$3 23
2	Bartow Steam Plant	RIO Energy International Inc	FOB TERMINAL	02/2009		232,672	\$42.03	\$9,778,913.97	\$0.00	\$9,778,913.97	\$42.03	\$0.05	\$42.08	\$0.00	\$0.00	\$10.89	\$52 97
3	Bayboro Peakers	Transfer Facility	FOB PLANT	02/2009		27,896	\$0.00	\$55,00	\$0.00	\$55.00	\$0.00	\$0.00	\$7.41	\$0.00	\$7.41	\$0.00	\$7.41
4	Crystal River~	Transfer Facility	FOB PLANT	02/2009		8,306	\$0.08	\$657.27	\$0.00	\$657.27	\$0.08	\$0.00	\$3.42	\$0.00	\$3.42	\$0.00	\$3.42
5	Martin Gas Terminal	Martin Product Sales	FOB TERMINAL	02/2009		33,345	\$53.51	\$1,784,447.02	\$0.00	\$1,784,447.02	\$53.51	\$0.00	\$53,51	\$3.65	\$0.00	\$2.52	\$54.64
6	Martin Gas Terminal	TransMontaigne Product Service	S I FOB TERMINAL	02/2009		6,830	\$53.90	\$368,107,67	\$0.00	\$368,107.67	\$53.90	\$0.00	\$53.90	\$0.00	\$0.00	\$5.11	\$59.01
7	Rio Pinar Peakers	Transfer Facility	" FOB PLANT	02/2009		877	\$0.06	\$52:92	\$0.00	\$52.92	\$0.06	\$0.00	\$3.75	\$0,00	\$3.75	\$0.00	\$3.75
8	Suwannee Péakers	Colonial Oil Industnes Inc.	FOB PLANT	02/2009		5,162	\$51.07	\$263,574.84	\$0.00	\$263,574.84	\$51.07	\$0.00	\$51.07	\$2.34	\$0.00	\$5.04	\$58 44
9	Turner Peakers	Transfer Facility	FOB PLANT	02/2009		13,416	\$0.00	\$34.15	\$0.00	\$34.15	\$0.00	\$0.00	\$3.90	\$0.00	\$3.90	\$0.00	\$3.90

DOCUMENT HUMBER - CATE 03524 APR 168 184h



SPECIFIED CONFIDENTIAL

1. Report for: Mo.

02/2009

2. Reporting Company:

Florida Power Corporation

3. Plant Name:

Crystal River 1 & 2

4. NAME, TITLE, TELEPHONE NUMBER OF CONTACT PERSON CONCERNING DATA SUBMITTED ON THIS FORM: Kelly Jo Irons, Associate Bysiness Financial Analyst, (919) 546-5028

5. Signature of Official Submitting Report:

Denise Hards - Lead Business Financial Analyst

6. DATE COMPLETED:

						Effective	Total Transpor-	F.O.B. [Α	s Received	Coal Quality	
Lin No	Supplier Name	Mine Location	Purchas Type	Transpor- tation Mode	Tons	Purchase Price (\$/Ton)	tation Cost (\$/Ton)	Plant Price (\$/Ton)	Percent Sulfur (%)	Btu Content (Btu/lb)	Percent Ash (%)	Percent Moisture (%)
(a)	(b)	(c)	(d)	(e)	(f)	(g)	(h)	(i)	(j)	(k)	(!)	(m)
1	B&W Resources Inc	8, KY, 51	MTC	UR	22,729	\$50.37	\$23.90	\$74.27	0.98	12,290	11.26	6.30
2	B&W Resources Inc	8, KY, 51	MTC	UR	23,231	\$110.46	\$23.91	\$134.38	0.92	12,055	12.33	6.26
3	Constellation Energy Commodities Group Inc.	8, KY, 193	MTC	UR	23,156	\$53.24	\$25.47	\$78.71	0.86	12,575	8.14	7.85
4	ICG LLC	8, KY, 193	MTC	UR	11,912	\$48.32	\$25.29	\$73.61	1.03	12,153	11.68	5.89
5	ICG LLC	8, KY, 193	MTC	UR	11,579	\$114.40	\$25.28	\$139.68	1.10	12,028	12.31	6.45
6	Massey Utility Sales Company	8, WV, 81	MTC	UR	10,514	\$52.55	\$26.74	\$79.29	1.03	12,545	10.25	7.25
7	MC Mining LLC	8, KY, 195	MTC	UR	11,310	\$59.07	\$24.01	\$83.07	1.12	12,845	7.92	6.46
8	MC Mining LLC	8, WV, 39	MTC	UR	11,401	\$57.45	\$25.65	\$83.09	0.98	12,264	12.02	6.94
9	MC Mining LLC	8, WV, 39	MTC	UR	11,625	\$59.93	\$25.64	\$85.57	1.06	12,696	10.50	5.39
10	NRG Power Marketing Inc	8, WV, 5	S	UR	9,130	\$52.09	\$25.90	\$77.98	0.92	12,275	11.78	6.43
11	Transfer Facility	N/A	N/A	GB	29,878	\$102.26	\$13.80	\$116.06	0.98	12,543	9.58	6.93
12	Transfer Facility	N/A	N/A	GB	16,737	\$81.72	\$11.00	\$92.72	0.93	11,632	12.51	8.70
13	Trinity Coal Marketing LLC	8, KY, 71	MTC	UR	58,259	\$112.17	\$24.00	\$136.16	0.96	12,018	10.86	7.23



SPECIFIED CONFIDENTIAL

1. Report for: Mo.

02/2009

2. Reporting Company:

Florida Power Corporation

3. Plant Name:

Crystal River 1 & 2

4. NAME, TITLE, TELEPHONE NUMBER OF CONTACT PERSON CONCERNING DATA SUBMITTED ON THIS FORM: Kelly Jo Irons, Associate Business Financial Analyst, (919) 546-5028

5. Signature of Official Submitting Report:

Denise Hards - Lead Business Financial Analyst

6. DATE COMPLETED:

Lin No	Supplier Name	Mine Location	Purchas Type	Tons	F.O.B. Mine Price (\$/Ton)	Short Haul & Loading Charges (\$/Ton)	Original Invoice Price (\$/Ton)	Retro- active Price Inc(Dec) (\$/Ton)	Base Price (\$/Ton)	Quality Adjust- ments (\$/Ton)	Effective Purchase Price (\$/Ton)
(a)	(b)	(c)	(d)	(e)	(f)	(g)	(h)	(i)	(j)	(k)	(1)
1	B&W Resources Inc	8, KY, 51	MTC	22,729	\$50.00	N/A	\$50.00	\$0.00	\$50.00	\$0.37	\$50.37
2	B&W Resources Inc	8, KY, 51	MTC	23,231	\$110.00	N/A	\$110.00	\$0.00	\$110.00	\$0.46	\$110.46
3	Constellation Energy Commodities Group Inc.	8, KY, 193	MTC	23,156	\$52.50	N/A	\$52.50	\$0.00	\$52.50	\$0.74	\$53.24
4	ICG LLC	8, KY, 193	MTC	11,912	\$48.90	N/A	\$48.90	\$0.00	\$48.90	\$(0.58)	\$48.32
5	ICG LLC	8, KY, 193	MTC	11,579	\$115.00	N/A	\$115.00	\$0.00	\$115.00	\$(0.60)	\$114.40
6	Massey Utility Sales Company	8, WV, 81	MTC	10,514	\$51.75	N/A	\$51.75	\$0.00	\$51.75	\$0.80	\$52.55
7	MC Mining LLC	8, KY, 195	MTC	11,310	\$59.00	N/A	\$59.00	\$0.00	\$59.00	\$0.07	\$59.07
8	MC Mining LLC	8, WV, 39	MTC	11,401	\$57.38	N/A	\$57.38	\$0.00	\$57.38	\$0.07	\$57.45
9	MC Mining LLC	8, WV, 39	MTC	11,625	\$59.00	N/A	\$59.00	\$0.00	\$59.00	\$0.93	\$59.93
10	NRG Power Marketing Inc	8, WV, 5	S	9,130	\$53.04	N/A	\$53.04	\$0.00	\$53.04	\$(0.95)	\$52.09
11	Transfer Facility	N/A	N/A	29,878	\$102.26	N/A	\$102.26	\$0.00	\$102.26	N/A	\$102.26
12	Transfer Facility	N/A	N/A	16,737	\$81.72	N/A	\$81.72	\$0.00	\$81.72	N/A	\$81.72
13	Trinity Coal Marketing LLC	8, KY, 71	MTC	58,259	\$112.00	N/A	\$112.00	\$0.00	\$112.00	\$0.17	\$112.17





Report for: Mo.

02/2009

2. Reporting Company:

Florida Power Corporation

3. Plant Name:

Crystal River 1 & 2

4. NAME, TITLE, TELEPHONE NUMBER OF CONTACT PERSON CONCERNING DATA

SUBMITTED ON THIS FORM: Kelly Jo Irons, Associate Business Financial Analyst, (919) 546-5028

5. Signature of Official Submitting Report:

Denise Hards - Lead Business Financial Analyst

6. DATE COMPLETED:

							Additional									
						Effective	Shorthaul		Other	River	Trans-	Ocean	Other	Other	Transport-	F.O.B.
				Transpor-		Purchase	& Loading	Rail	Rail	Barge	loading	Barge	Water	Related	tation	Plant
Line		Mine	Shipping	tation		Price	Charges	Rate	Charges	Rate	Rate	Rate	Charges	Charges	Charges	Price
No.	Supplier Name	Location	Point	Mode	Tons	(\$/Ton)	(\$/Ton)	(\$/Ton)	(\$/Ton)	(\$/Ton)	(\$/Ton)	(\$/Ton)	(\$/Ton)	(\$/Ton)	(\$/Ton)	(\$/Ton)
(a)	(b)	(c)	(d)	(e)	(f)	(g)	(h)	(i)	(j)	(k)	(1)	(m)	(n)	(o)	(p)	(p)
1	B&W Resources Inc	8, KY, 51	Resource	UR	22,729	\$50.37	N/A	\$22.99	\$0.91	N/A	N/A	N/A	N/A	N/A	\$23.90	\$74.27
2	B&W Resources Inc	8, KY, 51	Resource	UR	23,231	\$110.46	N/A	\$22.99	\$0.92	N/A	N/A	N/A	N/A	N/A	\$23.91	\$134.38
3	Constellation Energy Commodities Group In	8, KY, 193	Bluegrass #4	UR	23,156	\$53.24	N/A	\$24.39	\$1.08	N/A	N/A	N/A	N/A	N/A	\$25.47	\$78.71
4	ICG LLC	8, KY, 193	Туро	UR	11,912	\$48.32	N/A	\$24.39	\$0.90	N/A	N/A	N/A	N/A	N/A	\$25.29	\$73.61
5	ICG LLC	8, KY, 193	Туро	UR	11,579	\$114.40	N/A	\$24.39	\$0.89	N/A	N/A	N/A	N/A	N/A	\$25.28	\$139.68
6	Massey Utility Sales Company	8, WV, 81	Goals	UR	10,514	\$52.55	N/A	\$24.74	\$2.00	N/A	N/A	N/A	N/A	N/A	\$26.74	\$79.29
7	MC Mining LLC	8, KY, 195	Scotts Branch	UR	11,310	\$59.07	N/A	\$23.12	\$0.89	N/A	N/A	N/A	N/A	N/A	\$24.01	\$83.07
8	MC Mining LLC	8, WV, 39	Toms Fork	UR	11,401	\$57.45	N/A	\$24.74	\$0.91	N/A	N/A	N/A	N/A	N/A	\$25.65	\$83.09
9	MC Mining LLC	8, WV, 39	Toms Fork	UR	11,625	\$59.93	N/A	\$24.74	\$0.90	N/A	N/A	N/A	N/A	N/A	\$25.64	\$85.57
10	NRG Power Marketing Inc	8, WV, 5	Liberty	UR	9,130	\$52.09	N/A	\$24.74	\$1.16	N/A	N/A	N/A	N/A	N/A	\$25.90	\$77.98
11	Transfer Facility	N/A	Davant, La	GB	29,878	\$102.26	N/A	N/A	N/A	N/A	\$2.78	\$8.10	\$2.92	N/A	\$13.80	\$116.06
12	Transfer Facility	N/A	Myrtle Grove, La	GB	16,737	\$81.72	N/A	N/A	N/A	N/A	\$1.74	\$8.68	\$0.59	N/A	\$11.00	\$92.72
13	Trinity Coal Marketing LLC	8, KY, 71	Banner	UR	58,259	\$112.17	N/A	\$23.12	\$0.88	N/A	N/A	N/A	N/A	N/A	\$24.00	\$136.16



MONTHLY REPORT OF COST AND QUALITY OF COAL FOR ELECTRIC PLANTS ORIGIN, TONNAGE, DELIVERED PRICE AND AS RECEIVED QUALITY

SPECIFIED CONFIDENTIAL

1. Report for: Mo.

02/2009

2. Reporting Company:

Florida Power Corporation

4. NAME, TITLE, TELEPHONE NUMBER OF CONTACT PERSON CONCERNING DATA

SUBMITTED ON THIS FORM: Kelly Irons, Associate Business Financial Analyst, (919) 546-5028

3. Plant Name:

Crystal River 1 & 2

5. Signature of Official Submitting Report:

Denise Hards - Lead Business Financial Analyst


6. DATE COMPLETED:

3/19/2009

		Form	Intended		Original						New F.O.B.	
Line No.	Month Reported	Plant Name	Generating Plant	Supplier Name	Line Number	Volume (tons)	Form No.	Column Title	Old Value	New Value	Plant Price	Reason for Revision
(a)	(b)	(c)	(d)	(e)	(f)	(g)	(h)	(i)	(j)	(k)	(1)	(m)

NONE

DECLASSIFIED



1. Report for: Mo.

02/2009

2. Reporting Company:

Florida Power Corporation

3. Plant Name:

Crystal River 4 & 5

4. NAME, TITLE, TELEPHONE NUMBER OF CONTACT PERSON CONCERNING DATA

SUBMITTED ON THIS FORM: Kelly Jo Irons, Associate Business Financial Analyst, (919) 546-5028

5. Signature of Official Submitting Report :


Denise Hards - Lead Business Financial Analyst

6. DATE COMPLETED: 3/19/2009

						Effective	Total Transpor-	F.O.B. [A	s Received	Coal Quality	
Lin		Mine	Purchas	Transpor- tation		Purchase Price	tation Cost	Plant Price	Percent Sulfur	Btu Content	Percent Ash	Percent Moisture
No	Supplier Name	Location	Туре	Mode	Tons	(\$/Ton)	(\$/Ton)	(\$/Ton)	(%)	(Btu/lb)	(%)	(%)
(a)	(b)	(c)	(d)	(e)	(f)	(g)	(h)	(i)	(j)	(k)	(1)	(m)
1	Massey Utility Sales Company	8, WV, 5	MTC	UR	11,531	\$66.93	\$30.65	\$96.78	0.72	13,088	10.15	4.45
2	MC Mining LLC	8, KY, 195	MTC	UR	22,235	\$59.07	\$28.23	\$87.29	0.55	12,516	9.10	7.27
3	Transfer Facility	N/A	N/A	GB	31,447	\$86.96	\$10.34	\$97.29	0.59	11,338	11.16	10.31
4	Transfer Facility	N/A	N/A	GB	75,547	\$82.43	\$10.38	\$92.81	0.57	11,291	11.27	10.71



MONTHLY REPORT OF COST AND QUALITY OF COAL FOR ELECTRIC PLANTS ORIGIN, TONNAGE, DELIVERED PRICE AND AS RECEIVED QUALITY



1. Report for: Mo.

02/2009

2. Reporting Company:

Florida Power Corporation

3. Plant Name:

Crystal River 4 & 5

4. NAME, TITLE, TELEPHONE NUMBER OF CONTACT PERSON CONCERNING DATA

SUBMITTED ON THIS FORM: Kelly Jo Irons, Associate Busings Financial Analyst, (919) 546-5028

5. Signature of Official Submitting Report:

Denise Hards - Lead Business Financial Analyst

6. DATE COMPLETED: 3/19/2009

								Retro-			
					F.O.B.	Short Haul	Original	active		Quality	Effective
					Mine	& Loading	Invoice	Price	Base	Adjust-	Purchase
Lin		Mine	Purchas		Price	Charges	Price	Inc(Dec)	Price	ments	Price
No	Supplier Name	Location	Type	Tons	(\$/Ton)	(\$/Ton)	(\$/Ton)	(\$/Ton)	(\$/Ton)	(\$/Ton)	(\$/Ton)
(a)	(b)	(c)	(d)	(e)	(f)	(g)	(h)	(i)	(j)	(k)	(1)
1	Massey Utility Sales Company	8, WV, 5	MTC	11,531	\$60.50	N/A	\$60.50	\$0.00	\$60.50	\$6.43	\$66.93
2	MC Mining LLC	8, KY, 195	MTC	22,235	\$59.00	N/A	\$59.00	\$0.00	\$59.00	\$0.07	\$59.07
3	Transfer Facility	N/A	N/A	31,447	\$86.96	N/A	\$86.96	\$0.00	\$86.96	N/A	\$86.96
4	Transfer Facility	N/A	N/A	75,547	\$82.43	N/A	\$82.43	\$0.00	\$82.43	N/A	\$82.43



MONTHLY REPORT OF COST AND QUALITY OF COAL FOR ELECTRIC PLANTS ORIGIN, TONNAGE, DELIVERED PRICE AND AS RECEIVED QUALITY



1. Report for: Mo.

02/2009

2. Reporting Company:

Florida Power Corporation

3. Plant Name:

Crystal River 4 & 5

4. NAME, TITLE, TELEPHONE NUMBER OF CONTACT PERSON CONCERNING DATA

SUBMITTED ON THIS FORM: Kelly Jo Irons, Associate Business Financial Analyst, (919) 546-5028

5. Signature of Official Submitting Report:

Denise Hards - Lead Business Financial Analyst

6. DATE COMPLETED: 3/19/2009

							Additional									
						Effective	Shorthaul		Other	River	Trans-	Ocean	Other	Other	Transport-	F.O.B.
				Transpor-		Purchase	& Loading	Rail	Rail	Barge	loading	Barge	Water	Related	tation	Plant
Line		Mine	Shipping	tation		Price	Charges	Rate	Charges	Rate	Rate	Rate	Charges	Charges	Charges	Price
No.	Supplier Name	Location	Point	Mode	Tons	(\$/Ton)	(\$/Ton)	(\$/Ton)	(\$/Ton)	(\$/Ton)	(\$/Ton)	(\$/Ton)	(\$/Ton)	(\$/Ton)	(\$/Ton)	(\$/Ton)
(a)	(b)	(c)	(d)	(e)	(f)	(g)	(h)	(i)	(j)	(k)	(1)	(m)	(n)	(o)	(p)	(p)
1	Massey Utility Sales Company	8, WV, 5	Sylvester	UR	11,531	\$66.93	N/A	\$24.74	\$5.11	N/A	N/A	N/A	N/A	N/A	\$29.85	\$96.78
2	MC Mining LLC	8, KY, 195	Scotts Branch	UR	22,235	\$59.07	N/A	\$23.12	\$5.11	N/A	N/A	N/A	N/A	N/A	\$28.23	\$87.29
3	Transfer Facility	N/A	Davant, La	GB	31,447	\$86.96	N/A	N/A	N/A	N/A	\$3.27	\$7.42	\$(0.35)	N/A	\$10.34	\$97.29
4	Transfer Facility	N/A	Myrtle Grove, La	GB	75,547	\$82.43	N/A	N/A	N/A	N/A	\$2.21	\$7.69	\$0.48	N/A	\$10.38	\$92.81



MONTHLY REPORT OF COST AND QUALITY OF COAL FOR ELECTRIC PLANTS ORIGIN, TONNAGE, DELIVERED PRICE AND AS RECEIVED QUALITY

SPECIFIED CONFIDENTIAL

1. Report for: Mo.

02/2009

2. Reporting Company:

Florida Power Corporation

4. NAME, TITLE, TELEPHONE NUMBER OF CONTACT PERSON CONCERNING DATA SUBMITTED ON THIS FORM: Kelly Irons, Associate Business Financial Analyst, (919) 546-5038

3. Plant Name:

Crystal River 4 & 5

5. Signature of Official Submitting Report:

Denise Hards - Lead Business Financial Analyst

6. DATE COMPLETED:

3/19/2009

		Form	Intended		Original						New F.O.B.	
Line No.	Month Reported	Plant Name	Generating Plant	Supplier Name	Line Number	Volume (tons)	Form No.	Column Title	Old Value	New Value	Plant Price	Reason for Revision
(a)	(b)	(c)	(d)	(e)	(f)	(g)	(h)	(i)	(j)	(k)	(1)	(m)

NONE

DECLASSIFIED



1. Report for: Mo.

02/2009

2. Reporting Company:

Florida Power Corporation

3. Plant Name:

Transfer Facility - IMT

4. NAME, TITLE, TELEPHONE NUMBER OF CONTACT PERSON CONCERNING DATA

SUBMITTED ON THIS FORM: Kelly Jo Irons, Associate Business Financial Analyst, (919) 546-5028

5. Signature of Official Submitting Report:

Denise Hards - Lead Business Financial Analyst

6. DATE COMPLETED:

						Effective	Total Transpor-	F.O.B. [A	s Received	Coal Quality	
				Transpor-		Purchase	tation	Plant	Percent	Btu	Percent	Percent
Lin		Mine	Purchas	tation		Price	Cost	Price	Sulfur	Content	Ash	Moisture
No	Supplier Name	Location	Туре	Mode	Tons	(\$/Ton)	(\$/Ton)	(\$/Ton)	(%)	(Btu/lb)	(%)	(%)
(a)	(b)	(c)	(d)	(e)	(f)	(g)	(h)	(i)	(j)	(k)	(I)	(m)
1	Apex Coal Sales	8, WV, 45	MTC	В	21,281	\$40.50	\$13.42	\$53.92	0.54	9,772	26.68	7.07
2	Coalsales LLC	N/A	MTC	В	27,319	\$93.85	\$12.53	\$106.38	0.49	11,256	10.50	9.95
3	Coalsales LLC	N/A	MTC	В	8,599	\$93.85	\$20.79	\$114.64	0.47	11,093	10.50	10.91
4	Coalsales LLC	17, CO, 107	MTC	В	41,440	\$74.22	\$13.69	\$87.91	0.51	11,192	10.29	10.69
5	Koch Carbon LLC	8, WV, 67	S	В	23,263	\$89.98	\$11.72	\$101.70	0.64	11,630	12.64	8.98
6	Magnum Coal Sales LLC	8, WV, 45	MTC	В	17,080	\$59.26	\$13.11	\$72.37	0.67	12,213	11.67	7.54
7	Oak Hill Corporation	N/A	MTC	В	18,985	\$113.10	\$13.53	\$126.63	0.97	12,011	10.99	7.54
8	Patriot Coal Sales	8, WV, 39	MTC	В	27,987	\$60.13	\$12.49	\$72.61	0.65	12,149	12.53	6.90





1. Report for: Mo.

02/2009

2. Reporting Company:

Florida Power Corporation

3. Plant Name:

Transfer Facility - IMT

4. NAME, TITLE, TELEPHONE NUMBER OF CONTACT PERSON CONCERNING DATA,

SUBMITTED ON THIS FORM: Kelly Jo Irons, Associate Business Financial Analyst, (919) 546-5028

5. Signature of Official Submitting Report:

Denise Hards - Lead Business Financial Analyst

6. DATE COMPLETED:

Lin No	Supplier Name	Mine Location	Purchas Type	Tons	F.O.B. Mine Price (\$/Ton)	Short Haul & Loading Charges (\$/Ton)	Original Invoice Price (\$/Ton)	Retro- active Price Inc(Dec) (\$/Ton)	Base Price (\$/Ton)	Quality Adjust- ments (\$/Ton)	Effective Purchase Price (\$/Ton)
(a)	(b)	(c)	(d)	(e)	(f)	(g)	(h)	(i)	(j)	(k)	(1)
1	Apex Coal Sales	8, WV, 45	MTC	21,281	\$40.50	N/A	\$40.50	\$0.00	\$40.50	\$0.00	\$40.50
2	Coalsales LLC	N/A	MTC	27,319	\$94.50	N/A	\$94.50	\$0.00	\$94.50	\$(0.65)	\$93.85
3	Coalsales LLC	N/A	MTC	8,599	\$94.50	N/A	\$94.50	\$0.00	\$94.50	\$(0.65)	\$93.85
4	Coalsales LLC	17, CO, 107	MTC	41,440	\$74.95	N/A	\$74.95	\$0.00	\$74.95	\$(0.73)	\$74.22
5	Koch Carbon LLC	8, WV, 67	S	23,263	\$91.30	N/A	\$91.30	\$0.00	\$91.30	\$(1.32)	\$89.98
6	Magnum Coal Sales LLC	8, WV, 45	MTC	17,080	\$59.07	N/A	\$59.07	\$0.00	\$59.07	\$0.18	\$59.26
7	Oak Hill Corporation	N/A	MTC	18,985	\$113.00	N/A	\$113.00	\$0.00	\$113.00	\$0.10	\$113.10
8	Patriot Coal Sales	8, WV, 39	MTC	27,987	\$59.07	N/A	\$59.07	\$0.00	\$59.07	\$1.05	\$60.13





1. Report for: Mo.

02/2009

2. Reporting Company:

Florida Power Corporation

3. Plant Name:

Transfer Facility - IMT

4. NAME, TITLE, TELEPHONE NUMBER OF CONTACT PERSON CONCERNING ØATA

SUBMITTED ON THIS FORM: Kelly Jo Irons, Associate Business Financial Analyst (919) 546-5028

5. Signature of Official Submitting Report :

Denise Hards - Lead Business Financial Analyst

6. DATE COMPLETED:

							Additional									
						Effective	Shorthaul		Other	River	Trans-	Ocean	Other	Other	Transport-	F.O.B.
				Transpor-		Purchase	& Loading	Rail	Rail	Barge	loading	Barge	Water	Related	tation	Plant
Line		Mine	Shipping	tation		Price	Charges	Rate	Charges	Rate	Rate	Rate	Charges	Charges	Charges	Price
No.	Supplier Name	Location	Point	Mode	Tons	(\$/Ton)	(\$/Ton)	(\$/Ton)	(\$/Ton)	(\$/Ton)	(\$/Ton)	(\$/Ton)	(\$/Ton)	(\$/Ton)	(\$/Ton)	(\$/Ton)
(a)	(b)	(c)	(d)	(e)	(f)	(g)	(h)	(i)	(j)	(k)	(1)	(m)	(n)	(o)	(p)	(q)
1	Apex Coal Sales	8, WV, 45	Amherstdale	В	21,281	\$40.50	N/A	N/A	N/A	\$11.12	\$2.30	N/A	\$0.00	N/A	\$13.42	\$53.92
2	Coalsales LLC	N/A	Cahokia Colorado	В	27,319	\$93.85	N/A	N/A	N/A	\$10.60	\$1.93	N/A	\$0.00	N/A	\$12.53	\$106.38
3	Coalsales LLC	N/A	Cora Dock Colora	В	8,599	\$93.85	N/A	N/A	N/A	\$9.56	\$1.97	N/A	\$9.26	N/A	\$20.79	\$114.64
4	Coalsales LLC	17, CO, 107	Twenty Mile	В	41,440	\$74.22	N/A	N/A	N/A	\$10.60	\$1.89	N/A	\$1.20	N/A	\$13.69	\$87.91
5	Koch Carbon LLC	8, WV, 67	Lockwood Dock	В	23,263	\$89.98	N/A	N/A	N/A	\$11.12	\$0.60	N/A	\$0.00	N/A	\$11.72	\$101.70
6	Magnum Coal Sales LLC	8, WV, 45	Panther Mining	В	17,080	\$59.26	N/A	N/A	N/A	\$11.12	\$1.97	N/A	\$0.02	N/A	\$13.11	\$72.37
7	Oak Hill Corporation	N/A	Nymex Pool	В	18,985	\$113.10	N/A	N/A	N/A	\$11.12	\$2.40	N/A	\$0.01	N/A	\$13.53	\$126.63
8	Patriot Coal Sales	8, WV, 39	Kanahwa Eagle	В	27,987	\$60.13	N/A	N/A	N/A	\$11.12	\$1.34	N/A	\$0.03	N/A	\$12.49	\$72.61



MONTHLY REPORT OF COST AND QUALITY OF COAL FOR ELECTRIC PLANTS ORIGIN, TONNAGE, DELIVERED PRICE AND AS RECEIVED QUALITY

SPECIFIED CONFIDENTIAL

1. Report for: Mo.

3. Plant Name:

02/2009

2. Reporting Company:

Florida Power Corporation

Transfer Facility - IMT

4. NAME, TITLE, TELEPHONE NUMBER OF CONTACT PERSON CONCERNING DATA SUBMITTED ON THIS FORM: Kelly Irons, Associate Business Financial Analysy, (9) 9) 546-5028

5. Signature of Official Submitting Report:

Denise Hards - Lead Business Financial Analyst

6. DATE COMPLETED:

3/19/2009

		Form	Intended		Original						New F.O.B.	
Line No.	Month Reported	Plant Name	Generating Plant	Supplier Name	Line Number	Volume (tons)	Form No.	Column Title	Old Value	New Value	Plant Price	Reason for Revision
(a)	(b)	(c)	(d)	(e)	(f)	(g)	(h)	(i)	(j)	(k)	(1)	(m)

NONE

DECLASSIFIED



1. Report for: Mo.

02/2009

2. Reporting Company:

Florida Power Corporation

3. Plant Name:

Transfer Facility - UBT

4. NAME, TITLE, TELEPHONE NUMBER OF CONTACT PERSON CONCERNING DATA

SUBMITTED ON THIS FORM: Kelly Jo Irons, Associate Business, Financial Analyst, (919) 546-5028

5. Signature of Official Submitting Report:

Denise Hards - Lead Business Financial Analyst

6. DATE COMPLETED:

						Effective	Total Transpor-	F.O.B. [As Received Coal Quality				
Lin		Mine	Purchas	Transpor- tation		Purchase Price	tation Cost	Plant Price	Percent Sulfur	Btu Content	Percent Ash	Percent Moisture	
No	Supplier Name	Location	Туре	Mode	Tons	(\$/Ton)	(\$/Ton)	(\$/Ton)	(%)	(Btu/lb)	(%)	(%)	
(a)	(b)	(c)	(d)	(e)	(f)	(g)	(h)	(i)	(j)	(k)	(1)	(m)	
1	Apex Coal Sales	8, WV, 45	MTC	В	1,627	\$40.50	\$11.12	\$51.62	0.47	9,577	29.45	5.88	
2	Glencore Ltd.	999, IM, 45	MTC	ОВ	80,980	\$63.36	\$0.07	\$63.43	0.67	12,479	5.22	8.60	
3	Magnum Coal Sales LLC	8, WV, 45	MTC	В	3,678	\$58.83	\$11.16	\$69.99	0.65	12,116	11.82	8.08	
4	Patriot Coal Sales	8, WV, 39	MTC	В	7,035	\$60.13	\$11.13	\$71.26	0.70	12,341	10.72	7.82	



MONTHLY REPORT OF COST AND QUALITY OF COAL FOR ELECTRIC PLANTS ORIGIN, TONNAGE, DELIVERED PRICE AND AS RECEIVED QUALITY



1. Report for: Mo.

02/2009

2. Reporting Company:

Florida Power Corporation

3. Plant Name:

Transfer Facility - UBT

4. NAME, TITLE, TELEPHONE NUMBER OF CONTACT PERSON CONCERNING DATA

SUBMITTED ON THIS FORM: Kelly Jo Irons, Associate Business Financial Analyst/ (919) 546-5028

5. Signature of Official Submitting Report:


Denise Hards - Lead Business Financial Analyst

6. DATE COMPLETED:

								Retro-			
					F.O.B.	Short Haul	Original	active		Quality	Effective
					Mine	& Loading	Invoice	Price	Base	Adjust-	Purchase
Lin		Mine	Purchas		Price	Charges	Price	Inc(Dec)	Price	ments	Price
No	Supplier Name	Location	Туре	Tons	(\$/Ton)	(\$/Ton)	(\$/Ton)	(\$/Ton)	(\$/Ton)	(\$/Ton)	(\$/Ton)
(a)	(b)	(c)	(d)	(e)	(f)	(g)	(h)	(i)	(j)	(k)	(1)
1	Apex Coal Sales	8, WV, 45	MTC	1,627	\$40.50	N/A	\$40.50	\$0.00	\$40.50	\$0.00	\$40.50
2	Glencore Ltd.	999, IM, 45	MTC	80,980	\$63.00	N/A	\$63.00	\$0.00	\$63.00	\$0.36	\$63.36
3	Magnum Coal Sales LLC	8, WV, 45	MTC	3,678	\$59.07	N/A	\$59.07	\$0.00	\$59.07	\$(0.25)	\$58.83
4	Patriot Coal Sales	8, WV, 39	MTC	7,035	\$59.07	N/A	\$59.07	\$0.00	\$59.07	\$1.05	\$60.13



MONTHLY REPORT OF COST AND QUALITY OF COAL FOR ELECTRIC PLANTS ORIGIN, TONNAGE, DELIVERED PRICE AND AS RECEIVED QUALITY



1. Report for: Mo.

02/2009

2. Reporting Company:

Florida Power Corporation

3. Plant Name:

Transfer Facility - UBT

4. NAME, TITLE, TELEPHONE NUMBER OF CONTACT PERSON CONCERNING DATA

SUBMITTED ON THIS FORM: Kelly Jo Irons, Associate Business Financial Analyst, (919) 546-5028

5. Signature of Official Submitting Report:

Denise Hards - Lead Business Financial Analyst

6. DATE COMPLETED:

							Additional									
						Effective	Shorthaul		Other	River	Trans-	Ocean	Other	Other	Transport-	F.O.B.
				Transpor-		Purchase	& Loading	Rail	Rail	Barge	loading	Barge	Water	Related	tation	Plant
Line		Mine	Shipping	tation		Price	Charges	Rate	Charges	Rate	Rate	Rate	Charges	Charges	Charges	Price
No.	Supplier Name	Location	Point	Mode	Tons	(\$/Ton)	(\$/Ton)	(\$/Ton)	(\$/Ton)	(\$/Ton)	(\$/Ton)	(\$/Ton)	(\$ /Ton)	(\$/Ton)	(\$/Ton)	(\$/Ton)
(a)	(b)	(c)	(d)	(e)	(f)	(g)	(h)	(i)	(j)	(k)	(1)	(m)	(n)	(o)	(p)	(p)
1	Apex Coal Sales	8, WV, 45	Amherstdale	В	1,627	\$40.50	N/A	N/A	N/A	\$11.12	\$0.00	N/A	\$0.00	N/A	\$11.12	\$51.62
2	Glencore Ltd.	999, IM, 45	La Jagua	OB	80,980	\$63.36	N/A	N/A	N/A	N/A	\$0.00	N/A	\$0.07	N/A	\$0.07	\$63.43
3	Magnum Coal Sales LLC	8, WV, 45	Panther Mining	В	3,678	\$58.83	N/A	N/A	N/A	\$11.12	\$0.00	N/A	\$0.04	N/A	\$11.16	\$69.99
4	Patriot Coal Sales	8, WV, 39	Kanahwa Eagle	В	7,035	\$60.13	N/A	N/A	N/A	\$11.12	\$0.00	N/A	\$0.01	N/A	\$11.13	\$71.26



MONTHLY REPORT OF COST AND QUALITY OF COAL FOR ELECTRIC PLANTS ORIGIN, TONNAGE, DELIVERED PRICE AND AS RECEIVED QUALITY



1. Report for: Mo.

02/2009

2. Reporting Company:

Florida Power Corporation

3. Plant Name:

Transfer Facility - UBT

4. NAME, TITLE, TELEPHONE NUMBER OF CONTACT PERSON CONCEDING DATA SUBMITTED ON THIS FORM: Kelly Irons, Associate Business Financial Analysi, (919) 546-5028

5. Signature of Official Submitting Report:

Denise Hards - Lead Business Financial Analyst

6. DATE COMPLETED:

3/19/2009

Line No.		Form Plant Name	Intended Generating Plant	Supplier Name	Original Line Number	Volume (tons)	Form No.	Column Title	Old Value	New Value	New F.O.B. Plant Price	Reason for Revision
(a)	(b)	(c)	(d)	(e)	(f)	(g)	(h)	(i)	(j)	(k)	(1)	(m)

NONE