

RECEIVED-FPSC

12 JAN -4 AM 10: 00

COMMISSION CLERK

January 3, 2012

REDACTED

Via U.S. Mail Ms. Ann Cole Commission Clerk Florida Public Service Commission 2540 Shumard Oak Boulevard Tallahassee, Florida 32399-0850

Re: <u>Docket No.</u> 110001-EI 120001-ET

Dear Ms. Cole:

Enclosed for filing on behalf of Progress Energy Florida, Inc. are an original plus seven (7) copies of FPSC 423 forms for the month of November, 2011, along with Progress Energy Florida, Inc.'s Request for Specified Confidential Treatment. Forms 423-1A, 423-2, 423-2A, 423-2B, and 423-2C contained in this filing have been edited to delete certain confidential information. An unedited copy of the 423 forms has been submitted for filing under separate cover.

Thank you for your assistance in this matter and if you have any questions, please feel free to contact me at (727)820-5184.

ncerely.

John Burnett

ssociate General Counsel

COM APA RAD JB/emc **SRC** Enclosures **ADM OPC** 

cc: Parties of record

CLK

### Progress Energy Florida, Inc.

### **CERTIFICATE OF SERVICE**

Docket No. 110001-EI

I HEREBY CERTIFY that a true copy of Progress Energy Florida, Inc.'s FPSC 423 Forms for the month of November, 2011 have been furnished to the following individuals via Email on this 3rd day of January, 2012.

Attorney

Jennifer Crawford
Office of General Counsel
Florida Public Service Commission
2540 Shumard Oak Blvd.
Tallahassee, FL 32399-0850
jcrawford@psc.state.fl.us

AFFIRM
Dan Moore
316 Maxwell Road, Suite 400
Alpharetta, GA 30009
dmoore@ecoconsult.com

Ausley & McMullen Law Firm James D. Beasley, Esq./J. Jeffry Wahlen, Esq. P.O. Box 391 Tallahassee, FL 32302 jbeasley@ausley.com

Beggs & Lane Law Firm
Jeffrey A. Stone, Esq./Russell A. Badders, Esq.
Steven R. Griffin
P.O. Box 12950
Pensacola, FL 32591
jas@beggslane.com

Brickfield Law Firm
James W. Brew, Esq/F. Alvin Taylor, Esq.
1025 Thomas Jefferson St., NW
8<sup>th</sup> Floor, West Tower
Washington, DC 20007
jbrew@bbrslaw.com

Federal Executive Agencies Karen S. White, Staff Attorney c/o AFCESA-ULFSC 139 Barnes Drive, Suite 1 Tyndall AFB, FL 32403-5319 Karen.white@tyndall.af.mil Florida Industrial Power Users Group Keefe Law Firm Vicki Gordon Kaufman/Jon Moyle 118 N. Gadsden Street Tallahassee, FL 32301 ykaufman@kagmlaw.com

Florida Power & Light Co. John T. Butler, Esq. 700 Universe Boulevard Juno Beach, FL 33408 john.butler@fpl.com

Florida Public Utilities Company Mr. Tom Geoffroy P.O. Box 3395 West Palm Beach, FL 33402-3395 tgeoffroy@cfgas.com

Florida Retail Federation Young van Assenderp, P.A. Robert Scheffel Wright/John T. LaVia, III 225 S. Adams Street, Suite 200 Tallahassee, FL 32301 schef@gbwlegal.com

Gulf Power Company
Ms. Susan D. Ritenour
One Energy Place
Pensacola, FL 32520-0780
sdriteno@southernco.com

Gunster Law Firm
Beth Keating, Esquire
215 S. Monroe Street #601
Tallahassee FL 32301
BKeating@gunster.com

Tampa Electric Company Paula K. Brown P.O. Box 111 Tampa, FL 33601 Regdept@tecoenergy.com

White Springs Agricultural Chemicals, Inc. Randy B. Miller P. O. Box 300 White Springs, FL 32096 RMiller@pcsphosphate.com

Office of Attorney General
The Capitol – PL01
Tallahassee, FL 32399-1050
Cecilia.Bradley@myfloridalegal.com

Office of Public Counsel
J.R. Kelly/P. Christensen/C. Rehwinkel
c/o The Florida Legislature
111 W. Madison St., Room 812
Tallahassee, FL 32399-1400
rehwinkel.charles@leg.state.fl.us

Patrick K. Wiggins
P. O. Drawer 1657
Tallahassee, FL 32302
p.wiggins@gfblawfirm.com

### **ATTACHMENT C**

### Progress Energy Florida, Inc. Docket No. 110001-EI

Request for Specified Confidential Treatment

# REDACTED

### 423 Forms for November, 2011

### **CONFIDENTIAL COPY**

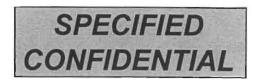
(Confidential information denoted with shading)

DOCUMENT NUMPER-CATE

00043 JAH-42

FPSC-COMMISSION CLERK

# MONTHLY REPORT OF COST AND QUALITY OF OIL FOR ELECTRIC PLANTS ORIGIN, VOLUME, DELIVERED PRICE AND AS RECEIVED QUALITY



Report For:

11/2011

Reporting Company: Florida Power Corporation

NAME, TITLE, TELEPHONE NUMBER OF CONTACT PERSON CONCERNING DATA

SUBMITTED ON THIS FORM: Brenda Smith, Business Financial Analyst, (919) 546-6461

Signature of Official Submitting Report:

LaWanda Jiggetts - Lead Business Financial Analyst

							Туре	Sulfur	BTU		
Line				Purchase	Point of	Date of	Fuel	Level	Content		Delivered
No.	Plant name	Supplier Name	Shipping Point	Туре	Delivery	Delivery	Oil	(%)	(Btu/gal)	Volume (Bbis)	Price (\$/Bbl)
(a)	(b)	(c)	(d)	(e)	(f)	(g)	(h)	(i)	(j)	(k)	(I)
1	Anclote	Transfer Facility	Martin Gas Terminal	N/A	FACILITY	11/2011	FO2	0.03	137,665	533.0	\$117.2007
2	Crystal River	Transfer Facility	Martin Gas Terminal	N/A	<b>FACILITY</b>	11/2011	FO2	0.03	137,665	6,928.6	\$118.5066

FPSC FORM 423-1(a)

## MONTHLY REPORT OF COST AND QUALITY OF OIL FOR ELECTRIC PLANTS ORIGIN, VOLUME, DELIVERED PRICE AND AS RECEIVED QUALITY



Report For:

11/2011

NAME, TITLE, TELEPHONE NUMBER OF CONTACT PERSON CONCERNING DATA

Reporting Company: Florida Power Corporation

SUBMITTED ON THIS FORM: Brenda Smith, Business Financial Analyst, (919) 546-6461

Signature of Official Submitting Report:

LaWanda Jiggetts - Lead Business Pinancial Analyst

DATE COMPLETEE 12/6/2011

														Additional		
												Quality		Transpor-	Other	
												Adjust-	Effective	tation	Charges	Delivered
Line	•		Point of	Date of	Type		Invoice Price	Invoice Amount		Net Amount	Net Price	ments	Purchase	Charges	Incurred	Price
No.	Plant name	Supplier Name	Delivery	Delivery	Oil	Volume (Bbls)	(\$/Bbl)	(\$)	Discount (\$)	(\$)	(\$/Bbl)	(\$/Bbl)	Price (\$/Bbl)	(\$/BbI)	(\$/Bbl)	(\$/Bbl)
	45)		7.45	(-)	<b>(D</b>	7-1	(h)	(2)	(2)	415					(4.24.)	(4/201)
(a)	(b)	(c)	(d)	(e)	(1)	(g)	(n)	(1)	(J)	(k)	(1)	(m)	(n)	(0)	(p)	(p)
1	Anclote	Transfer Facility	FACILITY	11/2011	FO2	533.0										\$117.2007
2	Crystal River	Transfer Facility	FACILITY	11/2011	FO <sub>2</sub>	6,928.6										Color on Albert Colored Address
2	Crystal River	Transier radilly	ACILIT	11/2011	102	0,520.0										\$118.5066

## MONTHLY REPORT OF COST AND QUALITY OF COAL FOR ELECTRIC PLANTS ORIGIN, TONNAGE, DELIVERED PRICE AND AS RECEIVED QUALITY



As Received Coal Quality

Report For:

11/2011

Reporting Company: Florida Power Corporation

Plant Name:

Associated Terminals

NAME, TITLE, TELEPHONE NUMBER OF CONTACT PERSON CONCERNING DATA

SUBMITTED ON THIS FORM: Brenda Smith, Business Financial Analyst, (919) 546-6461

Signature of Official Submitting Report:

LaWanda Jiggetts - Lead Business Financial Analyst

									-	_			
Line No.	Supplier Name	Mine Location	Purchase Type	Transport- ation Mode	Number Primary Shipping Units	Tons	Effective Purchase Price (\$/Ton)	Total Transportation Cost (\$/Ton)	F.O.B. Plant Price (\$/Ton)	Percent Sulfur (%)	BTU Content (BTU/LB)	Percent Ash (%)	Percent Moisture (%)
(a)	(b)	(c)	(d)	(e)	(f)	(g)	(h)	(i)	(j)	(k)	(1)	(m)	(n)
1	American Coal Company	10,IL,165	MTC	RB	3	5,574.5			\$57.450	2.49	11,948	8.04	10.69
2	Knight Hawk Coal LLC	10,IL,145	MTC	RB	4	6,881.6			\$55.430	2.89	11,291	8.31	12.47
3	Patriot Coal Sales	9,KY,225	S	RB	2	3,525.3			\$69.890	2.60	12,543	9.13	7.19
4	Peabody Coalsales LLC	10,IL,165	LTC	RB	1	1,710.3			\$56.060	3.10	12,066	8.87	9.21

## MONTHLY REPORT OF COST AND QUALITY OF COAL FOR ELECTRIC PLANTS ORIGIN, TONNAGE, DELIVERED PRICE AND AS RECEIVED QUALITY



Report For:

11/2011

Reporting Company: Florida Power Corporation

Plant Name:

Crystal River

NAME, TITLE, TELEPHONE NUMBER OF CONTACT PERSON CONCERNING DATA


SUBMITTED ON THIS FORM: Brenda Smith, Business Financial Analyst, (919) 546-6461

Signature of Official Submitting Report:

LaWanda Jiggetts - Lead Business Financial Analyst

										As	Received	Coal Qual	rty
Line No.	Supplier Name	Mine Location	Purchase Type	Transport- ation Mode	Number Primary Shipping Units	Tons	Effective Purchase Price (\$/Ton)	Total Transportation Cost (\$/Ton)	F.O.B. Plant Price (\$/Ton)	Percent Sulfur (%)	BTU Content (BTU/LB)	Percent Ash (%)	Percent Moisture (%)
(a)	(b)	(c)	(d)	(e)	(f)	(g)	(h)	(i)	(j)	(k)	(1)	(m)	(n)
1	Alpha Coal Sales Co. LLC	8,KY,133	LTC	UR	1	10,822.9			\$109.227	1.95	12,510	9.48	7.01
2	B&W Resources Inc	8,KY,51	MTC	UR	1	11,373.6			\$104.765	0.94	12,152	10.37	7.10
3	ICG LLC	8,KY,193	S	UR	2	22,686.7			\$115.894	1.06	12,183	11.14	6.47
4	James River Coal Sales Inc	8,KY,193	S	UR	2	11,496.4			\$121.069	0.95	12,571	9.04	7.16
5	James River Coal Sales Inc	8,KY,193	S	UR	1	11,602.8			\$118.471	1.11	12,754	8.18	7.15
6	Massey Utility Sales Company	8,KY,95	LTC	UR	3	35,067.1			\$96.403	1.17	12,886	9.23	5.96
7	Peabody Coaltrade LLC	8,KY,193	S	UR	1	11,217.3			\$121.225	0.91	12,647	10.52	5.25
8	Transfer Facility	N/A	N/A	OB	2	36,802.3			\$73.448	2.74	11,703	8.41	11.12
9	Transfer Facility	N/A	N/A	OB	4	63,842.7			\$74.292	2.36	11,898	12.03	7.91
10	Transfer Facility	N/A	N/A	OB	6	96,439.3	7		\$93.161	1.47	11,406	9.96	10.35

### MONTHLY REPORT OF COST AND QUALITY OF COAL FOR ELECTRIC PLANTS ORIGIN, TONNAGE, DELIVERED PRICE AND AS RECEIVED QUALITY



Report For:

11/2011

NAME, TITLE, TELEPHONE NUMBER OF CONTACT PERSON CONCERNING DATA

Reporting Company: Florida Power Corporation

SUBMITTED ON THIS FORM: Brenda Smith, Business Financial Analyst, (919) 546-6461

Plant Name:

IMT (Intl Marine Terminal)

Signature of Official Submitting Report: Sa Wanda Signature

LaWanda Jiggetts - Lead Business Financial Analyst

							-			A:	s Received	Coal Qual	iity
Line No.	Supplier Name	Mine Location	Purchase Type	Transport- ation Mode	Number Primary Shipping Units	Tons	Effective Purchase Price (\$/Ton)	Total Transportation Cost (\$/Ton)	F.O.B. Plant Price (\$/Ton)	Percent Sulfur (%)	BTU Content (BTU/LB)		
(a)	(b)	(c)	(d)	(e)	(f)	(g)	(h)	(i)	(j)	(k)	(1)	(m)	(n)
1	Allied Resources Inc	9,KY,233	MTC	RB	11	11,287.0			\$64.317	2.72	12,015	8.64	9.42
2	Alpha Coal Sales Co. LLC	2,PA,59	LTC	RB	9	4,846.2			\$81.066	2.63	13,011	8.20	6.20
3	Patriot Coal Sales	9,KY,225	S	RB	27	18,072.8			\$70.331	2.60	12,503	9.35	7.40
4	Peabody Coalsales LLC	10,IL,165	LTC	RB	3	5,337.7			\$56.482	3.07	12,159	9.13	8.62
5	Riverview Mining LLC	9,KY,101	LTC	RB	47	56,706.1	_		\$55.290	2.92	11,460	8.26	12.22

## MONTHLY REPORT OF COST AND QUALITY OF COAL FOR ELECTRIC PLANTS ORIGIN, TONNAGE, DELIVERED PRICE AND AS RECEIVED QUALITY

# SPECIFIED CONFIDENTIAL

Report For:

11/2011

Reporting Company: Florida Power Corporation

Plant Name:

US United Bulk Terminal

NAME, TITLE, TELEPHONE NUMBER OF CONTACT PERSON CONCERNING DATA

SUBMITTED ON THIS FORM: Brenda Smith, Business Financial Analyst. (919) 546-6461

Signature of Official Submitting Report:

LaWanda Jiggetts - Lead Business Financial Analyst

										As	s Received	Coal Qual	ity
Line No.	Supplier Name	Mine Location	Purchase Type	Transport- ation Mode	Number Primary Shipping Units	Tons	Effective Purchase Price (\$/Ton)	Total Transportation Cost (\$/Ton)	F.O.B. Plant Price (\$/Ton)	Percent Sulfur (%)	BTU Content (BTU/LB)	Percent Ash (%)	Percent Moisture (%)
(a)	(b)	(c)	(d)	(e)	(f)	(g)	(h)	(i)	(j)	(k)	(I)	(m)	(n)
1	American Coal Company	10,IL,165	MTC	RB	36	34,690.8			\$57.938	2.48	11,991	8.13	10.28
2	Eagle River Coal LLC	10,IL,165	MTC	RB	21	15,895.1			\$62.714	3.71	12,249	11.50	6.41
3	Knight Hawk Coal LLC	10,IL,145	MTC	RB	38	32,591.6			\$55.467	2.92	11,203	8.75	12.62
4	Patriot Coal Sales	9,KY,225	S	RB	10	5,582.9			\$67.820	2.56	12,479	9.30	7.82

## MONTHLY REPORT OF COST AND QUALITY OF COAL FOR ELECTRIC PLANTS ORIGIN, TONNAGE, DELIVERED PRICE AND AS RECEIVED QUALITY



Report For:

11/2011

Reporting Company: Florida Power Corporation

Plant Name:

Crystal River

NAME, TITLE, TELEPHONE NUMBER OF CONTACT PERSON CONCERNING DATA


SUBMITTED ON THIS FORM: Brenda Smith, Business Financial Analyst, (919) 546-6461

Signature of Official Submitting Report:

LaWanda Jiggetts - Lead Business Financial Analyst

Line No.	Supplier Name	Mine Location	Purchase Type	Tons	F.O.B Mine Price (\$/Ton)	Short Haul & Loading Charges (\$/Ton)		Retro- active Price Inc(Dec) (\$/Ton)	Base Price (\$/Ton)	Quality Adjust- ments (\$/Ton)	Effective Purchase Price (\$/Ton)
(a)	(b)	(c)	(d)	(e)	(f)	(g)	(h)	(i)	(j)	(k)	(1)
1	ICG LLC	8,KY,193	S	23,038.0		\$0.000		\$0.000			******
2	James River Coal Sales Inc	8,KY,193	S	34,624.6		\$0.000		\$0.000			
3	Massey Utility Sales Company	8,KY,95	LTC	23,343.4		\$0.000		\$0.000			
4	Peabody Coaltrade LLC	8,KY,193	S	11,449.9		\$0.000		\$0.000	k		

## MONTHLY REPORT OF COST AND QUALITY OF COAL FOR ELECTRIC PLANTS ORIGIN, TONNAGE, DELIVERED PRICE AND AS RECEIVED QUALITY



Report For:

11/2011

Reporting Company: Florida Power Corporation

Plant Name:

IMT (Intl Marine Terminal)

NAME, TITLE, TELEPHONE NUMBER OF CONTACT PERSON CONCERNING DATA

SUBMITTED ON THIS FORM: Brenda Smith, Business Financial Analyst, (919) 546-6461

Signature of Official Submitting Report:

LaWanda Jiggetts - Lead Business Financial Analyst

					F.O.B Mine	Short Haul		Retro-		Quality	Effective
Line No.	Supplier Name	Mine Location	Purchase Type	Tons	Price (\$/Ton)	Charges (\$/Ton)	Original Invoice Price (\$/Ton)	active Price Inc(Dec) (\$/Ton)	Base Price (\$/Ton)	Adjust- ments (\$/Ton)	Purchase Price (\$/Ton)
(a)	(b)	(c)	(d)	(e)	(f)	(9)	(h)	(i)	(i)	(k)	(1)
1	Allied Resources Inc	9,KY,233	MTC	13,698.3		\$0.000		\$0.000			
2	Alpha Coal Sales Co. LLC	2,PA,59	LTC	9,967.4		\$0.000		\$0.000			
3	Patriot Coal Sales	9,KY,225	S	18,809.8		\$0.000		\$0.000			
4	Riverview Mining LLC	9,KY,101	LTC	69,470.6		\$0.000		\$0.000			
5	Riverview Mining LLC	9,KY,225	LTC	46,278.0		\$0.000		\$0.000			

## MONTHLY REPORT OF COST AND QUALITY OF COAL FOR ELECTRIC PLANTS ORIGIN, TONNAGE, DELIVERED PRICE AND AS RECEIVED QUALITY



Report For:

Plant Name:

11/2011

NAME, TITLE, TELEPHONE NUMBER OF CONTACT PERSON CONCERNING DATA

Reporting Company: Florida Power Corporation

US United Bulk Terminal

SUBMITTED ON THIS FORM: Brenda Smith, Business Financial Analyst, (919) 546-6461

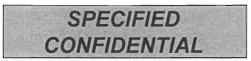
Signature of Official Submitting Report:

La Wanda Liggetts

LaWanda Jiggetts - Lead Business Financial Analyst

Line No.	Supplier Name	Mine Location	Purchase Type	Tons	F.O.B Mine Price (\$/Ton)	Short Haul & Loading Charges (\$/Ton)		Retro- active Price Inc(Dec) (\$/Ton)	Base Price (\$/Ton)	Quality Adjust- ments (\$/Ton)	Effective Purchase Price (\$/Ton)
(a)	(b)	(c)	(d)	(e)	(f)_	(g)	(h)	(i)	(i)_	(k)	(1)
1	American Coal Company	10,IL,165	MTC	43,171.3		\$0.000		\$0.000			
2	Eagle River Coal LLC	10,IL,165	MTC	21,989.6		\$0.000		\$0.000			
3	Knight Hawk Coal LLC	10,IL,145	MTC	58,925.0		\$0.000		\$0.000			
4	Patriot Coal Sales	9,KY,225	S	12,901.7		\$0.000		\$0.000			

### MONTHLY REPORT OF COST AND QUALITY OF COAL FOR ELECTRIC PLANTS ORIGIN, TONNAGE, DELIVERED PRICE AND AS RECEIVED QUALITY



Report For:

11/2011

Reporting Company: Florida Power Corporation

Plant Name:

Associated Terminals

NAME, TITLE, TELEPHONE NUMBER OF CONTACT PERSON CONCERNING DATA

SUBMITTED ON THIS FORM: Brenda Smith, Business Financial Analyst, (919) 546-6461

Signature of Official Submitting Report: Ya Vanda Ligadto

LaWanda Jiggetts - Lead Business Financial Analyst

								Rail Ch	arges		Waterbor	ne Charges			
Line No.	Supplier Name	Mine Location	Shipping Point	Transport- ation Mode	Tons		Additional Short Haul & Loading Charges (\$/Ton)	Rail Rate (\$/Ton)	Other Charges Incurred (\$/Ton)	River Barge Rate (\$/Ton)	Trans- loading Rate (\$/Ton)	Ocean Barge Rate (\$/Ton)	Other Charges Incurred (\$/Ton)	Total Transpor- tation Charges (\$/Ton)	F.O.B.
(a)	(b)	(c)	(d)	(e)	(f)	(g)	(h)	(i)	(i)	(k)	(i)	(m)	(n)	(0)	(p)
1	American Coal Company	10,IL,165	Empire Dock Lone Eagle	RB	5,574.5		\$0.000								\$57.450
2	Knight Hawk Coal LLC	10,IL,145	Dock	RB	6,881.6		\$0.000								\$55.430
3	Patriot Coal Sales	9,KY,225	Dodge Hill	RB	3,525.3		\$0.000								\$69.890
4	Peabody Coalsales LLC	10,IL,165	Power Dock	RB	1,710.3		\$0.000								\$56.060

### MONTHLY REPORT OF COST AND QUALITY OF COAL FOR ELECTRIC PLANTS ORIGIN, TONNAGE, DELIVERED PRICE AND AS RECEIVED QUALITY

# SPECIFIED CONFIDENTIAL

Report For:

Plant Name:

11/2011

Crystal River

Reporting Company: Florida Power Corporation

NAME, TITLE, TELEPHONE NUMBER OF CONTACT PERSON CONCERNING DATA

SUBMITTED ON THIS FORM: Brenda Smith, Business Financial Analyst, (919) 546-6461

Signature of Official Submitting Report:

LaWanda Jiggetts - Lead Business Financial Analyst

								Rail Ch	arges		Waterbor	ne Charges			
Line No.	Supplier Name	Mine Location	n Shipping Point	Transport- ation Mode	Tons	Effective Purchase Price (\$/Ton)	Additional Short Haul & Loading Charges (\$/Ton)	Rail Rate (\$/Ton)	Other Charges Incurred (\$/Ton)	River Barge Rate (\$/Ton)	Trans- loading Rate (\$/Ton)	Ocean Barge Rate (\$/Ton)	Other Charges Incurred (\$/Ton)	Total Transpor- tation Charges (\$/Ton)	F.O.B. Plant Price (\$/Ton)
(a)	(b)	(c)	(d)	(e)	(f)	(g)	(h)	(i)	(j)	(k)	(1)	(m)	(n)	(0)	(p)
1	Alpha Coal Sales Co. LLC	8,KY,133	Roxana	UR	10,822.9		\$0.000								\$109.227
2	B&W Resources Inc	8,KY,51	Resource	UR	11,373.6		\$0.000								\$104.765
3	ICG LLC	8,KY,193	Туро	UR	22,686.7		\$0.000								\$115.894
4	James River Coal Sales Inc	8,KY,193	Buckeye	UR	11,496.4		\$0.000								\$121.069
5	James River Coal Sales Inc	8,KY,193	Leatherwood	UR	11,602.8		\$0.000								\$118.471
6	Massey Utility Sales Company	8,KY,95	Lynch	UR	35,067.1		\$0.000								\$96.403
7	Peabody Coaltrade LLC	8,KY,193	Туро	UR	11,217.3		\$0.000								\$121.225
8	Transfer Facility	N/A	Associated Terminal	ОВ	36,802.3		\$0.000								\$73.448
9	Transfer Facility	N/A	IMT (Intl Marine Terminal) US United Bulk	ОВ	63,842.7		\$0.000								\$74.292
10	Transfer Facility	N/A	Terminal	ОВ	96,439.3		\$0.000								\$93.161

#### MONTHLY REPORT OF COST AND QUALITY OF COAL FOR ELECTRIC PLANTS ORIGIN, TONNAGE, DELIVERED PRICE AND AS RECEIVED QUALITY



Report For:

11/2011

NAME, TITLE, TELEPHONE NUMBER OF CONTACT PERSON CONCERNING DATA

Reporting Company: Florida Power Corporation

SUBMITTED ON THIS FORM: Brenda Smith, Business, Financial Analyst, (919) 546-6461

Plant Name:

IMT (Intl Marine Terminal)

Signature of Official Submitting Report: Xa Wanda Lagath

LaWanda Jiggetts - Lead Business Financial Analyst

								Rail Ch	arges		Waterbon	ne Charges			
Line No.	Supplier Name	Mine Location	Shipping Point	Transport- ation Mode	Tons	Effective Purchase Price (\$/Ton)	Additional Short Haul & Loading Charges (\$/Ton)	Rail Rate (\$/Ton)	Other Charges Incurred (\$/Ton)	River Barge Rate (\$/Ton)	Trans- loading Rate (\$/Ton)	Ocean Barge Rate (\$/Ton)	Other Charges Incurred (\$/Ton)	Total Transpor- tation Charges (\$/Ton)	F.O.B. Plant Price (\$/Ton)
(a)	(b)	(c)	(d)	(e)	<b>(f)</b>	(g)	(h)	(i)	(j)	(k)	(1)	(m)	(n)	(o)	(p)
1	Allied Resources Inc	9,KY,233	Onton No. 9	RB	11,287.0		\$0.000								\$64.317
2	Alpha Coal Sales Co. LLC	2,PA,59	Cumberland Mine MP81.3 Mon Rvr	RB	4,846.2		\$0.000								\$81.066
3	Patriot Coal Sales	9,KY,225	Dodge Hill	RB	18,072.8		\$0.000								\$70.331
4	Peabody Coalsales LLC	10,IL,165	Power Dock	RB	5,337.7		\$0.000								\$56.482
5	Riverview Mining LLC	9,KY,101	Highland	RB	56,706.1		\$0.000		-						\$55.290

### MONTHLY REPORT OF COST AND QUALITY OF COAL FOR ELECTRIC PLANTS ORIGIN, TONNAGE, DELIVERED PRICE AND AS RECEIVED QUALITY

# SPECIFIED CONFIDENTIAL

Report For:

11/2011

Reporting Company: Florida Power Corporation

Plant Name:

US United Bulk Terminal

NAME, TITLE, TELEPHONE NUMBER OF CONTACT PERSON CONCERNING DATA

SUBMITTED ON THIS FORM: Brenda Smith, Business, Financial Analyst, (919) 546-6461

Signature of Official Submitting Report:

LaWanda Jiggetts - Lead Business Financial Analyst

								Rail Charges			Waterborne Charges				
Line No.	Supplier Name	Mine Location	Shipping Point	Transport- ation Mode	Tons		Additional Short Haul & Loading Charges (\$/Ton)	Rail Rate (\$/Ton)	Other Charges Incurred (\$/Ton)	River Barge Rate (\$/Ton)	Trans- loading Rate (\$/Ton)	Ocean Barge Rate (\$/Ton)	Other Charges Incurred (\$/Ton)		F.O.B.
(a)	(b)	(c)	(d)	(e)	(f)	(g)_	(h)	(i)	(j)	(k)	(1)	(m)	(n)	(0)	(p)
1	American Coal Company	10,IL,165 E	Empire Dock	RB	34,690.8		\$0.000								\$57.938
2	Eagle River Coal LLC	10,JL,165 F	Power Dock	RB	15,895.1		\$0.000								\$62.714
3	Knight Hawk Coal LLC	10,IL,145 L	₋one Eagle Dock	RB	32,591.6		\$0.000								\$55.467
4	Patriot Coal Sales	9,KY,225	Dodge Hill	RB	5,582.9		\$0.000							27 N. H	\$67.820