CLASS "A" OR "B"

WATER AND/OR WASTEWATER UTILITIES (Gross Revenue of More Than \$200,000 Each)

ANNUAL REPORT

J. FICIAL COPY

OF

Public Service Commission
Do Not Remove From This Office

SU287-16-AR Kevin J. Cherry Environmental Protection Systems of Pine Island, Inc. 3039 York Road St. James City, FL 33956-2303

Submitted To The

STATE OF FLORIDA



PUBLIC SERVICE COMMISSION

FOR THE

YEAR ENDED DECEMBER 31, 2016

2017 KAR 30 AM 7: 11

Form PSC/WAW 3 (Rev. 12/99)

GENERAL INSTRUCTIONS

- 1. Prepare this report in conformity with the 1996 National Association of Regulatory Utility Commissioners Uniform System of Accounts for Water and/or Wastewater Utilities (USOA).
- 2. Interpret all accounting words and phrases in accordance with the USOA.
- Complete each question fully and accurately, even if it has been answered in a previous annual report. Enter the word "None" where it truly and completely states the fact.
- For any question, section, or page which is not applicable to the respondent, enter the words "Not Applicable".
 Do not omit any pages.
- 5. Where dates are called for, the month and day should be stated as well as the year.
- 6. All schedules requiring dollar entries should be rounded to the nearest dollar unless otherwise specifically indicated.
- 7. Complete this report by means which result in a permanent record, such as by computer or typewriter.
- 8. If there is not enough room on any schedule, an additional page or pages may be added; provided the format of the added schedule matches the format of the schedule with not enough room. Such a schedule should reference the appropriate schedules, state the name of the utility, and state the year of the report.
- 9. If it is necessary or desirable to insert additional statements for the purpose of further explanation of schedules, such statement should be made at the bottom of the page or an additional page inserted. Any additional pages should state the name of the utility, the year of the report, and reference the appropriate schedule.
- 10. For water and wastewater utilities with more than one rate group and/or system, water and wastewater pages should be completed for each rate group and/or system group. These pages should be grouped together and tabbed by rate group and/or system.
- 11. All other water and wastewater operations not regulated by the Commission and other regulated industries should be reported as "Other than Reporting Systems".
- Financial information for multiple systems charging rates which are covered under the same tariff should be reported as one system. However, the engineering data must be reported by individual system.
- 13. For water and wastewater utilities with more than one system, one (1) copy of workpapers showing the consolidation of systems for the operating sections, should be filed with the annual report.
- 14. The report should be filled out in quadruplicate and the original and two copies returned by March 31, of the year following the date of the report. The report should be returned to:

Florida Public Service Commission Division of Water and Wastewater 2540 Shumard Oak Boulevard Tallahassee, Florida 32399-0873

The fourth copy should be retained by the utility.

TABLE OF CONTENTS

SCHEDULE	PAGE	SCHEDULE	PAGE			
EXECUTIVE SUMMARY						
Certification General Information	E-1 E-2	Business Contracts with Officers, Directors	E-7			
Directory of Personnel Who Contact the FPSC	E-3	Affiliation of Officers & Directors	E-8			
	E-4	Businesses which are a Byproduct, Coproduct or	L-0			
Company Profile	E-5	Joint Product Result of Providing Service	E-9			
Parent / Affiliate Organization Chart	E-6	Business Transactions with Related Parties.	E-9 E-10			
Compensation of Officers & Directors	E-0	Part I and II	E-10			
		1 at 1 atd 11				
F	INANCIAL	SECTION				
Comparative Balance Sheet -	F-1	Unamortized Debt Discount / Expense / Premium	F-13			
Assets and Other Debits		Extraordinary Property Losses	F-13			
Comparative Balance Sheet -	F-2	Miscellaneous Deferred Debits	F-14			
Equity Capital and Liabilities		Capital Stock	F-15			
Comparative Operating Statement	F-3	Bonds	F-15			
Schedule of Year End Rate Base	F-4	Statement of Retained Earnings	F-16			
Schedule of Year End Capital Structure	F-5	Advances from Associated Companies	F-17			
Capital Structure Adjustments	F-6	Long Term Debt	F-17			
Utility Plant	F-7	Notes Payable	F-18			
Utility Plant Acquisition Adjustments	F-7	Accounts Payable to Associated Companies	F-18			
Accumulated Depreciation	F-8	Accrued Interest and Expense	F-19			
Accumulated Amortization	F-8	Misc. Current & Accrued Liabilities	F-20			
Regulatory Commission Expense -	F-9	Advances for Construction	F-21			
Amortization of Rate Case Expense		Other Deferred Credits	F-21			
Nonutility Property	F-9	Contributions In Aid of Construction	F-22			
Special Deposits	F-9	Accumulated Amortization of CIAC	F-23			
Investments and Special Funds	F-10	Reconciliation of Reported Net Income with	F-23			
Accounts and Notes Receivable - Net	F-11	Taxable Income for Federal Income Taxes				
Accounts Receivable from Associated Companies	F-12					
Notes Receivable from Associated Companies	F-12					
Miscellaneous Current & Accrued Assets	F-12					

TABLE OF CONTENTS

SCHEDULE	PAGE	SCHEDULE	PAGE
WAT	ER OPERAT	ION SECTION	
Listing of Water System Groups	W-1	CIAC Additions / Amortization	W-8
Schedule of Year End Water Rate Base	W-2	Water Operating Revenue	W-9
Water Operating Statement	W-3	Water Utility Expense Accounts	W-10
Water Utility Plant Accounts	W-4	Pumping and Purchased Water Statistics,	W-11
Basis for Water Depreciation Charges	W-5	Source Supply	
Analysis of Entries in Water Depreciation	W-6	Water Treatment Plant Information	W-12
Reserve		Calculation of ERC's	W-13
Contributions In Aid of Construction	W-7	Other Water System Information	W-14
WASTEV	VATER OPE	RATION SECTION	
Listing of Wastewater System Groups	S-1	Contributions In Aid of Construction	S-7
Schedule of Year End Wastewater Rate Base	S-2	CIAC Additions / Amortization	S-8
Wastewater Operating Statement	S-3	Wastewater Utility Expense Accounts	S-9
Wastewater Utility Plant Accounts	S-4	Wastewater Operating Revenue	S-10
Analysis of Entries in Wastewater Depreciation	S-5	Calculation of ERC's	S-11
Reserve		Wastewater Treatment Plant Information	S-12
Basis for Wastewater Depreciation Charges	S-6	Other Wastewater System Information	S-13

EXECUTIVE SUMMARY

I HEREBY CERTIFY, to the best of my knowledge and belief:

CERTIFICATION OF ANNUAL REPORT

1. The utility is in substantial compliance with the Uniform System of Accounts prescribed by the Florida Public Service Commission.

YES NO

2. The utility is in substantial compliance with all applicable rules and orders of the Florida Public Service Commission.

YES NO

3. There have been no communications from regulatory agencies concerning noncompliance with, or deficiencies in, financial reporting practices that could have a material effect on the the financial statement of the utility.

YES NO

4. The annual report fairly represents the financial condition and results of operations of the respondent for the period presented and other information and statements presented in the the report as to the business affairs of the respondent are true, correct and complete for the period for which it represents.

Items Certified

1. 2. 3. 4.

* Each of the four items must be certified YES or NO. Each item need not be certified by both officers. The items being certified by the officer should be indicated in the appropriate area to the left of the signature.

nature of Chief Executive Officer of the utility) *

(Signature of Chief Financial Officer of the utility) *

NOTICE:

Section 837.06, Florida Statutes, provides that any person who knowingly makes a false statement in writing with the intent to mislead a public servant in the performance of his duty shall be guilty of a misdemeanor of the second degree.

ANNUAL REPORT OF

YEAR OF REPORT

December 31,201

ENVIRON MENTAL DROTECTION OVSTEMS OF PINCISCOLOTIVE County:	EC
(Exact Name of Utility)	
List below the exact mailing address of the utility for which normal correspondence should be sent:	
3039 YORK RD	
ST. JAMES CITY FL 33951	
Telephone: 239-283-1144	
E Mail Address: CHELLY ESTOTES @ EMPORO MAIL. COM	
WEB Site:	
Sunshine State One-Call of Florida, Inc. Member Number	The same and the s
Name and address of person to whom correspondence concerning this report should be addressed:	
JOHN USTICA CPA LLC SUSAN HOPPER	
1000 TEATER BEND DR 3039 YORK RD	
CELEBRATION FL 34747 STOTEMES CITY.	FC33956
Telephone: 399-283-1144	
List below the address of where the utility's books and records are located:	
3039 YOUK RD	
STOOMES CLTY FL 33956	
. /	
Telephone:	
List below any groups auditing or reviewing the records and operations:	
Date of original organization of the utility:	
Check the appropriate business entity of the utility as filed with the Internal Revenue Service	
Individual Partnership Sub S Corporation 1120 Corporation	
Tit believe and the second of the voting capability of indirectly 50/, or more of the voting capability	ac
List below every corporation or person owning or holding directly or indirectly 5% or more of the voting securities of the utility:	.5
	Percent
Name	Ownership
1. KEUN CHELM 2. RICHARD CHELM	72.48 32.48
2. RICHARD CHERLY 3. SUSON HOPPEN	33.16
4.	
5.	
6.	
7.	
8. 9.	
10.	

DIRECTORY OF PERSONNEL WHO CONTACT THE FLORIDA PUBLIC SERVICE COMMISSION

IREFLO	RIDA PUBLIC SER	VICE COMMISSION	
NAME OF COMPANY REPRESENTATIVE (1)	TITLE OR POSITION (2)	ORGANIZATIONAL UNIT TITLE (3)	USUAL PURPOSE FOR CONTACT WITH FPSC
KEWIN CHERRY	PRESIDENT	EDS	INFO
RICHARD CHERM	VP/DILLOTOR	CHERN COGAR SOUTH PA	INFO/ LEGAL
EUSON WOPPER	SELVETRRY	EPS	INFO
JOHN USTICA CPA	CPA	CP0	ACUCUMTING
4			AV.

⁽¹⁾ Also list appropriate legal counsel, accountants and others who may not be on general payroll.

⁽²⁾ Provide individual telephone numbers if the person is not normally reached at the company.

⁽³⁾ Name of company employed by if not on general payroll.

COMPANY PROFILE

Provide a brief narrative company profile which covers the following areas:

- Brief company history.
- Public services rendered.
- C. Major goals and objectives.
- D. Major operating divisions and functions.
- E. Current and projected growth patterns.
- F. Major transactions having a material effect on operations.
- A ESTABLISHED 1967 PROUIDE SELVER FOR CHERRY ESTATES
 DEVELOPMENT:
- B) PROVIDE SELDER DEPUICE TO CHERRY ESTATES DEVELOPMENT
- (a) TO PROVIDE GELDER TO ENTIRE COMPLEX
- 10 OPERATE SEWER UTILITY FOR THIS DEVELOPMENT
- E) EPS WOULD LIKE TO GROW 1-5 PEL YEAR BUT IT DEPENOS ON THE ECONOMY -
- (F) EPS PURCHASES WASTEWATER TREATMENT FROM LEE COUNTY UTILITIES
- © EPS IS CONTEMPLATING DISTAFF ASSISTED PATE COSC. On a general rate case IN 2018.

UTILITY NAME:

ERS OF DINE ISLAND INC

YEAR OF REPORT
December 31,

PARENT / AFFILIATE ORGANIZATION CHART

Current as of 2016

Complete below an organizational chart that show all parents, subsidiaries and affiliates of the utility. The chart must also show the relationship between the utility and affiliates listed on E-7, E-10(a) and E-10(b).

	NIA	
·		

YEAR OF REPORT

December 31, 201

COMPENSATION OF OFFICERS

For each officer, list the time spent on respondent as an officer compared to time spent on total business activities and the compensation received as an officer from the respondent.					
NAME (a)	TITLE (b)	% OF TIME SPENT AS OFFICER OF THE UTILITY (c)	OFFICERS' COMPENSATION (d)		
KEWIN CHENNY	DRESIDENT	100%			
SUDAN HOPPGIC	SECLETORY	100%	3°20650 3°20650		
- 100 Table 100	710 146 1				

COMPENSATION OF DIRECTORS

NAME (a)	TITLE (b)	NUMBER OF DIRECTORS' MEETINGS ATTENDED (c)	DIRECTORS' COMPENSATION (d)
Kewn Cherry	PLESIDENT	ALL	s -o -
RICHARD CHERRY	Director	ALL	
SUBAN HOPPER	OFFICE THAY	<u>au</u>	- 0

BUSINESS CONTRACTS WITH OFFICERS, DIRECTORS AND AFFILIATES

List all contracts, agreements, or other business arrangements* entered into during the calendar year (other than compensation related to position with Respondents) between the Respondent and officer and director listed on page E-6. In addition, provide the same information with respect to professional services for each firm, partnership, or organization with which the officer or director is affiliated.

NAME OF OFFICER, DIRECTOR OR AFFILIATE (a)	IDENTIFICATION OF SERVICE OR PRODUCT (b)	AMOUNT	NAME AND ADDRESS OF AFFILIATED ENTITY (d)
KEWIN CHEKUY	Lixen care s	1280-	CHEMI BUILDON DI
SICHAID CHERLY			8359 STUNOPELLOW
SUSDM HOPPEN			SC FC 33956
	-		
			740
	-		

^{*} Business Agreement, for this schedule, shall mean any oral or written business deal which binds the concerned parties for products or services during the reporting year or future years. Although the Respondent and/or other companies will benefit from the arrangement, the officer or director is, however, acting on his behalf or for the benefit of other companies or persons.

UTILITY NAME: FOR OF DIME ISLOOD TINC

AFFILIATION OF OFFICERS AND DIRECTORS

For each of the officials listed on page E-6, list the principle occupation or business affiliations or connections with any other business or financial organizations, firms, or partnerships. For purposes of this part, an official will be considered to have an affiliation with any business or financial organization, firm or partnership in which he is an officer, director, trustee, partner, or a person exercising similar functions.

NAME (a)	PRINCIPLE OCCUPATION OR BUSINESS AFFILIATION (b)	AFFILIATION OR CONNECTION (c)	NAME AND ADDRESS OF AFFILIATION OR CONNECTION (d)
BICHOKD CHEKRY	LEGAL	LCOAL	CHELLY EDGAL SMITH PA 3409 MILITHRYTL
			PIBG FL 33410

YEAR OF REPORT
December 31,

UTILITY NAME:

ERS OF PINETSLOOD JONC

BUSINESSES WHICH ARE A BY-PRODUCT, COPRODUCT OR JOINT-PRODUCT RESULT OF PROVIDING WATER OR WASTEWATER SERVICE

Complete the following for any business which is conducted as a byproduct, coproduct, or joint product as a result of providing water and / or wastewater service. This would include any business which requires the use of utility land and facilities. Examples of these types of businesses would be orange groves, nurseries, tree farms, fertilizer manufacturing, etc. This would not include any business for which the assets are properly included in Account 121 - Nonutility Property along with the associated revenue and expenses segregated out as nonutility also.

	ASSETS		REVENUE	S	EXPENSES	3
BUSINESS OR SERVICE CONDUCTED (a)	BOOK COST OF ASSETS (b)	ACCOUNT NUMBER (c)	REVENUES GENERATED (d)	ACCOUNT NUMBER (e)	EXPENSES INCURRED (f)	ACCOUNT NUMBER (g)
	\$		\$		S	
			APRIL			
<u> </u>	<u> </u>					
	- 					
					The state of the s	
	w					
				VI. 2		

BUSINESS TRANSACTIONS WITH RELATED PARTIES

List each contract, agreement, or other business transaction exceeding a cumulative amount of \$500 in any on year, entered into between the Respondent and a business or financial organization, firm, or partnership named on pages E-2 and E-6, identifying the parties, amounts, dates and product, and asset, or service involved.

Part I. Specific Instructions: Services and Products Received or Provided

- 1. Enter in this part all transactions involving services and products received or provided.
- 2. Below are some types of transactions to include:
 - -management, legal and accounting services
 - -computer services
 - -engineering & construction services
 - -repairing and servicing of equipment
- -material and supplies furnished
- -leasing of structures, land, and equipment
- -rental transactions
- -sale, purchase or transfer of various products

	DESCRIPTION	CONTRACT OR		AL CHARGES
NAME OF COMPANY OR RELATED PARTY (a)	SERVICE AND/OR NAME OF PRODUCT (b)	AGREEMENT EFFECTIVE DATES (c)	(P)urchased (S)old (d)	AMOUNT (e)
CHERRY BUILDERS	LAWY CARE	9016.	s	1980-

BUSINESS TRANSACTIONS WITH RELATED PARTIES (Cont'd)

Part II. Specific Instructions: Sale, Purchase and Transfer of Assets

- 1. Enter in this part all transactions relating to the purchase, sale, or transfer of assets.
- 2 Below are examples of some types of transactions to include:
 - -purchase, sale or transfer of equipment
 - -purchase, sale or transfer of land and structures
 - -purchase, sale or transfer of securities
 - -noncash transfers of assets
 - -noncash dividends other than stock dividends
 - -write-off of bad debts or loans

(a) Enter name of related party or company.

3. The columnar instructions follow:

- (b) Describe briefly the type of assets purchased, sold or transferred.
- (c) Enter the total received or paid. Indicate purchase with "P" and sale with "S".
- (d) Enter the net book value for each item reported.
- (e) Enter the net profit or loss for each item reported. (column (c) column (d))
- (f) Enter the fair market value for each item reported. In space below or in a supplemental schedule, describe the basis used to calculate fair market value.

NAME OF COMPANY OR RELATED PARTY (a)	DESCRIPTION OF ITEMS (b)	SALE OR PURCHASE PRICE (c)	NET BOOK VALUE (d)	GAIN OR LOSS	FAIR MARKET VALUE (f)
		\$	\$	\$	\$

FINANCIAL SECTION

UTILITY NAME: ERS OF PINE ISLAND INC

COMPARATIVE BALANCE SHEET ASSETS AND OTHER DEBITS

	ASSETS AND OTH			CURDENIE.
ACCT.		REF.	PREVIOUS	CURRENT
NO.	ACCOUNT NAME	PAGE	YEAR	YEAR
(a)	(b)	(c)	(d)	(e)
	UTILITÝ PLANT			
101-106	Utility Plant	F-7	\$ 1111625	\$ 1111625
108-110	Less: Accumulated Depreciation and Amortization	F-8	572491	614437
	Net Plant		539134	\$ <u>497 188</u>
114-115	Utility Plant Acquisition adjustment (Net)	F-7		
116 *	Other Utility Plant Adjustments			
	Total Net Utility Plant		\$_539134	497188
	OTHER PROPERTY AND INVESTMENTS			
121	Nonutility Property	F-9	s	\$
122	Less: Accumulated Depreciation and Amortization			
122	200. Available 2 epresision and Americanion			
	Net Nonutility Property		\$	\$
123	Investment In Associated Companies	F-10		
124	Utility Investments	F-10		
125	Other Investments	F-10		
126-127	Special Funds	F-10		
	Total Other Property & Investments		\$	\$
131	CURRENT AND ACCRUED ASSETS Cash		\$ 28927	\$ 37415
132	Special Deposits	F-9	<u> </u>	07413
	Other Special Deposits	F-9		
133	Working Funds	1-9		
134				-
135	Temporary Cash Investments Accounts and Notes Receivable, Less Accumulated			
141-144		F.,	1	2.3.3.5
	Provision for Uncollectible Accounts	F-11	<u> </u>	24170
145	Accounts Receivable from Associated Companies	F-12		
146	Notes Receivable from Associated Companies	F-12		
151-153	Material and Supplies			
161	Stores Expense			
162	Prepayments			
171	Accrued Interest and Dividends Receivable			
172 *	Rents Receivable			
173 *	Accrued Utility Revenues			
174	Misc. Current and Accrued Assets	F-12		
	Total Current and Accrued Assets		5 4896	S 61685

^{*} Not Applicable for Class B Utilities

YEAR OF REPORT
December 312016

COMPARATIVE BALANCE SHEET ASSETS AND OTHER DEBITS

ACCT. NO. (a)	ACCOUNT NAME (b)	REF. PAGE (c)	PREVIOUS YEAR (d)	CURRENT YEAR (e)
	DEFERRED DEBITS			\ \ \ \ \ \ \ \ \ \ \ \ \ \ \ \ \ \ \
181	Unamortized Debt Discount & Expense	F-13	\$	\$
182	Extraordinary Property Losses	F-13		
183	Preliminary Survey & Investigation Charges			
184	Clearing Accounts			
185 *	Temporary Facilities		-	
186	Misc. Deferred Debits	F-14	33775	24692
187 *	Research & Development Expenditures			
190	Accumulated Deferred Income Taxes			
	Total Deferred Debits	. . .	§ <u>33775</u>	\$ 24692
	TOTAL ASSETS AND OTHER DEBITS		<u> 15805 کا</u>	<u>50465</u>

* Not Applicable for Class B Utilities

	NOTES TO	THE BALANCE SHEET			
	The space below is provided for important notes regarding the balance sheet.				
-					
			e.		

UTILITY NAME: ERS OF PINCIPALONDIANC

COMPARATIVE BALANCE SHEET EQUITY CAPITAL AND LIABILITIES

ACCT.	EQUIT CATTAL AN	REF.	PREVIOUS	CURRENT
NO.	ACCOUNT NAME	PAGE	YEAR	YEAR
(a)	(b)	(c)	(d)	(e)
(u)	EQUITY CAPITAL	1 3	\-\\\\-\\\\\\\\\\\\\\\\\\\\\\\\\\\\\\\	
201	Common Stock Issued	F-15	500	500
204	Preferred Stock Issued	F-15		
202,205 *	Capital Stock Subscribed	1		
203,206 *	Capital Stock Liability for Conversion	1		
207 *	Premium on Capital Stock			
209 *	Reduction in Par or Stated Value of Capital Stock			
210 *	Gain on Resale or Cancellation of Reacquired			
210	Capital Stock			
211	Other Paid - In Capital			
212	Discount On Capital Stock		186864	101 011
212	Capital Stock Expense	_	186864	186864
214-215	Retained Earnings	F-16	(395788)	(355 971)
	Reacquired Capital Stock	1-10	<u> </u>	(355 4.11)
216				
218	Proprietary Capital			
	(Proprietorship and Partnership Only)	<u></u>	<u> </u>	
	Total Equity Capital		s (1384a4)	5 (168607)
	LONG TERM DEBT			
221	Bonds	F-15		
222 *	Reacquired Bonds			
223	Advances from Associated Companies	F-17		
224	Other Long Term Debt	F-17	786 677	721844
	Total Long Term Debt		s 796677	\$ 701844
	CURRENT AND ACCRUED LIABILITIES			1
231	Accounts Payable	1	13206	14010
232	Notes Payable	F-18	1000	
233	Accounts Payable to Associated Companies	F-18		
234	Notes Payable to Associated Companies	F-18		
235	Customer Deposits			
236	Accrued Taxes	W/S-3		
237	Accrued Interest	F-19		
238	Accrued Dividends			
239	Matured Long Term Debt			
240	Matured Interest			
241	Miscellaneous Current & Accrued Liabilities	F-20		
	Total Current & Accrued Liabilities		5 <u>13306</u>	\$_14010

^{*} Not Applicable for Class B Utilities

UTILITY NAME: EDS OF PINE TOLGOD INC

COMPARATIVE BALANCE SHEET EQUITY CAPITAL AND LIABILITIES

ACCT.	EQUITI CAITIAL AND	REF.	PREVIOUS	CURRENT
NO.	ACCOUNT NAME	PAGE	YEAR	YEAR
(a)	(b)	(c)	(d)	(e)
	DEFERRED CREDITS		1	
251	Unamortized Premium On Debt	F-13	\$	\$
252	Advances For Construction	F-20		
253	Other Deferred Credits	F-21		7.5
255	Accumulated Deferred Investment Tax Credits			
	Total Deferred Credits		\$	\$ <u> </u>
	OPERATING RESERVES			
261	Property Insurance Reserve		\$	\$
262	Injuries & Damages Reserve			
263	Pensions and Benefits Reserve			
265	Miscellaneous Operating Reserves			
	Total Operating Reserves		\$	\$
	CONTRIBUTIONS IN AID OF CONSTRUCTION			
271	Contributions in Aid of Construction	F-22	153098	158944
272	Accumulated Amortization of Contributions		1	i
	in Aid of Construction	F-22	(138752)	(142 726)
	Total Net C.I.A.C.		\$ <u>14346</u>	<u> الهاه</u>
	ACCUMULATED DEFERRED INCOME TAXES			
281	Accumulated Deferred Income Taxes -			
	Accelerated Depreciation		\$	\$
282	Accumulated Deferred Income Taxes -			
	Liberalized Depreciation	İ		
283	Accumulated Deferred Income Taxes - Other			
	Total Accumulated Deferred Income Tax		\$	\$
	TOTAL EQUITY CAPITAL AND LIABILITIES		\$ <u>615805</u>	583465

UTILITY NAME: ERS OF PINE ISLANDING

COMPARATIVE OPERATING STATEMENT

		1		1
ACCT.		REF.	PREVIOUS	CURRENT
NO.	ACCOUNT NAME	PAGE	YEAR	YEAR *
(a)	(b)	(c)	(d)	(e)
	UTILITY OPERATING INCOME			
400	Operating Revenues	F-3(b)	\$ <u>a55578</u>	\$ 259011
469, 530	Less: Guaranteed Revenue and AFPI	F-3(b)		
	Net Operating Revenues		\$ <u>055578</u>	s 05901)
401	Operating Expenses	F-3(b)	\$ 190708	\$ 191025
403	Depreciation Expense:	F-3(b)	\$ 41742	s 41946
403	Less: Amortization of CIAC	F-22	368	(3974)
	Less. Amortization of Ciric	1 1 22	366	(34/4)
	Net Depreciation Expense		11374	37972
406	Amortization of Utility Plant Acquisition Adjustment	F-3(b)		
407	Amortization Expense (Other than CIAC)	F-3(b)	984	
408	Taxes Other Than Income	W/S-3	17737	17952
409	Current Income Taxes	W/S-3		
410.10	Deferred Federal Income Taxes	W/S-3		
410.11	Deferred State Income Taxes	W/S-3		
411.10	Provision for Deferred Income Taxes - Credit	W/S-3		
412.10	Investment Tax Credits Deferred to Future Periods	W/S-3		
412.11	Investment Tax Credits Restored to Operating Income	W/S-3		
	Utility Operating Expenses		<u> 450803</u>	s <u>847149</u>
	Net Utility Operating Income		\$ <u>4705</u>	11862
469, 530	Add Back: Guaranteed Revenue and AFPI	F-3(b)		
413	Income From Utility Plant Leased to Others			
414	Gains (losses) From Disposition of Utility Property			
420	Allowance for Funds Used During Construction			
Total Utilit	ty Operating Income [Enter here and on Page F-3(c)],		s <u> </u>	s 11862

^{*} For each account, Column e should agree with Cloumns f, g and h on F-3(b)

COMPARATIVE OPERATING STATEMENT (Cont'd)

WATER SCHEDULE W-3 * (f)	WASTEWATER SCHEDULE S-3 * (g)	OTHER THAN REPORTING SYSTEMS (h)
	359011	\$
\$	353011	\$
\$	191225	\$
	41946	
\$	<u> </u>	\$
	17952	
\$	^६ - २५ग.५१	\$
\$	11862	\$
\$	5 <u>11862</u>	\$

^{*} Total of Schedules W-3 / S-3 for all rate groups.

UTILITY NAME: EPS OF DINC TOLO DINC.

COMPARATIVE OPERATING STATEMENT (Cont'd)

ACCT. NO. (a)	ACCOUNT NAME (b)	REF. PAGE (c)		PREVIOUS YEAR (d)	CURRENT YEAR (e)
	y Operating Income [from page F-3(a)]		\$_	4775	\$ 11862
415	OTHER INCOME AND DEDUCTIONS Revenues-Merchandising, Jobbing, and Contract Deductions		\$		\$
416	Costs & Expenses of Merchandising Jobbing, and Contract Work] -		
419	Interest and Dividend Income		1 -	3591	2565
421	Nonutility Income	T	1 -		
426	Miscellaneous Nonutility Expenses		1 -		
	Total Other Income and Deductions		\$_	વુગદક	s 1440g
	TAXES APPLICABLE TO OTHER INCOME		Г		
408.20	Taxes Other Than Income	1	\$		\$
409.20	Income Taxes		1 -	7	
410.20	Provision for Deferred Income Taxes		1 -		
411.20	Provision for Deferred Income Taxes - Credit		1 -		
412.20	Investment Tax Credits - Net] -		
412.30	Investment Tax Credits Restored to Operating Income				
	Total Taxes Applicable To Other Income		s _		s
	INTEREST EXPENSE		Т		
427	Interest Expense	F-19	\$_	40710	8 44610
428	Amortization of Debt Discount & Expense	F-13			
429	Amortization of Premium on Debt	F-13			
	Total Interest Expense		\$ _	40710	s_44610_
	EXTRAORDINARY ITEMS				
433	Extraordinary Income	1	\$		s
434	Extraordinary Deductions		1 -		
409.30	Income Taxes, Extraordinary Items		1^{-}		
	Total Extraordinary Items		\$_		s
	NET INCOME		\$ ₌	(ઢ૱૩૫૫)	s <u>(૩૮/૭૩)</u>

Explain Extraordinary Incom	ne:		
		 Par	

EDS OF PINE ISLAND THE

YEAR OF REPORT December 31,

SCHEDULE OF YEAR END RATE BASE

ACCT. NO. (a)	ACCOUNT NAME (b)	REF. PAGE (c)	WATER UTILITY (d)	WASTEWATER UTILITY (e)
101	Utility Plant In Service Less:	F-7	\$	\$ 1111625
108	Nonused and Useful Plant (1) Accumulated Depreciation	F-8		169314 614437
110 271 252	Accumulated Amortization Contributions In Aid of Construction Advances for Construction	F-8 F-22 F-20		158944
	Subtotal		\$	s_168930
272	Add: Accumulated Amortization of Contributions in Aid of Construction	F-22		142726
	Subtotal		\$	311656
114	Plus or Minus: Acquisition Adjustments (2) Accumulated Amortization of	F-7		
115	Accumulated Amortization of Acquisition Adjustments (2) Working Capital Allowance (3)	F-7		
	Other (Specify):			23903
	RATE BASE		\$	\$ 33 <u>555</u> 9
	NET UTILITY OPERATING INCOME		\$	s_11862
A	CHIEVED RATE OF RETURN (Operating Income / Rate	e Base)		.635350

NOTES:

- Estimate based on the methodology used in the last rate proceeding. (1)
- Include only those Acquisition Adjustments that have been approved by the Commission.
- Calculation consistent with last rate proceeding. In absence of a rate proceeding, Class A utilities will use the Balance Sheet Method and Class B Utilities will use the One-eighth Operating and Maintenance Expense Method.

(1)

DC rate:

If the utility's capital structure is not used, explain which capital structure is used.

YEAR OF REPORT
December 31,

SCHEDULE OF CURRENT COST OF CAPITAL CONSISTENT WITH THE METHODOLOGY USED IN THE LAST RATE PROCEEDING (1)

CLASS OF CAPITAL (a)	DOLLAR AMOUNT (2) (b)	PERCENTAGE OF CAPITAL (c)	ACTUAL COST RATES (3) (d)	WEIGHTED COST (c x d) (e)
Common Equity Preferred Stock Long Term Debt Customer Deposits Tax Credits - Zero Cost Tax Credits - Weighted Cost Deferred Income Taxes Other (Explain)	\$ (168607) 319465 409379	(30.46) 56.46	11.96 4.5	(3.64) 2.54 5.92
Total	s <u> </u>	100		4.82

(2)	Should equal amounts on Schedule F-6, Column (g).				
(3)	Mid-point of the last authorized Return On Equity or current leverage formula if none has been established.				
Must be calculated using the same methodology used in the last rate proceeding using current annual report year end amounts and cost rates.					
	APPROVED RETURN ON EQUITY				
n Equity:	11.96 %				
n Equity:	<u>0301065</u> 4				
	APPROVED AFUDC RATE COMPLETION ONLY REQUIRED IF AFUDC WAS CHARGED DURING YEAR				
DC rate:	%				

If any utility capitalized any charge in lieu of AFUDC (such as interest only), state the basis of the charge, an explanation as to why AFUDC was not charged and the percentage capitalized.

UTILITY NAME:

FRS OF PINCIPLOND INC

YEAR OF REPORT
December 31

SCHEDULE OF CAPITAL STRUCTURE ADJUSTMENTS CONSISTENT WITH THE METHODOLOGY USED IN THE LAST RATE PROCEEDING

CLASS OF CAPITAL (a)	PER BOOK BALANCE (b)	NON-UTILITY ADJUSTMENTS (c)	NON- JURISDICTIONAL ADJUSTMENTS (d)	OTHER (1) ADJUSTMENTS SPECIFIC (e)	OTHER (1) ADJUSTMENTS PRO RATA (f)	CAPITAL STRUCTURE (g)
Common Equity Preferred Stock Long Term Debt Customer Deposits Tax Credits - Zero Cost Tax Credits - Weighted Cost Deferred Inc. Taxes Other (Explain)	5 (168607) 312465 409379	\$	\$	\$	\$	5 (168607) 312465 409379
RESCRET 22408 Total	\$ <u>553337.</u>	\$	\$	\$	\$	\$ <u>553a37.</u>

(1)	Explain below all adjustments made in Columns (e) and (f):
	·

ERS OF DINE ISLANDING

UTILITY PLANT ACCOUNTS 101 - 106

ACCT.	DESCRIPTION (b)	WATER (c)	WASTEWATER (d)	OTHER THAN REPORTING SYSTEMS (e)	TOTAL (f)
101 102 103 104 105	Plant Accounts: Utility Plant In Service Utility Plant Leased to Other Property Held for Future Use Utility Plant Purchased or Sold Construction Work in Progress Completed Construction Not Classified	\$	169314	\$	169314
	Total Utility Plant	\$	s <u>1115 708</u>	\$	s 1111625

UTILITY PLANT ACQUISITION ADJUSTMENTS ACCOUNTS 114 AND 115

Report each acquisition adjustment and related accumulated amortization separately. For any acquisition adjustments approved by the Commission, include the Order Number.

ACCT.	DESCRIPTION (b)	WATER (c)	WASTEWATER (d)	OTHER THAN REPORTING SYSTEMS (e)	TOTAL (f)
114	Acquisition Adjustment	\$	\$	\$	s_
Total P	Plant Acquisition Adjustments	\$	\$	\$	\$_ -
115	Accumulated Amortization	\$	\$	\$	\$
Total A	Accumulated Amortization	\$	\$	\$	s
Net Ac	equisition Adjustments	\$	\$	\$	s

ACCUMULATED DEPRECIATION (ACCT. 108) AND AMORTIZATION (ACCT. 110)

DESCRIPTION	WATER	WASTEWATER	OTHER THAN REPORTING SYSTEMS	TOTAL
(a)	(b)	(c)	(d)	(e)
ACCUMULATED DEPRECIATION				
Account 108				1
Balance first of year	\$	\$ 572491	\$	\$ 572491
Credit during year:				
Accruals charged to:				
Account 108.1 (1)	 \$	s 41946	\$	5 4194L
Account 108.2 (2)				
Account 108.3 (2)				
Other Accounts (specify):				
Salvage				
Other Credits (Specify):				
Total Credits	\$	s 41946	\$	s 41946
Debits during year:				
Book cost of plant retired				
Cost of Removal				
Other Debits (specify):				
Total Debits	\$	s 6-	s C	\$ -
Balance end of year	\$	\$_614437	\$	5 <u>614430</u>
ACCUMULATED AMORTIZATION			_	
Account 110			İ	
Balance first of year	s	s &	\$	s &
Credit during year:				
Accruals charged to:	1			
-	\$	\$	\$	\$
Account 110.2 (2)				
Other Accounts (specify):				
Total credits	\$	\$	s	\$
Debits during year:				
Book cost of plant retired				
Other debits (specify):				
Total Debits	\$	\$	\$	\$
Balance end of year	\$	\$	\$	\$ <u> </u>

- Account 108 for Class B utilities. (1)
- (2) (3) Not applicable for Class B utilities.
- Account 110 for Class B utilities.

EDS OF DINETSUOD INC

YEAR OF REPORT
December 31

REGULATORY COMMISSION EXPENSE AMORTIZATION OF RATE CASE EXPENSE (ACCOUNTS 666 AND 766)

	EXPENSE	CHARGED OFF DURING YEAR		
DESCRIPTION OF CASE (DOCKET NO.) (a)	INCURRED DURING YEAR (b)	ACCT. (d)	AMOUNT (e)	
	\$		\$	
Total	\$		s	

NONUTILITY PROPERTY (ACCOUNT 121)

Report separately each item of property with a book cost of \$25,000 or more included in Account 121.

Other Items may be grouped by classes of property.

DESCRIPTION (a)	BEGINNING YEAR (b)	ADDITIONS (c)	REDUCTIONS (d)	ENDING YEAR BALANCE (e)
	\$	\$	\$	\$
Total Nonutility Property	\$	\$	\$	s

SPECIAL DEPOSITS (ACCOUNTS 132 AND 133)

Report hereunder all special deposits carried in Accounts 132 and 133.

DESCRIPTION OF SPECIAL DEPOSITS (a)	YEAR END BOOK COST (b)
SPECIAL DEPOSITS (Account 132):	\$
Total Special Deposits	\$
OTHER SPECIAL DEPOSITS (Account 133):	\$
Total Other Special Deposits	s <u> </u>

UTILITY NAME: EDS OF DINE ICLOND INC

INVESTMENTS AND SPECIAL FUNDS ACCOUNTS 123 - 127

Report hereunder all investments and special funds carried in Accounts 123 through 127.

DESCRIPTION OF SECURITY OR SPECIAL FUND (a)	FACE OR PAR VALUE (b)	YEAR END BOOK COST (c)
INVESTMENT IN ASSOCIATED COMPANIES (Account 123):	\$	
Total Investment in Associated Companies		\$
UTILITY INVESTMENTS (Account 124):	\$	\$
Total Utility Investment		s <u> </u>
OTHER INVESTMENTS (Account 125):	\$	
Total Other Investment		\$
SPECIAL FUNDS (Class A Utilities: Accounts 126 and 127; Class B Utilities: A	\$	
Total Special Funds	·	s_ _

YEAR OF REPORT December 31,0014

ACCOUNTS AND NOTES RECEIVABLE - NET **ACCOUNTS 141 - 144**

Report hereunder all accounts and notes receivable included in Accounts 141, 142, and 144. Amounts included in Amounts included in Accounts 142 and 144 should be listed individually.

DESCRIPTION				TAL
(a)				(b)
CUSTOMER ACCOUNTS RECEIVABLE (Account 141):			1	
Water	₽-		1	
Wastewater	- 1	a 8301	1	
Other	-			
			2.5	20.
Total Customer Accounts Receivable			s <i>७८</i> ,	301
OTHER ACCOUNTS RECEIVABLE (Account 142):			ł	
	-₽-		1	
	- -			
	-		1	
Total Other Assessment Passinghla			•	
Total Other Accounts Receivable NOTES RECEIVABLE (Account 144):	_		Ъ	
NOTES RECEIVABLE (Account 144):	k		•	
	- *-		1	
	- 1		ł	
	-	7	1	
Total Notes Receivable			\$	
Total Accounts and Notes Receivable			\$ 283	301
ACCUMULATED PROVISION FOR				
UNCOLLECTIBLE ACCOUNTS (Account 143)			i	
Balance first of year	\$		1	
Add: Provision for uncollectibles for current year	_\$_	4131	1	
Collection of accounts previously written off	┨-		i	
Utility Accounts	┨_	1.0		
Others	┨		1	
			1	
	-		4	
Total Additions	s	4131	1	
Deduct accounts written off during year:	Ť	1101	1	
Utility Accounts			1	
Others			1	
	-		ì	
	1-			
Total accounts written off	6			
Total accounts written on	μ,		1	
Balance end of year			\$ 413	3 1
TOTAL ACCOUNTS AND MOTES DECENTABLE AND	т			
TOTAL ACCOUNTS AND NOTES RECEIVABLE - NE	1		१ <u> </u>	10

ACCOUNTS RECEIVABLE FROM ASSOCIATED COMPANIES ACCOUNT 145

Report each account receivable from associated companies separately.

DESCRIPTION	TOTAL
(a)	(b)
	\$
Total	\$\$

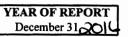
NOTES RECEIVABLE FROM ASSOCIATED COMPANIES ACCOUNT 146

Report each note receivable from associated companies separately.

DESCRIPTION	INTEREST RATE (b)	TOTAL
(a)	%\$ % % % %	(c)
Total	\$	

MISCELLANEOUS CURRENT AND ACCRUED ASSETS ACCOUNT 174

DESCRIPTION - Provide itemized listing (a)	BALANCE END OF YEAR (b)
	\$
Total Miscellaneous Current and Accrued Liabilities	s_



UNAMORTIZED DEBT DISCOUNT AND EXPENSE AND PREMIUM ON DEBT ACCOUNTS 181 AND 251

Report the net discount and expense or premium separately for each security issue.

DESCRIPTION (a)	AMOUNT WRITTEN OFF DURING YEAR (b)	YEAR END BALANCE (c)
UNAMORTIZED DEBT DISCOUNT AND EXPENSE (Account 181):	\$	\$
Total Unamortized Debt Discount and Expense	\$	s_ -
UNAMORTIZED PREMIUM ON DEBT (Account 251):	\$	\$
Total Unamortized Premium on Debt	\$	s

EXTRAORDINARY PROPERTY LOSSES ACCOUNT 182

Report each item separately.

DESCRIPTION	TOTAL	DESCRIPTION
(a)	(b)	(a)
Total Extraordinary Property Losses	\$ <u> </u>	straordinary Property Losses
Total Extraordinary Property Losses	5	traordinary Property Losses

MISCELLANEOUS DEFERRED DEBITS ACCOUNT 186

DESCRIPTION - Provide itemized listing (a)	AMOUNT WRITTEN OFF DURING YEAR (b)	YEAR END BALANCE (c)
DEFERRED RATE CASE EXPENSE (Class A Utilities: Account 186.1)	\$	\$
Total Deferred Rate Case Expense	\$	\$
OTHER DEFERRED DEBITS (Class A Utilities: Account 186.2): CAPITALIZED LEGAL ZATE COSE.	917.	\$ <u>83775</u>
Total Other Deferred Debits	\$	s <u>24692</u>
REGULATORY ASSETS (Class A Utilities: Account. 186.3):	\$	\$
Total Regulatory Assets	\$	\$
TOTAL MISCELLANEOUS DEFERRED DEBITS	\$	\$

YEAR OF REPORT
December 312616

CAPITAL STOCK ACCOUNTS 201 AND 204*

DESCRIPTION (a)	RATE (b)	TOTAL (c)
COMMON STOCK Par or stated value per share Shares authorized Shares issued and outstanding Total par value of stock issued Dividends declared per share for year	·10 %	5000 5000 5000 5000
PREFERRED STOCK Par or stated value per share Shares authorized Shares issued and outstanding Total par value of stock issued Dividends declared per share for year	% % %	\$

^{*} Account 204 not applicable for Class B utilities.

UTILITY NAME:

BONDS ACCOUNT 221

DESCRIPTION OF OBLIGATION (INCLUDING DATE OF ISSUE AND DATE OF MATURITY) (a)	ANNUAL RATE (b)	VTEREST FIXED OR VARIABLE * (c)	PRINCIPAL AMOUNT PER BALANCE SHEET (d)
	% % % % % % % %		\$
Total			8 N D

^{*} For variable rate obligations, provide the basis for the rate. (i.e., prime + 2%, etc.)

STATEMENT OF RETAINED EARNINGS

1. Dividends should be shown for each class and series of capital stock. Show amounts as dividends per share.

2. Show separately the state and federal income tax effect of items shown in Account No. 439.

ACCT. NO. (a)	DESCRIPTION (b)	AMOUNTS (c)
215	Unappropriated Retained Earnings:	\$ (325 788)
439	Balance Beginning of Year Changes to Account: Adjustments to Retained Earnings (requires Commission approval prior to use): Credits:	\$
	Total Credits:	\$
	Debits:	\$
	Total Debits:	\$
435	Balance Transferred from Income	\$ 30183
436	Appropriations of Retained Earnings:	
	Total Appropriations of Retained Earnings	s
437	Dividends Declared: Preferred Stock Dividends Declared	
438	Common Stock Dividends Declared	
	Total Dividends Declared	\$
215	Year end Balance	<u>(355971)</u>
214	Appropriated Retained Earnings (state balance and purpose of each appropriated amount at year end):	
214	Total Appropriated Retained Earnings	\$
Total Re	tained Earnings	s <u>(३55१ग।)</u>
Notes to	Statement of Retained Earnings:	

UTILITY NAME:

ADVANCES FROM ASSOCIATED COMPANIES ACCOUNT 223

Report each advance separately.

DESCRIPTION (a)	TOTAL (b)
	\$
Total	s

OTHER LONG-TERM DEBT ACCOUNT 224

	INTEREST		PRINCIPAL
DESCRIPTION OF OBLIGATION	ANNUAL	FIXED OR	AMOUNT PER
(INCLUDING DATE OF ISSUE AND DATE OF MATURITY)	RATE	VARIABLE *	BALANCE SHEET
(a)	(b)	(c)	(d)
	/%		\$
NOTE PAYABLE LEE COUNTY	8 %		312465
	%		
NOTE PAYABLE KRS LAND	<u> </u>		<u> 200000</u>
	<u>"</u>		
Duis and account	8 %		22408
DUE TO RESORT			2 4 700
DUE TO LAND	8 %		186971
000 10 000	%		1 -100 1
	\		
	%		
	%		
	%		
			0.000
Total			2 <u>191844</u>
			<u> </u>

^{*} For variable rate obligations, provide the basis for the rate. (i.e., prime + 2%, etc.)

NOTES PAYABLE ACCOUNTS 232 AND 234

	INTEREST		PRINCIPAL
DESCRIPTION OF OBLIGATION	ANNUAL	FIXED OR	AMOUNT PER
(INCLUDING DATE OF ISSUE AND DATE OF MATURITY)	RATE	VARIABLE *	BALANCE SHEET
(a)	(b)	(c)	(d)
NOTES PAYABLE (Account 232):	% % % % % % %		\$
Total Account 232			s
NOTES PAYABLE TO ASSOC. COMPANIES (Account 234):	%		\$
	%		
	%		
	1		
	1		
	1		
Total Account 234	.1		\$

^{*} For variable rate obligations, provide the basis for the rate. (i.e., prime + 2%, etc.)

ACCOUNTS PAYABLE TO ASSOCIATED COMPANIES ACCOUNT 233

Report each account payable separately.

DESCRIPTION (a)	TOTAL (b)
	\$
Total	s -0

ACCRUED INTEREST AND EXPENSE ACCOUNTS 237 AND 427

DESCRIPTION OF DEBIT (a) ACCOUNT NO. 237.1 - Accrued Interest on Long Term Debt LEE COUNTY UTILITY ARS LAND ADVANCE KES LAND	BALANCE BEGINNING OF YEAR (b)	1	AMOUNT (d) \$ 14760 16850	Interest Paid during Year (e) \$	BALANCE END OF YEAR (f)
Total Account 237.1	\$		\$ <u>44610</u>	\$ <u>44610</u>	\$
ACCOUNT NO. 237.2 - Accrued Interest on Other Liabilities Customer Deposits	\$	427	\$	\$	\$
Total Account 237.2	\$		s <u>44610</u>	s <u>44610</u>	\$
Total Account 237 (1)	\$		s <u>44610</u>	s <u>44610</u>	\$
INTEREST EXPENSED: Total accrual Account 237 Less Capitalized Interest Portion of AFUDC:		237	s -	(1) Must agree to F- Ending Balance (2) Must agree to F- Year Interest Exp	of Accrued Interest. 3 (c), Current
Net Interest Expensed to Account No. 427 (2)			s_44610_		

YEAR OF REPORT
December 31,2016

UTILITY NAME: EPS OF DINE ISLANDING

MISCELLANEOUS CURRENT AND ACCRUED LIABILITIES ACCOUNT 241

DESCRIPTION - Provide itemized listing (a)	BALANCE END OF YEAR (b)
	\$
Total Miscellaneous Current and Accrued Liabilities	2 N/O

ADVANCES FOR CONSTRUCTION

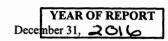
ACCOUNT 252

NAME OF PAYOR * (a)	BALANCE BEGINNING OF YEAR (b)	ACCT. DEBIT (c)	DEBITS AMOUNT (d)	CREDITS (e)	BALANCE END OF YEAR (f)
	\$		\$	\$	\$
Total	\$		\$	\$	2 <u>~ N/D</u>

^{*} Report advances separately by reporting group, designating water or wastewater in column (a).

OTHER DEFERRED CREDITS ACCOUNT 253

DESCRIPTION - Provide itemized listing (a)	AMOUNT WRITTEN OFF DURING YEAR (b)	YEAR END BALANCE (c)
REGULATORY LIABILITIES (Class A Utilities: Account 253.1):	\$	\$
Total Regulatory Liabilities	\$	\$
OTHER DEFERRED LIABILITIES (Class A Utilities: Account 253.2):	\$	\$
Total Other Deferred Liabilities	\$	\$
TOTAL OTHER DEFERRED CREDITS	\$	\$ _



CONTRIBUTIONS IN AID OF CONSTRUCTION ACCOUNT 271

DESCRIPTION (a)	WATER (W-7) (b)	WASTEWATER (S-7) (c)	W & WW OTHER THAN SYSTEM REPORTING (d)	TOTAL (e)
Balance first of year	\$	\$ <u>153099</u>	\$	\$ <u>153099</u>
Add credits during year:	\$	s 584 ゴ	\$	\$ <u>5845</u>
Less debit charged during the year	s	\$	\$	\$
Total Contribution In Aid of Construction	\$	\$ <u>158944</u>	\$	s <u>158944</u>

ACCUMULATED AMORTIZATION OF CONTRIBUTIONS IN AID OF CONSTRUCTION ACCOUNT 272

DESCRIPTION (a)	WATER (W-8(a)) (b)	WASTEWATER (S-8(a)) (c)	W & WW OTHER THAN SYSTEM REPORTING (d)	TOTAL (e)
Balance first of year	\$	138752	\$	§ 138752
Debits during the year:	\$	\$_3974_	\$	\$ 3974
Credits during the year	\$	\$	\$	\$
Total Accumulated Amortization of Contributions In Aid of Construction	\$	s 142726	\$	s <u>142726</u>

RECONCILIATION OF REPORTED NET INCOME WITH TAXABLE INCOME FOR FEDERAL INCOME TAXES (UTILITY OPERATIONS)

1 The reconciliation should include the same detail as furnished on Schedule M-1 of the federal tax return for the year.
The reconciliation shall be submitted even though there is no taxable income for the year.
Descriptions should clearly indicate the nature of each reconciling amount and show the computations of all tax accruals.

2 If the utility is a member of a group which files a consolidated federal tax return, reconcile reported net income with taxable net income as if a separate return were to be filed, indicating intercompany amounts to be eliminated in such consolidated return. State names of group members, tax assigned to each group member, and basis of allocation, assignments or sharing of the consolidated tax among the group members.

DESCRIPTION	REF. NO.	AMOUNT
(a)	(b)	(c)
Net income for the year	F-3(c)	(<u>30182</u>)
Reconciling items for the year:		
Taxable income not reported on books:		
connection rees		5848
Deductions recorded on books not deducted for return:		
DEDRECTATION NOT ON DETUM	***	<u>6550</u>
	· · · · · · · · · · · · · · · · · · ·	
Income recorded on books not included in return:		
	10. 10. 10.	
Deduction on return not charged against book income:		
AMORTIZATION OF CIAC	T	(3974)
	4	
Federal tax net income		s (21758)
Computation of tax :		

WATER

OPERATING

SECTION

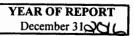
Note:

This utility is a wastewater only service; therefore, Pages W-1 through W-14 have been omitted from this report.

WASTEWATER OPERATION SECTION

UTILITY NAME:

ERS OF PINE ISOMO INC



WASTEWATER LISTING OF SYSTEM GROUPS

List below the name of each reporting system and its certificate number. Those system are the same tariff should be assigned a group number. Each individual system with should be assigned its own group number. The wastewater financial schedules (S-2 through S-10) should be filed for the group. The wastewater engineering schedules (S-11 and S-12) must be filed for each system All of the following wastewater pages (S-2 through S-12) should be completed for each system.	which has not been consol o in total. m in the group.	nsolidated idated
SYSTEM NAME / COUNTY	CERTIFICATE NUMBER	GROUP NUMBER
ENVIRONMENTAL PROTECTION SYSTEMS	206-1	1
OF PINE ISLAND INC		
		4

HT	TT.	IT	v	N	A	ME:	
\mathbf{v}	ıŁ	11	1	17	А	WIE:	

EDS OF PINE ISLAND INC

YEAR	OF	REP	ORT
Dece	mbe	r 316	1016

SYSTEM NAME / COUNTY:

LE	_		
	_		
	1		

SCHEDULE OF YEAR END WASTEWATER RATE BASE

ACCT. NO. (a)	ACCOUNT NAME (b)	REFERENCE PAGE (c)	WASTEWATER UTILITY (d)
101	Utility Plant In Service	S-4(a)	1111605
	Less: Nonused and Useful Plant (1)	```	169314 (614437)
108	Accumulated Depreciation	S-6(b)	(614437)
110	Accumulated Amortization		
271	Contributions In Aid of Construction	S-7	158944
252	Advances for Construction	F-20	
	Subtotal		s 168930
272	Add: Accumulated Amortization of Contributions in Aid of Construction	S-8(a)	s 142726
	Subtotal		\$ 142726 \$ 311656
	Plus or Minus:		
114	Acquisition Adjustments (2)	F-7	
115	Accumulated Amortization of Acquisition Adjustments (2)	F-7	
	Working Capital Allowance (3)		23903
	Other (Specify):		
	WASTEWATER RATE BASE		s <u>335<i>5</i>59</u>
	WASTEWATER OPERATING INCOME	S-3	s 11862
ACI	HEVED RATE OF RETURN (Wastewater Operating Income / Wastew	vater Rate Base)	. 035350

NOTES: (1) Estimate based on the methodology used in the last rate proceeding.

(2) Include only those Acquisition Adjustments that have been approved by the Commission.

(3) Calculation consistent with last rate proceeding.

In absence of a rate proceeding, Class A utilities will use the Balance Sheet Method and Class B Utilities will use the One-eighth Operating and Maintenance Expense Method.

UTII	JTY.	NA	ME:

ERS OF DINE TOLOND INC

YEAR O	F REP	ORT
Decem	ber 31,	2016

SYSTEM NAME / COUNTY:

•	~	E_		
	-	-		

WASTEWATER OPERATING STATEMENT

ACCT. NO. (a)	ACCOUNT NAME (b)	REFERENCE PAGE (c)	WASTEWATER UTILITY (d)
400 530	LITY OPERATING INCOME Operating Revenues Less: Guaranteed Revenue (and AFPI)	S-9(a) S-9(a)	\$ 259011
	Net Operating Revenues		\$ 259011
401	Operating Expenses	S-10(a)	\$ 191225
403	Depreciation Expense Less: Amortization of CIAC	S-6(a) S-8(a)	41946
	Not Depreciation Evpense		
406	Net Depreciation Expense Amortization of Utility Plant Acquisition Adjustment	F-7	\$ 37972
407	Amortization Expense (Other than CIAC)	F-8	
408.10 408.11 408.12 408.13	Taxes Other Than Income Utility Regulatory Assessment Fee Property Taxes Payroll Taxes Other Taxes and Licenses		11656 6096 200
408	Total Taxes Other Than Income		\$ 17953
409.1	Income Taxes		
410.10	Deferred Federal Income Taxes		
410.11	Deferred State Income Taxes		4****
411.10	Provision for Deferred Income Taxes - Credit		
412.10	Investment Tax Credits Deferred to Future Periods		
412.11	Investment Tax Credits Restored to Operating Income Utility Operating Expenses		s २५गा <u></u> 49
	Utility Operating Income		\$ 11862
	Add Back:		
530	Guaranteed Revenue (and AFPI)	S-9(a)	
413	Income From Utility Plant Leased to Others		
414	Gains (losses) From Disposition of Utility Property		
420	Allowance for Funds Used During Construction		
	Total Utility Operating Income		\$_11862_

YEAR	OF I	REPORT	
Dece	mber	310001	

UTIL	TTV	NA	ME
UIII	11 I I	IN A	WILL

EPS OF PINE IS ODD JENC

SYSTEM NAME / COUNTY: LEE

WASTEWATER UTILITY PLANT ACCOUNTS

ACCT.		PREVIOUS	TEANT ACCOUNT	T	CURRENT
NO.	ACCOUNT NAME	YEAR	ADDITIONS	RETIREMENTS	YEAR
(a)	(b)	(c)	(d)	(e)	(f)
351	Organization	\$	\$	\$	\$
352	Franchises				
353	Land and Land Rights				
354	Structures and Improvements				
355	Power Generation Equipment				
360	Collection Sewers - Force	56959			56959
361	Collection Sewers - Gravity	121608			56959
362	Special Collecting Structures				
363	Services to Customers	7920			7920
364	Flow Measuring Devices				
365	Flow Measuring Installations				
366	Reuse Services				
367	Reuse Meters and Meter Installations				
370	Receiving Wells	161475			161475
371	Pumping Equipment	20705			20705
374	Reuse Distribution Reservoirs				
375	Reuse Transmission and				
	Distribution System				
380	Treatment and Disposal Equipment				
381	Plant Sewers				
382	Outfall Sewer Lines				
389	Other Plant Miscellaneous Equipment	559036	4676		563712
390	Office Furniture and Equipment	9932			9932
391	Transportation Equipment				-
392	Stores Equipment				
393	Tools, Shop and Garage Equipment				
394	Laboratory Equipment				
395	Power Operated Equipment				
396	Communication Equipment				
397	Miscellaneous Equipment				
398	Other Tangible Plant				
	Total Wastewater Plant	937635	\$ 4676	\$	s <u>942311</u>

NOTE: Any adjustments made to reclassify property from one account to another must be footnoted.

UTILITY NAME:

EDS OF DINC ISLANDING

SYSTEM NAME / COUNTY : LEE

WASTEWATER UTILITY PLANT MATRIX

			WASTEWATER	R UTILITY PLANT	I MATRIX			
		.1	.2	.3	.4	.5	.6	.7
						RECLAIMED	RECLAIMED	
ACCT.	ACCOUNT NAME	INTANGIBLE	COLLECTION	SYSTEM	TREATMENT	WASTEWATER	WASTEWATER	GENERAL
NO.		PLANT	PLANT	PUMPING	AND	TREATMENT -	DISTRIBUTION	PLANT
			i	PLANT	DISPOSAL	PLANT	PLANT	,
(a)	(b)	(g)	(h)	(i)	(i)	(i)	Ü	(k)
351	Organization	\$	\$	\$	\$	\$	8	\$
352	Franchises							
353	Land and Land Rights							
354	Structures and Improvements							
355	Power Generation Equipment							
360	Collection Sewers - Force		56954					
361	Collection Sewers - Gravity		56954					
362	Special Collecting Structures							
363	Services to Customers		7920					
364	Flow Measuring Devices							
365	Flow Measuring Installations							
366	Reuse Services							
367	Reuse Meters and Meter Installations							
370	Receiving Wells			161475				
371	Pumping Equipment			20705				
374	Reuse Distribution Reservoirs							
375	Reuse Transmission and							
	Distribution System							
380	Treatment and Disposal Equipment							
381	Plant Sewers							
382	Outfall Sewer Lines							
389	Other Plant Miscellaneous Equipment				563712			
390	Office Furniture and Equipment							9932
391	Transportation Equipment							
392	Stores Equipment							
393	Tools, Shop and Garage Equipment							
394	Laboratory Equipment							
395	Power Operated Equipment							
396	Communication Equipment							
397	Miscellaneous Equipment							
398	Other Tangible Plant							
	Total Wastewater Plant	\$	s_186489	182180	56371Z	\$	\$	<u>9932</u>
L			L				1	

NOTE: Any adjustments made to reclassify property from one account to another must be footnoted.

S-4(b) GROUP ____

UTILITY NAME:	UTIL	ITY	NAI	ME:
---------------	------	-----	-----	-----

ERS OF DINE	TSLOODING
-------------	-----------

YEAR	OF	REP	ORT	_
Dece	mbe	r 31	251	(_

SYSTEM NAME / COUNTY:

\	
1 1 5 C	

BASIS FOR WASTEWATER DEPRECIATION CHARGES

ACCT. NO. (a)	ACCOUNT NAME (b)	AVERAGE SERVICE LIFE IN YEARS (c)	AVERAGE NET SALVAGE IN PERCENT (d)	DEPRECIATION RATE APPLIED IN PERCENT (100% - D) / C (e)
354	Structures and Improvements		(4)	(6)
355	Power Generation Equipment			*******
360	Collection Sewers - Force	27		3.7
361	Collection Sewers - Gravity	40		35
362	Special Collecting Structures		1100-701-7	
363	Services to Customers	35		2.85
364	Flow Measuring Devices			
365	Flow Measuring Installations			
366	Reuse Services	.,		The state of the s
367	Reuse Meters and Meter Installations			
370	Receiving Wells	83		4.5
371	Pumping Equipment	18		5.56
375	Reuse Transmission and			
	Distribution System	1		
380	Treatment and Disposal Equipment			
381	Plant Sewers			
382	Outfall Sewer Lines			
389	Other Plant Miscellaneous Equipment	20		5.0
390	Office Furniture and Equipment	9		16-67
391	Transportation Equipment			
392	Stores Equipment			
393	Tools, Shop and Garage Equipment			
394	Laboratory Equipment			
395	Power Operated Equipment			
396	Communication Equipment			
397	Miscellaneous Equipment			
398	Other Tangible Plant			
Wastewa	ter Plant Composite Depreciation Rate *	_NIA		NIP

^{*} If depreciation rates prescribed by this Commission are on a total composite basis, entries should be made on this line only.

TIMEST TOTAL	BIABATI.
UTILITY	NAME:

CRS OF PINETELOOD INC

YEAR OF REPORT	
December 31,00	L

SYSTEM NAME / COUNTY :	 LEE	

ANALYSIS OF ENTRIES IN WASTEWATER ACCUMULATED DEPRECIATION

ACCT. NO.	ACCOUNT NAME	BALANCE AT BEGINNING OF YEAR	ACCRUALS	OTHER CREDITS *	TOTAL CREDITS (d+e)
(a)	(b)	(c)	(d)	(e)	(f)
354	Structures and Improvements	\$	§	\$	§
355	Power Generation Equipment				
360	Collection Sewers - Force	48431	3108		2108
361	Collection Sewers - Gravity	113031	3040		3040
362	Special Collecting Structures				
363	Services to Customers	7726	194		194
364	Flow Measuring Devices				
365	Flow Measuring Installations				
366	Reuse Services				
367	Reuse Meters and Meter Installations				
370	Receiving Wells	78881	7266		7266
371	Pumping Equipment	2710	1152		1152
375	Reuse Transmission and				
	Distribution System				
380	Treatment and Disposal Equipment				
381	Plant Sewers				
382	Outfall Sewer Lines				
389	Other Plant Miscellaneous Equipment	311780	28186		28186
390	Office Furniture and Equipment	9932			
391	Transportation Equipment				
392	Stores Equipment				
393	Tools, Shop and Garage Equipment				
394	Laboratory Equipment				
395	Power Operated Equipment				
396	Communication Equipment				
397	Miscellaneous Equipment				
398	Other Tangible Plant				
Total De	epreciable Wastewater Plant in Service	572491	<u> 41946</u>	\$	s <u>4194C</u>

* Specify nature of transaction.
Use () to denote reversal entries.

S-6(a) GROUP ____

YEAR (OF F	REP	ORT	1
Decen	nber	31,5	201	d

UTII	ITY	NA	ME:
------	-----	----	-----

EPS OF PINC ISLAND INC

SYSTEM NAME / COUNTY :	LEE
------------------------	-----

ANALYSIS OF ENTRIES IN WASTEWATER ACCUMULATED DEPRECIATION

	ANALYSIS OF EN	TIMES II WASI	I			
ACCT.		PLANT	SALVAGE AND	COST OF REMOVAL	TOTAL	BALANCE AT
NO.	ACCOUNT NAME	RETIRED	INSURANCE	AND OTHER	CHARGES	END OF YEAR
NO.	ACCOUNT NAME	KETIKED	INDOMENCE	CHARGES	(g-h+i)	(c+f-j)
(a)	(b)	(g)	(h)	(i)	(j)	(k)
354	Structures and Improvements	\$	\$	\$	\$	\$
355	Power Generation Equipment					
360	Collection Sewers - Force					50539
361	Collection Sewers - Gravity					116071
362	Special Collecting Structures					
363	Services to Customers					7920
364	Flow Measuring Devices					
365	Flow Measuring Installations			404		
366	Reuse Services					
367	Reuse Meters and Meter Installations				***************************************	
370	Receiving Wells					86147
371	Pumping Equipment					3862
375	Reuse Transmission and					
	Distribution System			1		
380	Treatment and Disposal Equipment					
381	Plant Sewers					
382	Outfall Sewer Lines					
389	Other Plant Miscellaneous Equipment				4	339966
390	Office Furniture and Equipment					9932
391	Transportation Equipment					
392	Stores Equipment					
393	Tools, Shop and Garage Equipment					
394	Laboratory Equipment					
395	Power Operated Equipment					
396	Communication Equipment					
397	Miscellaneous Equipment					
398	Other Tangible Plant					
Total D	epreciable Wastewater Plant in Service	\$	\$	\$	\$	s <u>614437</u> .

^{*} Specify nature of transaction.
Use () to denote reversal entries.

UTILITY NAME:	EDS OF DINE TSIDOD T	ne_	YEAR OF REPORT December 31, 20)
SYSTEM NAME / COUNTY:		-	
	CONTRIBUTIONS IN AID OF CONS ACCOUNT 271	TRUCTION	
	DESCRIPTION (a)	REFERENCE (b)	WASTEWATER (c)
Balance first of year			s <u>153699</u>
Add credits during year: Contributions receive Main Extension and	ed from Capacity, Customer Connection Charges	S-8(a)	5 <u>845</u>
Contributions receive	ed from Developer or hts in cash or property	S-8(b)	
Total Credits			\$ 5845
Less debits charged during the year must be expla			\$
Total Contributions In Aid of Co	onstruction		s <u>158944.</u>
Explain all debits charged to Acc	count 271 during the year below:		

S-7 GROUP ____

..1.

UTILITY NAME:	FRS OF PINE ISLAND THE	YEAR OF REPORT December 31
SYSTEM NAME / COUNTY:	LEE	

WASTEWATER CIAC SCHEDULE "A"

ADDITIONS TO CONTRIBUTIONS IN AID OF CONSTRUCTION RECEIVED FROM CAPACITY, MAIN EXTENSION AND CUSTOMER CONNECTION CHARGES RECEIVED DURING THE YEAR

DESCRIPTION OF CHARGE (a)	NUMBER OF CONNECTIONS (b)	CHARGE PER CONNECTION (c)	AMOUNT (d)
		\$	\$
Total Credits			\$ <u> </u>

ACCUMULATED AMORTIZATION OF WASTEWATER CONTRIBUTIONS IN AID OF CONSTRUCTION

DESCRIPTION (a)	WASTEWATER (b)
Balance first of year	138752
Debits during the year: Accruals charged to Account 272 Other debits (specify):	\$ <u>3974</u>
Total debits	\$ 3974
Credits during the year (specify):	\$
Total credits	\$
Balance end of year	s <u>142726</u>

S-8(a)	
GROUP	

IJ	TII	ITY	NA	ME:
U	114		117	LVIA

EP.	SO	FD	Ne	ZZ	lanc	MK

YEAR OF REPORT
December 31,201

SYSTEM NAME / COUNTY:

F	C			

WASTEWATER CIAC SCHEDULE "B"

ADDITIONS TO CONTRIBUTIONS IN AID OF CONSTRUCTION RECEIVED FROM ALL DEVELOPERS OR CONTRACTORS AGREEMENTS WHICH CASH OR PROPERTY WAS RECEIVED DURING THE YEAR

DESCRIPTION (a)	INDICATE CASH OR PROPERTY (b)	AMOUNT (c)
		\$
Total Credits		s

S-8(b) GROUP _____

TITTI	ITV	NAME:
		TATAL DI

FDS OF	- PINC	ISLAND	INC
--------	--------	--------	------------

YEAR	OF	REPORT	
Dece	mbe	r 3120	يا

SYSTEM NAME / COUNTY:

A		
LEC		

WASTEWATER OPERATING REVENUE

ACCT.	DESCRIPTION (b)	BEGINNING YEAR NO. CUSTOMERS * (c)	YEAR END NUMBER OF CUSTOMERS * (d)	AMOUNTS (e)	
(a)	WASTEWATER SALES		(-)		
	Flat Rate Revenues:				
521.1	Residential Revenues			\$	
521.2	Commercial Revenues				
521.3	Industrial Revenues				
521.4	Revenues From Public Authorities				
521.5	Multiple Family Dwelling Revenues				
521.6	Other Revenues				
521	Total Flat Rate Revenues			\$	
	Measured Revenues:			1	
522.1	Residential Revenues	465	470	<u> </u>	
522.2	Commercial Revenues			4993	
522.3	Industrial Revenues				
522.4	Revenues From Public Authorities				
522.5	Multiple Family Dwelling Revenues				
522	Total Measured Revenues			8 a 5457L	
523	Revenues From Public Authorities				
524	Revenues From Other Systems				
525	Interdepartmental Revenues				
	Total Wastewater Sales			s <u>254596</u>	
	OTHER WASTEWATER REVENUES				
530	Guaranteed Revenues			\$ 4435	
531	Sale of Sludge				
532	Forfeited Discounts				
534	Rents From Wastewater Property				
535					
536					
	(Including Allowance for Funds Prudent	ly Invested or AFPI)			
	Total Other Wastewater Revenues				

^{*} Customer is defined by Rule 25-30.210(1), Florida Administrative Code.

FRS BE DINE TELLINDIN	YC_
-----------------------	-----

YEAR OF REPORT
December 31

SYSTEM NAME / COUNTY:

LEFE		 	

WASTEWATER OPERATING REVENUE

ACCT. NO.	DESCRIPTION	BEGINNING YEAR NO. CUSTOMERS *	YEAR END NUMBER OF CUSTOMERS *	AMOUNTS
(a)	(b)	(c)	(d)	(e)
	RECLAIMED WATER SALES			
Ì	Flat Rate Reuse Revenues:			
540.1	Residential Reuse Revenues			\$
540.2	Commercial Reuse Revenues			
540.3	Industrial Reuse Revenues			
540.4	Reuse Revenues From			1
	Public Authorities			NA
540.5	Other Revenues			•
540	Total Flat Rate Reuse Revenues			\$
	Measured Reuse Revenues:			
541.1	Residential Reuse Revenues		İ	
541.2	Commercial Reuse Revenues			
541.3	Industrial Reuse Revenues			
541.4	Reuse Revenues From			NII
	Public Authorities			
541	Total Measured Reuse Revenues			\$
544	Reuse Revenues From Other Systems			
	Total Reclaimed Water Sales			\$
	Total Wastewater Operating Revenues		r	s_NID

^{*} Customer is defined by Rule 25-30.210(1), Florida Administrative Code.

YEAR OF REPORT
December 31

UTILITY NAME:

ERS OF PINE ISLAND INC

SYSTEM NAME / COUNTY: LEE

WASTEWATER UTILITY EXPENSE ACCOUNT MATRIX

	WASTEWATER UTILITY EXPENSE ACCOUNT MATRIX							
			.1	.2	.3	.4	.5	.6
ACCT. NO.	ACCOUNT NAME	CURRENT YEAR	COLLECTION EXPENSES- OPERATIONS	COLLECTION EXPENSES- MAINTENANCE	PUMPING EXPENSES - OPERATIONS	PUMPING EXPENSES - MAINTENANCE	TREATMENT & DISPOSAL EXPENSES - OPERATIONS	TREATMENT & DISPOSAL EXPENSES - MAINTENANCE
(a)	(b)	(c)	(d)	(e)	(f)	(g)	(h)	(i)
701	Salaries and Wages - Employees	3	8	\$	\$	\$	S	8
703	Salaries and Wages - Officers,							
	Directors and Majority Stockholders	78413	15000	i i	<u>a4a01</u>			Í
704	Employee Pensions and Benefits							
710	Purchased Sewage Treatment	50801					50801	
711	Sludge Removal Expense							
715	Purchased Power	3085					3005	
716	Fuel for Power Purchased							
718	Chemicals							
720	Materials and Supplies							
731	Contractual Services-Engineering							
732	Contractual Services - Accounting	9600						
733	Contractual Services - Legal	705						
734	Contractual Services - Mgt. Fees							
735	Contractual Services - Testing							
736	Contractual Services - Other	8382		3465				
741	Rental of Building/Real Property	8382						
742	Rental of Equipment							
750	Transportation Expenses	213						
756	Insurance - Vehicle							
757	Insurance - General Liability	684						
758	Insurance - Workman's Comp.	1310						
759	Insurance - Other							
760	Advertising Expense							
766	Regulatory Commission Expenses							
	- Amortization of Rate Case Expense							
767	Regulatory Commission ExpOther							
770	Bad Debt Expense							
775	Miscellaneous Expenses	34567						
То	tal Wastewater Utility Expenses	191225	s <u>15000</u>	s <u>3465</u>	8400J	\$	53886	s

YEAR	OF	RE	POR'	Ī
Dece	mbe	r 31	20	4

UTIL	ITY	NA	ME:
UII		1 723	

EPS OF PINE IRLAND INC

SYSTEM NAME / COUNTY:	LFE	
-----------------------	-----	--

WASTEWATER UTILITY EXPENSE ACCOUNT MATRIX

	WASTEWATER UTILITY EXPENSE ACCOUNT MATRIX								
		.7	.8	.9	.10	.11	.12		
				RECLAIMED	RECLAIMED	RECLAIMED	RECLAIMED		
1 1				WATER	WATER	WATER	WATER		
ACCT.		CUSTOMER	ADMIN. &	TREATMENT	TREATMENT	DISTRIBUTION	DISTRIBUTION		
NO.	ACCOUNT NAME	ACCOUNTS	GENERAL	EXPENSES-	EXPENSES-	EXPENSES-	EXPENSES-		
1		EXPENSE	EXPENSES	OPERATIONS	MAINTENANCE	OPERATIONS	MAINTENANCE		
(a)	(b)	(j)	(k)	(1)	(m)	(n)	(0)		
701	Salaries and Wages - Employees	\$	39206	\$	\$	\$	\$		
703	Salaries and Wages - Officers,								
	Directors and Majority Stockholders								
704	Employee Pensions and Benefits								
710	Purchased Sewage Treatment								
711	Sludge Removal Expense								
715	Purchased Power								
716	Fuel for Power Purchased								
718	Chemicals								
720	Materials and Supplies								
731	Contractual Services-Engineering						1100		
732	Contractual Services - Accounting		9600				VIII.		
733	Contractual Services - Legal		705						
734	Contractual Services - Mgt. Fees								
735	Contractual Services - Testing								
736	Contractual Services - Other								
741	Rental of Building/Real Property		8392						
742	Rental of Equipment								
750	Transportation Expenses		213						
756	Insurance - Vehicle								
757	Insurance - General Liability		684	V-94-1					
758	Insurance - Workman's Comp.		1310	, , , , , , , , , , , , , , , , , , , ,					
759	Insurance - Other								
760	Advertising Expense								
766	Regulatory Commission Expenses								
	- Amortization of Rate Case Expense								
767	Regulatory Commission ExpOther								
770	Bad Debt Expense								
775	Miscellaneous Expenses		34567						
To	stal Wastewater Utility Expenses	\$		\$		4	\$		
	nai wasiewatei Othity Expenses	7	s 94667·				P		

S-10(b) GROUP

UTIL	ÆΥ	NA	ME:

ERS OF DINE TOLAND INC

YEAR	OF	REPO	RT
Dece	mbe	r 31, 🔾	516

SYSTEM NAME / COUNTY:

LEE

CALCULATION OF THE WASTEWATER SYSTEM METER EQUIVALENTS

WATER METER SIZE (a)	TYPE OF WATER METER (b)	EQUIVALENT FACTOR (c)	NUMBER OF WATER METERS (d)	TOTAL NUMBER OF METER EQUIVALENTS (c x d) (e)
A 11 D - 1 1 4		1.0		
All Resident		1.0		
5/8"	Displacement	1.0	469	469
3/4"	Displacement	1.5		
1"	Displacement	2.5		
1 1/2"	Displacement or Turbine	5.0		5
2"	Displacement, Compound or Turbine	8.0		
3"	Displacement	15.0		
3"	Compound	16.0		
3"	Turbine	17.5		
4"	Displacement or Compound	25.0		
4"	Turbine	30.0		
6"	Displacement or Compound	50.0		
6"	Turbine	62.5		
8"	Compound	80.0		
8"	Turbine	90.0		
10"	Compound	115.0	*****	
10"	Turbine	145.0		
12"	Turbine	215.0		
	Total Wastewater System Meter Equivale	ents		474.

CALCULATION OF THE WASTEWATER SYSTEM EQUIVALENT RESIDENTIAL CONNECTIONS

Provide a calculation used to determine the value of one wastewater equivalent residential connection (ERC). Use one of the following methods:

- (a) If actual flow data are available from the preceding 12 months, divide the total annual single family residence (SFR) gallons sold by the average number of single family residence customers for the same period and divide the result by 365 days.
- (b) If no historical flow data are available, use:

ERC = (Total SFR gallons treated (Omit 000) / 365 days / 280 gallons per day)

For wastewater only utilities:

Subtract all general use and other non residential customer gallons from the total gallons treated.

Divide the remainder (SFR customers) by 365 days to reveal single family residence customer gallons per day.

NOTE: Total gallons treated includes both treated and purchased treatment.

ERC Calculation:		
	S-11	

SYSTEM

I	TIT	ITV	NA	ME.

FRS OF PINCIPAGNO INC

YEAR OF REPORT

December 31

SYSTEM NAME / COUNTY:

1 4	~
\ J 1	

WASTEWATER TREATMENT PLANT INFORMATION

Provide a separate sheet for each wastewater treatment facility

Permitted Capacity	As-all-as-as-as-as-as-as-as-as-as-as-as-as-as-		
Basis of Permit Capacity (1)			
Manufacturer			
Type (2)			
Hydraulic Capacity		4000	
Average Daily Flow			
Total Gallons of Wastewater Treated	9 810000		
Method of Effluent Disposal			

- (1) Basis of permitted capacity as stated on the Florida DEP WWTP Operating Permit (i.e. average annual daily flow, etc.)
- (2) Contact stabilization, advanced treatment, etc.

PURCHASE Wastewater That ment from LEE County - UTILITIES

S-12	
GROUP	
SYSTEM	

1	IT	11	ΙT	v	N	A	M	E:
•	, ,	4-	,, ,		1.4			٠.

ERS OF PINE ISLAND INC

YEAR OF REPORT	
December 3128	

SYSTEM NAME / COUNTY:

1 ~ .	~	
LE		

OTHER WASTEWATER SYSTEM INFORMATION

Furnish information below for each system. A separate page should be supplied where necessary.
1. Present number of ERCs* now being served PULCHASC WASTCWATCH W/ CAPACITY. 2. Maximum number of ERCs* which can be served FOL ENTIRE BULLO OUT
4. Future connection capacity (in ERCs*) upon service area buildout PULDIAGE WASTEWARE WESTEWARE
7. If the utility uses reuse as a means of effluent disposal, attach a list of the reuse end users and the amount of reuse provided to each, if known. 8. If the utility does not engage in reuse, has a reuse feasibility study been completed?
9. Has the utility been required by the DEP or water management district to implement reuse? If so, what are the utility's plans to comply with this requirement?
10. When did the company last file a capacity analysis report with the DEP? 11. If the present system does not meet the requirements of DEP rules: a. Attach a description of the plant upgrade necessary to meet the DEP rules. b. Have these plans been approved by DEP? c. When will construction begin? d. Attach plans for funding the required upgrading. e. Is this system under any Consent Order with DEP?

* An ERC is determined based on the calculation on S-11.

S-13 GROUP _____ SYSTEM _____

Reconciliation of Revenue to Regulatory Assessment Fee Revenue

Wastewater Operations Class A & B

Company: EPS OF PINE ISLAND INC

For the Year Ended December 31, 2016

(a)	(b)	(c)	(d)
	Gross Wastewater	Gross Wastewater	
A	Revenues Per	Revenues Per	Difference
Accounts	Sch. S-9	RAF Return	(b) - (c)
Gross Revenue:			
Total Flat-Rate Revenues (521.1 - 521.6)	s	s	s
Total Flat-Rate Revenues (321.1 - 321.0)		5	Ψ
Total Measured Revenues (522.1 - 522.5)	254576	0254576	
(,			
Revenues from Public Authorities (523)			
Revenues from Other Systems (524)			
Interdepartmental Revenues (525)			
- 101 W			
Total Other Wastewater Revenues (530 - 536)	4405	4435	THE PERSON NAMED IN COLUMN 1
B. 1 1 W 0. 1 (640.1 644)			
Reclaimed Water Sales (540.1 - 544)			
Total Wastewater Operating Revenue	\$ 259011	\$ 259011	\$
I ESS. Evmanos for Durch and Westernator			
LESS: Expense for Purchased Wastewater from FPSC-Regulated Utility		·	
nom FFSC-Regulated Othery			
NAW A AND A D	6	0 2	•
Net Wastewater Operating Revenues	\$ 259011	\$ 259011.	\$

Ex	olan	ation	s:

Instructions

For the current year, reconcile the gross wastewater revenues reported on Schedule S-9 with the gross wastewater revenues reported on the company's regulatory assessment fee return. Explain any differences reported in column (d).