First half of the year with old owner

CLASS "C"

WATER AND/OR WASTEWATER UTILITIES

(Gross Revenue of Less Than \$200,000 Each)

ANNUAL REPORT

OF

Joe Hazellief - The Vantage Development Corporation Exact Legal Name of Respondent

> SU 877-22-AR Certificate Number(s)

Submitted To The STATE OF FLORIDA

PUBLIC SERVICE COMMISSION

FOR THE

OFFICIAL COPY Public Service Contratiston Do Not Remove From This Car

YEAR ENDED JUNE 30, 2022

Form PSC/AFD 006-W (Rev. 12/99)

GENERAL INSTRUCTIONS

- Prepare this report in conformity with the 1996 National Association of Regulatory 1. Utility Commissioners (NARUC) Uniform System of Accounts for Water and Wastewater Utilities as adopted by Rule 25-30.115 (1), Florida Administrative Code. Interpret all accounting words and phrases in accordance with the Uniform System 2. of Accounts (USOA). Commission Rules and the definitions on next page. 3. Complete each question fully and accurately, even if it has been answered in a previous annual report. Enter the word "None" where it truly and completely states the fact. For any question, section, or page which is not applicable to the respondent enter 4. the words "Not Applicable." Do not omit any pages. 5. Where dates are called for, the month and day should be stated as well as the year. All schedules requiring dollar entries should be rounded to the nearest dollar. 6. 7. Complete this report by means which result in a permanent record. You may use permanent ink or a typewriter. Do not use a pencil. If there is not enough room on any schedule, an additional page or pages may be 8. added provided the format of the added schedule matches the format of the schedule in the report. Additional pages should reference the appropriate schedules, state the name of the utility, and state the year of the report. 9. If it is necessary or desirable to insert additional statements for the purpose of further explanation of schedules, such statements should be made at the bottom of the page or on an additional page. Any additional pages should state the name of the utility and the year of the report, and reference the appropriate schedule. The utility shall file the original and two copies of the report with the Commission at 10. the address below, and keep a copy for itself. Pursuant to Rule 25-30.110 (3), Florida Administrative Code, the utility must submit the report by March 31 for the preceeding year ending December 31. Florida Public Service Commission Division of Accounting and Finance 2540 Shumard Oak Boulevard Tallahassee, Florida 32399-0850 11. Pursuant to Rule 25-30.110 (7) (a), Florida Administrative Code, any utility that fails to file its annual report or extension on or before March 31, or within the time specified by any extension approved in writing by the Division of Accounting and Finance, shall be
 - subject to a penalty. The penalty shall be based on the number of calendar days elapsed from March 31, or from an approved extended filing date, until the date of filing. The date of filing shall be included in the days elapsed.

i.

ADVANCES FOR CONSTRUCTION - This account shall include advances by or in behalf of customers for construction which are to be refunded either wholly or in part. (USOA)

ALLOWANCE FOR FUNDS USED DURING CONSTRUCTION (AFUDC) - This account shall include concurrent credits for allowance for funds used during construction based upon the net cost of funds used for construction purposes and a reasonable rate upon other funds when so used. Appropriate regulatory approval shall be obtained for "a reasonable rate". (USOA)

AMORTIZATION - The gradual extinguishment of an amount in an account by distributing such amount over a fixed period, over the life of the asset or liability to which it applies, or over the period during which it is anticipated the benefit will be realized. (USOA)

CONTRIBUTIONS IN AID OF CONSTRUCTION (CIAC) - Any amount or item of money, services, or property received by a utility, from any person or governmental agency, any portion of which is provided at no cost to the utility, which represents an addition or transfer to the capital of the utility, and which is utilized to offset the acquisition, improvement, or construction costs of the utility's property, facilities, or equipment used to provide utility services to the public. (Section 367.021 (3), Florida Statutes)

CONSTRUCTION WORK IN PROGRESS (CWIP) - This account shall include the cost of water or wastewater plant in process of construction, but not yet ready for services. (USOA)

DEPRECIATION - The loss in service value not restored by current maintenance, incurred in connection with the consumption or prospective retirement of utility plant in the course of service from causes which are known to be in the current operation and against which the utility is not protected by insurance. (Rule 25-30.140 (i), Florida Administrative Code)

EFFLUENT REUSE - The use of wastewater after the treatment process, generally for reuse as irrigation water or for in plant use. (Section 367.021 (6), Florida Statutes)

EQUIVALENT RESIDENTIAL CONNECTION (ERC) - (WATER) - (Rule 25-30.515 (8), Florida Administrative Code.)

(a) 350 gallons per day;

- (b) The number of gallons a utility demonstrates in the average daily flow for a single family unit; or
- (c) The number of gallons which has been approved by the DEP for a single family residential unit.

EQUIVALENT RESIDENTIAL CONNECTION (ERC) - (WASTEWATER) - Industry standard of 80% of Water ERC or 280 gallons per day for residential use.

GUARANTEED REVENUE CHARGE - A charge designed to cover the utility's costs including, but not limited to the cost of the operation, maintenance, depreciation, and any taxes, and to provide a reasonable return to the utility for facilities, a portion of which may not be used and useful to the utility or its existing customers. (Rule 25-30.515 (9), Florida Administrative Code)

LONG TERM DEBT - All Notes, Conditional Sales Contracts, or other evidences of indebtedness payable more than one year from date of issue. (USOA)

PROPRIETARY CAPITAL (For proprietorships and partnerships only) - The investment of a sole proprietor, or partners, in an unincorporated utility. (USOA)

RETAINED EARNINGS - This account reflects corporate earnings retained in the business. Credits would include net income or accounting adjustments associated with correction of errors attributable to a prior period. Charges to this account would include net losses, accounting adjustments associated with correction of errors attributable to a prior period or dividends. (USOA)

TABLE OF CONTENTS

¢

FINANCIAL SECTION		PAGE
Identification		F-2
Income Statement		F-3
Balance Sheet		F-4
Net Utility Plant		F-5
Accumulated Depreciation and Amortization of Utility Plant		F-5
Capital Stock		F-6
Retained Earnings		F-6
Proprietary Capital		F-6
Long Term Debt		F-6
Taxes Accrued		F-7
Payment for Services Rendered by Other Than Employees		F-7
Contributions in Aid of Construction		F-8
Cost of Capital Used for AFUDC Calculation		F-9
AFUDC Capital Structure Adjustments		F-10
WATER OPERATING SECTION		PAG
Water Utility Plant Accounts		W-1
Analysis of Accumulated Depreciation by Primary Account - Water		W-2
Water Operation and Maintenance Expense		W-3
Water Customers		W-3
Pumping and Purchased Water Statistics and Mains		W-4
Wells and Well Pumps, Reservoirs, and High Service Pumping		W-5
Sources of Supply and Water Treatment Facilities		W-6
General Water System Information		W-7
WASTEWATER OPERATING SECTION		PAG
Wastewater Utility Plant Accounts		S-1
Analysis of Accumulated Depreciation by Primary Account - Wastewater		S-1 S-2
Wastewater Operation and Maintenance Expense		S-2 S-3
Wastewater Operation and Maintenance Expense		S-3
Pumping Equipment, Collecting and Force Mains and Manholes		S-3 S-4
Treatment Plant, Pumps and Pumping Wastewater Statistics		S-5
General Wastewater System Information		S-6
VERIFICATION SECTION	e	PAG
Verification		V-1

TABLE OF CONTENTS

ŧ

FINANCIAL SECTION	PAGE
Identification	F-2
Income Statement	F-3
Balance Sheet	F-4
Net Utility Plant	F-5
Accumulated Depreciation and Amortization of Utility Plant	F-5
Capital Stock	F-6
Retained Earnings	F-6
	F-6
Proprietary Capital	F-6
Long Term Debt	F-0 F-7
Taxes Accrued	
Payment for Services Rendered by Other Than Employees	F-7
Contributions in Aid of Construction	F-8
Cost of Capital Used for AFUDC Calculation	F-9
AFUDC Capital Structure Adjustments	F-10
WATER OPERATING SECTION	PAGE
Water Hills Plant Accounts	
Water Utility Plant Accounts	W-2
Analysis of Accumulated Depreciation by Primary Account - Water	W-2 W-3
Water Operation and Maintenance Expense	W-3
Water Customers	
Pumping and Purchased Water Statistics and Mains	W-4
Wells and Well Pumps, Reservoirs, and High Service Pumping	W-5
Sources of Supply and Water Treatment Facilities	W-6
General Water System Information	W-7
WASTEWATER OPERATING SECTION	ON PAGE
Wastewater Utility Plant Accounts	S-1
Analysis of Accumulated Depreciation by Primary Account - Wastewat	
Wastewater Operation and Maintenance Expense	S-3
Wastewater Customers	S-3
Pumping Equipment, Collecting and Force Mains and Manholes	S-4
Treatment Plant, Pumps and Pumping Wastewater Statistics	S-5
General Wastewater System Information	S-6
VERIFICATION SECTION	PAGE
Verification	V-1

FINANCIAL SECTION

.

ŧ

REPORT OF

ŧ.

The Vantage Deve	elopment Corporation
(EXACT NAM	IE OF UTILITY)
1595 SE 32nd Avenue	2259 SE 40th Avenue
Okeechobee, FL 34974	Okeechobee, FL 34974 Okeechobee
Mailing Address	Street Address County
Telephone Number (863) 763-4892	Date Utility First Organized1976
Fax Number	E-mail Address <u>irhez@frontier.com</u>
Sunshine State One-Call of Florida, Inc. Member No. <u>VD18</u>	<u>47</u>
Check the business entity of the utility as filed with the Internal Re	evenue Service:
Individual X Sub Chapter S Corporation	1120 Corporation Partnership
Name, Address and phone where records are located: 1595	SE 32nd Avenue Okeechobee, FL 34974
Name of subdivisions where services are provided: Vanta	ge Oaks RV Park

CONTACTS:

Title		Charged
	Datastral Dustrass Address	
	Principal Business Address	Utility
Okee-Sebring Enterprises, In	nc.	-
Operator / Manager	1106 NE 42nd Terrace	
	Okeechobee, FL 34974	
Okee-Sebring Enterprises, I	nc.	
Operator / Manager	same as above	5-15 A
	1595 SE 32nd Avenue	
President / Director	Okeechobee, FL 34974	\$ none
Secretary / Director	same as above	\$ none
Treasurer / Director	same as above	\$ none
		\$
		\$
		·
	Okee-Sebring Enterprises, In Operator / Manager Okee-Sebring Enterprises, In Operator / Manager President / Director Secretary / Director	Okee-Sebring Enterprises, Inc. 1106 NE 42nd Terrace Operator / Manager Okeechobee, FL 34974 Okee-Sebring Enterprises, Inc. Operator / Manager Operator / Manager same as above President / Director 1595 SE 32nd Avenue Okeechobee, FL 34974 Okeechobee, FL 34974

Report every corporation or person owning or holding directly or indirectly 5 percent or more of the voting securities of the reporting utility:

Name	Percent Ownership in Utility	Principal Business Address	Salary Charged Utility
Joe Hazellief	37.50%	_ <u>1595 SE 32nd Avenue</u> Okeechobee, FL 34974	\$ <u>none</u>
Julie R. Hazellief Emory J. Hodges	37.50% 25.00%	same as above same as above	\$ <u>none</u> \$ <u>none</u> \$ \$

UTILITY NAME: The Vantage Development Corporation

ŧ

i,

YEAR OF REPORT June 30, 2022

INCOME STATEMENT

	Ref.				Total
Account Name	Page	Water	Wastewater	Other	Company
Gross Revenue: Residential Commercial Industrial Multiple Family Guaranteed Revenues Other (Specify)		\$	\$ <u>15,719</u> <u>1,800</u> 	\$	\$ <u>15,719</u> <u>1,800</u>
Total Gross Revenue		\$	\$17,519	\$	\$
Operation Expense (Must tie to pages W-3 and S-3)	W-3 S-3	\$	\$35,509_	\$	\$35,509_
Depreciation Expense	F-5		571		571_
CIAC Amortization Expense_	F-8	<u> </u>	231		231
Taxes Other Than Income	F-7		788		788
Income Taxes	F-7				
Total Operating Expense		\$	37,100		\$
Net Operating Income (Loss)		\$	\$ (19,581)	\$	\$ (19,581)
Other Income: Nonutility Income		\$	\$	\$	\$
Other Deductions: Miscellaneous Nonutility Expenses Interest Expense		\$	\$	\$	\$
Net Income (Loss)		\$	\$ <u>(19,581)</u>	\$	\$ (19,581)

UTILITY NAME: The Vantage

1

The Vantage Development Corporation

YEAR OF REPORT

June 30, 2022

ACCOUNT NAME	Reference Page	Current Year	Previous Year
Assets:			
Utility Plant in Service (101-105)	F-5,W-1,S-1	\$347,218_	\$347,218_
Amortization (108)	F-5,W-2,S-2	(333,201)	(326,425)
Net Utility Plant		\$14,017_	\$20,793
Cash		36,063_	2,582
Customer Accounts Receivable (141) Other Assets (Specify):		2,440	2,440
		\$ 52,520	\$ 25,815
Total Assets		φ <u> </u>	φ23,813
Liabilities and Capital:			
Common Stock Issued (201) Preferred Stock Issued (204)	F-6		
Other Paid in Capital (211) Retained Earnings (215)	F-6		
Propietary Capital (Proprietary and partnership only) (218)	F-6	52,520	18,908
Total Capital		\$52,520	\$18,908
Long Term Debt (224) Accounts Payable (231)	F-6	\$	\$
Notes Payable (232) Customer Deposits (235)			
Accrued Taxes (236) Other Liabilities (Specify)			
Advances for Construction Contributions in Aid of Construction - Net (271-272)	F-8	0	6,907
Total Liabilities and Capital	1	\$52,520	\$25,815

COMPARATIVE BALANCE SHEET

UTILITY NAME The Vantage Development Corporation

YEAR OF REPORT June 30, 2022

	GROSS	UTILITY PLANT		
Plant Accounts: (101 - 107) inclusive	Water	Wastewater	Plant other Than Reporting Systems	Total
Utility Plant in Service (101) Construction Work in Progress	\$	\$ <u>347,218</u>	\$	\$ <u>347,218</u>
(105) Other (Specify)				
Total Utility Plant	\$	\$347,218	\$	\$347,218

ACCUMULATED DEPRECIATION (A/D) AND AMORTIZATION OF UTILITY PLANT

Account 108	Water	Wastewater	Other Than Reporting Systems	Total
Balance First of Year	\$	\$332,630	\$	\$ 332,630
Add Credits During Year: Accruals charged to				
depreciation account		\$571	\$	\$571
Salvage Other Credits (specify)				
Total Credits	\$	\$571	\$	\$571
Deduct Debits During Year: Book cost of plant retired Cost of removal Other debits (specify)	\$	\$	\$	\$
Over-Depreciated Assets Total Debits	\$	\$	\$	\$
Balance End of Year	\$	\$ <u>333,201</u>	\$	\$333,201

UTILITY NAME: The Vantage Development Corporation

YEAR OF REPORT June 30, 2022

CAPITAL STOCK (201 - 204)

	Common Stock	Preferred Stock
Par or stated value per shareShares authorizedShares issued and outstanding Total par value of stock issued Dividends declared per share for year		

RETAINED EARNINGS (215)

	Appropriated	Un- Appropriated
Balance first of year	\$	\$
Changes during the year (Specify):		<
Balance end of year	\$	\$

PROPRIETARY CAPITAL (218)

	Proprietor Or Partner	Partner
Balance first of year Changes during the year (Specify): Net loss from operations Distributions	\$\$	\$ <u>92,920</u> (19,581) (20,819)
Balance end of year	\$	\$ 52,520

LONG TERM DEBT (224)

Description of Obligation (Including Date of Issue and Date of Maturity):	Inter Rate	 Principal per Balance Sheet Date
		 \$
Total		\$

UTILITY NAME: The Vantage Development Corporation

YEAR OF REPORT

June 30, 2022

TAX EXPENSE

(a)	Water	Wastewater	Other	Total
	(b)	(c)	(d)	(e)
Income Taxes: Federal income tax State income Tax Taxes Other Than Income: State ad valorem tax Local property tax Regulatory assessment fee Other (Specify) Total Tax Expense	\$ \$	\$ \$ 788	\$ \$	\$ \$

PAYMENTS FOR SERVICES RENDERED BY OTHER THAN EMPLOYEES

Report all information concerning outside rate, management, construction, advertising, labor relations, public relations, or other similiar professional services rendered the respondent for which aggregate payments during the year to any corporation, partnership, individual, or organization of any kind whatever amounting to \$500 or more.

Name of Recipient	Water Amount	Wastewater Amount	Description of Service
Okee-Sebring Enterprises, Inc.	\$ \$ \$ \$ \$ \$ \$ \$ \$ \$ \$ \$ \$ \$	\$ <u>30,290</u> \$ \$ \$ \$ \$ \$ \$ \$ \$ \$ \$ \$ \$ \$ \$ \$ \$ \$ \$ \$ \$ \$ \$ \$ \$ \$ \$ \$ \$ \$ \$ \$ \$ \$ \$ \$ \$ \$ \$ \$ \$ \$ \$ \$ \$ \$ \$ \$ \$ \$ \$ \$ \$ \$ \$ \$ \$ \$ \$ \$ \$ \$ \$ \$ \$ \$ \$ \$ \$ \$ \$ \$ \$ \$ \$ \$ \$ \$ \$ \$ \$ \$ \$ \$ \$ \$ \$ \$ \$ \$ \$ \$ \$ \$ \$ \$ \$ \$ \$ \$ \$ \$ \$ \$ \$ \$ \$ \$ \$ \$ \$ \$ \$ \$ \$ \$ \$ \$ \$ \$ \$ \$ \$ \$ \$ \$ \$ \$ \$ \$ \$ \$ \$ \$ \$ \$ \$ \$ \$ \$ \$ \$ \$ \$ \$ \$ \$ \$ \$ \$ \$ \$ \$ \$ \$ \$ \$ \$ \$ \$ \$ \$ \$ \$ \$ \$ \$ \$ \$ \$ \$ \$ \$ \$ \$ \$ \$ \$ \$ \$ \$ \$ \$ \$ \$ \$ \$ \$ \$ \$ \$ \$ \$ \$ \$ \$ \$ \$ \$ \$ \$ \$ \$ \$ \$ \$ \$ \$ \$ \$ \$ \$ \$ \$ \$ \$ \$ \$ \$ \$ \$ \$ \$ \$ \$ \$	Operation & Maintenance

1

YEAR OF REPORT June 30, 2022

CONTRIBUTIONS IN AID OF CONSTRUCTION (271)

	(a)	Water (b)	Wastewater (c)	Total (d)
1) 2) 3) 4) 5)	Balance first of year Add credits during year Total Deduct charges during the year Balance end of year	\$ \$	\$ <u>135,538</u> \$ <u>135,538</u> <u>135,538</u> <u>135,538</u>	\$135,538 \$ 135,538 135,538
6) 7)	Less Accumulated Amortization	\$	135,538 \$0	135,538 \$0

ADDITIONS TO CONTRIBUTIONS IN AID OF CONSTRUCTION DURING YEAR (CREDITS)

Report below all developers or or agreements from which cash or received during the year.		Indicate "Cash" or "Property"	Water	Wastewater
Sub-total			\$	\$
	pacity charges, main and customer connec uring the year.	tion	1	
Description of Charge	Number of Connections	Charge per Connection	1	
		\$	\$	\$
Total Credits During Year (Must agree	e with line # 2 above	.)	\$	» <u> </u>

ACCUMULATED AMORTIZATION OF CIAC (272)

Balance First of Year Add Debits During Year:	<u>Water</u> \$	Wastewater 135,307 231	\$ <u>Total</u> \$ <u>135,307</u> <u>231</u>
Deduct Credits During Year:			
Balance End of Year (Must agree with line #6 above.)	\$	\$ 135,538	\$ 135,538

** COMPLETION OF SCHEDULE REQUIRED ONLY IF AFUDC WAS CHARGED DURING YEAR **

UTILITY NAME The Vantage Development Corporation

YEAR OF REPORT June 30, 2022

SCHEDULE "A"

SCHEDULE OF COST OF CAPITAL USED FOR AFUDC CALCULATION (1)

Class of Capital (a)	Dollar Amount (b)	Percentage of Capital (c)	Actual Cost Rates (d)	Weighted Cost [c x d] (e)
Common Equity	\$	%	%	%
Preferred Stock		%	%	%
Long Term Debt		%	%	%
Customer Deposits		%	%	%
Tax Credits - Zero Cost		%	0.00 %	%
Tax Credits - Weighted Cost		%	%	%
Deferred Income Taxes		%	%	%
Other (Explain)		%	%	%
Total	\$	<u> 100.00 </u> %	Þ	%

(1) Must be calculated using the same methodology used to calculate AFUDC rate approved by the Commission.

APPROVED AFUDC RATE

Current Commission approved AFUDC rate:	%
Commission Order Number approving AFUDC rate:	

** COMPLETION OF SCHEDULE REQUIRED ONLY IF AFUDC WAS CHARGED DURING YEAR **

UTILITY NAME The Vantage Development Corporation

 I^{co}

YEAR OF REPORT June 30, 2022

SCHEDULE "B"

SCHEDULE OF CAPITAL STRUCTURE ADJUSTMENTS

Class of Capital (a)	Per Book Balance (b)	Non-utility Adjustments (c)	Non-juris. Adjustments (d)	Other (1) Adjustments (e)	Capital Structure Used for AFUDC Calculation (f)
Common Equity Preferred Stock Long Term Debt Customer Deposits Tax Credits-Zero Cost Tax Credits-Weighted Cost of Capital Deferred Income Taxes Other (Explain) Total	\$ 	\$ \$ \$	\$ \$	\$ \$	\$ \$

(1) Explain below all adjustments made in Column (e):

WASTEWATER OPERATING SECTION

Note: This utility is a wastewater only service; therefore, Pages W-1 through W-7 have been omitted from this report

UTILITY NAME: The Vantage Development Corporation

-

YEAR OF REPORT June 30, 2022

ANALYSIS OF ACCUMULATED DEPRECIATION BY PRIMARY ACCOUNT - WASTEWATER

....

Acct. No. (a)	Account (b)	Average Service Life in Years (c)	Average Salvage in Percent (d)	Depr. Rate Applied (e)	Accumulated Depreciation Balance Previous Year (f)	Debits (g)	Credits (h)	Accum. Depr. Balance End of Year (f-g+h=i) (i)
354	Structures and Improvements		%	3.7 %	\$ 11,187	s	\$ 571	\$11,758
355	Power Generation Equipment		%	%				7
360	Collection Sewers - Force		%	%				· · · · · · · · · · · · · · · · · · ·
361	Collection Sewers - Gravity		%	2.5 %	159,781			159,781
362	Special Collecting Structures		%	%				
363	Services to Customers		%	%				
364	Flow Measuring Devices		%	20 %	2,314			2,314
365	Flow Measuring Installations		%	%				
370	Receiving Wells		%	%				
371	Pumping Equipment		%	<u>6.67</u> %	15,935			15,935
380	Treatment and Disposal							
	Equipment		%	<u>6.67</u> %	143,018			143,018
381	Plant Sewers	· /	%	%				
382	Outfail Sewer Lines		%	%	· · · · · · · · · · · · · · · · · · ·			
389	Other Plant and Miscellaneous							005
	Equipment		%	<u> 6.67</u> %	395			395
390	Office Furniture and							
	Equipment		%					
391	Transportation Equipment		<u> </u>	%				
392	Stores Equipment		%	%			2	
393	Tools, Shop and Garage		%	%				
394	Laboratory Equipment		%	%	2			
395	Power Operated Equipment		%	%				
396	Communication Equipment		%	%				
397	Miscellaneous Equipment		%	%				
398	Other Tangible Plant		%	%	2			
	Totals				\$ 332,630	\$	\$571	\$333,201 *

* This amount should tie to Sheet F-5. Debits relate to over-depreciated assets in the PY

S-2

UTILITY NAME:

4

The Vantage Development Corporation

YEAR OF REPORT June 30, 2022

Acct. No. (a)	Account Name (b)	Previous Year (c)	Additions (d)	Retirements (e)	Current Year (f)
351	Organization	\$	\$	\$	\$
352	Franchises		·	·	·
353	Land and Land Rights	10,350			10,350
354	Structures and Improvements	15,425			15,425
355	Power Generation Equipment				
360	Collection Sewers - Force				
361	Collection Sewers - Force Collection Sewers - Gravity	159,781			159,781
362	Special Collecting Structures		-		
363	Services to Customers				
364	Flow Measuring Devices	2,314			2,314
365	Flow Measuring Installations				
370	Receiving Wells				
371	Receiving Wells Pumping Equipment	15,935			15,935
380	Treatment and Disposal				
	Equipment	143,018			143,018
381	Plant Sewers				
382	Outfall Sewer Lines				
389	Other Plant and Miscellaneous				
	Equipment	395			395
390	Office Furniture and				
	Equipment				· · · · · · · · · · · · · · · · · · ·
391	Transportation Equipment		()		
392	Stores Equipment		·		
393	Tools, Shop and Garage				
394	Leboratory Equipment				() <u> </u>
394 395	Laboratory Equipment Power Operated Equipment				Q. <u></u>
395	Communication Equipment				. 2
397	Miscellaneous Equipment				· · · · · · · · · · · · · · · · · · ·
398	Other Tangible Plant		17		
		·			
	Total Wastewater Plant	\$347,218	\$	\$	\$*

WASTEWATER UTILITY PLANT ACCOUNTS

* This amount should tie to sheet F-5.

. ·

YEAR OF REPORT June 30, 2022

WASTEWATER OPERATION AND MAINTENANCE EXPENSE

Acct.		
No.	Account Name	Amount
701	Salaries and Wages - Employees	\$
703	Salaries and Wages - Officers, Directors, and Majority Stockholders	
704	Employee Pensions and Benefits	
710	Purchased Wastewater Treatment	
711	Sludge Removal Expense	390
715	Purchased Power	4,265
716	Fuel for Power Production	
718	Chemicals	1,360
720	Materials and Supplies	143
730	Contractual Services:	
	Billing	
	Professional	28,849
	Other	
740	Rents	
750	Transportation Expense	
755	Insurance Expense	0
765	Regulatory Commission Expenses (Amortized Rate Case Expense)	
770	Bad Debt Expense	0
775	Miscellaneous Expenses	502
	Total Wastewater Operation And Maintenance Expense	\$*
	* This amount should tie to Sheet F-3.	

WASTEWATER CUSTOMERS

			Number of Active CustomersTotal Number of		
	Type of	Equivalent	Start		Equivalents
Description	Meter **	Factor	of Year	of Year	(cxe)
(a)	(b)	(c)	(d)	(e)	(f)
Residential Service					
All meter sizes	D	1.0	174	174	174
General Service					
5/8"	ם [1.0	<u></u>		7
3/4"	D	1.5			
1"	D	2.5			
1 1/2"	D,T	5.0			
2"	D,C,T	8.0	1	1	8
3"	D	15.0			
3"	C	16.0			
3"	Т	17.5			
Unmetered Customers				in the second	17 <u></u>
Other (Specify)					
* D = Displacement					
C = Compound		Total	175	175	182
T = Turbine			1	> 	

UTILITY NAME: ______ The Vantage Development Corporation

e 14

YEAR OF REPORT June 30, 2022

PUMPING EQUIPMENT

Lift Station Number Make or Type and nameplate	1				
data on pump			<u> </u>		
			<u> </u>		
Year installed	_2005	2005			
Rated capacity	2 HP	3 HP		9	
Power: Electric	<u>230 V</u>	<u>230 V</u>			
Mechanical					
Nameplate data of motor				—	 ·

SERVICE CONNECTIONS

Size (inches)	4			
	_ 	 	 	
Type (PVC, VCP, etc.)		 	 	
Average length		 	 	
Number of active service				
connections	175	 	 	
Beginning of year	<u>175</u> 175	 	 	
Added during year		 		
Retired during year		 	 	
End of year	175	 	 	
End of yearGive full particulars concerning		 	 	
inactive connections		 	 	

COLLECTING AND FORCE MAINS

	Collecting	Mains		Force M	lains	
Size (inches) Type of main Length of main (nearest foot) Begining of year Added during year Retired during year End of year	8 PVC 5200 		4 300 			

MANHOLES

Size (inches) Type of Manhole Number of Manholes: Beginning of year Added during year Retired during year End of Year	<u>32</u> <u>32</u> <u>32</u> <u>32</u>		
End of Year		 	

UTILITY NAME:

The Vantage Development Corporation

SYSTEM NAME:

Vantage Oaks WWTF

YEAR OF REPORT June 30, 2022

TREATMENT PLANT Defiance / Macis Manufacturer_____ Extended Aeration Туре_____ "Steel" or "Concrete"_____ Concrete Total Permitted Capacity___ 0.05 MGD Average Daily Flow_____ Method of Effluent Disposal_ 0.041 MGD Perc Ponds Permitted Capacity of Disposal 0.05 MGD Total Gallons of Wastewater treated 12.630 MG

MASTER LIFT STATION PUMPS

Manufacturer Capacity (GPM's) Motor:	Hydromatic 115	Hydromatic	 	
Manufacturer Horsepower	H <u>ydromat</u> ic	H <u>ydromatic</u>	 	
Power (Electric or Mechanical)	Electirc	Electric	 	

PUMPING WASTEWATER STATISTICS

Months	Gallons of Treated Wastewater	Effluent Reuse Gallons to Customers	Effluent Gallons Disposed of on site
January February March April May June July August September October November December Total for year	0.029 MG 0.028 MG 0.031 MG 0.023 MG 0.025 MG 0.037 MG 		
If Wastewater Treatment is put	rchased, indicate the vendor		

UTILITY NAME: The Vantage Development Corporation

× . 1

YEAR OF REPORT June 30, 2022

SYSTEM NAME Vantage Oaks Waste Water Treatment Facility

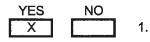
GENERAL WASTEWATER SYSTEM INFORMATION

Furnish information below for each system. A separate page should be supplied where necessary.
1. Present number of ERCs* now being served. 162
2. Maximum number of ERCs* which can be served. 182
3. Present system connection capacity (in ERCs*) using existing lines. 182
4. Future connection capacity (in ERCs*) upon service area buildout. Built out
5. Estimated annual increase in ERCs*. <u>NONE</u>
 Describe any plans and estimated completion dates for any enlargements or improvements of this system N/A
 If the utility uses reuse as a means of effluent disposal, provide a list of the reuse end users and the amount of reuse provided to each, if known.
8. If the utility does not engage in reuse, has a reuse feasibility study been completed?
If so, when?
9. Has the utility been required by the DEP or water management district to implement reuse? <u>NO</u>
If so, what are the utility's plans to comply with this requirement?
10. When did the company last file a capacity analysis report with the DEP? January 2019
11. If the present system does not meet the requirements of DEP rules, submit the following:
 a. Attach a description of the plant upgrade necessary to meet the DEP rules. b. Have these plans been approved by DEP?
c. When will construction begin?
d. Attach plans for funding the required upgrading. e. Is this system under any Consent Order with DEP? <u>NO</u>
12. Department of Environmental Protection ID # FLA013897
 * An ERC is determined based on one of the following methods: (a) If actual flow data are available from the proceeding 12 months: Divide the total annual single family residence (SFR) gallons sold by the average number of single family residents (SFR) gallons sold by the average number of single family residence customers for the same period and divide the result by 365 days.
(b) If no historical flow data are available use: ERC ≕ (Total SFR gallons sold (omit 000/365 days/280 gallons per day).

YEAR OF REPORT June 30, 2022

CERTIFICATION OF ANNUAL REPORT

I HEREBY CERTIFY, to the best of my knowledge and belief:



The utility is in substantial compliance with the Uniform System of Accounts prescribed by the Florida Public Service Commission in Rule 25-30.115 (1), Florida Administrative Code.



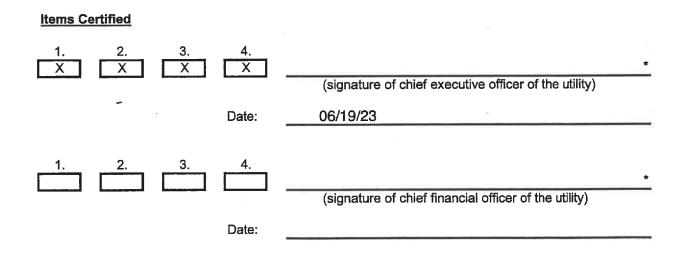
The utility is in substantial compliance with all applicable rules and orders of the Florida Public Service Commission.



There have been no communications from regulatory agencies concerning noncompliance with, or deficiencies in, financial reporting practices that could have a material effect on the financial statement of the utility.



The annual report fairly represents the financial condition and results of operations of the respondent for the period presented and other information and statements presented in the report as to the business affairs of the respondent are true, correct, and complete for the period for which it represents.



- * Each of the four items must be certified YES or NO. Each item need not be certified by both officers. The items being certified by the officer should be indicated in the appropriate area to the left of the signature.
 - Notice: Section 837.06, Florida Statutes, provides that any person who knowingly makes a false statement in writing with the intent to mislead a public servant in the performance of his duty shall be guilty of a misdemeanor of the second degree.

2nd half of year with new owner

CLASS "C"

WATER AND/OR WASTEWATER UTILITIES

(Gross Revenue of Less Than \$200,000 Each)

ANNUAL REPORT

OF

Vantage Oaks Utility LLC Exact Legal Name of Respondent

877S

Certificate Number(s)

Submitted To The

Florida Public Service Commission

FOR THE

YEAR ENDED DECEMBER 31, 2022

(For the Last Six Months of 2022)

GENERAL DEFINITIONS

ADVANCES FOR CONSTRUCTION - This account shall include advances by or in behalf of customers for construction which are to be refunded either wholly or in part. (USOA)

ALLOWANCE FOR FUNDS USED DURING CONSTRUCTION (AFUDC) - This account shall include concurrent credits for allowance for funds used during construction based upon the net cost of funds used for construction purposes and a reasonable rate upon other funds when so used. Appropriate regulatory approval shall be obtained for "a reasonable rate". (USOA)

AMORTIZATION - The gradual extinguishment of an amount in an account by distributing such amount over a fixed period, over the life of the asset or liability to which it applies, or over the period during which it is anticipated the benefit will be realized. (USOA)

CONTRIBUTIONS IN AID OF CONSTRUCTION (CIAC) - Any amount or item of money, services, or property received by a utility, from any person or governmental agency, any portion of which is provided at no cost to the utility, which represents an addition or transfer to the capital of the utility, and which is utilized to offset the acquisition, improvement, or construction costs of the utility's property, facilities, or equipment used to provide utility services to the public. (Section 367.021 (3), Florida Statutes)

CONSTRUCTION WORK IN PROGRESS (CWIP) - This account shall include the cost of water or wastewater plant in process of construction, but not yet ready for services. (USOA)

DEPRECIATION - The loss in service value not restored by current maintenance, incurred in connection with the consumption or prospective retirement of utility plant in the course of service from causes which are known to be in the current operation and against which the utility is not protected by insurance. (Rule 25-30.140 (i), Florida Administrative Code)

EFFLUENT REUSE - The use of wastewater after the treatment process, generally for reuse as irrigation water or for in plant use. (Section 367.021 (6), Florida Statutes)

EQUIVALENT RESIDENTIAL CONNECTION (ERC) - (WATER) - (Rule 25-30.515 (8), Florida Administrative Code.)

- (a) 350 gallons per day;
- (b) The number of gallons a utility demonstrates in the average daily flow for a single family unit; or
- (c) The number of gallons which has been approved by the DEP for a single family residential unit.

EQUIVALENT RESIDENTIAL CONNECTION (ERC) - (WASTEWATER) - Industry standard of 80% of Water ERC or 280 gallons per day for residential use.

GUARANTEED REVENUE CHARGE - A charge designed to cover the utility's costs including, but not limited to the cost of the operation, maintenance, depreciation, and any taxes, and to provide a reasonable return to the utility for facilities, a portion of which may not be used and useful to the utility or its existing customers. (Rule 25-30.515 (9), Florida Administrative Code)

LONG TERM DEBT - All Notes, Conditional Sales Contracts, or other evidences of indebtedness payable more than one year from date of issue. (USOA)

PROPRIETARY CAPITAL (For proprietorships and partnerships only) - The investment of a sole proprietor, or partners, in an unincorporated utility. (USOA)

RETAINED EARNINGS - This account reflects corporate earnings retained in the business. Credits would include net income or accounting adjustments associated with correction of errors attributable to a prior period. Charges to this account would include net losses, accounting adjustments associated with correction of errors attributable to a prior period or dividends. (USOA)

TABLE OF CONTENTS

.

FINANCIAL SECTION	PAG
Identification	F-2
Income Statement	F-3
Balance Sheet	F-4
Net Utility Plant	F-5
Accumulated Depreciation and Amortization of Utility Plant	F-5
Capital Stock	F-6
Retained Earnings	F-6
Proprietary Capital	F-6
Long Term Debt	F-6
Taxes Accrued	F-7
Payment for Services Rendered by Other Than Employees	F-7
Contributions in Aid of Construction	F-8
Cost of Capital Used for AFUDC Calculation AFUDC Capital Structure Adjustments	F-9 F-10
	F-10
WATER OPERATING SECTION	PAG
Water Utility Plant Accounts	W-1
Analysis of Accumulated Depreciation by Primary Account - Water	W-2
Water Operation and Maintenance Expense	W-3
Water Customers	W-3
Pumping and Purchased Water Statistics and Mains	W-4
Wells and Well Pumps, Reservoirs, and High Service Pumping	W-5
Sources of Supply and Water Treatment Facilities	W-6
General Water System Information	W-7
WASTEWATER OPERATING SECTION	PAG
Wastewater Utility Plant Accounts	S-1
Analysis of Accumulated Depreciation by Primary Account - Wastewater	S-2
Wastewater Operation and Maintenance Expense	S-3
Wastewater Customers	S-3
Pumping Equipment, Collecting and Force Mains and Manholes	S-4
Treatment Plant, Pumps and Pumping Wastewater Statistics	S- 5
General Wastewater System Information	S-6
VERIFICATION SECTION	PAGE
Verification	V-1

FINANCIAL SECTION

REPORT OF

	A CONTRACTOR OF A CONTRACTOR OFTA CONT	e Oaks Utility LL			
	(EXAC	CT NAME OF U	(<u>1117</u>)		
71 Southeast 24th St.	Okeechobee, FL 34974		Same as Mailing A	ddress	Okeechol
	Mailing Address	1	Street Address	Cou	inty
Telephone Number	863-784-3106	_ D	ate Utility First Organized	1976	
Fax Number		E	mail Address		
Sunshine State One-	Call of Florida, Inc. Member No.	VD1847			
Check the business e	entity of the utility as filed with the l	nternal Revenue	Service:		
Individual	x Sub Chapter S Corporation		1120 Corporation		Partnership
Name, Address and j	hone where records are located:	Vantage Oaks	Mobile Home Park		
407	1 Southeast 24th St. Okeechobee,	FL 34974 86	3-784-3106		
Name of subdivisions	where services are provided:	Vantage Oaks	Mobile Home Park		

CONTACTS:

Name	Title	Principle Business Address	Salary Charged Utility
Person to send correspondence:			
Zach Taylor	Asset Management	10221 River Road	
m 1 1 1 1 1 1		Potomac, Maryland	
Person who prepared this report:		20859	
Gary Morse	Utility Consultant	44 Black Willow Street	N/A
		Homosassa, FL 34446	
Officers and Managers:			
Austin Berk	President	10221 River Road	
Jon Wyss	Vice President	#59831	
Stacy Rankin	Chief Financial Officer	Potomac, Maryland	
		20859	
			\
A CONTRACTOR OF A CONTRACTOR OFTA CONTRACTOR O			

Report every corporation or person owning or holding directly or indirectly 5 percent or more of the voting securities of the reporting utility:

Name	Percent Ownership in Utility	Principle Business Address	Salary Charged Utility
			\$
			\$ \$
	· · · · · · · · · · · · · · · · · · ·		\$ \$
			2

.

YEAR OF REPORT DECEMBER 31, 2022

INCOME STATEMENT

	Ref.		1	T	Total
Account Name	Page	Water	Wastewater	Other	Company
Gross Revenue: Residential Commercial Industrial Multiple Family		\$	\$ <u>17,428</u> 	\$	\$ <u>17,428</u>
Guaranteed Revenues Other (Specify)_ Late Fees Total Gross Revenue		\$	\$ 17,428	\$	\$
Operation Expense (Must tie to pages W-3 and S-3)	W-3 S-3	\$	\$34,492	\$	\$34,492
Depreciation Expense	F-5 F-8		(231)		0 (231)
Taxes Other Than Income	F-7		3,698		3,698
Income Taxes	F-7	\$	37,959		<u> </u>
Net Operating Income (Loss)		\$	\$ (20,531)	\$	\$ (20,531)
Other Income: Nonutility Income	_	\$	\$	\$	\$
Other Deductions: Miscellaneous Nonutility Expenses Interest Expense		\$	\$	\$	\$
Net Income (Loss)		\$	\$ (20,531)	\$	\$

.

YEAR OF REPORT DECEMBER 31, 2022


		to the second second	

.

	Reference	Current	Previous
ACCOUNT NAME	Page	Year	Year
Assets:			
Utility Plant in Service (101-105)	F-5,W-1,S-1	\$347,218	\$347,218
Amortization (108)	F-5,W-2,S-2	332,806	326,425
Net Utility Plant		\$14,412_	\$20,793
Cash Customer Accounts Receivable (141) Other Assets (Specify):		3,007	2,582
Total Assets		\$17,419	\$
Liabilities and Capital:			
Common Stock Issued (201) Preferred Stock Issued (204)	F-6 F-6		
Other Paid in Capital (211) Retained Earnings (215)	F-6		
Propietary Capital (Proprietary and partnership only) (218)	F-6	31,989	18,908
Total Capital		\$31,989	\$18,908
Long Term Debt (224) Accounts Payable (231) Notes Payable (232) Customer Deposits (235)	F-6	\$	\$
Accrued Taxes (236) Other Liabilities (Specify) Due to Owner		(14,570)	
Advances for Construction Contributions in Ald of Construction - Net (271-272)	F-8		6,907
Total Liabilities and Capital		\$17,419	\$25,815
	and the second se	the second se	and the second s

COMPARATIVE BALANCE SHEET

YEAR OF REPORT DECEMBER 31, 2022



GROSS UTILITY PLANT

ACCUMULATED DEPRECIATION (A/D) AND AMORTIZATION OF UTILITY PLANT

Account 108	Water	Wastewater	Other Than Reporting Systems	Total
Balance First of Year	\$	\$ 332,806	\$	\$ 332,806
Add Credits During Year: Accruals charged to		\$ -	\$	
depreciation account Salvage Other Credits (specify)	\$			\$
Total Credits	\$	\$ 332,806	\$	\$ 332,806
Deduct Debits During Year; Book cost of plant retired Cost of removal Other debits (specify)	\$	\$	\$	\$
Total Debits	\$	\$	\$	\$
alance End of Year	\$	\$332,806	\$	\$332,806

.

Vantage Oaks Utility LLC

YEAR OF REPORT	
DECEMBER 31,	2022

CAPITAL STOCK (201 - 204)

Common Stock	Preferred Stock	

RETAINED EARNINGS (215)

	Appropriated	Un- Appropriated
Balance first of year	\$	\$
Changes during the year (Specify):		
Balance end of year	s	*
		•

PROPRIETARY CAPITAL (218)

	Proprietor Or Partner	Partner
Balance first of year Changes during the year (Specify): Retained Earnings Capital Contributions(Distributions)	\$52,520 (20,531)	\$
Balance end of year	\$31,989	\$

LONG TERM DEBT (224)

Description of Obligation (Including Date of Issue and Date of Maturity):	Interest Rate	# of Pymts	Principal per Balance Sheet Date
		<u> </u>	\$
Total			\$

TAXES EXPENSE

(a)	Water	Wastewater	Other	Total
	(b)	(c)	(d)	(e)
Income Taxes: Federal income tax State income Tax Taxes Other Than Income: State ad valorem tax Local property tax Regulatory assessment fees Other (Specify) Payroll Tax Workers Comp Total Taxes Accrued	\$ s	\$ 	\$ \$	\$

PAYMENTS FOR SERVICES RENDERED BY OTHER THAN EMPLOYEES

Report all information concerning outside rate, management, construction, advertising, labor relations, public relations, or other similiar professional services rendered the respondent for which aggregate payments during the year to any corporation, partnership, individual, or organization of any kind whatever amounting to \$500 or more.

Name of Recipient	Water Amount	Wastewater Amount	Description of Service
US Water/JC Wittock	\$ \$ \$ \$ \$ \$ \$ \$ \$ \$ \$ \$ \$ \$	\$ 7,200 \$ \$ \$ \$ \$ \$ \$ \$ \$ \$ \$ \$ \$ \$ \$ \$ \$ \$ \$ \$ \$ \$ \$ \$ \$ \$ \$ \$ \$ \$ \$ \$ \$ \$ \$ \$ \$ \$ \$ \$ \$ \$ \$ \$ \$ \$	Monthly Contract Operations Only

YEAR OF REPORT	
DECEMBER 31,	2022

CONTRIBUTIONS IN AID OF CONSTRUCTION (271)

	(a)	Water (b)	Wastewater (c)	Total (d)
1) 2)	Balance first of year Add credits during year	\$ \$	\$ <u>135,538</u> \$-	\$ <u>135,538</u> \$-
3) 4) 5) 6)	Total Deduct charges during the year Balance end of year Less Accumulated Amortization		135,538 135,538 135,538	135,538 135,538 135,538
7)	Net CIAC	\$	\$	\$

ADDITIONS TO CONTRIBUTIONS IN AID OF CONSTRUCTION DURING YEAR (CREDITS)

		\$	\$
customer conne			
Number of Connections	Charge per Connection	1	
0	\$	\$	\$
with line # 2 abo		\$	\$
	Connections	city charges, main d customer connection ng the year. Number of Connections Connection	city charges, main customer connection ng the year. Number of Connections Connection \$

ACCUMULATED AMORTIZATION OF CIAC (272)

Balance First of Year Add Credits During Year:	\$ \$ <u>Wastewater</u> \$ <u>135,307</u> <u>231</u>	\$ <u>Total</u> \$ <u>135,307</u> <u>231</u>
Deduct Debits During Year:	 	
Balance End of Year (Must agree with line #6 above.)	\$ \$ 135,538	\$ 135,538

** COMPLETION OF SCHEDULE REQUIRED ONLY IF AFUDC WAS CHARGED DURING YEAR **

UTILITY NAME: Vantage Oaks Utility LLC

I.

YEAR OF REPORT DECEMBER 31, 2022

SCHEDULE "A"

SCHEDULE OF COST OF CAPITAL USED FOR AFUDC CALCULATION (1)

Class of Capital (a)	Dollar Amount (b)	Percentage of Capital (C)	Actual Cost Rates (d)	Weighted Cost [cxd] (e)
Common Equity	\$	%	%	%
Preferred Stock		%	%	%
Long Term Debt		%	%	%
Customer Deposits		%	%	%
Tax Credits - Zero Cost		%	0.00 %	%
Tax Credits - Weighted Cost		%	%	%
Deferred Income Taxes		%	%	%
Other (Explain)		%	%	%
Total	\$	<u> 100.00 </u> %		%

(1) Must be calculated using the same methodology used to calculate AFUDC rate approved by the Commission.

APPROVED AFUDC RATE

Current Commission approved AFUDC rate:	
Commission Order Number approving AFUDC rate:	<u> </u>

** COMPLETION OF SCHEDULE REQUIRED ONLY IF AFUDC WAS CHARGED DURING YEAR **

UTILITY NAME: Vantage Oaks Utility LLC

YEAR OF REPORT DECEMBER 31, 2022

SCHEDULE "B"

SCHEDULE OF CAPITAL STRUCTURE ADJUSTMENTS

Class of Capital (a)	Per Book Balance (b)	Non-utility Adjustments (C)	Non-juris. Adjustments (d)	Other (1) Adjustments (e)	Capital Structure Used for AFUDC Calculation (f)
Common Equity Preferred Stock Long Term Debt Customer Deposits Tax Credits-Zero Cost Tax Credits-Weighted Cost of Capital Deferred Income Taxes Other (Explain)	\$ 	\$ 	\$ \$	\$ \$	\$

(1) Explain below all adjustments made in Column (e):

WATER OPERATING SECTION Not Applicable

WASTEWATER OPERATING SECTION

i,

YEAR OF REPORT DECEMBER 31, 2022

WASTEWATER UTILITY PLANT ACCOUNTS

Acct. No. (a)	Account Name (b)	Previous Year (c)	Additions (d)	Retirements (e)	Current Year (1)
351 352 353 354 355 360 361 362 363 364 365 370 371 380	Organization Franchises Land and Land Rights Structures and Improvements Power Generation Equipment Collection Sewers - Force Collection Sewers - Gravity Special Collecting Structures-Manholes Services to Customers Flow Measuring Devices Flow Measuring Installations Receiving Wells Pumping Equipment Treatment and Disposal	\$ 10,350 15,425 159,781 2,314 15,935	\$	\$	\$ 10,350 15,425 - - 159,781 - - - 2,314 - - 15,935
381 382 389 390	Equipment Plant Sewers Outfall Sewer Lines Other Plant and Miscellaneous Equipment Office Furniture and	<u> 143,018 </u>			<u> </u>
391 392 393 394 395	Equipment Transportation Equipment Stores Equipment Tools, Shop and Garage Equipment Laboratory Equipment Power Operated Equipment				
396 397 398	Communication Equipment Miscellaneous Equipment Other Tangible Plant Total Wastewater Plant	\$347,218	\$	\$	\$ <u>347,218</u> *

* This amount should tie to sheet F-5.

S-1

.

YEAR OF REPORT DECEMBER 31, 2022

ANALYSIS OF ACCUMULATED DEPRECIATION BY PRIMARY ACCOUNT - WASTEWATER

Accl. No. (a)	Account (b)	Average Service Life in Years (C)	Average Salvage in Percent (d)	Depr. Rate Applied (e)	Accumulated Depreciation Balance Previous Year (f)	Debits (g)	Credits (h)	Accum. Depr. Balance End of Year (f-g+h=i) (i)
354	Structures and Improvements	27	%	3.70%	\$ 11,758	\$	5 -	\$ 11,758
355	Power Generation Equipment		%					
360	Collection Sewers - Force			3.70%				· · ·
361	Collection Sewers - Gravity	40	%	2.50%	159,781		•	159,781
362	Special Collecting Structures	27	%	3.70%				
363	Services to Customers	35	%	2,86%			· · · · · · · · · · · · · · · · · · ·	
364	Flow Measuring Devices	5		20.00%	2,314		· · · · · · · · · · · · · · · · · · ·	2,314
365	Flow Measuring Installations		%					
370	Receiving Wells	25		4.00%				
371	Pumping Equipment	16	%	6.67%	15,935		· · · · ·	15,935
380	Treatment and Disposal							143,018
	Equipment	32	%	3.13%	143,018			140,010
381	Plant Sewers		%	-				
382	Outfall Sewer Lines		%	3.33%				
389	Other Plant and Miscellaneous							
	Equipment	15		6.67%				
390	Office Furniture and							
	Equipment		%					
391	Transportation Equipment		%					
392	Stores Equipment		%					
393	Tools, Shop and Garage Equipment		%					
394	Laboratory Equipment		%					
395	Power Operated Equipment		%					
396	Communication Equipment		%					
397	Miscellaneous Equipment		%					
398	Other Tangible Plant	16	%	8.67%				<u> </u>
	Totals				\$ 332,806	s	s	\$ 332,808

* This amount should tie to Sheet F-5.

S-2

YEAR OF REPORT DECEMBER 31, 2022

Acct.	A court Marra	1	Actual Amount
No.	Account Name		Aniouni
701	Salaries and Wages - Employees	\$	5,772
703	Salaries and Wages - Officers, Directors, and Majority Stockholders		
704	Employee Pensions and Benefits		
710	Purchased Wastewater Treatment		-
711	Sludge Removal Expense		3,000
715	Purchased Power	1.000	3,480
716	Fuel for Power Production		
718	Chemicals		2,710
720	Materials and Supplies	-	
730	Contractual Services:	-	
	Billing		180
	Professional (Contract Ops & Annual Report/Legal)		7,200
	Testing		1,050
	Other (Repair and Maintenance)		7,098
740	Rents		
750	Transportation Expense	1 =	
755			2,182
765	Regulatory Commission Expenses (Amortized Rate Case Expense)		
770		1	
775	Bad Debt Expense Miscellaneous Expenses (includes Bank Service Fees)	-	1,820
	Total Wastewater Operation And Maintenance Expense	\$	34,492
	* This amount should tie to Sheet F-3.		

WASTEWATER OPERATION AND MAINTENANCE EXPENSE

WASTEWATER CUSTOMERS

	T	1	Number of Ac	tive Customers	Total Number of
Description (a)	Type of Meter ** (b)	Equivalent Factor (c)	Start of Year (d)	End of Year (e)	Meter Equivalent (c x e) (f)
Residential Service					
All meter sizes	D	1.0	174	174	174
General Service		10			
5/8" 3/4"	DD	1.0 1.5			
1"	D	2.5		-	
1 1/2"	D,T	5.0			
2"	D,C,T	8.0	1	1	8
3"	D	15.0			
3"	C	16.0			
3"	Т	17.5			
Unmetered Customers Other (Specify)					
D = Displacement		T . 4.1	475	476	407
C = Compound		Total	175	<u>· 175</u>	182
T = Turbine					

UTILITY NAME:

.

Vantage Oaks Utility LLC

YEAR OF REPORT DECEMBER 31, 2022

PUMPING EQUIPMENT

Lift Station Number Make or Type and nameplate	1	1		 	
data on pump				 	
Year installed	2005	2005	·	 	
Rated capacity				 	
Size	2HP	3HP		 	
Power:				 	
Electric	<u>;230V</u>	230		 	
Mechanical				 	
Nameplate data of motor				 	

SERVICE CONNECTIONS

	T			
Size (inches)	4	 	 	
Type (PVC, VCP, etc.)		 	 	·
Average length		 	 	
connections	<u>175</u>	 	 	
Added during upor		 	 	
Added during year		 	 	
End of year	175	 		
Give full particulars concerning				
inactive connections		 	 	
and the second	/	 ~	 	

COLLECTING AND FORCE MAINS

		Collecting	Mains	 Force Mains			
Size (inches) Type of main Length of main (nearest foot) Begining of year Added during year Retired during year End of year	8 PVC 5200 5200			4 PVC 300 300			

MANH

5200

MANHOLES

	r	r		
Size (inches)	4Ft			
	Precast			
Type of Manhole Number of Manholes:	Frecasi			
Beginning of year	32			
Added during year				
End of Year	32_			
			the second se	And the second sec

UTILITY NAME: Vant

.

YEAR OF REPO	RT
DECEMBER 31	2022

MASTER LIFT STATION PUMPS

Menufacturer Capacity (GPM's) Motor:	Hydromatic 115	Hydromat 135	ic	_	_	
Manufacturer Horsepower Power (Electric or	3	3				
Mechanicai)	Electric	Electric				·

PUMPING WASTEWATER STATISTICS

slewater	Customers	All All All All All All All
		All All All All
		All All All All
		All
		All
2,000		All
1,000		Al
000.		All
2,000		All
5.000	-	Ali
1,600	-	All
600		
	Concernance and the Party of	Contract of the second second
	0,000 2,000 5,000	0000 0000 0000 0000

S-5

.


GENERAL WASTEWATER SYSTEM INFORMATION

Furnish information below for each system. A separate page should be supplied where necessary.	
1. Present number of ERCs* now being served. 162	
2. Maximum number of ERCs* which can be served. 182	
3. Present system connection capacity (in ERCs*) using existing lines 162	
4. Future connection capacity (in ERCs*) upon service area buildout. Built Ou	
5. Estimated annual increase in ERCs*. None	
6 Describe any plans and estimated completion dates for any enlargements or improvements of this system.	
 If the utility uses reuse as a means of effluent disposal, provide a list of the reuse end users and the amount of reuse provided to each, if known. 	
8. If the utility does not engage in reuse, has a reuse feasibility study been completed? No If so, when?	
9. Has the utility been required by the DEP or water management district to implement reuse? No If so, what are the utility's plans to comply with this requirement?	
10. When did the company last file a capacity analysis report with the DEP? 1/2019	
11. If the present system does not meet the requirements of DEP rules, submit the following:	
a. Attach a description of the plant upgrade necessary to meet the DEP rules. b. Have these plans been approved by DEP?	
d. Attach plans for funding the required upgrading. e. Is this system under any Consent Order with DEP? No	
12. Department of Environmental Protection ID # FLA013897	
 An ERC is determined based on one of the following methods: (a) If actual flow data are available from the proceeding 12 months: Divide the total annual single family residence (SFR) gallons sold by the average number of single family residents (SFR) gallons sold by the average number of single family residence customers for the same period and divide the result by 365 days. 	
(b) If no historical flow data are available use: ERC ≠ (Total SFR gallons sold (omit 000/365 days/280 gallons per day).	

.

CERTIFICATION OF ANNUAL REPORT

I HEREBY CERTIFY, to the best of my knowledge and belief:



(signature of chief financial officer of the utility)

- Each of the four items must be certified YES or NO. Each item need not be certified by both officers. The items being certified by the officer should be indicated in the appropriate area to the left of the signature.
 - Notice: Section 837.06, Florida Statutes, provides that any person who knowingly makes a false statement in writing with the intent to mislead a public servant in the performance of his duty shall be guilty of a misdemeanor of the second degree.