#### OFFICIAL COPY Public Service Commission Do Not Remove from this Office

### CLASS "C"

### WATER AND/OR WASTEWATER UTILITIES

(Gross Revenue of Less Than \$200,000 Each)

# ANNUAL REPORT

WS172-11-AR

Northgate Properties, Inc. of Titusville Exact Legal Name of Respondent

Certificate Number(s)

Submitted To The

STATE OF FLORIDA

## **PUBLIC SERVICE COMMISSION**

FOR THE

'EAR ENDED DECEMBER 31, 20

2011

**GULATION** 

ဗ္ဗ

Form PSC/ECR (06-W (Rev. 12/99)

#### GENERAL INSTRUCTIONS

- 1. Prepare this report in conformity with the 1996 National Association of Regulatory Utility Commissioners (NARUC) Uniform System of Accounts for Water and Wastewater Utilities as adopted by Rule 25-30.115 (1), Florida Administrative Code.
- 2. Interpret all accounting words and phrases in accordance with the Uniform System of Accounts (USOA), Commission Rules and the definitions on the next page.
- Complete each question fully and accurately, even if it has been answered in a previous annual report. Enter the word "None" where it truly and completely states the fact.
- 4. For any question, section, or page which is not applicable to the respondent, enter the words "Not Applicable." Do not omit any pages.
- 5. Where dates are called for, the month and day should be stated as well as the year.
- 6. All schedules requiring dollar entries should be rounded to the nearest dollar.
- 7. Complete this report by means which result in a permanent record. You may use permanent ink or a typewriter. Do not use a pencil.
- 8. If there is not enough room on any schedule, an additional page or pages may be added provided the format of the added schedule matches the format of the schedule in the report. Additional pages should reference the appropriate schedules, state the name of the utility, and state the year of the report.
- 9. If it is necessary or desirable to insert additional statements for the purpose of further explanation of schedules, such statements should be made at the bottom of the page or on an additional page. Any additional pages should state the name of the utility and the year of the report, and reference the appropriate schedule.
- The utility shall file the original and two copies of the report with the Commission at the address below, and keep a copy for itself. Pursuant to Rule 25-30.110 (3), Florida Administrative Code, the utility must submit the report by March 31 for the preceeding year ending December 31.

Florida Public Service Commission Division of Economic Regulation 2540 Shumard Oak Boulevard Tallahassee, Florida 32399-0850

11. Pursuant to Rule 25-30.110 (7) (a), Florida Administrative Code, any utility that fails to file its annual report or extension on or before March 31, or within the time specified by any extension approved in writing by the Division of Economic Regulation, shall be subject to a penalty. The penalty shall be based on the number of calendar days elapsed from March 31, or from an approved extended filing date, until the date of filing. The date of filing shall be included in the days elapsed.

i

ADVANCES FOR CONSTRUCTION - This account shall include advances by or in behalf of customers for construction which are to be refunded either wholly or in part. (USOA)

ALLOWANCE FOR FUNDS USED DURING CONSTRUCTION (AFUDC) - This account shall include concurrent credits for allowance for funds used during construction based upon the net cost of funds used for construction purposes and a reasonable rate upon other funds when so used. Appropriate regulatory approval shall be obtained for "a reasonable rate". (Rule 25-30.116, Florida Administrative Code)

AMORTIZATION - The gradual extinguishment of an amount in an account by distributing such amount over a fixed period, over the life of the asset or liability to which it applies, or over the period during which it is anticipated the benefit will be realized. (USOA)

CONTRIBUTIONS IN AID OF CONSTRUCTION (CIAC) - Any amount or item of money, services, or property received by a utility, from any person or governmental agency, any portion of which is provided at no cost to the utility, which represents an addition or transfer to the capital of the utility, and which is utilized to offset the acquisition, improvement, or construction costs of the utility's property, facilities, or equipment used to provide utility services to the public. (Section 367.021 (3), Florida Statutes)

CONSTRUCTION WORK IN PROGRESS (CWIP) - This account shall include the cost of water or wastewater plant in process of construction, but not yet ready for services. (USOA)

DEPRECIATION - The loss in service value not restored by current maintenance, incurred in connection with the consumption or prospective retirement of utility plant in the course of service from causes which are known to be in the current operation and against which the utility is not protected by insurance. (Rule 25-30.140 (i), Florida Administrative Code)

EFFLUENT REUSE - The use of wastewater after the treatment process, generally for reuse as irrigation water or for in plant use. (Section 367.021 (6), Florida Statutes)

EQUIVALENT RESIDENTIAL CONNECTION (ERC) - (WATER) - (Rule 25-30.515 (8), Florida Administrative Code)

- (a) 350 gallons per day;
- (b) The number of gallons a utility demonstrates in the average daily flow for a single family unit; or
- (c) The number of gallons which has been approved by the DEP for a single family residential unit.

EQUIVALENT RESIDENTIAL CONNECTION (ERC) - (WASTEWATER) - Industry standard of 80% of Water ERC or 280 gallons per day for residential use.

GUARANTEED REVENUE CHARGE - A charge designed to cover the utility's costs including, but not limited to the cost of the operation, maintenance, depreciation, and any taxes, and to provide a reasonable return to the utility for facilities, a portion of which may not be used and useful to the utility or its existing customers. (Rule 25-30.515 (9), Florida Administrative Code)

LONG TERM DEBT - All Notes, Conditional Sales Contracts, or other evidences of indebtedness payable more than one year from date of issue. (USOA)

PROPRIETARY CAPITAL (For proprietorships and partnerships only) - The investment of a sole proprietor, or partners, in an unincorporated utility. (USOA)

RETAINED EARNINGS - This account reflects corporate earnings retained in the business. Credits would include net income or accounting adjustments associated with correction of errors attributable to a prior period. Charges to this account would include net losses, accounting adjustments associated with correction of errors attributable to a prior period or dividends. (USOA)

#### TABLE OF CONTENTS

FINANCIAL SECTION	PAGE
Identification	F-2
Income Statement	F-3
Comparative Balance Sheet	F-4
Gross Utility Plant	F-5
Accumulated Depreciation and Amortization of Utility Plant	F-5
Capital Stock	F-6
	F-6
Retained Earnings	F-6
Proprietary Capital	F-6
Long Term Debt	
Tax Expense	F-7
Payment for Services Rendered by Other Than Employees	F-7
Contributions in Aid of Construction	F-8
Cost of Capital Used for AFUDC Calculation	F-9
Capital Structure Adjustments	F-10
WATER OPERATING SECTION	PAGE
Water Utility Plant Accounts	W-1
Analysis of Accumulated Depreciation by Primary Account - Water	W-2
Water Operation and Maintenance Expense	W-3
Water Customers	W-3
Pumping and Purchased Water Statistics and Mains	W-4
Wells and Well Pumps, Reservoirs, and High Service Pumping	W-5
Sources of Supply and Water Treatment Facilities	W-6
General Water System Information	W-7
WASTEWATER OPERATING SECTION	PAGE
Wastewater Utility Plant Accounts	S-1
Analysis of Accumulated Depreciation by Primary Account - Wastewater	S-2
Wastewater Operation and Maintenance Expense	S-3
Wastewater Customers	S-3
Pumping Equipment, Service Commections, Collecting and Force Mains and Manholes	S-4
Treatment Plant, Master Lift Station Pumps and Pumping Wastewater Statistics	S-5
General Wastewater System Information	S-6
VERIFICATION SECTION	PAGE

# FINANCIAL

# SECTION

#### REPORT OF

Northgate Properties, Inc. of Titusville					
(EXAC	CT NAME OF UTILITY)				
3277 First Ave	3277 First Ave				
Mims, FL 32754	Mims, FL 32754	Brevard			
Mailing Address	Street Address	County			
Telephone Number 321-267-0144 Date Utility First Organized					
Fax Number 321-267-0501 E-mail Address morthgateprope@cfl.rr.com					
Sunshine State One-Call of Florida, Inc. Member No.					
Check the business entity of the utility as filed with the Inte	ernal Revenue Service:				
Individual Sub Chapter S Corporation	x 1120 Corporation	Partnership			
Name, Address and phone where records are located:	Northgate Properties, 3277 First Ave, Mims, Fl	32754			
321-267-0144	·				
Name of subdivisions where services are provided:	ame of subdivisions where services are provided:				

#### CONTACTS:

Name	Title	Principal Business Address	Salary Charged Utility
Person to send correspondence: Lester E Grooms, Jr	VP & Reg Agt	3277 First Ave, Mims, FL	
Person who prepared this report: Lester E Grooms, Jr			
Officers and Managers: <u>Nancy G Evans</u> <u>Lester E Grooms, JR</u> Karen G Plants	VP & Treas VP & Reg Agt VP & Sec'y	3277 First Ave, Mims, FL 3277 First Ave, Mims, FL 3277 First Ave, Mims, FL	\$ \$ \$ \$ \$ \$ \$ \$ \$ \$ \$ \$ \$ \$ \$ \$ \$ \$ \$

Report every corporation or person owning or holding directly or indirectly 5 percent or more of the voting securities of the reporting utility:

Name	Percent Ownership in Utility	Principal Business Address	Salary Charged Utility
			\$ \$ \$ \$ \$ \$ \$ \$ \$ \$ \$ \$ \$ \$ \$ \$ \$ \$ \$

#### UTILITY NAME: Northgate Properties, Inc of Titusville

## YEAR OF REPORT DECEMBER 31,

2011

Account Name	Ref. Page	Water	Wastewater	Other	Totai Company
Gross Revenue: Residential	rugo	\$ 24,898	\$ 20,506		\$45,404
Commercial Industrial Multiple Family Guaranteed Revenues Other (Specify)		4 <u>24,030</u> <u>377</u>	· <u> </u>	\$	377           377
Total Gross Revenue		\$25,275	\$20,506	\$	\$45,781
Operation Expense (Must tie to pages W-3 and S-3)	W-3 S-3	\$45,314_	\$30,208_	\$	\$75,522
Depreciation Expense	F-5	1,023	475		1,498
CIAC Amortization Expense_	F-8				
Taxes Other Than Income	F-7	1,137	923		2,060
Income Taxes	F-7				
Total Operating Expense		\$47,474	31,606		\$ 79,080
Net Operating Income (Loss)		\$	\$	\$	\$33,299
Other Income: Nonutility Income		\$	\$	\$	\$
Other Deductions:					
Miscellaneous Nonutility Expenses Interest Expense		\$	\$	\$	\$
Net Income (Loss)		\$	\$ <u>-11,100</u>	\$	\$33,299

INCOME STATEMENT

UTILITY NAME: Northgate Properties, Inc of Titusville

#### YEAR OF REPORT DECEMBER 31,

2011

ACCOUNT NAME	Reference Page	Current Year	Previous Year
Assets:			
Utility Plant in Service (101-105)	F-5,W-1,S-1	\$100033	\$100033
Amortization (108)	F-5,W-2,S-2	96476	94978
Net Utility Plant		\$3557_	\$5055
Cash			
Customer Accounts Receivable (141) Other Assets (Specify):			
Total Assets		\$	\$
Liabilities and Capital:			
Common Stock Issued (201) Preferred Stock Issued (204)	F-6 F-6	, 	
Other Paid in Capital (211) Retained Earnings (215)	F-6		
Propietary Capital (Proprietary and partnership only) (218)	F-6		······
Total Capital		\$	\$
Long Term Debt (224)Accounts Payable (231)	F-6	\$	\$
Notes Payable (232) Customer Deposits (235)	1		
Accrued Taxes (236) Other Liabilities (Specify)		2060_	1901
Absorbed by entity's funds from other operations		1497	3154
Advances for Construction			
Construction - Net (271-272)	F-8		¢ 5055
Total Liabilities and Capital		\$ <u>3557</u>	\$ <u>5055</u>

#### COMPARATIVE BALANCE SHEET

#### UTILITY NAME Northgate Properties, Inc of Titusville

#### YEAR OF REPORT DECEMBER 31, 2011

GROSS UTILITY PLANT					
Plant Accounts: (101 - 107) inclusive	Water	Wastewater	Plant other Than Reporting Systems	Total	
Utility Plant in Service (101)	\$68915_	\$31118_	\$	\$100033_	
Construction Work in Progress					
Other (Specify)					
Total Utility Plant	\$68915	\$31118	\$	\$	

ACCUMULATED DEPRECIATION (A/D) AND AMORTIZATION OF UTILITY PLANT.

Account 108	Water	Wastewater	Other Than Reporting Systems	Total
Balance First of Year	\$65463	\$29515	\$	\$ <u>94978</u>
Add Credits During Year: Accruals charged to depreciation account Salvage Other Credits (specify)		\$475_	\$	\$1498_
Total Credits (specify)		\$	\$	\$
Deduct Debits During Year: Book cost of plant retired Cost of removal Other debits (specify)	\$	\$	\$	\$
Total Debits	\$	\$	\$	\$
Balance End of Year	\$ <u> </u>	\$ <u> </u>	\$	\$ <u>96476</u>

#### UTILITY NAME: Northgate Properties, Inc of Titusville

.

#### YEAR OF REPORT DECEMBER 31, 2011

#### CAPITAL STOCK (201 - 204)

NONE	Common Stock	Preferred Stock
Par or stated value per share Shares authorized Shares issued and outstanding Total par value of stock issued Dividends declared per share for year		

#### RETAINED EARNINGS (215)

NONE	Appropriated	Un- Appropriated
Balance first of year Changes during the year (Specify):	\$	\$
Balance end of year	\$	\$

#### PROPRIETARY CAPITAL (218)

NONE	Proprietor Or Partner	Partner
Balance first of year Changes during the year (Specify):	\$	\$
Balance end of year	\$	\$

#### LONG TERM DEBT (224)

Description of Obligation (Including Date of Issue and Date of Maturity):	NONE	Inter Rate	rest # of Pymts	Principal per Balance Sheet Date
				\$
Total			,	\$

#### UTILITY NAME: Northage Properties, Inc. of Titusville

YEAR OF REPORT	
DECEMBER 31,	2011

TAX EXPENSE

(a)	Water	Wastewater	Other	Total
	(b)	(c)	(d)	(e)
Income Taxes: Federal income tax State income Tax Taxes Other Than Income: State ad valorem tax Local property tax Regulatory assessment fee Other (Specify) Total Tax Expense	\$ 1137 \$1137	\$   \$ \$ 923	\$ \$	\$  2060 \$  \$ 2060

#### PAYMENTS FOR SERVICES RENDERED BY OTHER THAN EMPLOYEES

Report all information concerning outside rate, management, construction, advertising, labor relations, public relations, or other similiar professional services rendered the respondent for which aggregate payments during the year to any corporation, partnership, individual, or organization of any kind whatever amounting to \$500 or more.

Name of Recipient	Water Amount	Wastewater Amount	Description of Service
Space Coast Water & Wastewater USTI ADP & Associates	\$ <u>16463</u> \$ <u>377</u> \$ <u>1365</u> \$ \$ \$ \$ \$ \$ \$ \$ \$ \$ \$ \$ \$ \$ \$ \$ \$ \$ \$ \$ \$ \$ \$ \$ \$ \$ \$ \$ \$ \$ \$ \$ \$ \$ \$ \$ \$ \$ \$ \$ \$ \$ \$ \$ \$ \$ \$ \$ \$ \$ \$ \$ \$ \$ \$ \$ \$ \$ \$ \$ \$ \$ \$ \$ \$ \$ \$ \$ \$ \$ \$ \$ \$ \$ \$ \$ \$ \$ \$ \$ \$ \$ \$ \$ \$ \$ \$ \$ \$ \$ \$ \$ \$ \$ \$ \$ \$ \$ \$ \$ \$ \$ \$ \$ \$ \$ \$ \$ \$ \$ \$ \$ \$ \$ \$ \$ \$ \$ \$ \$ \$ \$ \$ \$ \$ \$ \$ \$ \$ \$ \$ \$ \$ \$ \$ \$ \$ \$ \$ \$ \$ \$ \$ \$ \$ \$ \$ \$ \$ \$ \$ \$ \$ \$ \$ \$ \$ \$ \$ \$ \$ \$ \$ \$ \$ \$ \$ \$ \$ \$ \$ \$ \$ \$ \$ \$ \$ \$ \$ \$ \$ \$ \$ \$ \$ \$ \$ \$ \$ \$ \$ \$ \$ \$ \$ \$ \$ \$ \$ \$ \$ \$ \$ \$ \$ \$ \$ \$ \$ \$ \$ \$ \$ \$ \$ \$ \$ \$ \$ \$ \$ \$ \$ \$ \$ \$ \$ \$ \$ \$ \$ \$ \$ \$ \$ \$ \$ \$ \$ \$ \$ \$ \$ \$ \$ \$ \$ \$ \$ \$ \$	\$ 252	Monthly services Billing program & supplies Permits

#### UTILITY NAME: Northgate Properties, Inc of Titusville

#### YEAR OF REPORT DECEMBER 31, 2011

#### CONTRIBUTIONS IN AID OF CONSTRUCTION (271)

	(a) NONE	Water (b)	Wastewater (c)	Total (d)
1) 2)	Balance first of yearAdd credits during year	\$ \$	\$\$	\$ \$
3) 4) 5) 6)	Total         Deduct charges during the year         Balance end of year         Less Accumulated Amortization			
7)	Net CIAC	\$	\$	\$

#### ADDITIONS TO CONTRIBUTIONS IN AID OF CONSTRUCTION DURING YEAR (CREDITS)

Report below all developers or agreements from which cash or received during the year.		Indicate "Cash" or "Property"	Water	Wastewater
· · · · · · · · · · · · · · · · · · ·				
Sub-total			\$	\$
	pacity charges, main and customer connec uring the year.	tion		
Description of Charge	Number of Connections	Charge per Connection		
		\$	\$	\$
		·		
Total Credits During Year (Must agr	ee with line # 2 above	J	s	\$ ·
		··/	·	* <u> </u>

#### ACCUMULATED AMORTIZATION OF CIAC (272)

Balance First of Year      Add Debits During Year:      Deduct Credits During Year:	<u>Water</u> \$	Wastewater           \$	<u>Total</u> \$
F8			•

\*\* COMPLETION OF SCHEDULE REQUIRED ONLY IF AFUDC WAS CHARGED DURING YEAR \*\*

UTILITY NAME Northgate Properties, Inc of Titusville

YEAR OF REPORT DECEMBER 31, 2011

#### SCHEDULE "A"

#### SCHEDULE OF COST OF CAPITAL USED FOR AFUDC CALCULATION (1)

Class of Capital (a)	Dollar Amount (b)	Percentage of Capital (c)	Actual Cost Rates (d)	Weighted Cost [c x d ] (e)
Common Equity	\$	%	%	%
Preferred Stock		%	%	%
Long Term Debt	·	%	%	%
Customer Deposits	· · · · · · · · · · · · · · · · · · ·	%	%	%
Tax Credits - Zero Cost		%	0.00 %	%
Tax Credits - Weighted Cost		%	%	%
Deferred Income Taxes		%	%	%
Other (Explain)	·	%	%	%
Total	\$	<u>    100.00 </u> %		%

(1) Must be calculated using the same methodology used to calculate AFUDC rate approved by the Commission.

#### APPROVED AFUDC RATE

Current Commission approved AFUDC rate: \_\_\_\_\_\_ %
Commission Order Number approving AFUDC rate: \_\_\_\_\_\_

#### \*\* COMPLETION OF SCHEDULE REQUIRED ONLY IF AFUDC WAS CHARGED DURING YEAR \*\*

UTILITY NAME Northgate Properties, Inc of Titusville

٠

YEAR OF REPORT DECEMBER 31, 2011

#### SCHEDULE "B"

#### SCHEDULE OF CAPITAL STRUCTURE ADJUSTMENTS

Class of Capital (a)	Per Book Balance (b)	Non-utility Adjustments (c)	Non-juris. Adjustments (d)	Other (1) Adjustments (e)	Capital Structure Used for AFUDC Calculation (f)
Common Equity Preferred Stock Long Term Debt Customer Deposits Tax Credits-Zero Cost Tax Credits-Weighted Cost of Capital Deferred Income Taxes Other (Explain) Total	\$	\$	\$	\$	\$  \$

(1) Explain below all adjustments made in Column (e):

-				
	and a second			 
				 the second se
		,	······	 
			and the second sec	

# WATER OPERATING SECTION

#### UTILITY NAME:

.

Northgate Properties, Inc of Titusville

#### YEAR OF REPORT 2011

DECEMBER 31,

#### WATER UTILITY PLANT ACCOUNTS

Acct. No. (a)	Account Name (b)	Previous Year (c)	Additions (d)	Retirements (e)	Current Year (f)
301	Organization	\$	\$	\$	\$
302	Franchises				
303	Land and Land Rights Structures and Improvements				
304	Structures and Improvements	25000			25000
305	Collecting and Impounding Reservoirs				
306	Lake, River and Other Intakes				9883
307	Wells and Springs	· · · · · · · · · · · · · · · · · · ·			
308	Wells and Springs Infiltration Galleries and Tunnels				
309	Supply Mains				
310	Supply Mains Power Generation Equipment	2683			2683
311	Pumping Equipment	6245			6245
320	Water Treatment Equipment	3903			3903
330	Distribution Reservoirs and Standpipes	8061			8061
331	Transmission and Distribution				
333	Services				
334	Meters and Meter	1			12618
335		12010			12010
336	Hydrants Backflow Prevention Devices				
339	Other Plant and				
340	Miscellaneous Equipment Office Furniture and				
	Equipment				
341	Transportation Equipment	522			522
342	Stores Equipment				
343	Tools, Shop and Garage Equipment				
344	Laboratory Equipment				
345	Power Operated Equipment				
346	Communication Equipment				
347	Miscellaneous Equipment				
348	Other Tangible Plant	i ———			
	Total Water Plant	\$ <u>68915</u>	\$	\$	\$ <u>68915</u>

#### UTILITY NAME: Northgate Properties, Inc of Titusville

#### YEAR OF REPORT DECEMBER 31, 2011

#### ANALYSIS OF ACCUMULATED DEPRECIATION BY PRIMARY ACCOUNT - WATER

		Average	Average		Accumulated			Accum. Depr.
		Service	Salvage	Depr.	Depreciation			Balance
Acct.		Life in	in	Rate	Balance			End of Year
No.	Account	Years	Percent	Applied	Previous Year	Debits	Credits	(f-g+h=i)
(a)	(b)	(c)	(d)	(e)	(f)	(g)	(h)	(i)
<u>(a)</u>	(6)	(0)	(u)	(6)	()	(9/	(1)	
304	Structures and improvements	30	%	%	\$ 25000	\$	\$	\$ 25000
305	Collecting and Impounding							
	Reservoirs		%	%				
306	Lake, River and Other Intakes		%	%				
307	Wells and Springs	15	%	%	9858		25	9883
308	Infiltration Galleries &							
	Tunnels	·	%	%				
309	Supply Mains		%	%				
310	Power Generating Equipment	10	%	%	2475		69	2544
311	Pumping Equipment	7	%	%	5721		111	5832
320	Water Treatment Equipment	7	%	%	3180		206	3386
330	Distribution Reservoirs &	i	/0	//				
	Standpipes	10	%	%	6137		564	6701
331	Trans. & Dist. Mains		%	%				
333			%	%				
334	Services Meter & Meter Installations	15	%	%	12570		48	12618
335	Lludranta		%	%				
336	Backflow Prevention Devices		%	%				
339	Other Plant and Miscellaneous	·	//	/0				
000	Equipment		%	%	ļ			•
340	Office Furniture and		/0	/0	· · · · ·			
340	Equipment		%	%				
341	Transportation Equipment		%					522
341	Stores Equipment		%	and the second se				
			70	70				
343	Tools, Shop and Garage		%	%				
	Équipment							·
344	Laboratory Equipment	ī	%	%				
345	Power Operated Equipment		%					·
346	Communication Equipment		%					
347	Miscellaneous Equipment		%	and the second sec	the second se			
348	Other Tangible Plant	Г	%	%			· · · · · · · · · · · · · · · · · · ·	
1	Totals				\$ 65463	\$	\$ 1023	\$66486_

\* This amount should tie to Sheet F-5.

w2

,

#### UTILITY NAME: Northgate Properties, Inc of Titusville

•

#### YEAR OF REPORT DECEMBER 31, 2011

#### WATER OPERATION AND MAINTENANCE EXPENSE

Acct.			<u></u>
No.	Account Name		Amount
601	Salaries and Wages - Employees	\$_	
603	Salaries and Wages - Officers, Directors, and Majority Stockholders	Ι_	
604	Employee Pensions and Benefits	Ι_	
610	Purchased Water		
615	Purchased Power	· _	8324
616	Fuel for Power Production		
618	Chemicals		2291
620	Materials and Supplies	-	
630	Contractual Services:	-	
	Billing		
	Professional	-	1365
	Testing	-	17133
	Other	-	120
640	Rents	- 1	
650	Transportation Expense	-	
655	Insurance Expense	-	
665	Regulatory Commission Expenses (Amortized Rate Case Expense)	-	
670	Bad Debt Expense	-	
675	Miscellaneous Expenses		16081
	Total Water Operation And Maintenance Expense	\$	45314
	* This amount should tie to Sheet F-3.		

#### WATER CUSTOMERS

Description (a)	Type of Meter ** (b)	Equivalent Factor (c)	Number of Act Start of Year (d)	tive Customers End of Year (e)	Total Number of Meter Equivalents (c x e) (f)
Residential Service5/8"3/4"1"1 1/2"General Service5/8"3/4"1"1 1/2"2"3"3"3"3"Unmetered CustomersOther (Specify)	D D D,T D,T D D,T D,C,T D,C,T C T	1.0 1.5 2.5 5.0 1.0 1.5 2.5 5.0 8.0 15.0 16.0 17.5			
** D = Displacement C = Compound T = Turbine	<u></u>	Total	246.	246	246

403

٠

#### UTILITY NAME:\_\_\_\_\_ Northgate Properties, Inc. of Titusville

YEAR OF REPORT DECEMBER 31, 2011

#### SYSTEM NAME:

#### PUMPING AND PURCHASED WATER STATISTICS

(a)	Water Purchased For Resale (Omit 000's) (b)	Finished Water From Wells (Omit 000's) (c)	Recorded Accounted For Loss Through Line Flushing Etc. (Omit 000's) (d)	Total Water Pumped And Purchased (Omit 000's) [ (b)+(c)-(d) ] (e)	Water Sold To Customers (Omit 000's) (f)
January February March April May June July August					<u>    1163</u> <u>    976</u> <u>    1962</u> 731
August          September          October          November          December          Total for Year					627 663 6122

If water is purchased for resale, indicate the following:

Point of delivery\_\_\_\_

If water is sold to other water utilities for redistribution, list names of such utilities below:

#### MAINS (FEET)

Kind of Pipe (PVC, Cast Iron, Coated Steel, etc.)	Diameter of Pipe	First of Year	Added	Removed or Abandoned	End of Year
Raw Waterline         Treated Water         Raw line         Treated Main	4"       2"       2"	2420 8575 800 8050			2420 8575 800 8050

W-4

Vendor\_

UTILITY NAME:\_\_\_\_\_ Northgate Properties, Inc of Titusville

YEAR OF REPORT DECEMBER 31, 2011

SYSTEM NAME:\_\_\_\_

#### WELLS AND WELL PUMPS

(a)	(b)	(c)	(d)	(e)
Year Constructed Types of Well Construction	1973	1995	2007 - 10 	
and Casing	Drilled Steel Rotary	Drilled Steel Rotary		
Depth of Wells	100ft 8"	130 ft 4"		
Diameters of Wells Pump - GPM	<u> </u>	4 60		
Motor - HP Motor Type *	3	3		
Yields of Wells in GPD Auxiliary Power	108,000 None	86,400 Yes		
* Submersible, centrifugal, etc.				

#### RESERVOIRS

(a)	(b)	(c)	(d)	(e)
Description (steel, concrete)	Steel Pressure	Steel Storage	Steel Pressure	
Capacity of Tank	5,000 gal	20,000 gal	2,000 gal	
Ground or Elevated	Ground	Ground	Ground	

#### HIGH SERVICE PUMPING

(a)	(b)	(c)	(d)	(e)
<u>Motors</u> Manufacturer Type Rated Horsepower	AD Smith Sub 3	Marathon Elec `1 PH 3	Century Elec 1 PH 2	
Pumps Manufacturer Type Capacity in GPM Average Number of Hours Operated Per Day Auxiliary Power	Grunfus Sub 78 1/2 avg None	Red Jacket Centrifugal 50 9 None	Red Jacket Centrifugal 30 None None	

UTILITY NAME:\_\_\_

.

Northgate Properties, Inc of Titusville

YEAR OF REPORT DE 2011

SOURCE OF SUPPLY

List for each source of supply	( Ground, Surface, Purchas	sed Water etc.)	
Permitted Gals. per day Type of Source	80,000 Well		

#### WATER TREATMENT FACILITIES

List for each Water Treatment	Facility:	
Туре	Sub	
Make	Starite	
Permitted Capacity (GPD)	80,000	
High service pumping		
Gallons per minute	100	
Reverse Osmosis	n/a	
Lime Treatment		
Unit Rating	n/a	 
Filtration		
Pressure Sq. Ft	50 lbs	
Gravity GPD/Sq.Ft.		
Disinfection		
Chlorinator	Gas	
Ozone		
Other		 ·
Auxiliary Power	2 generators	 

UTILITY NAME:\_\_\_\_ Northgate Properties, Inc. of Titusville

SYSTEM NAME:\_\_\_\_

,

٠

#### **GENERAL WATER SYSTEM INFORMATION**

	Furnish information below for each system. A separate page should be supplied where necessary.
1.	Present ERC's * the system can efficiently serve 560 g/365/350
nber o	f ERCs * which can be served
3.	Present system connection capacity (in ERCs *) using existing lines.
4.	Future connection capacity (in ERCs *) upon service area buildout.
5.	Estimated annual increase in ERCs *.
6.	Is the utility required to have fire flow capacity? If so, how much capacity is required?
7.	Attach a description of the fire fighting facilities.
8.	Describe any plans and estimated completion dates for any enlargements or improvements of this system.
9.	When did the company last file a capacity analysis report with the DEP?
10.	If the present system does not meet the requirements of DEP rules, submit the following:
	a. Attach a description of the plant upgrade necessary to meet the DEP rules.
	b. Have these plans been approved by DEP?
	c. When will construction begin?
	d. Attach plans for funding the required upgrading.
	e. Is this system under any Consent Order with DEP?
11.	Department of Environmental Protection ID #
12.	Water Management District Consumptive Use Permit #
	a. Is the system in compliance with the requirements of the CUP?
	b. If not, what are the utility's plans to gain compliance?
	<ul> <li>* An ERC is determined based on one of the following methods:         <ul> <li>(a) If actual flow data are available from the proceeding 12 months:</li> <li>Divide the total annual single family residence (SFR) gallons sold by the average number of single family residents (SFR) gallons sold by the average number of single family residence customers for the same period and divide the result by 365 days.</li> </ul> </li> </ul>
	(b) If no historical flow data are available use: ERC = (Total SFR gallons sold (omit 000/365 days/350 gallons per day).
	$\omega \gamma$

# WASTEWATER OPERATING

SECTION

#### UTILITY NAME:

#### Northgate Properties, Inc. of Titusville

#### YEAR OF REPORT DECEMBER 31, 2011

	<u> </u>		I		
Acct.		Previous			Current
No.	Account Name	Year	Additions	Retirements	Year
(a)	(b)	(C)	(d)	(e)	(f)
(~)		(-)	(-)	(.,	
351	Organization	\$	\$	\$	\$
352	Franchises				
353	Land and Land Rights				
354	Structures and Improvements				
355	Power Generation Equipment	25000			25000
360	Collection Sewers - Force				
361	Collection Sewers - Gravity				
362	Collection Sewers - Gravity Special Collecting Structures	2294			2294
363	Services to Customers				
364	Flow Measuring Devices				
365	Flow Measuring Installations				
370	Receiving Wells				
371	Receiving Wells Pumping Equipment Treatment and Disposal	475			475
380	Treatment and Disposal				
	Equipment				
381	Plant Sewers				
382	Outfall Sewer Lines				
389	Other Plant and Miscellaneous				
	Equipment				
390	Office Furniture and				
	Equipment				
391	Transportation Equipment				
392	Stores Equipment				
393	Tools, Shop and Garage				
	Equipment				
394	Laboratory Equipment				
395	Power Operated Equipment				
396	Communication Equipment		-		
397	Miscellaneous Equipment				3349
398	Other Tangible Plant		-		
	Total Wastewater Plant	\$ <u>31118</u>	\$	\$	\$ <u>31118</u> *

#### WASTEWATER UTILITY PLANT ACCOUNTS

\* This amount should tie to sheet F-5.

#### UTILITY NAME: Northgate Properties, Inc. of Titusville

#### YEAR OF REPORT DECEMBER 31, 2011

#### ANALYSIS OF ACCUMULATED DEPRECIATION BY PRIMARY ACCOUNT - WASTEWATER

Acct. No. (a)	Account (b)	Average Service Life in Years (c)	Average Salvage in Percent (d)	Depr. Rate Applied (e)	Accumulated Depreciation Balance Previous Year (f)	Debits (g)	Credits (h)	Accum. Depr. Balance End of Year (f-g+h=i) (i)
354	Structures and Improvements	30	%	%	\$ 25000	\$	\$	\$ 25000
355	Power Generation Equipment	00	%	%		·	·	· <u> </u>
360	Collection Sewers - Force		%	~~~~~~~~~~~~~~~~~~~~~~~~~~~~~~~~~~~~~~~				
361	Collection Sewers - Gravity	ī ———	~~~~~~~~~~~~~~~~~~~~~~~~~~~~~~~~~~~~~~~	%	· · · · · · · · · · · · · · · · · · ·			
362	Special Collecting Structures	10	%		1065		328	1393
363	Services to Customers		%	~%				
364	Flow Measuring Devices		%	~ %				
365	Flow Measuring Installations		%	%				
370	Receiving Wells		%	%				
371	Pumping Equipment	7	%	%	181		68	249
380	Treatment and Disposal							
	Equipment	-	%					
381	Plant Sewers		%	%			1	
382	Outfall Sewer Lines		%	%				
389	Other Plant and Miscellaneous							
	Equipment		%	%				
390	Office Furniture and							
	Equipment		%					
391	Transportation Equipment		%	%				
392	Stores Equipment		%	%				
393	Tools, Shop and Garage							
			%		the second se			
394	Laboratory Equipment		%					
395	Power Operated Equipment		%					
396	Communication Equipment		%					
397	Miscellaneous Equipment	7	%	the state of the s			79	3348
398	Other Tangible Plant	ī ——	%	%				
	Totals	и . 1			\$29515	\$	\$	\$29990
L					L			

\* This amount should tie to Sheet F-5.

S-2

UTILITY NAME Northgate Properties, Inc. of Titusville

#### YEAR OF REPORT DECEMBER 31, 2011

#### WASTEWATER OPERATION AND MAINTENANCE EXPENSE

Acct.		
<u>No.</u>	Account Name	Amount
701	Salaries and Wages - Employees	\$
703	Salaries and Wages - Officers, Directors, and Majority Stockholders	
704	Employee Pensions and Benefits	
710	Purchased Wastewater Treatment	
711	Sludge Removal Expense	
715	Purchased Power	5549
716	Fuel for Power Production	
718	Chemicals	1527
720	Materials and Supplies	
730	Contractual Services:	
	Billing	
	Professional	910
	Testing	11422
	Other	80
740	Rents	
750	Transportation Expense	
755	Insurance Expense	
765	Regulatory Commission Expenses (Amortized Rate Case Expense)	
770	Bad Debt Expense	
775	Miscellaneous Expenses	10720
	Total Wastewater Operation And Maintenance Expense	\$30208
	<ul> <li>* This amount should tie to Sheet F-3.</li> </ul>	

#### WASTEWATER CUSTOMERS

	Type of	Equivalent	Number of Act Start	ive CustomersTotal I End ler	Number of Equivalents
Description	Meter **	Factor	of Year	of Year	(cxe)
(a)	(b)	(c)	(d)	(e)	(f)
Residential Service					
All meter sizes	D	1.0	245	245	245
General Service					
5/8"	D	1.0			
3/4"	D	1.5			
1"	D	2.5			
1 1/2"	D,T	5.0			
2"	D,C,T	8.0			
3"	D	15.0			
3"	С	16.0			
3"	Т	17.5			
Unmetered Customers					
Other (Specify)					
* D = Displacement					
C = Compound		Total	245	245	24
T = Turbine					

SZ

,

,

#### UTILITY NAME:\_\_\_\_\_ Northgate Properties, Inc of Titusville

#### YEAR OF REPORT DECEMBER 31,

#### PUMPING EQUIPMENT

Lift Station Number	One		Two	
data on pump	Gorman Rupp		<u>Gorman</u> Rupp	 
Year installed Rated capacity Size	1969 80 GPM		1969 80 GPM	 
Power: Electric Mechanical	<u>x</u>	·	<u>x</u>	
Nameplate data of motor	<u>2 HP</u>		<u>2 HP</u>	 

#### SERVICE CONNECTIONS

Size (inches)	4"	 		
Type (PVC, VCP, etc.)	PVC	 		
Average length				
Number of active service				
connections	245			
	<u>245</u> 245	 		
Beginning of year		 		
Added during year	0	 		
Retired during year	<u>0</u> 245			
End of year	245			
Give full particulars concerning		 		
inactive connections	None			
		 	<u> </u>	

#### COLLECTING AND FORCE MAINS

		Collecting	Mains		Force M	lains
Size (inches) Type of main Length of main (nearest foot) Begining of year Added during year Retired during year End of year	8"  0  9215			3" 2250 0 2250 2250		

#### MANHOLES

Size (inches) Type of Manhole Number of Manholes: Beginning of year Added during year Retired during year End of Year	24"       		 
· · ·	Ş-	-4	

UTILITY NAME:\_\_\_\_\_ Northgate Properties, Inc of Titusville

SYSTEM NAME:

#### TREATMENT PLANT

YEAR OF REPORT

2011

DECEMBER 31,

Manufacturer Type "Steel" or "Concrete" Total Permitted Capacity Average Daily Flow Method of Effluent Disposal_ Permitted Capacity of Disposa Total Gallons of Wastewater treated	· · · · · · · · · · · · · · · · · · ·	

#### MASTER LIFT STATION PUMPS

Manufacturer	ManufacturerCapacity (GPM's) Motor:	<u>Gorman</u> 80 GPM	<u>Gorma</u> n 80 GPM	<u>Gorma</u> n 80 GPM	<u>Gorman</u> 80 GPM	·	
Mechanical) E E E E	Horsepower Power (Electric or	<u> </u>	<u>2</u> E	2 E	2 E		

#### PUMPING WASTEWATER STATISTICS

Months	Gallons of Treated Wastewater	Effluent Reuse Galions to Customers	Effluent Gallons Disposed of on site
January February March April June July August September October November December Total for year			
If Wastewater Treatment is pur	rchased, indicate the vendor:		

#### SYSTEM NAME:\_\_

٠

,

#### **GENERAL WASTEWATER SYSTEM INFORMATION**

	Furnish information below for each system. A separate page should be supplied where necessary.
	1. Present number of ERCs* now being served.
	2. Maximum number of ERCs* which can be served.
	3. Present system connection capacity (in ERCs*) using existing lines.
	4. Future connection capacity (in ERCs*) upon service area buildout.
	5. Estimated annual increase in ERCs*.
6	. Describe any plans and estimated completion dates for any enlargements or improvements of this system
	<ol> <li>If the utility uses reuse as a means of effluent disposal, provide a list of the reuse end users and the amount of reuse provided to each, if known.</li> </ol>
	8. If the utility does not engage in reuse, has a reuse feasibility study been completed?
	If so, when?
	9. Has the utility been required by the DEP or water management district to implement reuse?
	If so, what are the utility's plans to comply with this requirement?
	10. When did the company last file a capacity analysis report with the DEP?
	11. If the present system does not meet the requirements of DEP rules, submit the following:
2	<ul> <li>a. Attach a description of the plant upgrade necessary to meet the DEP rules.</li> <li>b. Have these plans been approved by DEP?</li></ul>
	e. Is this system under any Consent Order with DEP?
	<ul> <li>* An ERC is determined based on one of the following methods:         <ul> <li>(a) If actual flow data are available from the proceeding 12 months: Divide the total annual single family residence (SFR) gallons sold by the average number of single family residents (SFR) gallons sold by the average number of single family residence customers for the same period and divide the result by 365 days.</li> <li>(b) If no historical flow data are available use:</li> </ul> </li> </ul>
	ERC = (Total SFR gallons sold (omit 000/365 days/280 gallons per day).

UTILITY NAME: NORTHGATE PRODENTIES

TINSVILLE

YEAR OF REPORT DECEMBER 31, 20//


ڢ

دت ا

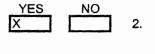
**I**CE

### **CERTIFICATION OF ANNUAL REPORT**

I HEREBY CERTIFY, to the best of my knowledge and belief:



The utility is in substantial compliance with the Uniform System of Accounts prescribed by the Florida Public Service Commission in Rule 25-30.115 (1), Florida Administrative Code.




YES

NO


3.

The utility is in substantial compliance with all applicable rules and orders of the Florida Public Service Commission.

There have been no communications from regulatory agencies concerning noncompliance with, or deficiencies in, financial reporting practices that could have a material effect on the financial statement of the utility.



The annual report fairly represents the financial condition and results of operations of the respondent for the period presented and other information and statements presented in the report as to the business affairs of the respondent are true, correct, and complete for the period for which it represents.



Each of the four items must be certified YES or NO. Each item need not be certified by both officers. The items being certified by the officer should be indicated in the appropriate area to the left of the signature.

Notice: Section 837.06, Florida Statutes, provides that any person who knowingly makes a false statement in writing with the intent to mislead a public servant in the performance of his duty shall be guilty of a misdemeanor of the second degree.

#### Reconciliation of Revenue to Regulatory Assessment Fee Revenue Water Operations Class C

#### Company: Northgate Properties, Inc of Titusville

For the Year Ended December 31, \_\_\_\_ 2011

(a)	(b)	(C)	(d)
Accounts	Gross Water Revenues Per Sch. F-3	Gross Water Revenues Per RAF Return	Difference (b) - (c)
Gross Revenue:			
Residential	24898	25275	377
Commercial	377	0	-377
Industrial			
Multiple Family			
Guaranteed Revenues			
Other			
Total Water Operating Revenue	25275	25275	0
LESS: Expense for Purchased Water from FPSC-Regulated Utility			
Net Water Operating Revenues	25275	25275	0

Explanations:

Instructions:

For the current year, reconcile the gross water revenues reported on Schedule F-3 with the gross water revenues reported on the company's regulatory assessment fee return. Explain any differences reported in column (d).

#### Reconciliation of Revenue to Regulatory Assessment Fee Revenue Wastewater Operations Class C

#### Company: Northgate Properties, Inc. of Titusville

For the Year Ended December 31, \_\_\_\_ 2011

(a)	(b)	(c)	(d)
· · · · · · · · · · · · · · · · · · ·	Gross Wastewater	Gross Wastewater	
	Revenues Per	Revenues Per	Difference
ccounts	Sch. F-3	RAF Return	(b) - (c)
ross Revenue:			
Residential	20506	20506	
Commercial			
Industrial			
			······································
Multiple Family			
•			
Guaranteed Revenues			
Other			
	00500	00500	
otal Wastewater Operating Revenue	20506	20506	
ESS: Expense for Purchased Wastewater			
from FPSC-Regulated Utility			
, in the second s			
et Wastewater Operating Revenues	\$	\$	\$
			T
planations:			
		•	
		•	
		•	
		•	
		•	
		· · ·	