CLASS "C"

WATER AND/OR WASTEWATER UTILITIES

(Gross Revenue of Less Than \$200,000 Each)

ANNUAL REPORT

WU973-17-AR

OFFICIAL COPY Public Service Commission Oo Not Remove From This Office

Southwest Ocala Utility, Inc.

Exact Legal Name of Respondent

Certificate Number(s)

Submitted To The STATE OF FLORIDA

PUBLIC SERVICE COMMISSION

FOR THE

YEAR ENDED DECEMBER 31, 2017

Form PSC/AFD 006-W (Rev. 12/99)

- 1. Prepare this report in conformity with the 1996 National Association of Regulatory Utility Commissioners (NARUC) Uniform System of Accounts for Water and Wastewater Utilities as adopted by Rule 25-30.115 (1), Florida Administrative Code.
- 2. Interpret all accounting words and phrases in accordance with the Uniform System of Accounts (USOA). Commission Rules and the definitions on next page.
- 3. Complete each question fully and accurately, even if it has been answered in a previous annual report. Enter the word "None" where it truly and completely states the fact.
- 4. For any question, section, or page which is not applicable to the respondent enter the words "Not Applicable." Do not omit any pages.
- 5. Where dates are called for, the month and day should be stated as well as the year.
- 6. All schedules requiring dollar entries should be rounded to the nearest dollar.
- 7. Complete this report by means which result in a permanent record. You may use permanent ink or a typewriter. Do not use a pencil.
- 8. If there is not enough room on any schedule, an additional page or pages may be added provided the format of the added schedule matches the format of the schedule in the report. Additional pages should reference the appropriate schedules, state the name of the utility, and state the year of the report.
- 9. If it is necessary or desirable to insert additional statements for the purpose of further explanation of schedules, such statements should be made at the bottom of the page or on an additional page. Any additional pages should state the name of the utility and the year of the report, and reference the appropriate schedule.
- 10. The utility shall file the original and two copies of the report with the Commission at the address below, and keep a copy for itself. Pursuant to Rule 25-30.110 (3), Florida Administrative Code, the utility must submit the report by March 31 for the preceeding year ending December 31.

Florida Public Service Commission Division of Economic Regulation 2540 Shumard Oak Boulevard Tallahassee, Florida 32399-0850

11. Pursuant to Rule 25-30.110 (7) (a), Florida Administrative Code, any utility that fails to file its annual report or extension on or before March 31, or within the time specified by any extension approved in writing by the Division of Economic Regulation, shall be subject to a penalty. The penalty shall be based on the number of calendar days elapsed from March 31, or from an approved extended filing date, until the date of filing. The date of filing shall be included in the days elapsed.

ADVANCES FOR CONSTRUCTION - This account shall include advances by or in behalf of customers for construction which are to be refunded either wholly or in part. (USOA)

ALLOWANCE FOR FUNDS USED DURING CONSTRUCTION (AFUDC) - This account shall include concurrent credits for allowance for funds used during construction based upon the net cost of funds used for construction purposes and a reasonable rate upon other funds when so used. Appropriate regulatory approval shall be obtained for "a reasonable rate". (USOA)

AMORTIZATION - The gradual extinguishment of an amount in an account by distributing such

period during which it is anticipated the benefit will be realized. (USOA)

CONTRIBUTIONS IN AID OF CONSTRUCTION (CIAC) - Any amount or item of money, services, or property received by a utility, from any person or governmental agency, any portion of which is provided at no cost to the utility, which represents an addition or transfer to the capital of the utility, and which is utilized to offset the acquisition, improvement, or construction costs of the utility's property, facilities, or equipment used to provide utility services to the public. (Section 367.021 (3), Florida Statutes)

connection with the consumption or prospective retirement of utility plant in the course of service from causes which are known to be in the current operation and against which the utility is not protected by insurance. (Rule 25-30.140 (i), Florida Administrative Code)

EFFLUENT REUSE - The use of wastewater after the treatment process, generally for reuse as irrigation water or for in plant use. (Section 367.021 (6), Florida Statutes)

EQUIVALENT RESIDENTIAL CONNECTION (ERC) - (WATER) - (Rule 25-30.515 (8), Florida Administrative Code.)

- (a) 350 gallons per day;
- (b) The number of gallons a utility demonstrates in the average daily flow for a single family unit; or
- (c) The number of gallons which has been approved by the DEP for a single family residential unit.

EQUIVALENT RESIDENTIAL CONNECTION (ERC) - (WASTEWATER) - Industry standard of 80% of Water ERC or 280 gallons per day for residential use.

GUARANTEED REVENUE CHARGE - A charge designed to cover the utility's costs including, but not limited to the cost of the operation, maintenance, depreciation, and any taxes, and to provide a reasonable return to the utility for facilities, a portion of which may not be used and

LONG TERM DEBT - All Notes, Conditional Sales Contracts, or other evidences of indebtedness payable more than one year from date of issue. (USOA)

PROPRIETARY CAPITAL (For proprietorships and partnerships only) - The investment of a sole proprietor, or partners, in an unincorporated utility. (USOA)

RETAINED EARNINGS - This account reflects corporate earnings retained in the business. Credits would include net income or accounting adjustments associated with correction of errors attributable to a prior period. Charges to this account would include net losses, accounting adjustments associated with correction of errors attributable to a prior period or dividends. (USOA)

TABLE OF CONTENTS

FINANCIAL SECTION	PAGE
Identification Income Statement Balance Sheet Net Utility Plant Accumulated Depreciation and Amortization of Utility Plant Retained Earnings Proprietary Capital Long Term Debt Taxes Accrued Payment for Services Rendered by Other Than Employees Contributions in Aid of Construction Cost of Capital Used for AFUDC Calculation AFUDC Capital Structure Adjustments	F-2 F-3 F-4 F-5 F-5 F-6 F-6 F-6 F-6 F-7 F-7 F-7 F-8 F-9 F-10
WATER OPERATING SECTION	PAGE
Water Utility Plant Accounts Analysis of Accumulated Depreciation by Primary Account - Water Water Operation and Maintenance Expense Water Customers Pumping and Purchased Water Statistics and Mains Wells and Well Pumps, Reservoirs, and High Service Pumping Sources of Supply and Water Treatment Facilities General Water System Information	W-1 W-2 W-3 W-3 W-4 W-5 W-6 W-7
WASTEWATER OPERATING SECTION	PAGE
Wastewater Utility Plant Accounts Analysis of Accumulated Depreciation by Primary Account - Wastewater Wastewater Operation and Maintenance Expense Wastewater Customers Pumping Equipment, Collecting and Force Mains and Manholes Treatment Plant, Pumps and Pumping Wastewater Statistics General Wastewater System Information	S-1 S-2 S-3 S-3 S-4 S-5 S-6
VERIFICATION SECTION	PAGE
Verification	V-1

FINANCIAL SECTION

.

REPORT OF

Southwest	Ocala Utility, Inc.				
(EXAG	CT NAME OF UTILITY)				
P O Box 1476	7961 SE 58th Ave., Suite 102				
Ocala FL 34478-1476	Ocala FL 34480-7727 Marion				
Mailing Address	Street Address	County			
Telephone Number (352) 245-3475	_ Date Utility First Organized	2013			
Fax Number	Emailservice@brickcitymanagers.	com			
Sunshine State One-Call of Florida, Inc. Member No.	CWU305				
Check the business entity of the utility as filed with the Inter-	ernal Revenue Service:				
Individual X Sub Chapter S Corporation		Partnership			
Name, Address and phone where records are located: (352) 245-3475 x707	Dirk Leeward, 7961 SE 58th Ave., Ocala FL 344	80-7727			
Name of subdivisions where services are provided:	Bahia Oaks and West Wind				

CONTACTS:

Name	Title	Principal Business Address	Salary Charged Utility
Person to send correspondence: Dirk J. Leeward	General Manager		
Person who prepared this report: Dirk J. Leeward	General Manager		
Officers and Managers: Dirk J. Leeward	General Manager		\$ \$
			\$ \$

Report every corporation or person owning or holding directly or indirectly 5 percent or more of the voting securities of the reporting utility:

Name	Percent Ownership in Utility	Principal Business Address	Salary Charged Utility
Brick City Management, LLC	100% Beginning of Year		\$
Brick City Management, LLC	100% End of Year		\$ \$ \$ \$ \$ \$ \$

UTILITY NAME: Southwest Ocala Utility, Inc.

YEAR OF REPORT DECEMBER 31, 2017

INCOME STATEMENT

Г	Ref.				Total
Account Name	Page	Water	Wastewater	Other	Company
Gross Revenue: Residential Commercial Fire Protection Industrial Multple Family		\$ <u>166,749</u> <u>18,626</u> <u>1,343</u>	\$	\$	\$ <u>166,749</u> <u>18,626</u>
Guaranteed Revenues Other (Specify)		9,105			9,105
Total Gross Revenue		\$ 195,823	\$	\$	\$ 195,823
Operation Expense (Must tie to pages W-3 and S-3)	W-3 S-3	\$193,867	\$	\$	\$193,867
Depreciation Expense	F-5	9,368			9,368
CIAC Amortization Expense_	F-8	(2,822)			(2,822)
Taxes Other Than Income	F-7	10,491			10,491
Income Taxes	F-7				
Total Operating Expense		\$ 210,904			\$ 210,904
Net Operating Income (Loss)		\$ (15,081)	\$	\$	\$ (15,081)
Other Income: 		\$	\$	\$	\$
Other Deductions: Miscellaneous Nonutility Expenses		\$	\$	\$	\$
		\$ (15,081)	\$	\$	\$ (15,081)

COMPARATIVE BALANCE SHEET

	Reference	Current	Previous
ACCOUNT NAME	Page	Year	Year
Assets:			
Utility Plant in Service (101-105)	F-5,W-1,S-1	\$	248,738
Amortization (108)	F-5,W-2,S-2	(128,392)	(119,024)
Net Utility Plant_		\$ <u>131,614</u>	129,714
Cash Customer Accounts Receivable (141) Other Assets (Specify): A/R - Related Parties Deferred Certificate Expense Deferred Interest Expense Cash Clearing Total Assets		21,619 13,215 20,908 27,645 (31) (3,658) \$ 211,312	136,835 28,802 24,526 18,617 (65) 25,742 364,171
Liabilities and Capital: Common Stock Issued (201) Preferred Stock Issued (204) Other Paid in Capital (211) Retained Earnings (215) Propietary Capital (Proprietary and partnership only) (218) Total Capital Long Term Debt (224)	F-6 F-6 F-6 F-6	\$\$	
Long Term Debt (224) Accounts Payable (231) Notes Payable (232) Customer Deposits (235) Accrued Taxes (236) Other Liabilities (Specify) Accrued Regulatory Assessment Fee Advances for Construction	Γ-0	\$ 	183,280 19,726 7
Contributions in Aid of Construction - Net (271-272) Total Liabilities and Capital	F-8	34,521 \$	48,916

* Capital cannot be reported until rate base is set.

UTILITY NAME Southwest Ocala Utility, Inc.

YEAR OF REPORT DECEMBER 31, 2017

Plant other Plant Accounts: Than (101 - 107) inclusive Water Wastewater Reporting Total Systems Utility Plant in Service (101) \$_____ \$ 260,006 \$____ 260,006 Construction Work in Progress (105)_ ____ #____ Other (Specify) _____ # Total Utility Plant_ _ _ _ _ _ \$ 260,006 \$_ 260,006 \$

ACCUMULATED DEPRECIATION (A/D) AND AMORTIZATION OF UTILITY PLANT

Account 108	Water	Wastewater	Reporting Systems	Total
Balance First of Year	\$	\$	\$	-
Add Credits During Year: Accruals charged to depreciation account Salvage Other Credits (specify)		\$	\$	(9,368)
Total Credits	\$ (9,368)	\$	\$	(9,368)
Deduct Debits During Year: Book cost of plant retired Cost of removal Other debits (specify)	\$	\$	\$	
Total Debits	\$	\$	\$	-
Balance End of Year	\$(9,368)	\$	\$	(9,368)

F-5

GROSS UTILITY PLANT

UTILITY NAME:

Southwest Ocala Utility, Inc.

YEAR OF REPORT	
DECEMBER 31,	2017

CAPITAL STOCK (201 - 204)

	Common Stock	Preferred Stock
Par or stated value per share Shares authorized Total par value of stock issued Dividends declared per share for year		

RETAINED EARNINGS (215)

	Appropriated	Un- Appropriated
	\$ 	
Balance end of year	\$ 	

PROPRIETARY CAPITAL (218)

	Proprietor Or Partner	Partner
Balance first of year Changes during the year (Specify):	_ \$	
Balance end of year	_ \$	

LONG TERM DEBT (224)

	Interest		Principal
Description of Obligation (Including Date of Issue	Rate	# of	per Balance
and Date of Maturity):		Pymts	Sheet Date
Total			

* Capital cannot be reported until rate base is set.

Southwest Ocala Utility, Inc.

YEAR OF REPORT	
DECEMBER 31,	2017

TAX EXPENSE

(a)	Water (b)	Wastewater (c)	Other (d)	Total (e)
Income Taxes: Federal income tax State income Tax Taxes Other Than Income:	\$	\$	\$	\$
Local property tax Regulatory assessment fee Other (Specify) Tangible Tax	8,899			8,899 1,592
Total Tax Expense	\$ 10,491	\$	\$	\$ 10,491

PAYMENTS FOR SERVICES RENDERED BY OTHER THAN EMPLOYEES

Report all information concerning outside rate, management, construction, advertising, labor relations, public relations, or other similiar professional services rendered the respondent for which aggregate payments during the year to any corporation, partnership, individual, or organization of any kind whatever amounting to \$500 or more.

Name of Recipient	Water Amount	Wastewater Amount	
Brick City Management LLC Sunstrum & Midlin, LLP	\$ <u>134,035</u> \$ <u>7,700</u> \$ <u></u> \$ <u></u>	\$ \$ \$ \$ \$ \$ \$ \$ \$ \$ \$ \$ \$ \$ \$ \$ \$ \$ \$	Management/Billing/Operations Legal

CONTRIBUTIONS IN AID OF CONSTRUCTION (271)

	(a)	Water (b)	Wastewater (c	Total (d)
1) 2)	Balance first of year Add credits during year	\$ <u>(83,987)</u> \$	\$	\$ <u>(83,987)</u> \$ -
3) 4) 5) 6)	Total Deduct charges during the year Balance end of year Less Accumulated Amortization	⁽⁴⁾ (83,987) (83,987) (83,987) (83,987) (83,987) (83,987)	۰ ۰ ۰	(83,987) (83,987) (83,987) (83,987) 49,466
7)	Net CIAC	\$ (34,521)	\$	\$ (34,521)

ADDITIONS TO CONTRIBUTIONS IN AID OF CONSTRUCTION DURING YEAR (CREDITS)

Report below all developers or contr agreements from which cash or prop received during the year.	Indicate "Cash" or "Property"	Water	Wastewater	
			\$	\$
			Φ	φ
	pacity charges, main and customer connection aring the year.	ion		
Description of Charge	Number of Connections	Charge per Connection		
		\$	\$	\$
Total Credits During Year (Must agree w	ith line # 2 above.)		\$	\$

ACCUMULATED AMORTIZATION OF CIAC (272)

Balance First of Year Add Debits During Year:	\$ <u>Water</u> \$ <u>46,644</u> <u>2,822</u>	\$ \$ <u>Total</u> \$ <u>46,644</u> <u>2,822</u>
Deduct Credits During Year:		
Balance End of Year (Must agree with line #6 above.)	\$ 49,466	\$ \$ 49,466

WATER OPERATING SECTION

UTILITY NAME:

Southwest Ocala Utility, Inc.

YEAR OF REPORT DECEMBER 31, 2017

WATER UTILITY PLANT ACCOUNTS

Acct. No. (a)	Account Name (b)	Previous Year (c)	Additions (d)	Retirements (e)	Current Year (f)
	Organization	\$	\$	\$	\$
302	Franchises	·	·	·	·
303	Land and Land Rights	2,815			2,815
304	Structures and Improvements				
305	Collecting and Impounding Reservoirs				
306	Lake, River and Other				
307	Wells and Springs				
308	Infiltration Galleries and				
	Tunnels				
	Supply Mains				
	Power Generation Equipment				
	Pumping Equipment				
320	Water Treatment Equipment				
330	Distribution Reservoirs and				
331	Standpipes				
551		167,931	10,040		177,971
333	Services				
334	Meters and Meter				
	Installations	68,755	1,228		69,983
335	Hydrants	2,550			2,550
336	Backflow Prevention Devices	4,400			4,400
339	Other Plant and				
	Miscellaneous Equipment	2,287			2,287
340	Office Furniture and Equipment				
341	Transportation Equipment				
342	Stores Equipment				
343	Tools, Shop and Garage Equipment				
344	Laboratory Equipment				
345	Power Operated Equipment				
346	Communication Equipment				
	Miscellaneous Equipment				
	Other Tangible Plant				
	Total Water Plant	\$	\$11,268	\$	\$

UTILITY NAME: Southwest Ocala Utility, Inc.

YEAR OF REPORT	
DECEMBER 31,	2017

ANALYSIS OF ACCUMULATED DEPRECIATION BY PRIMARY ACCOUNT - WATER

Acct. No. (a)	Account (b)	Average Service Life in Years (c)	Average Salvage in Percent (d)	Depr. Rate Applied (e)	Accumulated Depreciation Balance Previous Year (f)	Debits (g)	Credits (h)	Accum. Depr. Balance End of Year (f-g+h=i) (i)
305 306	Structures and Improvements Collecting and Impounding Res 8,898.68 Lake, River and Other Intakes			%		\$	\$	\$
306 307 308	Wells and Other Intakes Wells and Other Intakes 1,592.45			% %				
309 310	Tunnels Supply Mains Power Generating Equipment			% %				
311	Pumping Equipment Water Treatment Equipment Distribution Reservoirs & Standpipes			% %				
331	Valves Trans. & Dist. Mains	20 38		5.00 % 2.63 %	(69,907)		(251) (4,419)	<u>(251)</u> (74,326)
333 334	Services Meter & Meter Installations	17		% 5.88 %			(4,080)	(46,936)
335	Hydrants	40		2.50 %			(64)	(733)
336	Backflow Prevention Devices	10		10.00 %			(440)	(5,060)
339	Other Plant and Miscellaneous Equipment	20		5.00 %	(972)		(114)	(1,086)
340	Office Furniture and Equipment			%				
341	Transportation Equipment			%				
342	Stores Equipment			%				
343	Tools, Shop and Garage Equipment			%				
344	Laboratory Equipment			%				
345	Power Operated Equipment			%				
346	Communication Equipment			%				
347	Miscellaneous Equipment			%				
348	Other Tangible Plant			%				
	Totals				\$ (119,024)	\$	\$ (9,368)	\$ (128,392) *

UTILITY NAME: Southwest Ocala Utility, Inc.

YEAR OF REPORT DECEMBER 31, 2017

WATER OPERATION AND MAINTENANCE EXPENSE

Acct. No.	Account Name	Amount
	Added Hand	, unoune
601	Salaries and Wages - Employees	\$
603	Salaries and Wages - Officers, Directors, and Majority Stockholders	·
604	Employee Pensions and Benefits	
610	Purchased Water	37,464
615	Purchased Power	
616	Fuel for Pov #	
618	Chemicals	
620	Materials ar #	8,517
630	Contractual Services:	· · · ·
	Billing	14,379
	Professional	· · · · ·
	Testing	3,745
	Other	119,006
	Rents	706
	Transportation Expense	7,667
	Insurance Expense	867
	Regulatory Commission Expenses (Amortized Rate Case Expense)	
670	Bad Debt Expense	1,365
675	Miscellaneous Expenses	150
0,0		
	Total Water Operation And Maintenance Expense	\$ 193,867 *
	* This amount should tie to Sheet F-3.	· <u> </u>

WATER CUSTOMERS

Description (a)	Type of Meter ** (b)	Equivalent Factor (c)	Number of Ad Start of Year (d)	ctive Customers End of Year (e)	Total Number of Meter Equivalents (c x e) (f)
Residential Service					
5/8"	D	1	553	558	558
3/4"	D	1.5			
1"	D	2.5			
1 1/2"	D,T	5			
General Service					
5/8"	D	1			
3/4"	D	1.5			
1"	D	2.5			
1 1/2"	D,T	5	5	5	25
2"	D,C,T	8			
3"	D	15			
3"	С	16			
3"	Т	17.5			
Unmetered Customers Other (Specify)					
Fire Service			2	2	-
** D = Displacement					
C = Compound		Total	560	565	583
T = Turbine					

UTILITY NAME: Southwest Ocala Utility, Inc.

YEAR OF REPORT DECEMBER 31, 2017

SYSTEM NAME: Bahia Oaks

PUMPING AND PURCHASED WATER STATISTICS

(a)	Water Purchased For Resale (Omit 000's) (b)	Finished Water From Wells (Omit 000's) (c)	Recorded Accounted For Loss Through Line Flushing Etc. (Omit 000's) (d)	Total Water Pumped And Purchased (Omit 000's) [(b)+(c)-(d)] (e)	Water Sold To Customers (Omit 000's) (f)
January February March April May June July August September October November December Total for Year	3,480 3,248 3,779 5,133 4,858 2,418 3,973 3,254 3,467 3,366 3,477 3,265 43,718			3,480 3,248 3,779 5,133 4,858 2,418 3,973 3,254 3,366 3,477 3,265	3,187 2,976 3,512 4,742 4,642 3,229 3,301 3,131 3,235 3,169 3,343 3,083 41,550

If water is purchased for resale, indicate the following:

Vendor City of Ocala SR 200

Point of delivery

If water is sold to other water utilities for redistribution, list names of such utilities below:

MAINS (FEET)

Kind of Pipe (PVC, Cast Iron, Coated Steel, etc.)	Diameter of Pipe	First of Year	Added	Removed or Abandoned	End of Year
PVC PVC PVC PVC PVC	1" 2" 2 1/2" 4" 6" 8" 12"	100 5,630 5,300 4,360 750 750 600			100 5,630 4,300 4,360 750 750 600

UTILITY NAME:_____

YEAR OF REPORT DECEMBER 31, 2017

SYSTEM NAME:_____

WELLS AND WELL PUMPS

(a)	(b)	(c)	(d)	(e)
Year Constructed Types of Well Construction Depth of Wells Diameters of Wells Pump - GPM Motor - HP Motor Type * Yields of Wells in GPD Auxiliary Power				

RESERVOIRS

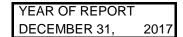
(a)	(b)	(c)	(d)	(e)
Description (steel, concrete) Capacity of Tank Ground or Elevated				

HIGH SERVICE PUMPING

(a)	(b)	(c)	(d)	(e)
<u>Motors</u> Manufacturer TypeRated Horsepower				
Pumps Manufacturer Type				
Operated Per Day Auxiliary Power				

UTILITY NAME:

Southwest Ocala Utility, Inc.



SOURCE OF SUPPLY

List for each source of supply (Ground, Surface, Purchased Water etc.)					
Permitted Gals. per day Type of Source	110,000 City of Ocala	(Reserved)			

WATER TREATMENT FACILITIES

List for each Water Treatment	Facility:	
List for each Water Treatment	Facility:	
Auxiliary Power		

UTILITY NAME: Southwest Ocala Utility, Inc.

YEAR OF REPORT DECEMBER 3⁻ 2017


SYSTEM NAME: Bahia Oaks

GENERAL WATER SYSTEM INFORMATION

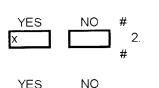
 Present ERC's * the system can efficiently serveN/A Consecutive System Maximum number of ERCs * which can be servedN/A Consecutive System Present system connection 8,898.68 Approximately 600 	
<u></u>	
3. Present system connection 8,898.68 Approximately 600	
4. Future connection capacian 1,592.45 Approximately 1200	
5. Estimated annual increase in ERCs *5	
 Is the utility required to have fire flow capacity? Under some circumstances If so, how much capacity is required? Based on setback and ISO Standards 	
7 Attach a description of the fire fighting facilities. Fire Hydrants	
8 300 foot main extension - November 2018	
9. When did the company last file a capacity analysis report with the DEP1N/A	
10. If the present system does not meet the requirements of DEP rules, submit the following:	
a. Attach a description of the plant upgrade necessary to meet the DEP rules.	
b. Have these plans been approved by DEP?	
c. When will construction begin?	
d. Attach plans for funding the required upgrading.	
e. Is this system under any Consent Order with DEP?	
11. Department of Environmental Protection ID #6420103	
12. Water Management District Consumptive Use Permit # _N/A Consecutive System	
a. Is the system in compliance with the requirements of the CUP?	
b. If not, what are the utility's plans to gain compliance?	
 * An ERC is determined based on one of the following methods: (a) If actual flow data are available from the proceeding 12 months: Divide the total annual single family residence (SFR) gallons sold by the average number of single f residents (SFR) gallons sold by the average number of single family residence customers for the sa period and divide the result by 365 days. (b) If no historical flow data are available use: ERC = (Total SFR gallons sold (omit 000/365 days/350 gallons per day). 	

CERTIFICATION OF ANNUAL REPORT

I HEREBY CERTIFY, to the best of my knowledge and belief:



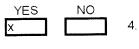
The utility is in substantial compliance with the Uniform System of Accounts prescribed by the Florida Public Service Commission in Rule 25-30.115 (1), Florida Administrative Code.




3.

The utility is in substantial compliance with all applicable rules and orders of the Florida Public Service Commission.

There have been no communications from regulatory agencies concerning noncompliance with, or deficiencies in, financial reporting practices that could have a material effect on the financial statement of the utility.



The annual report fairly represents the financial condition and results of operations of the respondent for the period presented and other information and statements presented in the report as to the business affairs of the respondent are true, correct, and complete for the period for which it represents.



Each of the four items must be certified YES or NO. Each item need not be certified by both officers. The items being certified by the officer should be indicated in the appropriate area to the left of the signature.

Notice: Section 837.06, Florida Statutes, provides that any person who knowingly makes a false statement in writing with the intent to mislead a public servant in the performance of his duty shall be guilty of a misdemeanor of the second degree.

Reconciliation of Revenue to Regulatory Assessment Fee Revenue Water Operations Class C

Company:Southwest Ocala Utility, Inc.For the Year Ended December 31,2017

(a)		(b)		(c)		(d)	
Accounts	Rev	Gross Water Revenues Per Sch. F-3		Gross Water Revenues Per RAF Return		Difference (b) - (c)	
Gross Revenue: Residential	\$	166,749	\$	166,749	\$	(0)	
Commercial	\$	18,626	\$	18,626	\$	(0)	
Fire Protection	\$	1,343	\$	1,343	\$	-	
Multiple Family	\$	-	\$	-	\$	-	
Guaranteed Revenues	\$	-	\$	1,926	\$	(1,926)	
Other	\$	9,105	\$	9,105	\$	0	
	\$	195,823	\$	197,749	\$	(1,926)	
LESS: Expense for Purchased Water from FPSC-Regulated Utility		-			\$ \$	-	
Net Water Operating Revenues	\$	195,823	\$	197,749	\$	(1,926)	

Explanations:

2016 guaranteed revenues were booked in 2017.

For the current year, reconcile the gross water revenues reported on Schedule F-3 with the gross water revenues reported on the company's regulatory assessment fee return. Explain any differences reported in column (d).