

BellSouth Telecommunications, Inc.

150 South Monroe Street Suite 400 Tallahassee, Florida 32301

jerry.hendrix@bellsouth.com

August 10, 2006

Jerry D. Hendrix Vice President Regulatory & External Affairs

Phone: (850) 555-5550 Fax (850) 224-5073

Beth Salak, Director Competitive Markets and Enforcement Attn: Tariff Section 2540 Shumard Oak Boulevard Tallahassee, Florida 32399-0850

Dear Mrs. Salak:

Pursuant to Florida Statute 364.051, attached for filing with the Commission are the following pages of BellSouth's General Subscriber Service Tariff, Exchange Service Area Map:

#### **General Subscriber Service Tariff**

Bronson	Base Rate Area Map	Third Revised Page
	Exchange Service Area Map	Seventh Revised Page 1
	Exchange Service Area Map	Third Revised Page 2
	Exchange Service Area Map	Second Revised Page 3

Dunnellon Base Rate Area Map Fourth Revised Page 1

> Exchange Service Area Map Twelfth Revised Page 1 Exchange Service Area Map Seventh Revised Page 2 Exchange Service Area Map Fourth Revised Page 3

Yankeetown Base Rate Area Map Second Revised Page

Exchange Service Area Map Fifth Revised Page 1

The purpose of this General Subscriber Services Tariff filing is to assign currently unassigned areas to the exchanges listed above.

Acknowledgment, date of receipt and authority number of this filing are requested.

Your consideration and approval will be appreciated.

Yours very truly,

Jerry D. Hendrix (slg)

Regulatory Vice President

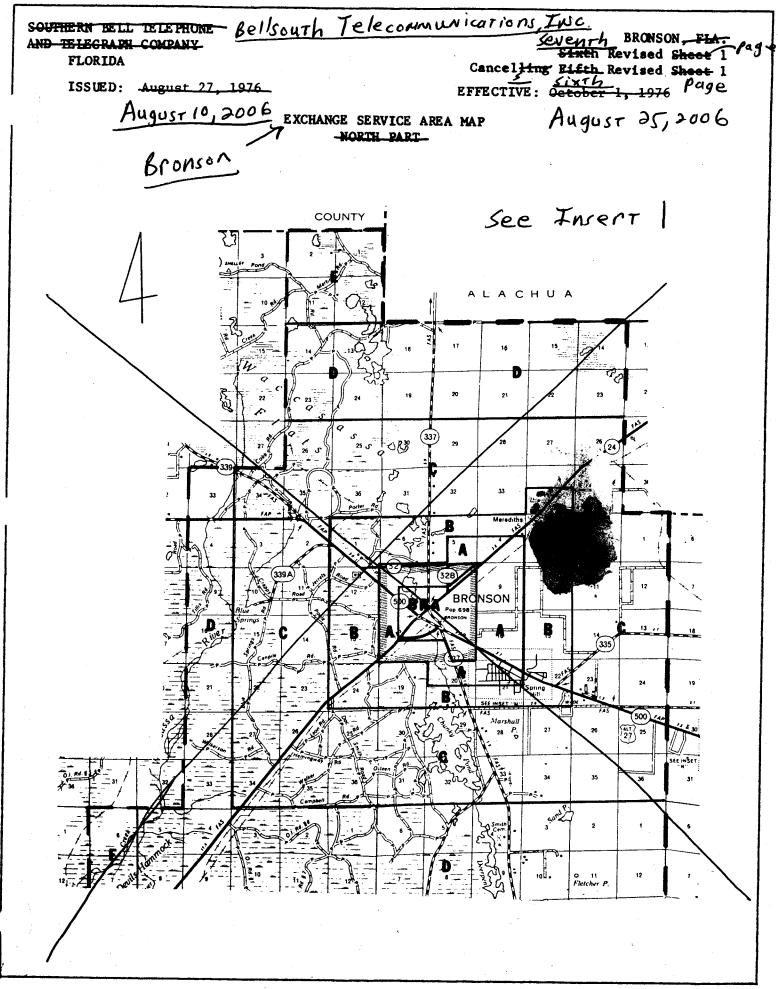
Attachments

#### **EXECUTIVE SUMMARY**

## **Introduction:**

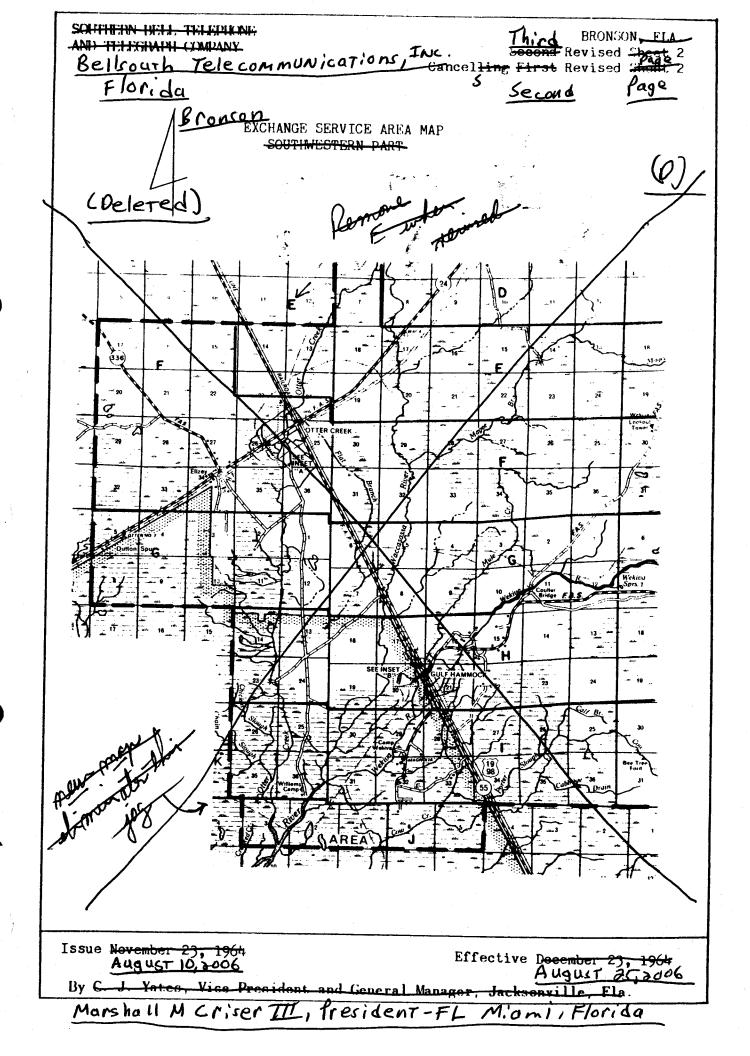
BellSouth is assigning currently unassigned areas within the exchanges of Bronson, Dunnellon and Yankeetown. The assignments will identify the exchange for customers making requests for service in these areas.

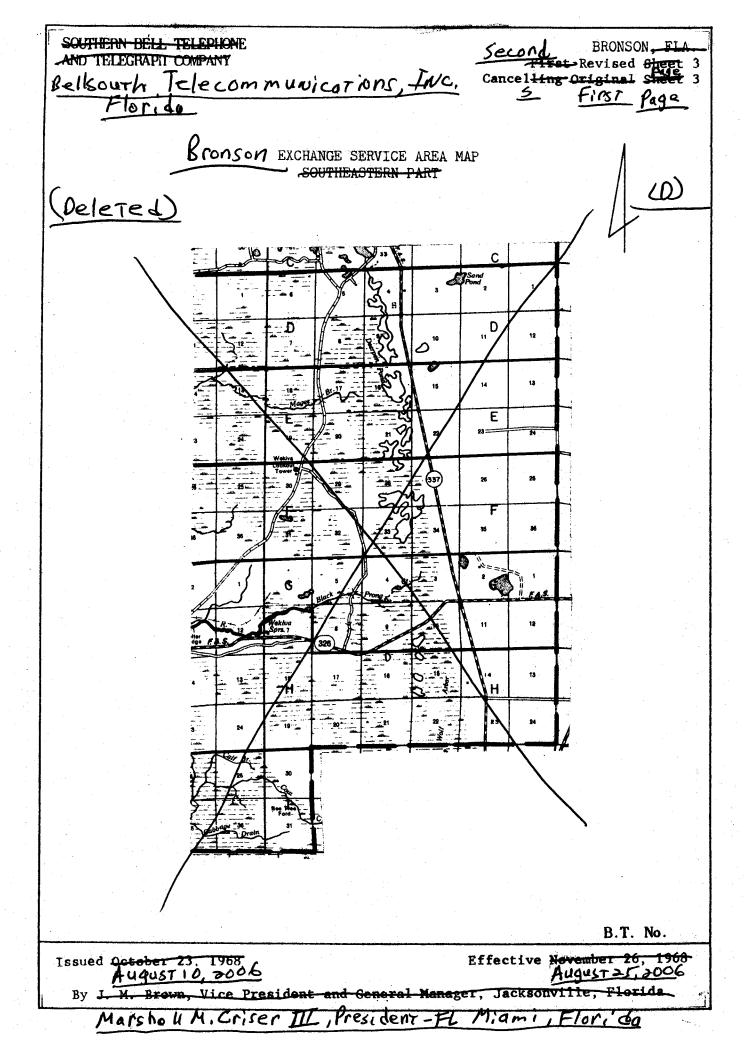
Bellsouth Telecommunications, Third BRONSON. PLA SOUTHERN BELL TELEPHONE AND TELEGRAPH COMPANY TUC. Cancelling First Revised Sheet Page **FLORIDA** EFFECTIVE: ISSUED: August 27, 1976 August 10,206 August 25, 2006 BASE RATE AREA MAP Bronson (Delered) NORTH BOUNDARY OF S.E. 4 OF SEC. 7 AND S.W. & OF SEC. 8 ) WEST BOUNDARY OF N.E. 1/2 DF SEC. 18 BOUNDARY OF SEC. 8 AND IT SEC.7 S.E. 4 05 SOUTH BOUNDARY OF N.E. 4 OF SEC. 18 AND N.W. 4 OF SEC. 17 STATE ROAD SOUTH BOUNDARY) 722 OF S.E. T OF SEC. IT

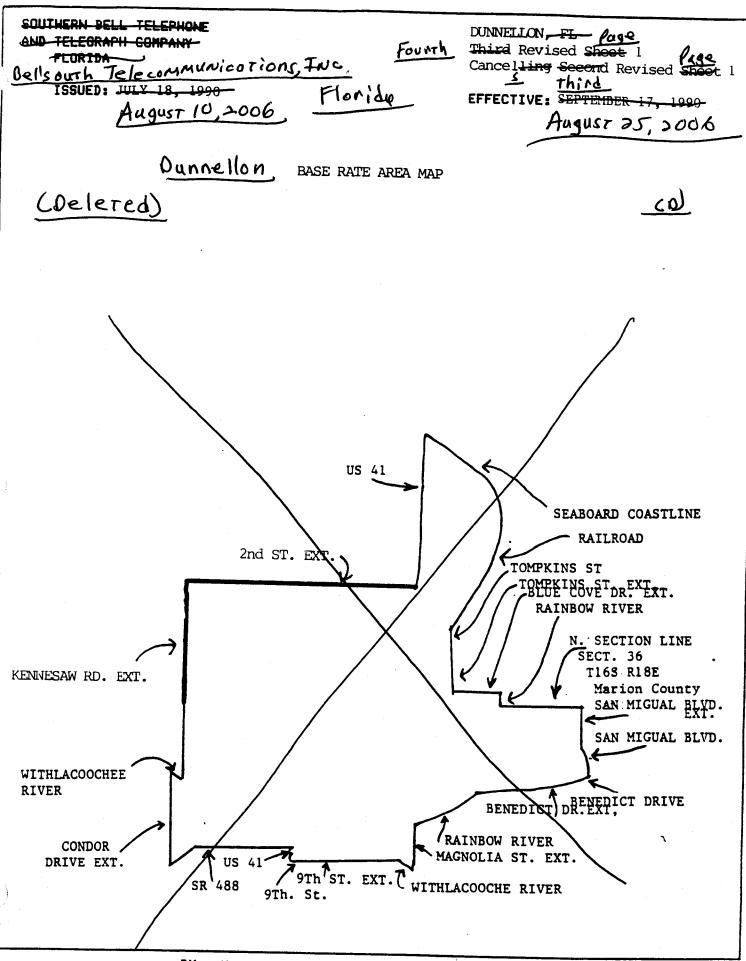


BY: S. E. Jennette, Jr., Vice President, Miami, Florida
Marshall M. Criser III

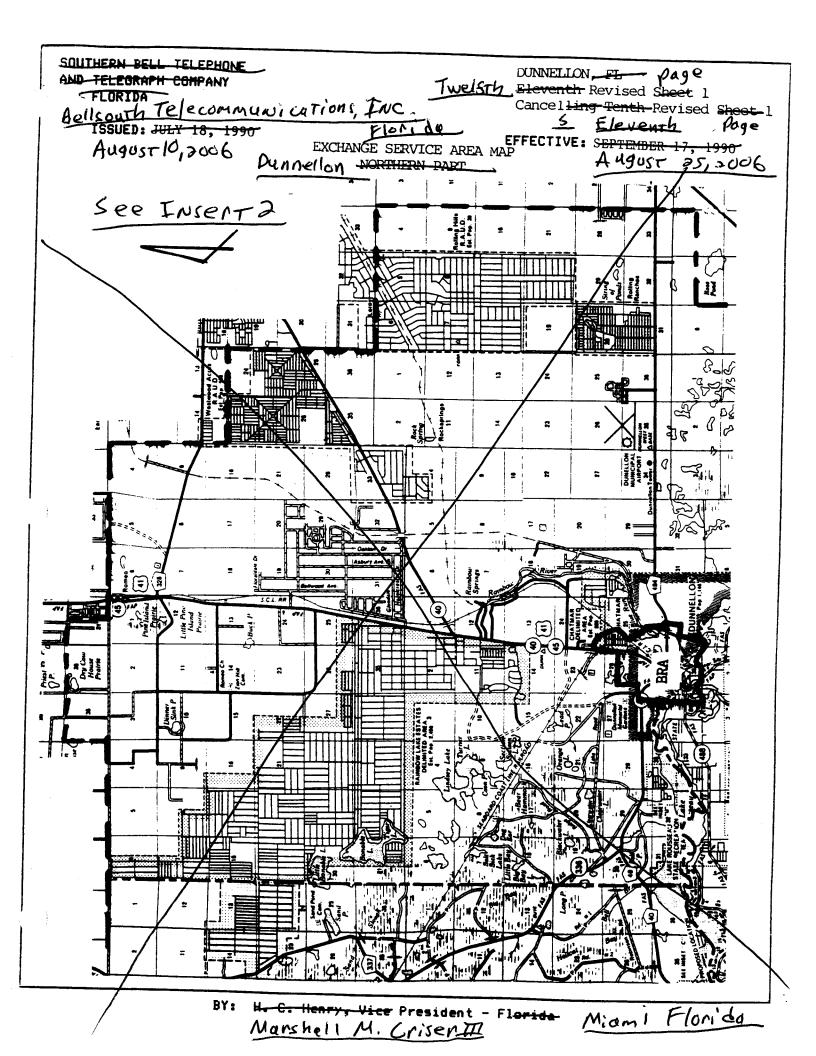
								T	01	)_							11	use	LMT	1		
23 24	19 50	100 H S	21	22	23	₹ 24 ፲	19 2	20	21 👸	22	23 26	24 25	<del>19</del>	20 29	28	27 🚡	26	25		757H AV AV <b>29</b> W 7	28 27 aTH AV	SW LIRD A
26 25	30 NAV 17	29 ···	28	511€51 <b>27</b>	26	<sup>∰</sup> 25	3	9	28	27	NAME 189	TH ST	31 17		33	34 %	35	36		7 PROPERTY		35
35 NA 1661		6 435 32 NE 16	33 H G	34	35	36	31	32	33	34	35	36	87 Sq.	32	- 3		2	1,	1/3	32 SW 1	AV S	3 2
2 2 1	17 153TP	1	4	3	2	NR (1557) 6. 1507445	.81 6	5 ICWATE	4 RE PONE	<b>3</b> 90	2		6. 6	5 8	4	9	<u> </u>		4 AV	NAME.		11
11 12		8 8	/ <u>501H \$1</u>	10	11	12	7	8	R, 378° () 6	10	11	12	5∜ 7	12015 - 8 NAMEOJ	9	10 8	NAMES*	12 W I≵/1H	AV	- 2	N / 10	14
N 1	W TAOTH 51	17	16	15	14 14 14	NE 140	18 Å	17	16	15	14	13	18	17	16 7.		14	13 NE 1318		7		් 23 ි ද
*	ز ار	<u> </u>	1890/713 <b>0</b>	THST	20 21	24	19	20	C369 21	<u>.</u>		24	NE 125	14 51 20	21	22 124 JH	23 Na 64 E 6 E	24 16)	19	20 5		22
23 2		2 2 2 5 2 2 5 2	21 NW 12	22 (11H ST	23			00 0	2 21 28	22	23 26	25	30	29	28	<u>.</u> 27	26 (*)	25 L	30		8	27 26
26	30	29 <sup>±</sup> 10 TH ST	28	27	26 N6	25 . 1 10 T H S	30 5 WAMEZE	29 11/2			35	1	31	32	<b>3</b> 3	34 N	405 H S 35 NE	36 20 AV	31	32 V ST AV	33	
35 🎐 36		32	33	NE US	35 GHWA7	36	31	32	33	34	11.2	38 O	6	5		NE SOTTE Se	2	1	Е 95ТН S	5	4	3 1 1x
3 2 1	8	5	4	3 NW 92NO	2 -L. Nink	1 4	6	5	4	3	2		( NE 00	(45)		NE SE	H &T NH	6614 ST	7	8	9 1	0 NE 51H/3
10 11 NW ROTH ST	12 ×	8 3350	9 1	16	11	12	7	8	9	10 \	stapos p	12	7		30	10	11 118	13 13 106TH	ER.	17 22 ST	16 NE 751	14 H ST
22 51 14 13	Ny 79 0 51 18 •	.17	16	15	14	13 NAME 1	6 18	17	16	15	14 CA	<del></del>		17	16 N	32	240 P	MEDIO ELALBIPI	18 5 22 C	2 2	SRU SS	23
NW 701 H S	24 19	Ž/	20 21	22	23	√	19	20	21	22	23	∵ <b>1</b> 0	19 လ	20 6 6 10	3.453	£311	Total Contract		30 <sup>2</sup>	- 20	21 TH ST	22 23
	25 30	3	21	9 26	26	25 25	30	29	A Section	27	26	25 NAV		g <b>29</b>	28 تنينيالا	<b>27</b> g		48 1 S.T. 48 1 L S.T.	å	Ž.	28	27 26 34 35
NW 50TH 5	36 ≥ NAM	E3.73 1511 \$1		MAME 149	35	36	31	32	28 33	34	35	36		33	33	34 42.80 8 i	35	36	31 S	1 − 32	33 m	
	1	1	32 33		ANIE ICT	1 1 1 1 1	6	5	1 , 325	3	2			5	4	3 NE	2 30 H S	1 5	6	5 COUNTY	E 357H ST ROAD 150	3 2
3 2	5 W 3	a a	18 m	3	2	( 5_	<u> </u>	<del></del>	9	13	k. 1	1/		8	1,9	10	11	A 12	7	8 38	9 NE 2011	10 -14
14 11 100 201H 51	2 💆 7		3 9		11 2		17	8 	18	17.		42 300			9NSO		14	2 18 2		178	16	15 1
15 14	13 1	8 \1 RD \1	7 16	92 1 1 1 1 1 1 1 1 1 1 1 1 1 1 1 1 1 1 1	1	11	18	17×	Sage Control	15	14 7	100	18	7 17		- P	NAME 23				21 NE	
22 23	1999 1 20 1997	9 2	0 21	22	0123880	3 \ 24 2	19 %	20 🖔	21 14		2:	3	≰ 19 V4±	20		- 1	Z 26	(7) S) (7) 25	3 (19 19 30	2 3 2 4 2 3 5 4 4 5		Ϋ́ S Ҭ <b>22</b>
27 26	30		29 28	27	26	23	30 ે	29	1 1 2 2 C	/		25	30	29	28	1 11	5   Year	ME 99 36	31	1011/	/ s	S 18 9T
3435	25 38	32	S	34	35	36	31	32	33		39 19444	I .	31	p tate			ξ <b>1</b> 2		er se	32 213 34 34 4 31	2	34 35
2		5			9 2	ANECOW.	6	. 5	4	3	NAM	E IBC 3		6 5	1	3	3E 004		(3 0 1 1 1 1 1 1 1 1 1 1 1 1 1 1 1 1 1 1		<b>#</b>	3 3
11		-1-	8	, ,	0 RD	4.3		18	1	1	0 (1	12 ANE	7	8	\$ s	10	s (251)	12	7	SE 138 7E		10 1
15	8		1	्रहे <b>ं 1</b> इंडे 15 ह				1 ×	17 2 16	1	5 1	4	13	1.	₹ }	15 WOLF AR	501 RD	12	18	17, 3E 50TH S	16	15 1
15 14	13 18 18 18 18 18 18 18 18 18 18 18 18 18		21	16		<del></del>	10	180	$\mathbf{V}_{-}$		22 2	3 2	4 1	20	2	1 2	2 SE 1	- PI	24 /19	20	21 SE 0074	22 5 4 ST &
22 23 NAM	002 19 24	(B)	Were so	2	2 23 S	3 24				1.	100	25	<b>1</b> 3	0 2	9 2	8 27			25 30		RO LN	27 2 SE 87TH P
27 26	25	30	77.57	27		25 26	30				, (8) Z	35	6	31	2 33	34 SATU	35		de	SE ∂61 S€ 73RD L 32	33	34 - 3
34 35	36 110	31/ (1846-1947)	32	33 34	3:	5 34	3 3		_1_	33	34				$-\frac{1}{4}$		20	-3]s.:	NAME (18	ĬĬ.	SE 80	4
4 3	2	1	8 Alb 60	5 Q	red for	1		6 8	Will.	5	1	3 9157 PL		MAMEN.	6 9	7/1		- 13				<u> </u>
9 10	11	12	7		9 1	0 11	*8.	12 7	V 66 30 2	8	9	10	11	- 5		8	9 \	10	, NAM	12 5 2	7	2 2 2 2 2 2 2 2 2 2 2 2 2 2 2 2 2 2 2
16 15	14	13	18	17.	16	15 1	14 RC	BINSON	PD 18	17 م	16	15	X4.	13 24	18 19	17 20	16	15	4 * 1 1 1 1 1 1 1 1 1 1 1 1 1 1 1 1 1 1		18 1 KV NILAM	7 16 1



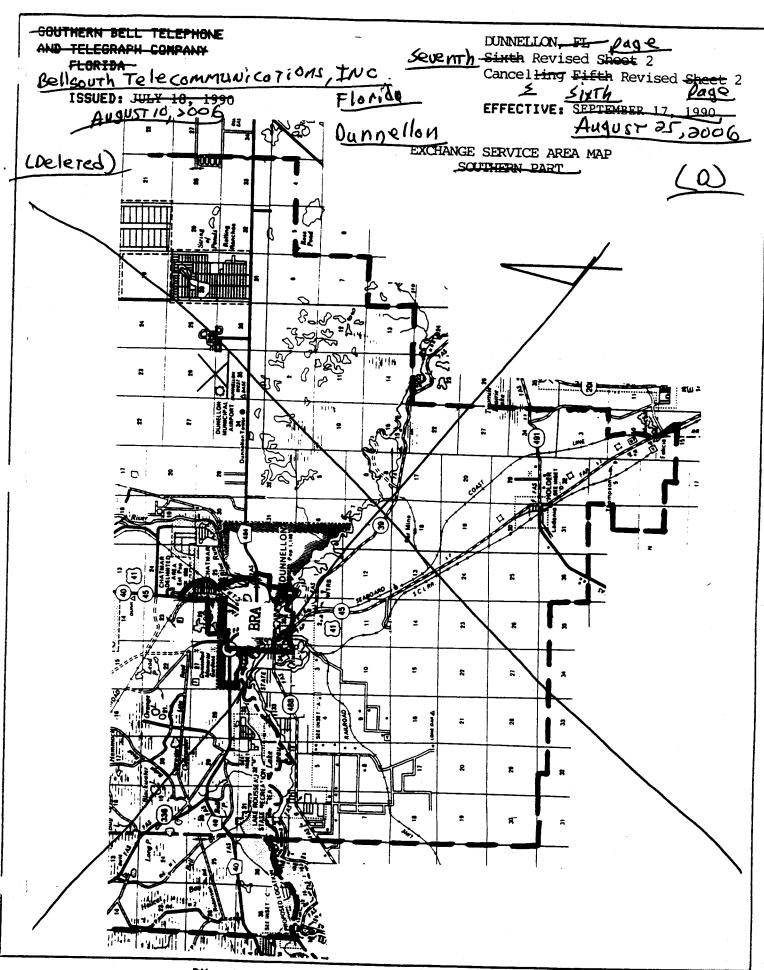





BY: H. C. Henry, Vice President - Florida Miami Florida Marshall M, Criser III



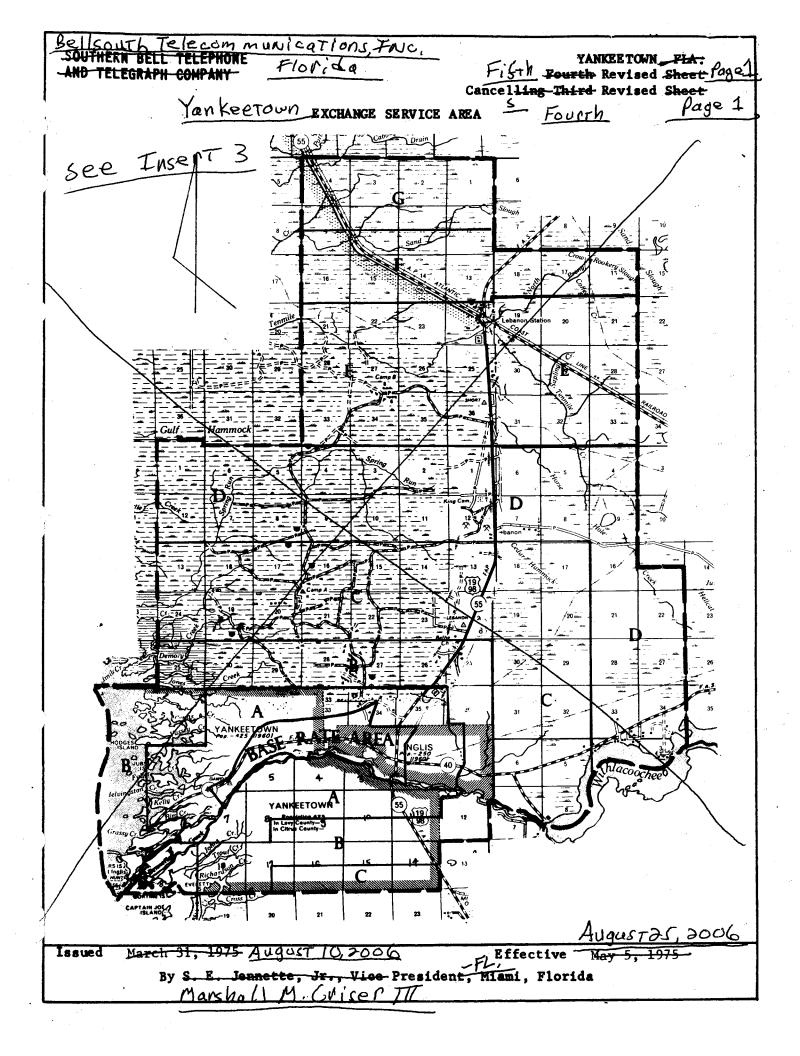
<del></del>	5 SE KU	St SE 541	THIS!	10 -	<del>15   [ 1</del>	13	1.5	44	20	18 n	15	14   7	3	19	20	21	2223	
21	22   23	24 21HLPL 1		21 ; SE 60TH \$1	22 हैं 23	8 24 10 24	19	χ SE 3 5 <b>-</b> 94	รับปร		22 W 6 mp	23	24	30 NW		54B 28 ⊞	27 × 26	3
28	26	25 30	29 1 1 1 1 1 1 1 1 1 1 1 1 1 1 1 1 1 1 1	28 B 27	<b>26</b> 51. 67 TH PL	55TH PL 25	30	SOTH AVE	₩.A		NV 491H NV 42ND NV 301H	PL D	25	31 AN	32	33 1	34 35	5
33			31 32	33 9 3	MED SE BITH S	<b>15</b>	38		32	33	34	35	36 3	6 (K) (A)	NW 36TH \$		3 28TH PL	
6 5		NAME DIE		5	4 3	W 20TH ST	3	1	6	5	1 PX	2 X EW 14794 ST	12 4		# Cd * N % X 12021 %		10 3 11	1
7 8	10	11 1: 5E 977H 7L	12 (30) 7 TH		E NV 61	H ST II 11	12	, ,	ME (5)	8 328	1		3 нюнwаў 13	18 J	HAVE AT THE STATE OF THE STATE	16 2	15 2 14	
18 17	15	<u> </u>		MAL APD		TOTHS	W 51H FL 13	LUS HIGH	18	17	<b>18</b> 5 4	<b>K</b> -11	24	19	120	H CI	22 23	
19 20	21 22	23	24 19 397		21 W PINE BUU	22	3		19 S	20 N 27TH 51	21 5	20 12 5 V 3 P C S		1	20 3 8	21 5 5	27 / 26	7
30 29	28 27		20TH 5T	5W ShA 2 29 2 SW NAUTE	19 B(VE)	Ş 27	SWILA	25 P.S. OR	0 H1381 N	20/	28 SW 44TH	MIT ST	25 36	SW 4	32 32	W BRITH ST	34 \$	<b>S</b>
31 32		35 WY	36 31	WEEN HE VITARICON B 32	√0 33	34 🤰 🤭	Canal	36	31 8 mr= 51	32	100 STH 100 STH 100 STH FI	35	1	8 JUNE	1	4	3	2
6 5	33 4 3	2	1 6	5 SW THES	4	3 %	7		6	5	1 - 1 - 1 - 1 - 1 - 1 - 1 - 1 - 1 - 1 -	"		· · · · · · · · · · · · · · · · · · ·	100	NAMEGOS SW 110TH AV	10 1	
7 8 ~	) <u> </u>	10 11	12 7		9	7H P. RC.	11	V		8	9	14	13	8 5W 9.1			15 1	
18 2 17		VINELLO	13   18	17	700	15 8 6	44 P.D. AND	13	35	17	16	23	24	्रे हैं। 19	20 %		22 2	
因为	<del></del>	10 4	24 24 18	alight 20.	21 FR FD	22	200	548 ¥97H 24 €		20	27	26	25	Siv tost	29	28 167	ييا 27 27	
19 20 30 29	21 22 CO10 28 27		25 30	29		27 7 17 40 (1) 8	26 g	25/		29	34 NA HAV	XX 3	- 2 36 > SV	3	32 32	33 31 AVENUE	34 34 35 34 35 34	10
-		1-1	36 31	32	33 (2 <sup>265</sup>	34		ا `` عند الله الله الله الله الله الله الله الل	31	32	8	2 4	1 1 2 X	31	5_		/3	17
	The same			5	Z Z Ž				BUDGE RI	5	10	11	12	7	8	• J	1 381 (PP).	
6 5	4 3 9 10	17 2 2 2 2 2 2 2 2 2 2 2 2 2 2 2 2 2 2 2	AN WAR OXIM	DAM BLL ST		10:5		, 12 , 4	7 Print	8,	15	1	LAKAE 1		17 67/ 18 3/	7	15 15	
7 8 17	211 16 15	14	13	17 = 2	16		1		9 18 9 <i>6/44</i>	17 - 10 11 11 11 11 11 11 11 11 11 11 11 11	22	23	13 24 0 24	19	29.	ETH LN W 46-16-7 SW 1567H 21	0 ₹ 22 8 22 €	
18 20			V PEKING CI TI		21 21	22	<b>7. 11</b>	24	10	20	22 22 26 27	23)	24 E		29		27	
19 9 9 1 1 1 1 1 1 1 1 1 1 1 1 1 1 1 1	2 E 22	LUF OF	TA DOWN	W GEST	ALOWE (A	Maria Princi	23 28 31,70	25		29	Z VE		13 / V	31	332	Sec.	34	
30 29	1	74 0 5	25 26 36 30 31	29 <sub>W</sub>	TV JAN	34 P P 100 E 6 V	CAR   51	38	31 F AR	A STATE OF	32	E OF	75T				3	1
32 V	33 7 30 37		Z # 10	سميولا ڇَـ		3 W 2 K 00		<b>Y</b> .	<b>1</b> **			<i>₹</i> /1		M-	7		10	-
		W HODGE			W KN STATES	10		12 3		- <b>2</b> 5				12	18 1	100	5¢ 15	
7 8	vol	OAK DR			K IN			13	EPHAI EBHAWN	ACT				1343 2415	19 2		4	-
18 17		15 14		<u> </u>	<u> </u>						stry 1	1 1	*	241		سللا	$\Delta \Pi \Sigma$	J

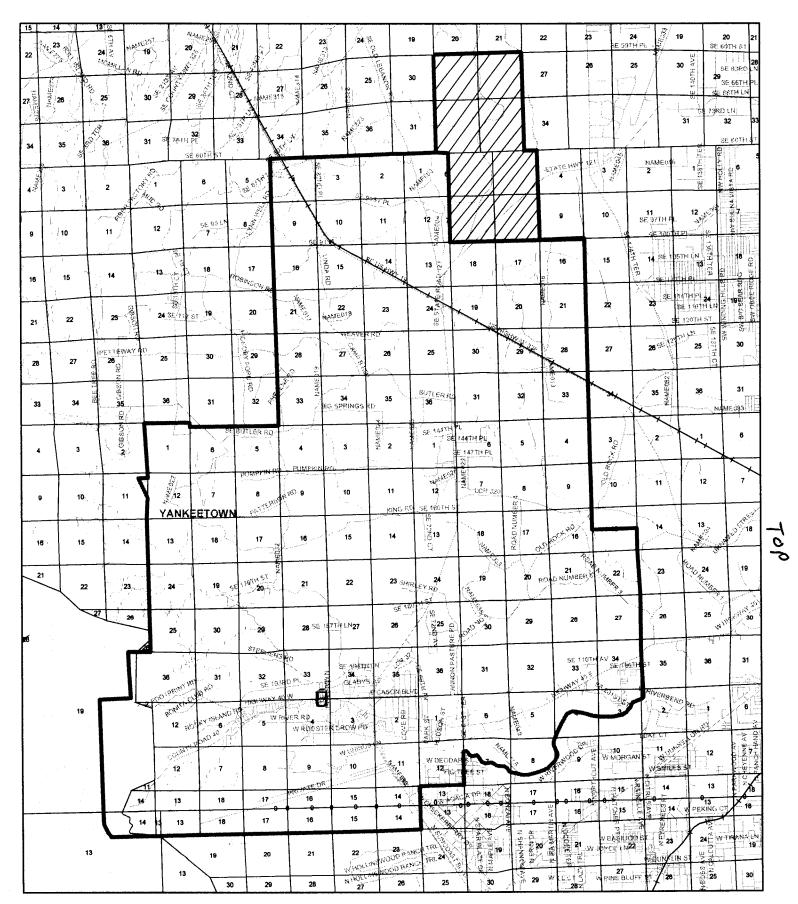


Marshall M. Criser H. Mamis Florida Miamis Florida



SOUTHERN BELL TELEPHONE  AND TELEGRAPH COMPANY  Bellsouth Telecommunications, Inc.  Floridy	Second Sheet Page Cancelling Original Sheet page  Sheet page
Youkerown Base Rate AREA MAP	
(lelered)	(D)
S. R. #40A	A VALE & ST. BOTON ST.
S.Q. ***O  WITHLACHOOCHEE RIVER  CORMORANT CANAL	1) % MILE EAST MAD PARALL U.S. HIGHWA
Issued May 17, 1973 August 10, 3006  BY: J. M. Brown, Vice President - Florida, Miami, Marshall M. Criser III	Effective August 13, 1973 Florida 25, 2006





**BRONSON**Third Revised Page
Cancels Second Revised Page

EFFECTIVE: August 25, 2006

## **Bronson Base Rate Area Map**

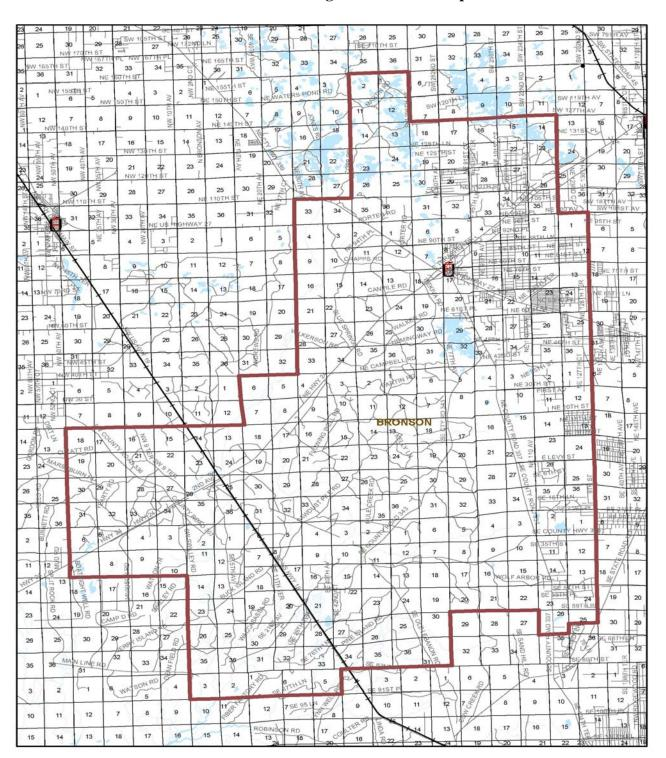
BELLSOUTH
TELECOMMUNICATIONS, INC.
FLORIDA
ISSUED: August 10, 2006

Seventh Revised Page 1 Cancels Sicth Revised Page 1

**BRONSON** 

BY: Marshall M. Criser III, President – FL
Miami, Florida EFFECTIVE: August 25, 2006

#### **Bronson Exchange Service Area Map**



BRONSON
Third Revised Page 2
Cancels Second Revised Page 2

EFFECTIVE: August 25, 2006

# **Bronson Exchange Service Area Map**

**BRONSON**Second Revised Page 3
Cancels First Revised Page 3

EFFECTIVE: August 25, 2006

## **Bronson Exchange Service Area Map**

DUNNELLON
Fourth Revised Page 1
Cancels Third Revised Page 1

EFFECTIVE: August 25, 2006

# **Dunnellon Base Rate Area Map**

**BELLSOUTH** TELECOMMUNICATIONS, INC. **FLORIDA** ISSUED: August 10, 2006

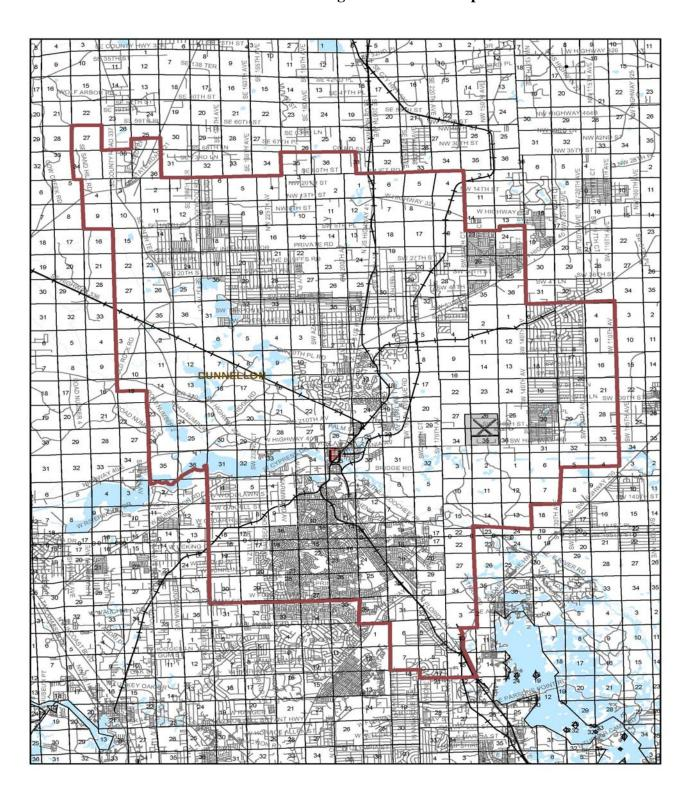
BY: Marshall M. Criser III, President - FL

Miami, Florida

**DUNNELLLON** Twelfth Revised Page 1 Cancels Eleventh Revised Page 1

EFFECTIVE: August 25, 2006

#### **Dunnellon Exchange Service Area Map**



DUNNELLON
Seventh Revised Page 2
Cancels Sixth Revised Page 2

EFFECTIVE: August 25, 2006

# **Dunnellon Exchange Service Area Map**

**DUNNELLON**Fourth Revised Page 3
Cancels Third Revised Page 3

EFFECTIVE: August 25, 2006

# **Dunnellon Exchange Service Area Map**

YANKEETOWN Second Revised Page Cancels First Revised Page

EFFECTIVE: August 25, 2006

## Yankeetown Base Rate Area Map

BELLSOUTH
TELECOMMUNICATIONS, INC.
FLORIDA
ISSUED: August 10, 2006

Miami, Florida

BY: Marshall M. Criser III, President - FL

YANKEETOWN
Fifth Revised Page 1
Cancels Fourth Revised Page 1

EFFECTIVE: August 25, 2006

### Yankeetown Exchange Service Area Map

