COMMISSION

13 APR 17 PM 2: 5:

April 15, 2013

REDACTED

Via U.S. Mail
Ms. Ann Cole
Commission Clerk
Florida Public Service Commission
2540 Shumard Oak Boulevard
Tallahassee, Florida 32399-0850

Re: Docket No. 130001-EI

Dear Ms. Cole:

Enclosed for filing on behalf of Progress Energy Florida, Inc. are an original plus seven (7) copies of FPSC 423 forms for the month of January, 2013, along with Progress Energy Florida, Inc.'s Request for Specified Confidential Treatment. Forms 423-1A, 423-2, 423-2A, 423-2B, and 423-2C contained in this filing have been edited to delete certain confidential information. An unedited copy of the 423 forms has been submitted for filing under separate cover.

Thank you for your assistance in this matter and if you have any questions, please feel free to contact me at (727)820-4692.

Sincerely,

Dianne M. Triplett

Associate General Counsel

COM
AFD 4
APA
ECO |
ENG |
GCL |
IDM |
TEL |
CLK

DMT/emc Enclosures

cc: Parties of record

DOCUMENT NUMBER-DATE

Progress Energy Florida, Inc.

CERTIFICATE OF SERVICE

DOCKET NO.: 130001-EI

I HEREBY CERTIFY that a true copy of Progress Energy Florida, Inc.'s FPSC 423 Forms for the month of January, 2013 have been furnished to the following individuals via Email on this 15th day of April, 2013.

Attorne

Martha Barrera, Esq.
Office of General Counsel
Florida Public Service Commission
2540 Shumard Oak Blvd.
Tallahassee, FL 32399-0850
mbarrera@psc.state.fl.us

James D. Beasley, Esq.
Jeffry Wahlen, Esq.
Ausley & McMullen Law Firm
P.O. Box 391
Tallahassee, FL 32302
jbeasley@ausley.com

John T. Butler, Esq. Florida Power & Light Co. 700 Universe Boulevard Juno Beach, FL 33408 John.butler@fpl.com

Ken Hoffman Florida Power & Light 215 S. Monroe Street, Ste. 810 Tallahassee, FL 32301-1859 Ken.hoffman@fpl.com

Jeffrey A. Stone, Esq. Russell A. Badders, Esq. Steven R. Griffin Beggs & Lane Law Firm P.O. Box 12950 Pensacola, FL 32591 jas@beggslane.com rab@beggslane.com srg@beggslane.com

Ms. Paula K. Brown Tampa Electric Company P.O. Box 111 Tampa, FL 33601 regdept@tecoenergy.com

Mr. Robert L. McGee Gulf Power Company One Energy Place Pensacola, FL 32520-0780 rlmcgee@southernco.com Beth Keating Gunster, Yoakley & Stewart, P.A. 215 S. Monroe St., Ste 618 Tallahassee, FL 32301 bkeating@gunster.com

J.R.Kelly/Charles Rehwinkel
Office of Public Counsel
c/o The Florida Legislature
111 West Madison Street, #812
Tallahassee, FL 32399
Kelly.jr@leg.state.fl.us
Rehwinkel.charles@leg.state.fl.us

Curtis Young Florida Public Utilities Company P.O. Box 3395 West Palm Beach, FL 33402-3395 cyoung@fpuc.com

James W. Brew, Esq. c/o Brickfield Law Firm 1025 Thomas Jefferson St., NW 8th Floor, West Tower Washington, DC 20007 jbrew@bbrslaw.com

Moyle Law Firm Vicki Gordon Kaufman/Jon C. Moyle, Jr. 118 North Gadsden Street Tallahassee, FL 32301 vkaufman@moylelaw.com jmoyle@moylelaw.com

Florida Retail Federation Robert Scheffel Wright/John T. LaVia, c/o Gardner, Bist, Wiener Law Firm 1300 Thomaswood Drive Tallahassee, FL 32308 schef@gbwlegal.com

Samuel Miller c/o AFLSA/JACL-ULT 139 Barnes Drive, Suite 1 Tyndall AFB, FL 32403-5319 samuel.miller@tyndall.af.mil

ATTACHMENT C

Progress Energy Florida, Inc. Docket No. 130001-El

Request for Specified Confidential Treatment

423 Forms for January, 2013 CONFIDENTIAL COPY

(Confidential information denoted with shading)

DOCUMENT NUMBER-DATE

02029 APR 17 =

FPSC-COMMISSION CLERK

MONTHLY REPORT OF COST AND QUALITY OF OIL FOR ELECTRIC PLANTS ORIGIN, **VOLUME, DELIVERED PRICE AND AS RECEIVED QUALITY**



Report For:

1/2013 Reporting Company: Florida Power Corporation NAME, TITLE, TELEPHONE NUMBER OF CONTACT PERSON CONCERNING DATA

SUBMITTED ON THIS FORM: Jean-Marie Andersen, Senior Business, Financial Analyst, (919) 546-3189

Signature of Official Submitting Report:

DATE COMPLETED:

2/21/2013

Line No.	Plant name	Supplier Name	Shipping Point	Purchase Type	Point of Delivery	Date of Delivery	Type Fuel Oil	Sulfur Level (%)	BTU Content (Btu/gal)	Volume (Bbis)	Delivered Price (\$/Bbl)
(a)	(b)	(c)	(d)	(e)	(1)	(g)	(h)	(i)	(i)	(k)	(1)
1	Crystal River 4 HS	Transfer Facility	Martin Gas Terminal	N/A	FACILITY	1/2013	FO ₂	0.03	137,665	7,080.0	\$137,5818

DOCUMENT NUMBER - DATE

02029 APR 17 º

MONTHLY REPORT OF COST AND QUALITY OF OIL FOR ELECTRIC PLANTS ORIGIN, VOLUME, DELIVERED PRICE AND AS RECEIVED QUALITY

SPECIFIED CONFIDENTIAL

Report For:

Reporting Company.

1/2013


Florida Power Corporation

NAME, TITLE, TELEPHONE NUMBER OF CONTACT PERSON CONCERNING DATA

SUBMITTED ON THIS FORM: Jean-Marte Andersen, Senior Business Financial Analyst, (919) 546-3189
Signature of Official Submitting Report:

Line No.	Plant name	Supplier Harne	Point of Delivery	Dule of Delivery	Type Oil	Volume (Bbls)	Invoice Price	Invoice Amount (8)		Net Amount (3)	Net Price (\$/8hh)	Causilly Adjust-monts (\$48b)	Effective Putchese Price (\$456)	tation Charges (\$/\$50	Charges Incurred (\$/\$N0	Defivered Price (S(Bb))
(m)	(b)	(G)	(4)	(n)	m	(9)	(h)	(i)	0	(k)	(1)	(m)	(n)	(0)	(p)	(Q)
1 4	Crystal River 4 HS	Transfer Facility	FACILITY	1/2013	FO2	7,080.0										\$137,5818

MONTHLY REPORT OF COST AND QUALITY OF COAL FOR ELECTRIC PLANTS ORIGIN, TONNAGE, DELIVERED PRICE AND AS RECEIVED QUALITY



As Received Cost Custilly

Report For:

1/2013

Reporting Company: Florida Power Corporation

Plant Name:

Associated Terminals

NAME, TITLE, TELEPHONE NUMBER OF CONTACT PERSON CONCERNING DATA

SUBMITTED ON THIS FORM: Jean-Marie Andersen, Segior Business Financial Analyst, (919) 546-3189


Signature of Official Submitting Report:

LaWanda Jiggetts - Lead Business Financial Analyst

Ora Wanda Argants

											- LACOCIAGO	DOSH WUSH	A.y
Line No.	Supplier Name	Mine Location	Purchase Type	Transport- ation Mode	r Primary Shippin g Units	Toris	Effective Purchase Price (\$/Ton)	Total Transportation Cost (\$/Ton)	F.O.B. Plant Price (\$/Ton)	Percent Sulfur (%)	BTU Content (BTU/LB)		Percent Moisture (%)
(a)	(b)	(c)	(d)	(e)	(1)	(g)	(h)	(i)	(j)	(k)	(1)	(m)	(n)
1	Allied Resources Inc	9,KY,233	MTC	RB	4	1,609.6			\$68,000	2.78	11,780	8.83	10.95
2	Central Coal Company	10,IL,145	LTC	RB	5	3,258.2			\$61.598	2.84	11,088	8.38	13.88
3	Knight Hawk Coal LLC	10,fL,145	MTC	RB	23	22,471.6			\$60.415	2.95	11,193	8.37	13.10
4	Riverview Mining LLC	9,KY,225	LTC	RB	29	45,265.7	<u> </u>		\$64.961	2.94	11,491	8.27	12.31

MONTHLY REPORT OF COST AND QUALITY OF COAL FOR ELECTRIC PLANTS ORIGIN, TONNAGE, DELIVERED PRICE AND AS RECEIVED QUALITY



2.68

\$58.003

11,420

8.79

11.83

Report For:

1/2013

Reporting Company: Florida Power Corporation

Plant Name:

Line

No.

(a)

1 Arch Coal Sales

6 Transfer Facility

7 Transfer Facility

8 Transfer Facility

2 Blackhawk Mining LLC

4 James River Coal Sales Inc

5 Massey Utility Sales Company

3 B&W Resources Inc

Crystal River

Supplier Name

(b)

NAME, TITLE, TELEPHONE NUMBER OF CONTACT PERSON CONCERNING DATA

SUBMITTED ON THIS FORM: Jean-Marie Andersen, Senjor Business Financial Analyst, (919) 548-3189

Ha Wanda Signature of Official Submitting Report: Suggette

75,070.2

LaWanda Jiggetts - Lead Business Financial Analyst

DATE COMPLETED: 2/23/2013

OB

Mine

Location

(c)

8,KY,193

8,KY,71

8,KY,51

8,KY,193

8,KY,95

N/A


NA

NA

N/A

							A	Received	Coal Qual	ity
Purchase Type	Transport- ation Mode	Numbe r Primary Shippin	Tons	Effective Purchase Price (\$/Ton)	Total Transportation Cost (\$/Ton)	F.O.B. Plant Price (\$/Ton)	Percent Sulfur (%)	BTU Content (BTU/LB)	Percent Ash (%)	Percent Moisture (%)
(d)	(e)	(1)	(g)	(h)	(i)	(i)	(k)	(1)	(m)	(n)
LTC	UR	4	34,623.0			\$121.861	1.03	12,146	11.50	6.29
MTC	UR	2	23,041.5			\$119.226	1.12	12,330	9.82	6.97
MTC	UR	4	34,372.5			\$116.831	1.00	12,437	10.16	6.57
LTC	UR	1	11,613.6			\$120.544	0.78	12,498	10.05	6.70
LTC	UR	2	23,398.3			\$90.823	0.97	12,772	8.95	7.18
N/A	OB	5	80,478.8			\$75.892	2.95	11,411	8.29	12,50
N/A	OB	4	67,816.7			\$72.297	2.84	11,319	8.55	13,32

MONTHLY REPORT OF COST AND QUALITY OF COAL FOR ELECTRIC PLANTS ORIGIN, TONNAGE, DELIVERED PRICE AND AS RECEIVED QUALITY



Report For:

1/2013

Reporting Company: Florida Power Corporation

Plant Name:

IMT (Inti Marine Terminal)

NAME, TITLE, TELEPHONE NUMBER OF CONTACT PERSON CONCERNING DATA


SUBMITTED ON THIS FORM: Jean-Marie Andersen, Senior Business Financial Analyst, (919) 546-3189

Signature of Official Submitting Report:

LaWanda Jiggetts - Lead Business Financial Analyst

										A	s Received	Coal Qual	ity
Line No.	Supplier Name	Mine Location	Purchase Type	Transport- ation Mode	r Primary Shippin	Tons	Effective Purchase Price (\$/Ton)	Total Transportation Cost (\$/Ton)	F.O.B. Plant Price (\$/Ton)	Percent Sulfur (%)	BTU Content (BTU/LB)	Percent Ash (%)	Percent Moisture (%)
(a)	(b)	(c)	(d)	(e)	(1)	(9)	(h)	(i)	0	(k)	(1)	(m)	(n)
1	Allied Resources Inc	9,KY,233	MTC	RB	27	20,232.3			\$68.760	2.82	11,831	8.98	10.25
2	American Coal Company	10,IL,165	LTC	RB	13	1,859.7			\$65,100	2.52	11,914	8.42	10.39
3	American Coal Company	10,IL,165	MTC	RB	38	9,732.2			\$84.313	2.50	11,863	8.41	10.66
4	Central Coal Company	10,IL,145	LTC	RB	9	2,877.9			\$82.736	2.95	11,255	8.32	12.81
5	Eagle River Coal LLC	10,IL,165	MTC	RB	16	8,611.5			\$66.587	3.74	12,520	9.75	6.25
6	Knight Hawk Coal LLC	10,IL,145	MTC	RB	36	31,544.0			\$62.958	2.97	11,234	8.70	12.80
7	Peabody Coalsales LLC	10,IL,157	LTC	RB	15	26,389.5			\$57.087	2.90	10,812	8.33	15.57
8	Peabody Coalsales LLC	10,IL,165	LTC	RB	14	7,185.8			\$57.222	3.00	12,192	8.98	8.58
9	Peabody Coalsales LLC	10,R_,165	MTC	RB	11	9,401.1			\$68.100	2.92	12,120	8,95	8.96
10	Riverview Mining LLC	9,KY,225	LTC	RB	151	173,914.8			\$66.941	2.94	11,489	8.26	12.26

MONTHLY REPORT OF COST AND QUALITY OF COAL FOR ELECTRIC PLANTS ORIGIN, TONNAGE, DELIVERED PRICE AND AS RECEIVED QUALITY



Report For:

1/2013

Reporting Company: Florida Power Corporation

Plant Name:

US United Bulk Terminal

NAME, TITLE, TELEPHONE NUMBER OF CONTACT PERSON CONCERNING DATA


SUBMITTED ON THIS FORM: Jean-Marie Andersen, Senior Business Financial Analyst, (919) 546-3189

Signature of Official Submitting Report:

LaWanda Jiggetts - Lead Business Financial Analyst

										A	s Received	Coal Qual	ity
Line No.	Supplier Name	Mine Location	Purchase Type	Transport- ation Mode	m 4.	Tons	Effective Purchase Price (\$/Ton)	Total Transportation Cost (\$/Ton)	F.O.B. Plant Price (\$/Ton)	Percent Sulfur (%)	BTU Content (BTU/LB)		Percent Moisture (%)
(a) 1	(b)	(c) 10,H_,165	(d) MTC	(e) RB	(f) 0	(g)	(h) 0.0	(i)	(j) \$0.000	(k) 0.00	(1)	(m) 0.00	(n) 0.00

MONTHLY REPORT OF COST AND QUALITY OF COAL FOR ELECTRIC PLANTS ORIGIN, TONNAGE, DELIVERED PRICE AND AS RECEIVED QUALITY



Report For:

1/2013

Reporting Company: Florida Power Corporation

Plant Name:

Associated Terminals


NAME, TITLE, TELEPHONE NUMBER OF CONTACT PERSON CONCERNING DATA

SUBMITTED ON THIS FORM: Jean-Marie Andersen, Senior Business Financial Analyst, (919) 546-3189
Signature of Official Submitting Report:

LaWanda Jiggetts - Lead Business Financial Analyst

Line No.	Supplier Name	Mine Location	Purchase Type	Tons	F.O.B Mine Price (\$/Ton)		Original Invoice Price (\$/Ton)	Retro- active Price Inc(Dec) (\$/Ton)	Base Price (\$/Ton)	Quality Adjust- ments (\$/Ton)	Effective Purchase Price (\$/Ton)
(a)	(b)	(c)	(d)	(0)	(1)	(g)	(h)	(1)	(i)	(k)	(1)
1	Allied Reources Inc	9,KY,233	MTC	6,345.6		\$0.000		\$0.000			
2	Central Coal Company	10,IL,145	LTC	8,241.0		\$0.000		\$0.000			
3	Knight Hawk Coal LLC	10,IL,145	MTC	21,042.3		\$0,000		\$0.000			
4	Peabody Coalsales LLC	10,IL,165	LTC	3,440.6		\$0.000		\$0.000			
5	Riverview Mining LLC	9,KY,225	LTC	32,405.8		\$0.000		\$0,000			

MONTHLY REPORT OF COST AND QUALITY OF COAL FOR ELECTRIC PLANTS ORIGIN, TONNAGE, DELIVERED PRICE AND AS RECEIVED QUALITY



Report For:

1/2013

Reporting Company: Florida Power Corporation

Plant Name:

Crystal River

NAME, TITLE, TELEPHONE NUMBER OF CONTACT PERSON CONCERNING DATA

SUBMITTED ON THIS FORM: Jean-Marie Andersen, Senior Business Financial Analyst, (919) 546-3189

Signature of Official Submitting Report:

LeWanda Jiggetts - Lead Rusiness Financial Analyst

Line No.	Supplier Name	Mine Location	Purchase Type	Tons	F.O.B Mine Price (\$/Ton)	Short Haul & Loading Charges (\$/Ton)		Retro- active Price Inc(Dec) (\$/Ton)	Base Price (\$/Ton)	Quality Adjust- ments (\$/Ton)	Price (\$/Ton)
-					1 100 (0 101)			100	Çar rony	(as ton)	(arron)
(a)	(b)	(c)	(d)	(e)	(1)	(g)	(h)	. (1)	(i)	(k)	(l)
1	Arch Coal Sales	8,KY,193	LTC	46,594.9		\$0.000		\$0.000			
2	Blackhawk Mining LLC	8,KY,71	MTC	11,511.6		\$0.000		\$0.000			
3	B&W Resources Inc	8,KY,51	MTC	46,410.0		\$0.000		\$0.000			
4	Messey Utility Sales Company	8,KY,95	LTC	11,654.7		\$0,000		\$0.000			

MONTHLY REPORT OF COST AND QUALITY OF COAL FOR ELECTRIC PLANTS ORIGIN, TONNAGE, DELIVERED PRICE AND AS RECEIVED QUALITY



Report For:

1/2013

Reporting Company: Florida Power Corporation

Plant Name:

IMT (Intl Marine Terminal)

NAME, TITLE, TELEPHONE NUMBER OF CONTACT PERSON CONCERNING DATA

SUBMITTED ON THIS FORM: Jean-Marie Andersen, Senior Business Financial Analyst, (919) 546-3189

Signature of Official Submitting Report:

LaWanda Jiggetts - Lead Business Financial Analyst

Line No.	Supplier Name	Mine Location	Purchase Type	Tons	F.O.B Mine. Price (\$/Ton)	Short Haul & Loading Charges (\$/Ton)	Original Invoice Price (\$/Ton)	Retro- active Price Inc(Dec) (\$/Ton)	Base Price (\$/Ton)	Quality Adjust- ments (\$/Ton)	Effective Purchase Price (\$/Ton)
(a)	(b)	(c)	(d)	(e)	(f)	(g)	(h)	(i)	(i)	(k)	(l)
1	Allied Resources Inc	9,KY,233	MTC	21,722.5		\$0.000		\$0.000			
2	American Coal Company	10,IL,165	LTC	23,579.6		\$0.000	1	\$0.000			
3	American Coal Company	10,IL,166	MTC	64,008.2		\$0.000		\$0.000			
4	Central Coal Company	10,IL,145	LTC	4,399.3		\$0.000	Jan 1	\$0.000			
5	Eagle River Coal LLC	10,fL,165	MTC	19,468.5		\$0.000		\$0.000			
6	Knight Hawk Coal LLC	10,IL,145	MTC	13,796.9		\$0.000		\$0.000			
7	Peabody Coalsales LLC	10,IL,157	LTC	26,389.5		\$0.000		\$0.000			
8	Peabody Coalsales LLC	10,IL,165	LTC	14,596.4		\$0.000		\$0.000			
9	Peabody Coalsales LLC	10,IL,165	MTC	10,840.8		\$0.000		\$0.000			
10	Riverview Mining LLC	9,KY,225	LTC	86,058,7		\$0.000		\$0.000			

MONTHLY REPORT OF COST AND QUALITY OF COAL FOR ELECTRIC PLANTS ORIGIN, TONNAGE, DELIVERED PRICE AND AS RECEIVED QUALITY



Report For:

1/2013

Reporting Company: Florida Power Corporation

Plant Name:

US United Bulk Terminal

NAME, TITLE, TELEPHONE NUMBER OF CONTACT PERSON CONCERNING DATA

SUBMITTED ON THIS FORM: Jean-Marie Andersen, Senior Business Financial Analyst, (919) 546-3189

Signature of Official Submitting Report:

LaWanda Jaggetts
Lead Business Financial Analyst

Line No.	Supplier Name	Mine Location	Purchase Type	Tons	F.O.B Mine Price (\$/Ton)	& Loading Charges (\$/Ton)		Price Inc(Dec)	Base Price	Quality Adjust- ments	Effective Purchase Price
(a)	(b)	(c)	(d)	(e)	(f)	(g)	(h)	(\$/Ton) (i)	(\$/Ton) (i)	(\$/Ton) (k)	(8/Ton) (I)
1						\$0.000		\$0.000			

MONTHLY REPORT OF COST AND QUALITY OF COAL FOR ELECTRIC PLANTS ORIGIN, TONNAGE, DELIVERED PRICE AND AS RECEIVED QUALITY



Report For:

1/2013

Reporting Company: Florida Power Corporation

Plant Name:

Associated Terminals

NAME, TITLE, TELEPHONE NUMBER OF CONTACT PERSON CONCERNING DATA


SUBMITTED ON THIS FORM: Jean-Marie Anderson, Senior Business Financial Analyst, (919) 546-3189
Signature of Official Submitting Report:

LaWanda Jiggetts - Lead Bukiness Financial Analyst

Rail Charman

							_	10000	Ann		TV ALLEN DOL	int custifica			
Line No.	Supplier Name	Mine Location	Shipping Point	Transport- ation Mode	Tons		Additional Short Haul & Loading Charges (\$/Ton)	Reil Rate (\$/Ton)	Other Charges Incurred (\$/Ton)	River Barge Rate (\$/Ton)	Trans- loading Rate (\$/Ton)	Ocean Barge Rate (\$/Ton)	Other Charges Incurred (\$/Ton)	Total Transpor- tation Charges (\$/Ton)	F.O.B. Plant Price (\$/Ton)
(a)	(b)	(c)	(d)	(e)	(1)	(g)	(h)	(i)	0	(k)	(1)	(m)	(n)	(0)	(p)
-1	Altied Resources Inc	9,KY,233	Onton No. 9	RB	1,609.6		\$0.000								\$68,000
2	Central Coal Company	10,IL,145	Lone Eagle Dock	RB	3,258.2		\$0.000								\$61,596
3	Knight Hawk Coal LLC	10,IL,145	Lone Eagle Dock	RB	22,471.6		\$0.000								\$60,415
4	Riverview Mining LLC	9,KY,225	River View	RB	45,265.7		\$0.000	in Company of							\$64.961

MONTHLY REPORT OF COST AND QUALITY OF COAL FOR ELECTRIC PLANTS ORIGIN, TONNAGE, DELIVERED PRICE AND AS RECEIVED QUALITY



Report For:

Plant Name:

1/2013 Reporting Company: Florida Power Corporation

Crystal River

NAME, TITLE, TELEPHONE NUMBER OF CONTACT PERSON CONCERNING DATA

SUBMITTED ON THIS FORM: Jean-Marie Anderpen, Senior Business Financial Analyst, (919) 546-3189

Signature of Official Submitting Report: da Wanda Arguita

								POR CI	ender.		Waterbor	ne Charges			
Line No.	Supplier Name	Mine Location	Shipping Point	Transport- ation Mode	Tons	Effective Purchase Price (\$/Ton)	Additional Short Haul & Loading Charges (\$/Ton)	Rall Rate (\$/Ton)	Other Cherges Incurred (\$/Ton)	River Serge Rate (\$/Ton)	Trans- loading Rate (\$/Ton)	Ocean Barge Rate (\$/Ton)	Other Charges Incurred (\$/Ton)	Total Transpor- tation Charges (\$/Ton)	F.O.B. Plent Price (\$/Ton)
(a)	(b)	(c)	(d)	(0)	(f)	(g)	(h)	(i)	0)	(k)	(1)	(m)	(n)	(0)	(p)
1	Arch Coal Sales	8,KY,193	Туро	UR	34,623.0		\$0.000								\$121,881
2	Blackhawk Mining LLC	8,KY,71	Blackhawk Mine - Spurlock	UR	23,041.5		\$0.000								\$119.226
3	B&W Resources Inc	8,KY,51	Resource	UR	34,372.5		\$0.000								\$116.831
4	James River Coal Sales Inc	8,KY,193	Leatherwood	UR	11,613.6		\$0.000								\$120,544
5	Massey Utility Sales Company	8,KY,95	Lynch	UR	23,398.3		\$0.000								\$90.823
6	Transfer Facility	N/A	Associated Terminals	OB	80,478.8		\$0.000								\$75,892
7	Transfer Facility	NA	IMT (Intl Marine Terminal)	OB	67,816.7		\$0.000								\$72,297
8	Transfer Facility	N/A	US United Bulk Terminal	OB	75,070.2		\$0.000								\$58.003

MONTHLY REPORT OF COST AND QUALITY OF COAL FOR ELECTRIC PLANTS ORIGIN, TONNAGE, DELIVERED PRICE AND AS RECEIVED QUALITY



Report For:

1/2013

Reporting Company: Florida Power Corporation

Plant Name:

IMT (Intl Marine Terminal)

NAME, TITLE, TELEPHONE NUMBER OF CONTACT PERSON CONCERNING DATA

SUBMITTED ON THIS FORM: Jean-Marie Anderson, Senior Business Financial Analyst, (919) 546-3189
Signature of Official Submitting Report:

LaWanda Jiggetts - Lead Buildess Pinancial Analyst

								Red CI	erges	Waterborne Charges					
Line No.	Supplier Name	Mine Location	Shipping Point	Transport-	Torus	Effective Purchase Price (\$/Ton)	Additional Short Haus & Loading Charges (\$/Ton)	Ruit Rain (\$/Ton)	Other Charges tooured (\$FTon)	River Barge Rate (9/Ton)	Trans- loading Rate (\$/Ton)	Ocean Berge Rate (\$/Ton)	Other Charges Incurred (\$/Ton)	Total Transpor- telion Charges (\$/Tort)	F.O.B. Plant Price (8/Ton)
(a)	(b)	(c)	(d)	(0)	(1)	(g)	(h)	(i)	0	(k)	(1)	(m)	(n)	(0)	(p)
1	Allied Resources Inc	9,KY,233	Onton No. 9	RB	20,232.3		\$0.000					2 15 17 17			\$68,760
2	American Coal Company	10,1L,165	Empire Dock	RB	11,591.9		\$0.000								\$64,440
3	Central Coal Company	10,EL,145	Lone Eagle Dock	RB	2,877.9		\$0.000								\$62.736
4	Eagle River Coal LLC	10,E., 165	Power Dock	RB	8,611.5		\$0.000								\$66,587
5	Knight Hawk Coal LLC	10,IL,145	Lone Eagle Dock	RB	31,544.0		\$0.000								\$62.958
6	Peabody Coalsales LLC	10,IL,157	Cora Dock	RB	26,389.5		\$0.000								357,087
7	Peabody Coalsales LLC	10,IL,165	Power Dock	RB	16,586.9		\$0.000								\$63.388
8	Riverview Mining LLC	9,KY,225	River View	RB	173,914.8		\$0.000								\$66.941

MONTHLY REPORT OF COST AND QUALITY OF COAL FOR ELECTRIC PLANTS ORIGIN, TONNAGE, DELIVERED PRICE AND AS RECEIVED QUALITY



Report For:

1/2013

Reporting Company: Florida Power Corporation

Plant Name:

US United Bulk Terminal

NAME, TITLE, TELEPHONE NUMBER OF CONTACT PERSON CONCERNING DATA

SUBMITTED ON THIS FORM: Jean-Marie Andersen, Senior Business Financial Analyst, (919) 546-3189

Signature of Official Submitting Report:

LaWanda Jiggetts - Lead@lisines Financial Analyst

DATE COMPLETED: 2/23/2013

								Rail C	anges .		Waterbor				
Line No.	Supplier Name	Mine Location	Shipping Paint	Treneport-	Tons	Effective Purchase Price (\$/Ton)	Additional Short Haut & Loading Charges (\$/Ton)		Other Charges Incured (\$/Ton)	River Barge Rate (\$/Ton)	Trans- loading Rate (\$/Ton)	Ocean Barge Rate (\$/Ton)	Other Charges Incurred (\$/Ton)		F.Q.B. Plant Price
(a)	(b)	(C)	(d)	(e)	(1)	(g)	(h)	(i)	m	(Sc)	(1)	(m)	(n)	(\$/Ton)	(\$/Ton)
1		10,IL,185 Powe	r Dock	RB			\$0,000	1.7	W	100		Tint	(11)	(0)	(p) \$0.000

ú